
TAX EXEMPTION BUDGET



2023



2024

FULL VERSION PARTS 1 THROUGH 10.



R-1005 (3/24...revised 11/24)

This public document was published at a total cost of \$0. Zero copies of this public document were published in this first printing at a cost of \$0. The total cost of all printings of this document, including reprints, is \$0. This document was published by OTS-Production Support Services, 627 N. Fourth Street, Baton Rouge, LA 70802 for the Department of Revenue to provide information relating to state tax exemptions under the authority of R.S. 47:1509 and R.S. 47:1517. This material was printed in accordance with the standards for printing by state agencies established pursuant to R.S. 43:31. Printing of this material was purchased in accordance with the provisions of Title 43 of the Louisiana Revised Statute.

Table of Contents


1.	Introduction
2.	Overview
3.	Executive Summary
4.	Five-Year Estimated Revenue Loss
	Summary of All Taxes - In order of magnitude
	Sales Tax
	Income Tax - Individual
	Income Tax - Corporation
	Tax Incentives and Exemption Contracts
	Petroleum Products Tax
	Natural Resources - Severance Tax
	Corporation Franchise Tax
	Tobacco Tax
	Income Tax - Fiduciary
	Liquors - Alcoholic Beverage Tax
	Miscellaneous Taxes
	Consumable Hemp Products Tax
	Hazardous Waste Disposal Tax
	Oil Spill Contingency Fee
	Public Utilities and Carriers Taxes
	Inspection and Supervision Fee
	Transportation and Communication Utilities Tax
	Telecommunication Tax for the Deaf
5.	Tax Exemptions by Classification - Five-Year Estimated Revenue Loss
	Summary of All Classifications
	Agricultural/Rural
	Business Environment
	Dealers and Vendors Compensation and Discounts
	Educational Breaks for Educational Institutions
	Educational Breaks for Taxpayers
	Louisiana Constitutional Mandates
	Normal Tax Structure
	Retirement, Disability, and Military
	Sales Tax – Alternative Reporting Methods or Statutorily Prescribed Methods of Taxation
	Specialty Sales Tax Exemptions
	Tax Incentives and Exemption Contracts
	Miscellaneous

Table of Contents

6.	Listing of Exemptions
	Consumable Hemp Products Tax Exemptions
	Corporation Franchise Tax Exemptions
	Income Taxes
	Corporation Income Tax Exemptions
	Fiduciary Income Tax Exemptions
	Individual Income Tax Exemptions
	Hazardous Waste Disposal Tax Exemption
	Liquors - Alcoholic Beverage Tax
	Low Alcohol Tax Exemptions
	Liquor and Wine Tax Exemptions
	Natural Resources - Severance Tax Exemptions
	Oil Spill Contingency Fee Exemption
	Petroleum Products Tax
	Gasoline and Special Fuels Tax Exemptions
	Special Fuels Tax Exemptions
	Public Utilities and Carriers Taxes
	Inspection and Supervision Fee Exemptions
	Transportation and Communication Utilities Tax Exemption
	Sales Tax Exemptions
	Tax Incentives and Exemption Contracts
	Telecommunication Tax for the Deaf Exemptions
	Tobacco Tax Exemptions
7.	Tax Exemptions by Parish
	Corporation Franchise Tax Exemptions
	Income Tax
	Corporation Income Tax Exemptions
	Fiduciary Income Tax Exemptions
	Individual Income Tax Exemptions
	Liquors – Alcoholic Beverage Tax Exemptions
	Miscellaneous Taxes
	Oil Spill Contingency Fee Exemption
	Public Utilities and Carriers Taxes
	Transportation and Communication Utilities Tax Exemption
	Telecommunication Tax for the Deaf Exemptions
	Natural Resources – Severance Tax Exemptions
	Petroleum Products Tax Exemptions
	Sales Tax Exemptions
	Tax Incentives and Exemption Contracts


Table of Contents

	Tobacco Tax Exemptions	568
8.	Tax Exemptions by North American Industry Classification System (NAICS) Sector	
	Corporation Franchise Tax Exemptions	575
	Income Tax	
	Corporation Income Tax Exemptions	578
	Fiduciary Income Tax Exemptions	583
	Liquors – Alcoholic Beverage Tax Exemptions	585
	Miscellaneous Taxes	
	Oil Spill Contingency Fee Exemption	586
	Public Utilities and Carriers Taxes	
	Transportation and Communication Utilities Tax Exemption	586
	Telecommunication Tax for the Deaf Exemptions	586
	Natural Resources – Severance Tax Exemptions	587
	Petroleum Products Tax Exemptions	590
	Sales Tax Exemptions	592
	Tax Incentives and Exemption Contracts	612
	Tobacco Tax Exemptions	614
9.	Appendix	
	Louisiana Revised Statute 47:1517	621
10.	Glossary	627



Introduction

Part 1



Introduction

Louisiana's state government relies on tax revenues to fund valuable services for its citizens. Ensuring that the system of taxation is fair, equitable, and efficient is vital to our economic success and quality of life. In setting tax policies, we must consider the taxpayer's ability to pay, the impact of those policies on economic development, and the interaction of tax policies with other policy goals.

Tax exemptions are an important component of Louisiana's tax policies. According to Revised Statute 47:1517(E), tax exemptions refer to "those revenue losses attributable to provisions of the state tax statutes or rules promulgated pursuant to such statutes, which allow a special exclusion, exemption, or deduction from gross income or sales or which provide a special credit, a preferential rate of tax, or a deferral of tax liability." Granting a tax exemption can be a powerful tool for providing economic development incentives or for mitigating the regressive qualities of certain tax types. However, tax exemptions always come with a cost. Exemptions reduce revenues otherwise available for programs or for tax relief for taxpayers who do not benefit from the exemptions. Therefore, it is critical that policy makers understand both the cost of exemptions and their effectiveness at achieving their intended goals.

Recognizing the need for this information, the Legislature mandated in Section 1517 of Title 47 of the Louisiana Revised Statutes ("R.S.") that the Louisiana Department of Revenue ("Department of Revenue") prepare and submit to the Governor and the Legislature an annual tax exemption budget. In addition, the House Committee on Ways and Means and the Senate Committee on Revenue and Fiscal Affairs are required to conduct hearings on the tax exemption budget every odd-numbered year. These Committees analyze and consider tax exemptions which have caused revenue loss to the state of ten million dollars or more in any one of the last three fiscal years. These Committees may also report to the Legislature findings or recommendations developed as a result of the hearings.

Statutory Requirements

According to R.S. 47:1517(B) the Tax Exemption Budget must include the following information pertaining to the state's tax exemptions:

- 1. Listing of each tax exemption
- 2. Statutory citation
- 3. Purpose
- 4. Revenue loss to the state for the three preceding years
- 5. Estimate of revenue loss to the state for the current fiscal year
- 6. Estimate of revenue loss to the state for the ensuing fiscal year

- Estimated cost of administering and implementing each tax exemption for the three preceding fiscal years, the current fiscal year, and the ensuing fiscal year
- 8. Number of businesses that receive each tax exemption
- 9. Parish or location of each business that receives a tax exemption
- Number of taxpayers in each industry group by North American Industry Classification System sector that receives a tax exemption
- 11. Total tax burden by industry group for each tax before the exemption, total value to each industry group for each exemption, and total tax value by each industry group for each tax after the exemption
- 12. Schedule listing all tax exemptions by categories

In addition, R.S. 47:1517(C) requires that the annual Tax Exemption Budget include an assessment of each tax exemption based on the following criteria:

- Whether or not each tax exemption has been successful in meeting the purpose for which it was enacted, in particular, whether each tax exemption benefits those originally intended to be benefited, and if not, those who do benefit
- 2. Whether each tax exemption is the most fiscally effective means of achieving its purpose
- Unintended or inadvertent effects, benefits, or harm caused by each tax exemption, including whether each tax exemption conflicts with other state laws or regulations
- 4. Whether each tax exemption simplifies or complicates the state tax statutes

Contents of the Report

Part 1, the Introduction, provides a general description of the statutory requirements for the Department of Revenue to prepare an annual Tax Exemption Budget.

Part 2, the Overview, provides further explanation of the purpose of the Tax Exemption Budget, methodology for measuring the fiscal effect of tax exemptions, reliability and source data of estimates, and terminology used to describe the fiscal effect of a tax exemption.

Part 3, the Executive Summary, provides graphical representations of revenue losses related to Fiscal Year 2022-2023, by major tax type.

Part 4, the Five-Year Estimate of Revenue Loss, is a listing of each tax exemption by major tax type and the revenue losses for the three preceding years, the current year, and the ensuing year. The number of each tax exemption corresponds to its placement in the Listing of Exemptions.

Introduction

Part 5, the Tax Exemptions by Classification Five-Year Estimated Revenue Loss, is a listing of each tax exemption by category and the revenue losses for the three preceding years, the current year, and the ensuing year. The tax exemptions are listed by tax type within each category and the numbers correspond to their placement in the Listing of Exemptions.

Part 6, the Listing of Exemptions, is arranged alphabetically by major tax type and provides general information regarding each tax exemption. Each section contains a discussion of the major tax type, the legal citations, the tax base, the tax rate, and any significant changes to the imposition or administration of the tax exemption. In addition, an index of each tax exemption, the legal citation, and the page number is provided to aid the reader.

Part 7 Tax Exemptions by Parish, is arranged alphabetically by major tax type, and provides a listing of each tax exemption, the number of taxpayers in each parish that received the exemption in fiscal year 2022-2023, along with the tax burden for those taxpayers before the exemption, the revenue loss caused by the exemption and the tax burden after the exemption.

Part 8 Tax Exemptions by North American Industry Classification System ("NAICS") Sector, is arranged alphabetically by major tax type, and provides a listing of each tax exemption, the number of taxpayers within each NAICS Sector that received the exemption in fiscal year 2022-2023, along with the tax burden for those taxpayers before the exemption, the revenue loss caused by the exemption and the tax burden after the exemption.

Part 7 Appendix, provides a copy of Louisiana Revised Statute 47:1517.

Part 8 Glossary, provides definitions for terms used in the Tax Exemption Budget.

Additional Published Contents

R.S. 47:1517 also requires the department to publish a schedule that provides the parish and North American Industry Classification System ("NAICS") Sector information for each tax exemption. This schedule is arranged alphabetically by major tax type, and provides a listing of each tax exemption, the number of taxpayers in each parish that received the exemption in the current fiscal year, along with the tax burden for those taxpayers before the exemption, the revenue loss caused by the exemption and the tax burden after the exemption.


Data Limitations of the Tax Exemption Budget

The Department of Revenue is able to provide all of the required information for the annual Tax Exemption Budget except for the following:

- 1. The cost of administering and implementing each tax exemption.
- A determination of whether each tax exemption has been successful in meeting the purpose for which it was enacted and whether it benefits those originally intended to be benefited.
- 3. A determination of whether each tax exemption is the most fiscally effective means of achieving its purpose.
- 4. A determination of unintended or inadvertent effects, benefits, or harm caused by each tax exemption.
- 5. A determination of whether each tax exemption simplifies or complicates the state tax statutes.


Currently, the Department of Revenue does not capture the data required to offer an opinion on the information above. The lack of historical data for specific exemptions, both financial and statistical in nature, limits the Department of Revenue's ability to make a determination with any significant confidence about its degree of accuracy. The Department of Revenue does not have historical data on many exemptions, for the following reasons:

- 1. Data on most exemptions was not captured separately on individual income tax returns prior to tax year 2005, on corporation income and franchise tax returns prior to tax year 2006 and on fiduciary income tax returns prior to tax year 2014. The corporation income and franchise tax return data is further limited because the Department of Revenue started capturing data on most deductions with electronically filed returns only for tax year 2015, and on exemptions for tax year 2017.
- 2. Prior to the sales tax return for April 2016, most sales tax exemptions were reported on a single line and previously reported as "other exemptions" in the TEB.



Overview

Part 2



Overview

The Purpose of the Tax Exemption Budget

Louisiana's governmental policy objectives are achieved through direct spending programs and through tax exemptions which reduce actual tax collection revenues. Similar to direct spending programs, tax exemptions are designed to encourage certain activities or to provide financial assistance to persons, businesses, or groups in particular situations. The purpose of this report is to provide information to facilitate a regular, comprehensive legislative review of tax exemptions.

Measurements of Tax Exemptions

The fiscal impacts of tax exemptions are often difficult to measure, and estimates of the effect of tax exemptions are subject to limitations and require that assumptions be made. Generally, in calculating the revenue loss related to a tax exemption, it is assumed that only the provision in question is changed and that all other aspects of the tax system remain the same.

Consistent with accepted revenue estimating practices, the estimates also assume that economic variables, tax-payer behavior and other factors would be unaffected by the repeal of a tax exemption. As a result, the calculations did not consider any side effects that could result from the removal of any other tax exemption.

In addition, the estimates are limited to the accuracy and completeness of the source data. In some cases, little data is available and estimates were made using external sources or indirect information. Specifically, the following two scenarios are highlighted as areas of potential understatement of estimates in the Tax Exemption Budget:

- Revenue losses associated with nonrefundable individual income tax, corporation income tax, fiduciary income tax, and corporation franchise tax credits, including nonrefundable credits reported in the tax incentive and exemption contracts section have been limited to the tax liability reported.
- Revenue losses associated with transferable tax credits, such as the Motion Picture Investor Tax Credit and the credit for the Rehabilitation of Historic Structures used as payments for outstanding liabilities is only reported if the tax credit is in the Tax Credit Registry under R.S. 47:1524.

Reliability of Data Sources

The precision of the fiscal effect of the tax exemptions reported in this document varies with the source of the data and the applicability of the data to the specific tax exemption provision. Regardless of the data source, the reliability of estimates for the current and ensuing years is of distinctly lower quality than that of the historical numbers.

Whenever possible, data from actual tax returns is used to estimate the fiscal effect of a tax exemption. Other sources

of data include informational reports filed with the Department of Revenue, the Department of Revenue's Summary of Refunds and Rebates Issued Report, and information gathered from Office of Motor Vehicles, Department of Economic Development, Department of Education and Department of Culture, Recreation & Tourism.

For purposes of this report, the following terminology is used to describe the fiscal effect for tax exemptions with the following situations:

Negligible – revenue loss is reported or estimated at \$10,000 or less.

No data – historical data was not available to report or estimate the revenue loss.

Unable to anticipate – source data was not available to predict the future revenue loss.

*** – tax exemption was not in effect for tax periods that would be filed during the fiscal year.

NRR – source data was not available because there is no reporting requirement for the data.

See number (x) – used in the sales tax and individual income tax listings to indicate that the fiscal effect for a tax exemption is included with the fiscal effect of the referenced exemption. Generally, this applies to those tax exemptions that have been superseded by another form of exemption or grouped with a like item.

Reliability of Sales Tax Return Reporting

Prior to the April 2016 filing period, the majority of sales tax exemptions were reported in aggregate under the description "All other transactions subject to 1%" or the description "Other totally-exempt sales." Effective for the April 2016 filing period, the Form R-1029, *Louisiana Department of Revenue Sales Tax Return*, was revised to include over 160 codes to specifically identify each exemption. This revision was made in response to legislative requests for more detailed information on amounts claimed for each sales tax exemption. While this information is available to be reported, there is a risk that taxpayers have erroneously classified exempt transactions. Consequently, classification errors for sales tax revenue losses may be undetected and amounts erroneously reported in the Tax Exemption Budget document.

Explanation of Certain Reporting Disclosures in the Five-Year Revenue Loss Schedule

State Exemptions and Federal Exemptions – There are several statutory tax exemptions that are also prohibited from taxation by the state constitution, federal laws, or existing reciprocal agreements. Because of these additional prohibitions, repeal of the statutory exemption would not yield the

Overview

fiscal effect indicated. For this reason, these exemptions are separately grouped at the end of each major tax listing.

Other Classifications – In the event that a revenue loss for a new exemption is not separately stated when applicable to more than one tax, then the revenue loss is reported as such:

- When applicable to corporation income and franchise taxes, the loss is reported under corporation income taxes
- When applicable to individual income and corporation income, the loss is reported under corporation income taxes
- When applicable to individual income, corporation income and franchise taxes, the loss is reported under corporation income taxes

Explanation of Certain Reporting Disclosures in the Five-Year Revenue Loss Schedule – Sales Tax

Act 25 of the 2016 First Extraordinary Legislative Session imposed the four percent state sales tax on all exemptions and exclusions not specifically listed in the Act for the period of April 1, 2016 through June 30, 2016. Beginning July 1, 2016 through June 30, 2018, Act 25 continued to impact sales tax exclusions and exemptions through the imposition of two percent state sales tax under R.S. 47:302 except for the manufacturing machinery and equipment exclusion found under R.S. 47:301(3)(i)(i) and the business utilities of sales of steam, water, electric power, or energy, and natural gas found under R.S. 47:305(D)(1) et. al.

In addition, Act 26 of the 2016 First Extraordinary Legislative Session imposed an additional state sales tax in the amount of one percent. The new state sales tax was in addition to the sales taxes already levied pursuant to R.S. 47:302, 321 and 331. Only those exclusions and exemptions listed in Act 26 were operable and in effect for the purpose of the imposition of the additional one percent sales tax. This additional state sales tax was in effect from April 1, 2016, until its expiration on June 30, 2018.

Act 1 of the 2018 Third Extraordinary Legislative Session amended R.S. 47:321.1 to reduce the additional state sales tax imposed by Act 26 of the 2016 First Extraordinary Legislative Session from one percent to forty-five hundredths of one percent. This reduced the overall state sales tax rate from five percent to four and forty-five hundredths percent (4.45%). Only the exclusions and exemptions listed in Act 1 are in effect with respect to the impositions in R.S. 47:302, 321, 321.1 and 331. The state sales tax rate of four and forty-five hundredths percent is in effect from July 1, 2018, until its expiration on June 30, 2025. Act 1 also provides that business utilities, which include the sale or use of steam, water, electric power or energy, natural gas, or energy sources as provided in R.S. 47:305(D)(1)(b), (c), (d), (g), and (h), are subject to a two percent state sales tax pursuant to R.S. 47:302.

The Louisiana Sales and Use Commission for Remote Sellers serves as the tax collecting entity for state and local taxing jurisdictions collecting sales taxes due from remote sales. State and local sales and use taxes have been collected by this commission beginning July 1, 2020. State sales tax exemptions and exclusions associated with remote sales transactions are included in the TEB Five-Year Revenue Loss.

Explanation of Certain Reporting Disclosures in the Tax Exemptions by Parish Schedule

The address of the taxpayer reporting the exemption was used to determine the parish for purposes of this schedule; therefore, it may not reflect the parish in which the exemption occurred. For instance, sales taxes reported on a consolidated return are attributed to the parish of the main location.

Parishes with no taxpayers claiming a specific exemption are not included in the table for that exemption.

The consumer is the intended beneficiary for some exemptions. However, those exemptions are only reported by those entities purchasing or selling the goods or services, and the Department of Revenue does not collect consumer level data for these exemptions. Therefore, only the entity level data is reported in this schedule.


Explanation of Certain Reporting Disclosures in the Tax Exemptions by North American Industry Classification System (NAICS) Sector Schedule

NAICS Sectors with no taxpayers claiming a specific exemption are not listed in the table for that exemption.


There is no central government agency with the role of assigning, monitoring, or approving NAICS codes for business establishments. Businesses are assigned NAICS codes by various federal or state agencies for various purposes using a variety of methods. In most instances, the NAICS codes used for this report are self-reported by taxpayers to the Department of Revenue. Some taxpayers have not provided a NAICS code to the Department of Revenue. At this time, the Department of Revenue is unable to assign a NAICS code to the taxpayers included in Unknown.

Additionally, the Department of Revenue does not capture business establishment data at the individual income tax level with the result that exemptions which flow-through to and are reported by individuals have no associated NAICS code.

The consumer is the intended beneficiary for some exemptions. However, those exemptions are only reported by those entities purchasing or selling the goods or services, and the Department of Revenue does not collect consumer level data for these exemptions. Therefore, only the entity level data is reported in this schedule.

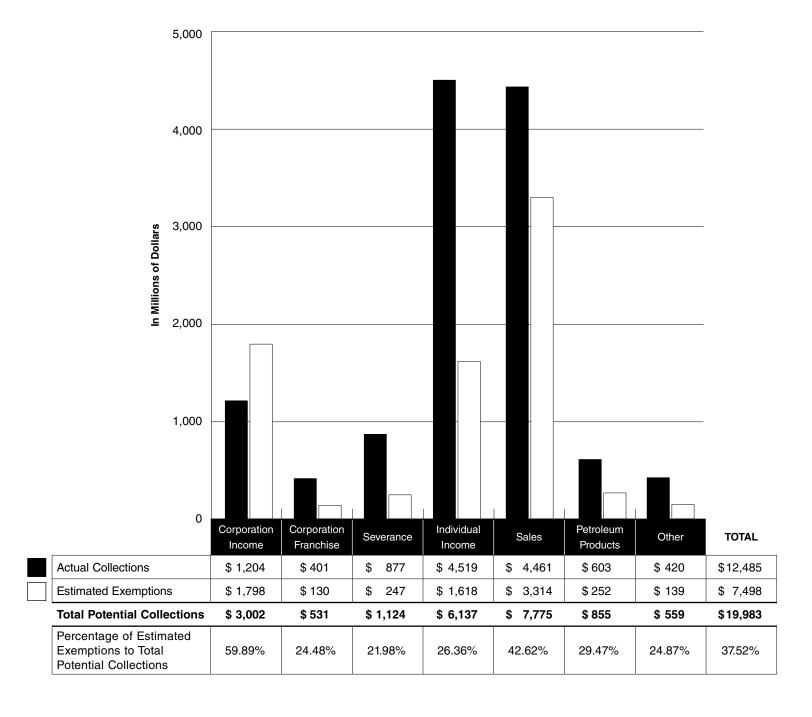


Part 3



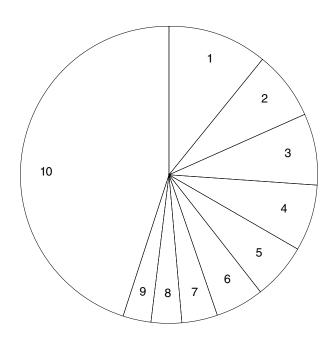
Analysis of Tax Collections vs. Exemptions*

In Millions (FY 2022-2023)



^{*} The revenue losses reported under tax incentive and exemption contracts have been included with their respective taxes of corporation income, sales, corporation franchise, and individual income.

Top Tax Exemptions 2022-23All Taxes Administered by the Department of Revenue

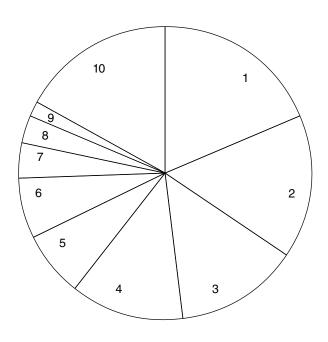


	Total Exemptions	\$ 7,499,861,152	100.00%
10	All Other Exemptions (All Taxes)	3,331,027,384	44.41%
9	Net Louisiana Operating Loss Deduction (Corporation Income Tax)	256,416,744	3.42%
8	Sales of Electric Power or Energy to the Consumer for Residential Use (Sales Tax)	258,628,607	3.45%
7	Inventory Tax/Ad Valorem Tax (Individual, Corporation and Fiduciary Income and Corporation Franchise Taxes)	284,247,763	3.79%
6	Drugs Prescribed by Physicians or Dentists (Sales Tax)	405,793,229	5.41%
5	Purchases by State and Local Governments (Sales Tax)	443,716,306	5.92%
4	Sales of Gasoline, Gasohol, and Diesel (Sales Tax)	551,774,244	7.36%
3	Federal Income Tax Deduction (Individual, Corporation and Fiduciary Income Taxes) ²	559,518,321	7.46%
2	Sales of Food for Preparation and Consumption in the Home (Sales Tax)	584,488,663	7.79%
1	Subchapter S Corporation Exclusion (Corporation Income Tax) ¹	\$ 824,249,891	10.99%

Footnotes for Executive Summary

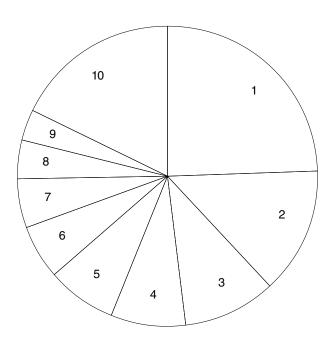
- 1. The amount reported for this exemption is a preferential tax rate. Shareholders utilizing this exclusion pay the income tax on the individual income tax return.
- 2. The federal income tax deduction exemption is repealed beginning with the 2022 tax year.

Top Tax Exemptions 2022-23Sales Tax



	Total Exemptions	\$ 3,314,394,417	100.00%
10	All Other Exemptions	573,416,669	17.30%
9	Purchases of Automobiles for Lease or Rental	68,117,709	2.06%
8	Procurement Processing Company Rebate Program	73,100,278	2.21%
7	Purchases Made with Food Stamps and WIC Vouchers	104,023,481	3.14%
6	Sales of Electric Power or Energy to the Consumer for Residential Use	251,335,231	7.58%
5	Sales of Electric Power or Energy-Nonresidential	258,628,607	7.80%
4	Drugs Prescribed by Physicians or Dentists	405,793,229	12.24%
3	Purchases by State and Local Governments	443,716,306	13.39%
2	Sales of Gasoline, Gasohol, and Diesel	551,774,244	16.65%
1	Sales of Food for Preparation and Consumption in the Home	\$ 584,488,663	17.63%

Top Tax Exemptions 2022-23 Individual Income Tax



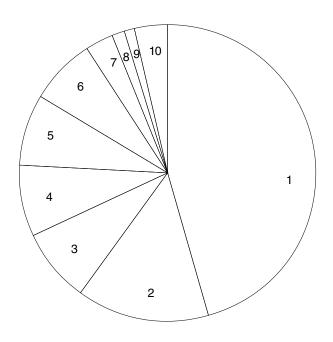
	Total Exemptions	\$1,618,339,194	100.00%
10	All Other Exemptions	285,156,665	17.60%
9	Rehabilitation of Historic Structures Credit	53,878,134	3.33%
8	Earned Income Tax Credit	66,045,533	4.08%
7	Net Capital Gains Deduction	86,853,986	5.37%
6	Excess Federal Itemized Deductions ²	95,761,358	5.92%
5	State Employees, Teachers, and Other Retirement Benefits	122,246,591	7.56%
4	Net Income Taxes Paid to Other States Credit	129,816,933	8.02%
3	Social Security Benefits	158,869,675	9.82%
2	Personal Exemption-Standard Deduction	220,332,054	13.62%
1	Federal Income Tax Deduction ¹	\$ 399,378,265	24.68%

Footnotes for Executive Summary

- 1. The federal income tax deduction exemption is repealed beginning with the 2022 tax year.
- 2. The excess itemized deductions exemption is limited to medical expenses beginning with the 2022 tax year.

Top Tax Exemptions 2022-23

Corporation Income Tax



1	Subchapter S Corporation Exclusion ¹	\$ 824,249,891	45.82%
2	Net Operating Loss Deduction	256,416,744	14.26%
3	Inventory Tax/Ad Valorem Tax Credit	146,072,527	8.12%
4	Louisiana Quality Jobs Program	141,430,344	7.86%
5	Federal Income Tax Deduction	138,624,895	7.71%
6	Motion Picture Investor and Infrastructure Tax Credit	130,846,673	7.28%
7	Insurance Company Premium Tax Credit	53,724,877	2.99%
8	Rehabilitation of Historic Structures Credit	27,110,506	1.51%
9	Enterprise Zones	17,200,604	0.96%
10	All Other Exemptions	62,793,115	3.49%
	Total Exemptions	\$1,798,470,176	100.00%

Footnotes for Executive Summary

^{1.} The amount reported for this exemption is a preferential tax rate. Shareholders utilizing this exclusion pay the income tax on the individual income tax return.


Tax Incentives and Exemption Contracts 2022-2023 By Tax Type

Exemptions 5. Motion Picture Investor Tax Credit 6. Research and Development Tax Credit 7. Digital Interactive Media & Software Tax Credit 12. Industrial Tax Equalization Program 13. Exemptions for Manufacturing Establishments 14. Enterprise Zones 15. Sound Recording Investor Tax Credit 19. Angel Investor Tax Credit Program						
Motion Picture Investor Tax Credit Research and Development Tax Credit Digital Interactive Media & Software Tax Credit Industrial Tax Equalization Program Exemptions for Manufacturing Establishments Enterprise Zones Sound Recording Investor Tax Credit Angel Investor Tax Credit	Corporation Income	Fiduciary Income	Individual Income	Sales	Corporation Franchise	Total
	\$130,846,673	\$ 2,350,312	\$ 1,285,225	N/A	N/A	\$ 134,482,210
 Digital Interactive Media & Software Tax Credit Industrial Tax Equalization Program Exemptions for Manufacturing Establishments Enterprise Zones Sound Recording Investor Tax Credit Angel Investor Tax Credit Program 	1,229,292	32,733	8,681,804	N/A	1,544,255	11,488,084
 Industrial Tax Equalization Program Exemptions for Manufacturing Establishments Enterprise Zones Sound Recording Investor Tax Credit Angel Investor Tax Credit Program 	16,871,297	0	43,580	N/A	0	16,914,877
 Exemptions for Manufacturing Establishments Enterprise Zones Sound Recording Investor Tax Credit Angel Investor Tax Credit Program 	1,309,022	0	434,839	0	461,097	2,204,958
14. Enterprise Zones15. Sound Recording Investor Tax Credit19. Angel Investor Tax Credit Program	(75,096)	0	0	1,002,950	(41,424)	886,430
15. Sound Recording Investor Tax Credit19. Angel Investor Tax Credit Program	17,200,604	60,626	2,748,993	2,624,404	435,511	23,070,138
19. Angel Investor Tax Credit Program	47,229	0	0	N/A	N/A	47,229
	25,965	16,697	1,684,698	N/A	54,654	1,782,014
20. Musical & Theatrical Productions Tax Credit	758,797	0	0	N/A	N/A	758,797
21. Retention and Modernization Credit	2,040,000	0	0	N/A	262,000	2,302,000
23. Louisiana Quality Jobs Program	141,430,344	0	0	8,631,312	N/A	150,061,656
27. Procurement Processing Company Rebate Program	N/A	N/A	N/A	73,100,278	N/A	73,100,278
Total Exemptions	\$311,684,127	\$ 2,460,368	\$14,879,139	\$ 85,358,944	\$ 2,716,093	\$ 417,098,671

Footnotes for Tax Incentives and Exemption Contracts


÷

Programs not included because revenue loss was \$0: Atchafalaya Trace Heritage Area Development Zone Tax Exemption, Brownfields Investor Tax Credit, Cane River Heritage Tax Credit, Ports of Louisiana Tax Credits, Louisiana Motion Picture Incentive Program, Louisiana Capital Companies Tax Credit Program, New Markets Tax Credit, University Research and Development Parks, Urban Revitalization Tax Incentive Program, Mentor-Protégé Tax Credit, Technology Commercialization Credit and Jobs Program, Green Jobs Industries Credit, Corporate Tax Apportionment Program, Corporate Headquarters Relocation Program, Competitive Projects Payroll Incentive Program and Louisiana Import Tax Credit.



Five-Year Estimated Revenue Loss

Part 4



Summary of All Taxes

Tax Type (Listed in order of magnitude by FYE 6-23)	FYE 6-21	FYE 6-22	FYE 6-23	FYE 6-24 (projected)	FYE 6-25 (projected)
1. Sales Tax ¹	\$ 2,391,259,339	\$ 2,865,107,174	\$ 3,229,035,473	\$ 3,384,626,000	\$ 3,452,314,000
2. Income Tax - Individual ²	2,082,508,476	2,076,303,805	1,603,460,055	1,155,715,000	1,109,563,000
3. Income Tax - Corporation ³	1,083,965,960	1,158,232,320	1,486,786,049	1,137,607,000	1,146,943,000
4. Tax Incentive and Exemption Contracts ⁴	458,146,542	477,156,992	417,098,671	569,871,000	508,360,000
5. Petroleum Products Tax	260,865,786	287,094,135	251,654,512	277,093,000	268,903,000
6. Natural Resources - Severance Tax	244,850,056	188,516,159	247,139,419	454,625,000	448,312,000
7. Corporation Franchise Tax ⁵	154,024,120	173,525,448	127,670,499	135,399,000	137,745,000
8. Tobacco Tax	150,504,744	112,329,445	92,807,629	71,169,000	63,457,000
9. Fiduciary Income Tax ²	28,227,373	24,306,939	30,313,817	14,645,000	10,980,000
10. Public Utilities and Carriers Taxes ⁶	3,557,690	3,719,458	9,381,294	9,417,000	9,417,000
11. Liquors - Alcoholic Beverage Tax	7,030,291	6,437,627	4,402,761	3,716,000	3,892,000
12. Telecommunication Tax for the Deaf ⁶	76,257	77,091	74,874	75,000	76,000
13. Oil Spill Contingency Fee ⁶	24,868	29,877	36,099	28,000	28,000
14. Hazardous Waste Disposal Tax ⁶	Negligible	10,958	Negligible	Negligible	Negligible
15. Consumable Hemp Products Tax ⁶	NRR	NRR	NRR	NRR	NRR
Total Tax Revenue Loss	\$6,865,041,502	\$7,372,847,428	\$7,499,861,152	\$7,213,986,000	\$7,159,990,000

Footnotes for Summary of all Taxes

- 1. Due to the potential of taxpayer reporting errors on Form R-1029, Louisiana Department of Revenue Sales Tax Return, there is a risk of classification errors for sales tax revenue losses reported in the Tax Exemption Budget document.
- 2. The estimated revenue loss for FYE 6-24 and 6-25 does not reflect tax reform as provided by Acts 2021, No. 395. The exception to this is noted in the applicable tax listing.
- 3. The estimated revenue loss for FYE 6-24 and 6-25 does not reflect tax reform as provided by Acts 2021, No. 396. The exception to this is noted in the applicable tax listing.
- 4. If applicable, the estimated revenue loss for FYE 6-24 and 6-25 does not reflect tax reform as provided by Acts 2021, Nos. 389, 395, and 396.
- 5. The estimated revenue loss for FYE 6-24 and 6-25 does not reflect tax reform as provided by Acts 2021, No. 389.
- 6. The revenue loss is included in the Miscellaneous Tax table.

Exemptions	FYE 6-21	FYE 6-22	FYE 6-23	FYE 6-24 (projected)	FYE 6-25 (projected)				
Exclusions									
1. Purchases by Pari-Mutuel Horse Racetracks	***	***	***	***	***				
2. Purchases by Off-Track Wagering Facilities	***	***	***	***	***				
3. Purchases by Louisiana Insurance Guaranty Association	***	***	***	***	***				
Purchases, Services and Rentals by a Private Company Working for Local Authority on Construction or Operation of Sewerage or Wastewater Treatment Facilities	***	***	***	***	***				
5. Isolated or Occasional Sales of Tangible Personal Property	\$1,652,695	\$3,188,851	\$5,065,156	\$5,166,000	\$5,270,000				
6. Installation Charges on Tangible Personal Property	\$32,494,652	\$35,353,441	\$35,057,713	\$44,353,000	\$45,240,000				
7. Separately Stated Labor Charges on Property Repaired Out-of-State	***	***	***	***	***				
8. Installation of Board Roads to Oilfield Operators	\$45,261	\$143,502	\$296,342	\$302,000	\$308,000				
9. Manufacturers Rebates on New Motor Vehicles	\$19,581,348	\$6,283,039	\$3,548,602	\$3,620,000	\$3,692,000				
10. Manufacturers Rebates Paid Directly to a Dealer	***	***	***	***	***				
11. Purchases of Manufacturing Machinery and Equipment	\$16,358,497	\$19,166,907	\$21,810,593	\$22,247,000	\$22,692,000				
12. Purchases of Certain Machinery and Equipment Used to Produce a News Publication	See number 11	See number 11	See number 11	See number 11	See number 11				
13. Purchases of Electric Power and Natural Gas by Paper or Wood Products Manufacturing Facilities	See number 107	See number 107	See number 107	See number 107	See number 107				
14. Purchases of Consumables by Paper and Wood Manufacturers and Loggers	\$9,616,971	\$26,596,601	\$51,796,073	\$15,656,000	\$15,969,000				
15. Room Rentals at Camp and Retreat Facilities	\$17,699	Negligible	Negligible	\$41,000	\$42,000				
16. Room Rentals at Certain Homeless Shelters	\$0	Negligible	Negligible	Negligible	Negligible				
17. Rentals or Leases of Certain Oilfield Property to be Re-Leased or Re-Rented	\$799,316	\$1,843,725	\$2,401,687	\$3,589,000	\$3,660,000				
18. Certain Transactions Involving the Construction or Overhaul of U.S. Navy Vessels	\$625,774	\$1,463,738	\$3,382,971	\$3,451,000	\$3,520,000				
19. Rental or Purchase of Airplanes or Airplane Equipment and Parts by Louisiana Domiciled Commuter Airlines	***	***	***	***	***				
20. Purchases, Leases, and Sales of Services by Free Hospitals	\$2,483,787	\$1,980,961	\$1,857,551	\$1,895,000	\$1,933,000				
21. Certain Educational Materials and Equipment Used for Classroom Instruction	\$709,109	\$500,327	\$580,858	\$2,125,000	\$2,167,000				

Ex	emptions	FYE 6-21	FYE 6-22	FYE 6-23	FYE 6-24 (projected)	FYE 6-25 (projected)
	Exclusions Continued					
22.	Sales and Rentals to Boys State of Louisiana, Inc. and Girls State of Louisiana, Inc.	Negligible	Negligible	Negligible	\$25,000	\$25,000
23.	Vehicle Rentals for Re-Rent to Warranty Customers	\$37,774	Negligible	Negligible	Negligible	Negligible
24.	Property Used in the Manufacture, Production, or Extraction of Unblended Diesel	***	***	***	***	***
25.	Leases or Rentals of Pallets Used in Packaging Products Produced by a Manufacturer	***	***	***	***	***
26.	Leases or Rentals by Short-Term Equipment Rental Dealers for Re-Lease or Re-Rental	***	Negligible	\$92,252	\$396,000	\$404,000
27.	Purchases by Regionally Accredited Independent Educational Institutions	\$619,263	\$627,850	\$906,987	\$925,000	\$944,000
28.	Purchases by State and Local Governments ¹	\$351,750,157	\$372,495,429	\$443,716,306	\$452,591,000	\$461,642,000
29.	Purchases of Certain Bibles, Songbooks, or Literature by Certain Religious Institutions for Instructional Classes ²	Prohibited	Prohibited	Prohibited	Prohibited	Prohibited
30.	Purchases by the Society of the Little Sisters of the Poor ²	Prohibited	Prohibited	Prohibited	Prohibited	Prohibited
31.	Purchases by Nonprofit Entities That Sell Donated Goods	\$2,550,824	\$3,461,223	\$3,757,193	\$6,818,000	\$6,955,000
32.	Purchases of Automobiles for Lease or Rental	\$60,559,004	\$52,719,240	\$68,117,709	\$69,480,000	\$70,870,000
33.	Sales of Marijuana for Therapeutic Use	\$59,227	\$695,196	\$1,375,259	\$2,305,000	\$2,351,000
34.	Purchases of Tangible Personal Property for Lease or Rental	\$24,005,797	\$15,069,661	\$39,142,188	\$18,382,000	\$18,750,000
35.	Natural Gas Used in the Production of Iron	See number 107	See number 107	See number 107	See number 107	See number 107
36.	Electricity for Chlor-Alkali Manufacturing Process	\$10,599,531	\$15,395,568	\$20,506,576	\$10,788,000	\$11,003,000
37.	Sales of Human-Tissue Transplants	\$2,082,540	\$2,391,090	\$2,883,612	\$3,595,000	\$3,667,000
38.	Sales of Raw Agricultural Commodities	\$12,689,168	\$9,459,885	\$7,852,868	\$8,010,000	\$8,170,000
39.	Sales to the United States Government and Its Agencies	See number 28	See number 28	See number 28	See number 28	See number 28
40.	Sales of Food Items by Youth Organizations	\$158,523	Negligible	\$84,924	Negligible	Negligible
41.	Purchases of New or Used School Buses	\$337,782	\$864,089	\$282,457	\$288,000	\$294,000

Due to the potential of taxpayer reporting errors on Form R-1029, Louisiana Department of Revenue Sales Tax Return, there is a risk of classification errors for sales tax revenue losses reported in the Tax Exemption Budget document.

Footnotes for Sales Tax

- 1. These amounts include the total revenue loss for purchases by state and local government and sales to the United States government. (See number 39).
- 2. See Revenue Information Bulletin No. 06-022 issued May 5, 2006.

Exemptions	FYE 6-21	FYE 6-22	FYE 6-23	FYE 6-24 (projected)	FYE 6-25 (projected)
Exclusions Continued					
42. Tangible Personal Property Sold or Donated to Food Banks	Negligible	Negligible	\$11,973	\$12,000	\$12,000
43. Pollution Control Devices and Systems	***	***	***	***	***
44. Certain Aircraft Assembled in Louisiana	\$36,936	\$84,675	\$29,330	Negligible	Negligible
45. Pelletized Paper Waste Used in a Permitted Boiler	***	***	***	***	***
46. Purchases of Equipment by Bona Fide Volunteer and Public Fire Departments	\$42,159	\$44,984	\$108,247	\$110,000	\$113,000
47. Sales of Telephone Directories by Advertising Companies	***	***	***	***	***
48. Sales of Cellular Telephones and Electronic Accessories	***	***	***	***	***
49. Purchases of Butane, Propane, and Liquefied Petroleum Gas by Residential Consumers	See number 216	See number 216	See number 216	See number 216	See number 216
50. Donation of Toys	Negligible	Negligible	Negligible	Negligible	Negligible
51. Natural Gas Held, Used, or Consumed in Providing Natural Gas Storage Services or Operating Natural Gas Storage Facilities	See number 107	See number 107	See number 107	See number 107	See number 107
52. Purchases by a Private Postsecondary Academic Degree-Granting Institution	\$25,492	\$348,544	\$620,913	\$633,000	\$646,000
53. Purchases of Food Items for School Lunch or Breakfast Programs by Nonpublic Elementary or Secondary Schools	See number 119	See number 119	See number 119	See number 119	See number 119
54. Purchases of Storm Shutter Devices	***	***	***	***	***
55. Sales of Tangible Personal Property by the Louisiana Military Department	Negligible	Negligible	Negligible	Negligible	Negligible
56. Sales of Anthropogenic Carbon Dioxide Used in Qualified Tertiary Recovery Projects	***	***	***	***	***
57. Qualifying Events Providing Louisiana Heritage, Culture, Crafts, Art, Food, and Music Sponsored by a Domestic Nonprofit Organization	\$0	\$0	\$0	Negligible	Negligible
58. Articles Traded in on Tangible Personal Property	\$251,651	\$528,437	\$841,784	\$859,000	\$876,000
59. First \$50,000 of New Farm Equipment Used in Poultry Production	See number 147	See number 147	See number 147	See number 147	See number 147
60. Specialty Mardi Gras Items Purchased or Sold by Certain Organizations	***	***	***	***	***
61. Admissions Charges to Athletic or Entertainment Events of Colleges and Universities	\$30,036	\$47,266	\$48,554	\$50,000	\$51,000
62. Admissions Charges to Athletic or Entertainment Events of Elementary and Secondary Schools	\$221,047	\$445,371	\$410,677	\$419,000	\$427,000
63. Membership Fees or Dues of Nonprofit or Civic Organizations	\$101,631	\$156,965	\$87,245	\$89,000	\$91,000

Exemptions	FYE 6-21	FYE 6-22	FYE 6-23	FYE 6-24 (projected)	FYE 6-25 (projected)
Exclusions Continued		•			
64. Admissions to Museums	***	***	***	***	***
65. Admissions to Places of Amusement at Camp and Retreat Facilities	Negligible	\$25,522	\$13,034	\$13,000	\$14,000
66. Repair Services Performed in Louisiana When the Repaired Property is Exported	\$1,396,689	\$2,038,892	\$3,495,737	\$3,566,000	\$3,637,000
67. Repairs, Renovations, or Conversions of Drilling Rigs	\$4,701,179	\$9,062,046	\$13,996,682	\$14,277,000	\$14,562,000
68. Surface Preparation, Coating, and Painting of Certain Aircraft	\$456,903	\$530,566	\$535,041	\$546,000	\$557,000
69. Sales of Platinum, Gold, and Silver Bullion and Numismatic Coins at Certain Trade Shows	\$3,024,145	\$3,410,511	\$4,198,897	\$4,283,000	\$4,369,000
70. Certain Geophysical Survey Information and Data Analyses	Negligible	Negligible	\$19,565	\$20,000	\$20,000
71. Vehicle Repairs Subsequent to Warranty Lapse	***	***	***	***	***
72. Work Products of Certain Professionals	\$601,279	\$949,898	\$829,414	\$846,000	\$863,000
73. Pharmaceuticals Administered to Livestock for Agricultural Purposes	\$80,415	\$137,726	\$152,759	\$156,000	\$159,000
74. Used Manufactured Homes and 54 Percent of Cost of New Manufactured Homes	\$12,834,938	\$24,258,590	\$20,511,418	\$20,922,000	\$21,340,000
75. Purchases of Certain Custom Computer Software	***	***	***	***	***
76. Materials Used Directly in the Collection of Blood	Negligible	\$17,762	\$20,479	\$21,000	\$21,000
77. Apheresis Kits and Leuko Reduction Filters	Negligible	\$0	\$0	Negligible	Negligible
78. Other Constructions Permanently Attached to the Ground	\$42,635,796	\$89,310,789	\$33,510,404	\$34,181,000	\$34,864,000
79. Purchases by Motor Vehicle Manufacturers	See number 11	See number 11	See number 11	See number 11	See number 11
80. Purchases by Glass Manufacturers	See number 11	See number 11	See number 11	See number 11	See number 11
81. Purchases of Machinery and Equipment by Owners of Certain Radio Stations	***	***	***	***	***
82. Purchases of Machinery and Equipment by Certain Utilities	\$2,439,748	\$7,861,860	\$3,872,545	\$493,000	\$502,000
83. Sales of Newspapers	***	***	***	***	***
84. Donations to Certain Schools	\$242,776	\$658,516	\$501,057	\$511,000	\$521,000
85. Use Tax on Residue or Byproducts Consumed by the Producer	***	***	***	***	***
86. Miscellaneous Telecommunications Services	No data	No data	No data	No data	No data
87. Telecommunications Services Through Coin-Operated Telephones	No data	No data	No data	No data	No data
88. Interstate Telecommunications Services Purchased by Defined Call Centers	***	***	***	***	***
89. Advertising Services	\$1,681,328	\$2,199,243	\$1,793,370	\$1,829,000	\$1,866,000

Exemptions	FYE 6-21	FYE 6-22	FYE 6-23	FYE 6-24 (projected)	FYE 6-25 (projected)
Exemptions					
90. Purchases by Nonprofit Electric Cooperatives	\$873,703	\$1,642,980	\$1,093,275	\$1,115,000	\$1,137,000
91. Purchases by a Public Trust	***	***	***	***	***
92. Sales by State-Owned Domed Stadiums and Baseball Facilities	\$56,588	\$172,670	\$147,553	\$151,000	\$154,000
93. Sales by Certain Publicly-Owned Facilities	Negligible	\$441,946	\$896,331	\$914,000	\$933,000
94. Boats, Vessels, and Other Water Craft as Demonstrators	Negligible	Negligible	Negligible	Negligible	Negligible
95. Purchases of Off-Road Vehicles by Certain Buyers Domiciled in Another State	***	***	***	***	***
96. Sales of Farm Products Direct from the Farm	\$4,392,542	\$4,717,485	\$5,774,845	\$5,890,000	\$6,008,000
97. Livestock Sold at Market and Racehorses Claimed at Races in Louisiana	\$414,562	\$1,543,491	\$1,596,991	\$1,629,000	\$1,662,000
98. Feed and Feed Additives for Animals Held for Business Purposes	\$2,716,917	\$1,062,124	\$1,360,546	\$1,388,000	\$1,416,000
99. Materials Used in the Production or Harvesting of Crawfish	\$213,998	\$179,280	\$227,078	\$232,000	\$236,000
100. Bait and Feed Used in the Production or Harvesting of Crawfish	\$499,199	\$609,916	\$829,373	\$846,000	\$863,000
101. Materials Used in the Production or Harvesting of Catfish	\$25,140	\$42,856	\$62,449	\$64,000	\$65,000
102. Farm Products Produced and Used by the Farmer	\$6,713,770	\$11,981,577	\$15,299,251	\$15,605,000	\$15,917,000
103. Sales of Gasoline (not subject to motor fuels tax)	***	***	***	***	***
104. Sales of Steam - Nonresidential	See number 106	See number 106	See number 106	See number 106	See number 106
105. Steam Used in Processing of Raw Agricultural Product	\$0	\$0	Negligible	Negligible	Negligible
106. Sales of Water - Nonresidential	\$5,025,457	\$6,534,636	\$10,347,802	\$10,555,000	\$10,766,000
107. Sales of Electric Power or Energy - Nonresidential	\$144,291,979	\$202,138,217	\$258,628,607	\$263,801,000	\$269,077,000
108. Sale and Purchase of Electricity for Use in Production Activity of Stripper Wells	\$0	\$0	Negligible	Negligible	Negligible
109. Sales of Fertilizers and Containers to Farmers	See number 125	See number 125	See number 125	See number 125	See number 125
110. Sales of Natural Gas - Nonresidential	See number 107	See number 107	See number 107	See number 107	See number 107
111. Energy Sources Used as Boiler Fuel, Except Refinery Gas	See number 107	See number 107	See number 107	See number 107	See number 107
112. Trucks, Automobiles, and New Aircraft Removed from Inventory for Use as Demonstrators	\$0	\$0	Negligible	Negligible	Negligible
113. Orthotic and Prosthetic Devices	\$5,865,964	\$6,393,004	\$7,723,456	\$7,878,000	\$8,035,000
114. Ostomy, Colostomy, Ileostomy, and Other Appliance Devices	\$2,817,652	\$101,273	\$148,251	\$151,000	\$154,000

Exemptions	FYE 6-21	FYE 6-22	FYE 6-23	FYE 6-24 (projected)	FYE 6-25 (projected)
ExemptionsContinued		•	•	•	•
115. Patient Aids for Home Use When Prescribed by a Physician	***	***	***	***	***
116. Medical Devices Used by Patients Under the Supervision of a Physician	\$30,359,466	\$31,017,624	\$45,528,468	\$46,439,000	\$47,368,000
117. Restorative Materials Used by Dentists	\$476,485	\$736,623	\$662,918	\$676,000	\$690,000
118. Adaptive Driving Equipment and Motor Vehicle Modification	\$0	\$11,290	Negligible	Negligible	Negligible
119. Sales of Food by Certain Institutions	\$169,686	\$286,816	\$527,554	\$538,000	\$549,000
120. Sales of Bakery Products for Home Consumption	***	***	***	***	***
121. Fees Paid by Radio and Television Broadcasters for the Rights to Broadcast Film, Video, and Tapes	***	***	***	***	***
122. Kidney Dialysis Machines, Parts, and Supplies for Home Use When Prescribed by a Physician	\$0	\$0	Negligible	\$102,000	\$104,000
123. Sales of 50-Ton Vessels and New Component Parts and Sales of Certain Materials and Services to Vessels Operating in Interstate Commerce	\$13,124,873	\$11,980,532	\$13,561,662	\$13,833,000	\$14,110,000
124. Sales of Insulin	***	***	***	***	***
125. Sales of Seeds for Planting Crops	\$12,916,414	\$24,427,116	\$28,063,523	\$28,625,000	\$29,197,000
126. Sales of Utilities to Commercial Farmers for On-Farm Storage	***	Negligible	Negligible	Negligible	Negligible
127. Sales of Admission Tickets by Little Theater Organizations	Negligible	\$16,370	\$27,210	\$28,000	\$28,000
128. Tickets to Musical Performances by Nonprofit Musical Organizations	\$0	Negligible	\$12,484	\$13,000	\$13,000
129. Sales of Pesticides for Agricultural Purposes	\$1,844,110	\$2,806,396	\$2,855,033	\$2,912,000	\$2,970,000
130. Rentals of Motion Picture Film to Commercial Theaters	***	***	***	***	***
131. Property Purchased for Exclusive Use Outside the State	\$24,992,162	\$50,218,698	\$56,889,838	\$58,028,000	\$59,188,000
132. Additional Tax Levy on Contracts Entered into Prior to and Within 90 Days of Tax Levy	\$0	\$0	\$0	\$0	\$0
133. Admissions to Entertainment by Domestic Nonprofit Charitable, Educational, and Religious Organizations	\$27,520	\$85,088	\$99,035	\$101,000	\$103,000
134. Sales of Tangible Personal Property at or Admissions to Events Sponsored by Certain Nonprofit Groups	\$33,455	\$1,966,228	\$2,232,766	\$2,277,000	\$2,323,000
135. Sales of Newspapers by Religious Organizations	***	***	***	***	***
136. Sales by Thrift Shops on Military Installations	See number 55	See number 55	See number 55	See number 55	See number 55
137. Sales to Nonprofit Literacy Organizations	***	***	***	***	***

Exemptions	FYE 6-21	FYE 6-22	FYE 6-23	FYE 6-24 (projected)	FYE 6-25 (projected)
Exemptions Continued		1	1		1
138. Sales or Purchases by Blind Persons Operating Small Businesses	See number 139	See number 139	See number 139	See number 139	See number 139
139. Purchases by Certain Organizations that Promote Training for the Blind	Negligible	Negligible	\$0	Negligible	Negligible
140. Cable Television Installation and Repair Services	Negligible	\$43,207	\$172,986	\$245,000	\$250,000
141. Receipts from Coin-Operated Washing and Drying Machines in Commercial Laundromats	\$236,256	\$293,170	\$733,369	\$748,000	\$763,000
142. Outside Gate Admissions and Parking Fees at Fairs, Festivals, and Expositions Sponsored by Nonprofit Organizations	\$0	Negligible	Negligible	Negligible	Negligible
143. Lease or Rental of Certain Vessels in Mineral Production	\$1,285,397	\$1,960,059	\$2,297,094	\$2,343,000	\$2,390,000
144. Purchases of Supplies, Fuels, and Repair Services for Boats Used by Commercial Fishermen	\$632,078	\$936,824	\$675,762	\$689,000	\$703,000
145. Certain Seafood-Processing Facilities	***	***	***	***	***
146. Certain Purchases by Student Farmers	Negligible	Negligible	Negligible	Negligible	Negligible
147. First \$50,000 of the Sales Price of Certain Farm Equipment and Attachments	\$6,139,531	\$8,926,840	\$9,520,238	\$9,711,000	\$9,905,000
148. New Vehicles Furnished by a Dealer for Driver-Education Programs	***	***	***	***	***
149. Sales of Gasohol (not subject to motor fuels tax)	See number 103	See number 103	See number 103	See number 103	See number 103
150. Construction Materials and Operating Supplies for Certain Nonprofit Retirement Centers	***	***	***	***	***
151. Purchases or Leases of Motor Vehicles for Re-Lease or Re-Rent by Qualified Lessors	***	***	***	***	***
152. Sales of Certain Fuels Used for Farm Purposes	\$2,252,670	\$3,071,068	\$3,609,220	\$3,681,000	\$3,755,000
153. Sales or Purchases by Certain Sheltered Workshops or Supported Employment Providers	\$15,728	\$19,705	\$38,344	\$39,000	\$40,000
154. Purchases of Certain Fuels for Private Residential Consumption	\$564,139	\$786,683	\$497,656	\$508,000	\$518,000
155. Specialty Mardi Gras Items Purchased or Sold by Certain Organizations	***	***	***	***	***
156. Purchases and Sales by Ducks Unlimited and Bass Life	***	***	***	***	***
157. Tickets to Dance, Drama, or Performing Arts Presentations by Certain Nonprofit Organizations	***	***	***	***	***
158. Purchases by and Sales by Certain Nonprofit Organizations Dedicated to the Conservation of Fish and Migratory Waterfowl	***	***	***	***	***

Exemptions	FYE 6-21	FYE 6-22	FYE 6-23	FYE 6-24 (projected)	FYE 6-25 (projected)
ExemptionsContinued			•	•	
159. Raw Materials Used in the Printing Process	***	***	***	***	***
160. Piggy-Back Trailers or Containers and Rolling Stock	See number 165	See number 165	See number 165	See number 165	See number 165
161. Pharmaceutical Samples Distributed in Louisiana	\$478,237	\$496,609	\$575,135	\$587,000	\$598,000
162. Catalogs Distributed in Louisiana	***	***	***	***	***
163. Certain Trucks and Trailers Used 80 Percent in Interstate Commerce	\$18,594,405	\$20,297,732	\$26,072,499	\$26,594,000	\$27,126,000
164. Certain Contract Carrier Buses Used 80 Percent in Interstate Commerce	***	***	***	***	***
165. Rail Rolling Stock Sold or Leased in Louisiana	\$10,581	\$16,146	\$27,601	\$28,000	\$29,000
166. Rail Rolling Stock Repaired or Fabricated in Louisiana	\$697,855	\$922,641	\$380,875	\$388,000	\$396,000
167. Sales of Railroad Ties to Railroads for Use in Other States	\$0	\$0	Negligible	Negligible	Negligible
168. Utilities Used by Steelworks and Blast Furnaces	See number 107	See number 107	See number 107	See number 107	See number 107
169. Sickle Cell Disease Organizations	***	***	***	***	***
170. Annual Louisiana Sales Tax Holiday	***	***	***	***	***
171. Sales of Original One-of-a-Kind Works of Art Sold in Certain Locations	Negligible	***	***	***	***
172. Hurricane Preparedness Louisiana Sales Tax Holiday	***	***	***	***	***
173. Sales of Construction Materials to Habitat for Humanity, Fuller Center for Housing, and Make it Right Foundation	***	\$0	Negligible	Negligible	Negligible
174. Sales of Construction Materials to Animal Shelters for Construction of New Animal Shelters in Louisiana	***	\$0	Negligible	Negligible	Negligible
175. Purchase of Certain Water Conservation Equipment for Use in the Sparta Groundwater Conservation District	***	***	***	***	***
176. Second Amendment Sales Tax Holiday	***	***	***	\$388,000	\$395,000
177. Sales of Polyroll Tubing	\$139,515	\$159,307	\$253,741	\$259,000	\$264,000
178. Purchase, Lease, or Repair of Certain Capital Equipment and Computer Software by Qualifying Radiation Therapy Treatment Centers	Negligible	\$23,955	Negligible	Negligible	Negligible
179. Purchases of Construction Materials by HandsOn New Orleans and Rebuilding Together New Orleans Covenant Partners	***	***	***	***	***
180. Parish Councils on Aging	\$18,824	\$24,929	\$63,782	\$65,000	\$66,000
181. Purchases of Breastfeeding Items	***	***	***	***	***

Exemptions	FYE 6-21	FYE 6-22	FYE 6-23	FYE 6-24 (projected)	FYE 6-25 (projected)
Exemptions Continued		'	1	1	•
182. Purchases by The Fore!Kids Foundation	***	***	***	***	***
183. Sales of Construction Materials to the Make It Right Foundation	***	***	***	***	***
184. Sales of Construction Materials to the St. Bernard Project, Inc.	***	***	***	***	***
185. Hurricane Laura, Hurricane Delta, and COVID-19 Pandemic Sales Tax Holiday	\$1,952,039	Negligible	Negligible	***	***
186. Purchases of Feminine Hygiene Products, Diapers, or Both for Individual Personal Use	***	\$0	\$981,269	\$1,001,000	\$1,021,000
187. Antique Airplanes Held by Private Collectors and Not Used for Commercial Purposes	***	***	***	***	***
188. Sale of Certain Antique Motor Vehicles	No data	No data	No data	No data	No data
189. Business to Business Samples at Conventions, Trade Shows, Conferences, and Similar Events	***	***	***	No data	No data
190. Sales of Agricultural Fencing Materials to Commercial Farmers	***	***	***	\$700,000	\$714,000
Alternate-Reporting Methods					
191. Certain Interchangeable Components; Optional Method to Determine	\$0	\$0	\$0	\$0	\$0
192. Helicopters Leased for Use in the Extraction, Production, or Exploration for Oil, Gas, or Other Minerals	\$0	\$0	\$0	\$0	\$0
193. Cash-Basis Sales Tax Reporting and Remitting for Health and Fitness Club Membership Contracts	\$0	\$0	\$0	\$0	\$0
194. Cash-Basis Reporting Procedure for Rental and Lease Transactions	\$0	\$0	\$0	\$0	\$0
195. Collection from Interstate and Foreign Transportation Dealers	\$0	\$0	\$0	\$0	\$0
Statutorily Prescribed Methods of Taxation					
196. Extended Time to Register Mobile Homes	\$0	\$0	\$0	\$0	\$0
197. "Sales or Cost Price" of Refinery Gas	\$0	\$0	\$0	\$0	\$0
198. News Publications Distributed at No Cost to Readers	\$0	\$0	\$0	\$0	\$0
199. Leases or Rentals of Railroad Rolling Stock and Leases or Rentals by Railway Companies and Railroad Corporations	\$0	\$0	\$0	\$0	\$0
200. Sales Through Coin-Operated Vending Machines	NRR	NRR	NRR	NRR	NRR
Credits					
201. Vendor's Compensation	\$22,534,897	\$28,688,105	\$29,280,276	\$29,866,000	\$30,463,000
Refunds					
202. Sales Tax Remitted on Bad Debts from Credit Sales	\$442,206	\$769,763	\$1,437,352	Unable to anticipate	Unable to anticipate
203. State Sales Tax Paid on Property Destroyed in a Natural Disaster	Negligible	\$23,794	Negligible	Unable to anticipate	Unable to anticipate

Exemptions	FYE 6-21	FYE 6-22	FYE 6-23	FYE 6-24 (projected)	FYE 6-25 (projected)
Refunds Continued			•		
204. Materials Used in the Construction, Restoration, or Renovation of Housing in Designated Areas	***	***	***	***	***
205. Sales, Leases, or Rentals of Durable Medical Equipment Paid by or Under Provisions of Medicare	\$0	\$0	\$0	Unable to anticipate	Unable to anticipate
206. Sales Tax Collected by Qualified Charitable Institutions	***	***	***	***	***
207. Louisiana Tax-Free Shopping Program	Negligible	\$149,065	\$238,100	Unable to anticipate	Unable to anticipate
Rebates					
208. Motor Vehicles Used by Those with Orthopedic Disabilities	\$35,599	\$48,505	\$44,025	\$45,000	\$46,000
209. Fiber-Optic Cable Equipment Rebate	\$0	\$0	\$0	Unable to anticipate	Unable to anticipate
210. Hurricane Impacted Agricultural Fencing Materials Rebate	***	***	\$0	Unable to anticipate	Unable to anticipate
Total State Sales Tax Revenue Loss	\$934,520,446	\$1,140,590,829	\$1,331,620,625	\$1,301,560,000	\$1,327,587,000
State Exemptions with Prohibitions on Taxation					
211. Credit for Sales and Use Taxes Paid to Other States on Property Imported into Louisiana	No data	No data	No data	No data	No data
212. Credit for Use Tax Paid on Automobiles Imported by Certain Members of the Armed Services	No data	No data	No data	No data	No data
213. Purchases Made with Food Stamps and WIC Vouchers	\$78,267,671	\$110,398,253	\$104,023,481	\$79,036,000	\$80,617,000
214. Use of Vehicles in Louisiana by Active Military Personnel	No data	No data	No data	No data	No data
215. Sales of Food for Preparation and Consumption in the Home	\$555,212,086	\$550,232,490	\$584,488,663	\$596,178,000	\$608,102,000
216. Sales of Electric Power or Energy to the Consumer for Residential Use	\$194,964,921	\$205,152,568	\$251,335,231	\$256,362,000	\$261,489,000
217. Sales of Natural Gas to the Consumer for Residential Use	See number 216	See number 216	See number 216	See number 216	See number 216
218. Sales of Water to the Consumer for Residential Use	See number 216	See number 216	See number 216	See number 216	See number 216
219. Drugs Prescribed by Physicians or Dentists	\$334,429,202	\$398,116,394	\$405,793,229	\$588,680,000	\$600,453,000
220. Sales of Gasoline, Gasohol, and Diesel	\$293,865,013	\$460,616,640	\$551,774,244	\$562,810,000	\$574,066,000
Total Revenue Loss from Exemptions with Prohibitions on Taxation	\$1,456,738,893	\$1,724,516,345	\$1,897,414,848	\$2,083,066,000	\$2,124,727,000
Total Sales Tax Revenue Loss	\$2,391,259,339	\$2,865,107,174	\$3,229,035,473	\$3,384,626,000	\$3,452,314,000

Individual Income Tax

Exemptions	FYE 6-21	FYE 6-22	FYE 6-23	FYE 6-24¹ (projected)	FYE 6-25¹ (projected)
Exemptions and Exclusions					
Interest on State or Local Government Obligations	NRR	NRR	NRR	NRR	NRR
2. Annual Retirement Income	\$33,418,863	\$32,976,526	\$35,111,441	\$34,409,000	\$33,721,000
3. Disability Income ²	\$1,766,832	\$1,293,304	\$750,191	\$735,000	\$720,000
4. State Employees, Teachers, and Other Retirement Benefits	\$135,693,064	\$124,165,493	\$122,246,591	\$119,802,000	\$117,406,000
5. Federal Retirement Benefits	\$44,170,917	\$39,172,660	\$39,646,298	\$38,853,000	\$39,576,000
6. Social Security Benefits	\$155,785,084	\$150,108,028	\$158,869,675	\$155,692,000	\$152,578,000
7. Military Pay	\$7,508,571	\$7,408,477	\$7,715,798	\$7,870,000	\$7,713,000
8. S Bank Income	\$3,931,214	\$5,273,868	\$5,167,921	\$5,065,000	\$4,964,000
9. Compensation for Disaster Services	\$0	\$0	\$0	Unable to anticipate	Unable to anticipate
10. Pass-Through Entity Tax Election	\$856,418	\$10,825,300	\$19,762,938	\$25,985,000	\$26,505,000
11. Mobile Workforce	***	***	See number 3	See number 3	See number 3
12. COVID-19 Relief Benefits	No data	\$1,817,730	\$3,118,448	\$3,181,000	\$477,000
13. Digital Nomad	***	***	Negligible	Negligible	Negligible
Deductions					
14. Adaptive Home Improvements for Disabled Individuals	See number 3	See number 3	See number 3	See number 3	See number 3
15. Entity-Level Income Tax Paid to Other States	Negligible	\$43,777	Negligible	\$10,000	\$10,000
16. Dependent/Blind/Aged Exemption/Deduction	\$31,930,351	\$28,969,684	\$28,353,316	\$27,786,000	\$27,230,000
17. Construction Code Retrofitting	Negligible	Negligible	Negligible	Negligible	Negligible
18. Excess Federal Itemized Deductions ³	\$160,778,279	\$151,117,814	\$95,761,358	\$15,000,000	\$3,750,000
19. Hurricane Recovery Entity Benefits	\$21,476	Negligible	Negligible	Unable to anticipate	Unable to anticipate
20. Recreation Volunteer	\$21,971	\$17,621	\$18,005	\$18,000	\$18,000
21. Volunteer Firefighter	\$56,522	\$47,443	\$41,142	\$40,000	\$39,000
22. START Savings Program Contribution	\$3,644,121	\$3,505,362	\$3,021,856	\$2,961,000	\$2,902,000
23. I.R.C. Section 280C Expense	\$600,144	\$1,013,038	\$19,064,514	\$9,532,000	\$2,383,000
24. Teachers	***	***	***	***	***
25. Net Capital Gains	\$43,546,547	\$41,756,662	\$86,853,986	\$85,117,000	\$83,415,000
26. START K-12 Savings Program Contribution	***	***	\$50,575	\$52,000	\$53,000

Footnotes for Individual Income Tax

- 1. The estimated revenue loss for FYE 6-24 and 6-25 does not reflect tax reform as provided by Acts 2021, No. 395. The exception to this is the Excess Federal Itemized Deductions, number 18 and the Federal Income Tax Deduction, number 97.
- 2. This includes the revenue loss and projected loss for disability income exclusion, deduction for military family assistance fund, deduction for adaptive home improvements for disabled individuals, and exemption for mobile
- 3. The estimated revenue loss for FYE 6-24 and 6-25 includes changes made to limit the excess federal itemized deductions to only medical expenses beginning with the 2022 tax year.

Individual Income Tax

Ex	emptions	FYE 6-21	FYE 6-22	FYE 6-23	FYE 6-24 ¹ (projected)	FYE 6-25¹ (projected)
	Deductions Continued				•	
27.	Personal Exemption-Standard Deduction ²	\$260,571,257	\$231,708,843	\$220,332,054	\$215,925,000	\$211,607,000
28.	Military Family Assistance Fund	See number 3	See number 3	See number 3	See number 3	See number 3
29.	Elementary & Secondary School Tuition	\$23,084,948	\$19,123,172	\$17,068,498	\$16,727,000	\$17,062,000
30.	Educational Expenses for Home-Schooled Children	\$454,670	\$393,706	\$379,942	\$372,000	\$379,000
31.	Fees and Other Educational Expenses for a Quality Public Education	\$3,315,448	\$2,987,055	\$2,730,323	\$2,676,000	\$2,730,000
32.	Employment of Qualified Disabled Individuals	\$0	\$0	\$0	Negligible	Unable to anticipate
33.	COVID-19 Educational Expenses	\$76,831	Negligible	Negligible	Negligible	***
34.	Adoption from Foster Care ³	***	***	\$38,935	\$22,000	\$22,000
35.	Private Adoption of Certain Infants	***	***	See number 34	See number 34	See number 34
	Credits					
36.	Net Income Taxes Paid to Other States	\$75,832,942	\$101,705,658	\$129,816,933	\$132,413,000	\$129,765,000
37.	Contribution of Tangible Property of a Sophisticated and Technological Nature to Educational Institutions	\$247,117	\$23,186	Negligible	Negligible	Unable to anticipate
38.	Louisiana Work Opportunity	***	\$0	\$0	\$15,000	\$15,000
39.	Certain Disabilities	\$321,384	\$26,085	\$16,695	Negligible	Unable to anticipate
40.	Special Allowable Credits	\$301,263	Negligible	Negligible	Negligible	Unable to anticipate
41.	Education	\$34,825	Negligible	Negligible	Negligible	***
42.	Certain Child Care Expenses	\$10,568,083	\$32,671,656	\$13,523,287	\$13,794,000	\$14,070,000
43.	Gasoline & Special Fuels Taxes for Commercial Fisherman	Negligible	***	***	***	***
44.	Family Responsibility	***	***	\$0	***	***
45.	Small-Town Health Professional	\$862,125	\$729,761	Negligible	Negligible	***
46.	Bone Marrow Donor Expense	***	***	***	***	***
47.	Educational Expense Incurred for a Degree Related to Law Enforcement	***	***	***	***	***
48.	Employment of Certain First-Time Drug Offenders	***	***	***	***	***
49.	Purchase of Bulletproof Vest	Negligible	Negligible	Negligible	Negligible	***
50.	Employment of Certain First-Time Nonviolent Offenders	***	***	***	***	***
51.	Accessible and Barrier-Free Constructed Home	\$13,849	***	***	Negligible	***
52.	Stillborn Child	***	***	\$36,085	\$57,000	\$58,000
53.	Pregnancy Related Death ⁴	***	***	Negligible	Negligible	Negligible
54.	Firearm Safety Device	***	***	***	Unable to anticipate	Unable to anticipate
55.	Donations to Assist Qualified Playgrounds	Negligible	Negligible	Negligible	Unable to anticipate	Unable to anticipate
56.	Debt Issuance Costs	\$0	\$0	\$0	\$0	\$0
57.	Donations of Property to Certain Offices and Agencies	***	***	***	***	***

Footnotes for Individual Income Tax

- 1. The estimated revenue loss for FYE 6-24 and 6-25 does not reflect tax reform as provided by Acts 2021, No. 395. The exception to this is the Excess Federal Itemized Deductions, number 18 and the Federal Income Tax Deduction, number 97.
- 2. The fiscal effect assumes no restrictions on eliminating this deduction. Assuming that to reduce this deduction below the levels in effect January 1, 1974, would require a constitutional amendment, 58 percent of the fiscal effect should be considered protecte
- 3. This includes the revenue loss and projected loss for deduction for adoption from foster care, and deduction for private adoptions of certain infants.
- 4. The estimated fiscal effect of this credit includes the total revenue loss for number 13, fiduciary income tax return.

Individual Income Tax

Exemptions	FYE 6-21	FYE 6-22	FYE 6-23	FYE 6-24 ¹ (projected)	FYE 6-25 ¹ (projected)
Credits Continued		•		•	
58. Donations of Materials, Equipment, or Instructors made to Certain Training Providers	Negligible	\$0	\$0	Unable to anticipate	Unable to anticipate
59. Long-Term Care Insurance Premiums	***	***	***	***	***
60. Living Organ Donation	Negligible	Negligible	\$0	Negligible	Unable to anticipate
61. Employment-Related Expense for Maintaining Household for Certain Disabled Dependents	Negligible	Negligible	Negligible	***	***
62. Employment of the Previously Unemployed	***	***	***	***	***
63. Purchase of Qualified Recycling Equipment	Negligible	Negligible	\$40,952	Negligible	Negligible
64. Louisiana Basic-Skills Training	***	***	***	***	***
65. Apprenticeship (2007)	Negligible	(\$10,819)	Negligible	***	***
66. Rehabilitation of Historic Structures	\$34,301,922	\$52,404,600	\$53,878,134	\$78,076,000	\$78,076,000
67. Youth Jobs	***	\$0	See note 2	See note 2	See note 2
68. Apprenticeship (2022)	***	***	See note 2	See note 2	See note 2
69. Donations to Qualified Foster Care Organizations	***	***	See note 3	See note 3	See note 3
70. Donations to Eligible Maternal Wellness Centers	***	***	***	***	***
71. Louisiana Community Development Financial Institutions Act	***	***	\$0	***	***
72. Low-Income Housing	***	***	\$0	***	***
73. Donations to School Tuition Organization	\$10,128,740	\$9,335,500	\$15,389,522	\$16,802,000	\$17,781,000
74. Rehabilitation of an Owner Occupied Residential or Mixed-Use Property	\$234,118	\$221,590	\$91,067	Negligible	***
75. Property Insurance	***	***	\$0	***	***
76. Earned Income Tax Credit	\$64,757,027	\$70,062,302	\$66,045,533	\$64,725,000	\$66,020,000
77. Amounts Paid by Certain Military Servicemembers for Obtaining Louisiana Hunting and Fishing Licenses	\$19,975	Negligible	Negligible	***	***
78. Adoption of Unrelated Infant	***	***	***	Unable to anticipate	Unable to anticipate
79. Inventory Tax/Ad Valorem Tax	\$24,737,781	\$28,994,718	\$28,918,258	\$29,497,000	\$30,087,000
80. Ad Valorem Tax on Natural Gas	\$0	\$0	\$0	Negligible	\$0
81. Ad Valorem Tax on Offshore Vessels	\$5,186,229	\$4,480,701	\$2,011,323	\$4,057,000	\$4,138,000
82. Ad Valorem Tax Paid by Certain Telephone Companies	\$0	\$0	\$0	\$0	\$0
83. Purchases from Prison Industry Enhancement Contractors	\$0	\$0	\$0	\$0	\$0

Footnotes for Individual Income Tax

- 1. The estimated revenue loss for FYE 6-24 and 6-25 does not reflect tax reform as provided by Acts 2021, No. 395. The exception to this is the Excess Federal Itemized Deductions, number 18 and the Federal Income Tax Deduction, number 97.
- 2. The estimated revenue loss for this credit is included in the total revenue loss for number 41, corporation income tax.
- 3. The estimated revenue loss for this credit is included in the total revenue loss for number 43, corporation income tax.

Five-Year Revenue Loss

Individual Income Tax

Exemptions	FYE 6-21	FYE 6-22	FYE 6-23	FYE 6-24 ¹ (projected)	FYE 6-25 ¹ (projected)
Credits Continued	·	•			•
84. LA Citizens Property Insurance Corporation Assessment ²	\$1,096,469	\$78,608	\$16,025	\$12,000	Negligible
85. Solar Energy System	***	***	\$0	***	***
86. Milk Producers	\$613,900	\$820,800	\$417,600	\$426,000	\$434,000
87. Conversion of Vehicles to Alternative Fuel	\$447,673	\$523,684	\$201,210	\$20,000	Negligible
88. Restaurant Recycling of Oyster Shells	***	***	***	***	Unable to anticipate
89. School Readiness Child Care	\$1,412,555	\$1,841,799	\$1,439,242	\$1,468,000	\$1,497,000
90. School Readiness Child Care Provider	\$2,965,513	\$5,215,097	\$5,275,286	\$5,381,000	\$5,488,000
91. School Readiness Child Care Directors and Staff	\$15,713,733	\$16,764,005	\$15,974,743	\$16,294,000	\$17,060,000
92. School Readiness Business-Supported Child Care	\$38,679	\$248,364	\$265,914	\$271,000	\$277,000
93. School Readiness Fees and Grants to Resource and Referral Agencies	\$1,184,213	\$1,748,223	\$1,257,343	\$1,282,000	\$1,308,000
94. COVID-19 Pandemic ATC License	\$0	Negligible	Negligible	Unable to anticipate	***
Rebates					
95. Donations to School Tuition Organization	\$445,548	\$174,073	\$0	***	***
96. Frontline Workers COVID-19 Hazard Pay	\$38,138,500	***	***	***	***
Total State Revenue Loss	\$1,200,837,691	\$1,181,785,154	\$1,200,718,957	\$1,132,420,000	\$1,101,334,000
Exemptions Required by the State Constitution, Federal Law,	or US Constitution				
97. Federal Income Tax Deduction ³	\$877,724,758	\$891,738,939	\$399,378,265	\$20,000,000	\$5,000,000
98. Interest on United States Government Obligations	\$3,753,241	\$2,495,300	\$3,167,604	\$3,104,000	\$3,042,000
99. Native American Income	\$192,786	\$284,412	\$195,229	\$191,000	\$187,000
Total Individual Income Tax Revenue Loss	\$2,082,508,476	\$2,076,303,805	\$1,603,460,055	\$1,155,715,000	\$1,109,563,000

Footnotes for Individual Income Tax

- 1. The estimated revenue loss for FYE 6-24 and 6-25 does not reflect tax reform as provided by Acts 2021, No. 395. The exception to this is the Excess Federal Itemized Deductions, number 18 and the Federal Income Tax Deduction, number 97.
- 2. The estimated revenue loss includes credits claimed on a stand alone form for taxpayers not required to file an individual income tax return.
- 3. The estimated revenue loss for FYE 6-24 and 6-25 includes changes made to repeal the federal income tax deduction beginning with the 2022 tax year.

Corporation Income Tax

Ex	emptions	FYE 6-21	FYE 6-22	FYE 6-23	FYE 6-24 ¹ (projected)	FYE 6-25 ¹ (projected)
	Exemptions and Exclusions	1	,	1	1	1
1.	Credit Unions	NRR	NRR	NRR	NRR	NRR
2.	Certain Foreign Corporations	NRR	NRR	NRR	NRR	NRR
3.	Electric Cooperatives	NRR	NRR	NRR	NRR	NRR
4.	State Banking Corporations and Shareholders	NRR	NRR	NRR	NRR	NRR
5.	Dividends from National Banking Corporations and State Banking Corporations	NRR	NRR	NRR	NRR	NRR
6.	Interest on State or Local Government Obligations	NRR	NRR	NRR	NRR	NRR
7.	Certain Exempt Entities	NRR	NRR	NRR	NRR	NRR
8.	Governmental Subsidies for Operating Public Transportation Systems	\$0	\$0	\$0	\$0	\$0
9.	Subchapter S Corporation	\$593,080,567	\$612,473,635	\$824,249,891	\$637,218,000	\$649,962,000
10.	Compensation for Disaster Services	No data	No data	No data	No data	No data
11.	COVID-19 Relief Benefits	No data	No data	No data	No data	No data
	Deductions					
12.	Percentage Depletion	No data	No data	No data	No data	No data
13.	Net Louisiana Operating Loss	\$163,740,247	\$163,167,516	\$256,416,744	\$192,313,000	\$196,159,000
14.	I.R.C. Section 280E Expense	No data	No data	No data	No data	No data
15.	I.R.C. Section 280C Expense	No data	No data	No data	No data	No data
16.	Interest Income and Dividend Income	No data	No data	No data	No data	No data
17.	Hurricane Recovery Entity Benefits	No data	No data	No data	No data	No data
18.	Employment of Qualified Disabled Individuals	No data	No data	No data	No data	No data
	Preferential Tax Rate					
19.	Pass-Through Entity Tax Election	\$960,050	\$9,497,205	\$16,585,980	\$29,760,000	\$30,355,000
	Credits					
20.	Insurance Company Premium Tax	\$70,749,816	\$77,975,762	\$53,724,877	\$54,799,000	\$55,895,000
21.	Louisiana Work Opportunity	***	\$0	\$0	\$67,000	\$68,000
22.	Bone Marrow Donor Expense	\$0	\$0	\$0	\$0	\$0
23.	Employment of Certain First-Time Nonviolent Offenders	***	***	\$0	***	***
24.	Donations to Assist Qualified Playgrounds	\$0	\$0	\$0	\$0	\$0

Footnotes for Corporation Income Tax

1. The estimated revenue loss for FYE 6-24 aand 6-25 does not reflect tax reform as provided by Acts 2021, No. 396. The exception to this is numbers 9, 13, 19, and 62.

Corporation Income Tax

Exemptions	FYE 6-21	FYE 6-22	FYE 6-23	FYE 6-24 ¹ (projected)	FYE 6-25 ¹ (projected)
Credits Continued		•	•	•	
25. Contribution of Tangible Property of a Sophisticated and Technological Nature to Educational Institutions	\$732,078	***	\$0	***	***
26. Employee and Dependent Health Insurance Coverage	***	***	***	***	***
27. Donations to Public Elementary or Secondary Schools	\$0	\$0	\$0	\$0	\$0
28. Debt Issuance Costs	\$0	\$0	\$0	\$0	\$0
29. Donations of Property to Certain Offices and Agencies	***	***	***	***	***
30. Donations of Materials, Equipment, or Instructors Made to Certain Training Providers	\$0	\$0	\$0	\$0	\$0
31. Employment of the Previously Unemployed	***	***	\$0	***	***
32. Purchase of Qualified Recycling Equipment	\$0	\$0	\$0	\$0	\$0
33. Louisiana Basic-Skills Training	***	***	\$0	***	***
34. Apprenticeship (2007)	\$21,210	Negligible	\$0	***	***
35. New Jobs	\$48,018	Negligible	Negligible	Negligible	***
36. Certain Refunds Issued by Utilities	\$0	\$0	\$0	\$0	\$0
37. Hiring Eligible Re-Entrants	***	***	\$0	***	***
38. Neighborhood Assistance	\$0	\$0	\$0	\$0	\$0
39. Rehabilitation of Historic Structures	\$15,888,822	\$19,746,036	\$27,110,506	\$39,286,000	\$39,286,000
40. Louisiana Community Development Financial Institutions Act	***	***	\$0	***	***
41. Youth Jobs ²	***	\$0	Negligible	\$28,000	\$29,000
42. Apprenticeship	***	***	See number 41	See number 41	See number 41
43. Donations to Qualified Foster Care Organizations ³	***	***	\$0	Unable to anticipate	Unable to anticipate
44. Donations to Eligible Maternal Wellness Centers	***	***	***	***	***
45. Low-Income Housing	***	***	\$0	***	***
46. Donations to School Tuition Organization	\$1,546,007	\$1,808,880	\$3,463,255	\$3,781,000	\$4,001,000
47. Inventory Tax/Ad Valorem Tax	\$138,782,816	\$143,728,434	\$146,072,527	\$143,151,000	\$146,014,000
48. Ad Valorem Tax on Natural Gas	\$1,769,355	\$1,568,575	\$2,206,965	\$2,097,000	\$1,992,000
49. Ad Valorem Tax on Offshore Vessels	\$8,994,213	\$5,213,879	\$4,529,126	\$5,446,000	\$5,555,000
50. Ad Valorem Tax Paid by Certain Telephone Companies	\$3,160,977	\$6,227,811	\$8,850,025	\$8,673,000	\$8,500,000

Footnotes for Corporation Income Tax

- 1. The estimated revenue loss for FYE 6-24 and 6-25 does not reflect the changes as provided by Acts 2021, No. 396. The exception to this is numbers 9, 13, 19, and 62.
- 2. The estimated revenue loss for this credit includes the total revenue loss for corporation franchise, corporation income, fiduciary income and individual income taxes. The FYE 6-24 and 6-25 estimated revenue loss also includes the total revenue loss for the Apprenticeship credit for corporation franchise, corporation income, fiduciary income and individual income taxes. The estimated revenue loss for FYE 6-24 and 6-25 does not reflect the tax reform as provided by Acts 2021, Nos. 389, 395, and 396.
- 3. The estimated revenue loss for this credit includes the total revenue loss for the credit for corporation income, fiduciary income and individual income taxes. The estimated revenue loss for FYE 6-24 and 6-25 does not reflect the tax reform as provided by Acts 2021, Nos. 395, and 396.

Corporation Income Tax

Exemptions	FYE 6-21	FYE 6-22	FYE 6-23	FYE 6-24¹ (projected)	FYE 6-25 ¹ (projected)
Credits Continued	•	•	•	•	
51. Purchases from Prison Industry Enhancement Contractors	\$0	\$0	\$0	\$0	\$0
52. LA Citizens Property Insurance Corporation Assessment ²	\$191,614	\$19,150	(\$7,857)	Negligible	Negligible
53. Solar Energy System	***	***	\$0	***	***
54. Milk Producers	\$39,600	\$43,200	\$25,200	\$25,000	\$25,000
55. Conversion of Vehicles to Alternative Fuel	\$250,132	\$276,676	\$17,263	Negligible	***
56. Restaurant Recycling of Oyster Shells	***	***	***	***	Unable to anticipate
57. School Readiness Child Care Provider	\$2,911,429	\$2,725,918	\$4,106,750	\$4,189,000	\$4,273,000
58. School Readiness Business-Supported Child Care	\$129,800	\$253,933	\$443,901	\$453,000	\$462,000
59. School Readiness Fees and Grants to Resource and Referral Agencies	\$252,256	\$339,783	\$366,001	\$373,000	\$380,000
60. COVID-19 Pandemic ATC License	Negligible	Negligible	Negligible	***	***
Rebates					
61. Donations to School Tuition Organization	\$100,851	\$26,641	\$0	***	***
Total State Revenue Loss	\$1,003,349,858	\$1,045,093,034	\$1,348,161,154	\$1,121,659,000	\$1,142,956,000
Exemptions Required by the State Constitution					
62. Federal Income Tax Deduction ³	\$80,616,102	\$113,139,286	\$138,624,895	\$15,948,000	\$3,987,000
Total Corporation Income Tax Revenue Loss	\$1,083,965,960	\$1,158,232,320	\$1,486,786,049	\$1,137,607,000	\$1,146,943,000

Footnotes for Corporation Income Tax

- 1. The estimated revenue loss for FYE 6-24 and 6-25 does not reflect the the changes as provided by Acts 2021, No. 396. The exception to this is numbers 9, 13, 19, and 62.
- 2. The estimated revenue loss includes credits claimed on a stand-alone form for taxpayers not required to file a corporation income tax return
- 3. The estimated revenue loss for FYE 6-24 and 6-25 includes changes made to repeal the federal income tax deduction beginning with the 2022 tax year.

Tax Incentives and Exemption Contracts

Exemptions	FYE 6-21	FYE 6-22	FYE 6-23	FYE 6-24 ¹ (projected)	FYE 6-25¹ (projected)
1. Atchafalaya Trace Heritage Area Development Zone Tax Exemption	\$0	***	***	***	***
2. Brownfields Investor Tax Credit	\$32,025	***	***	***	***
3. Cane River Heritage Tax Credit	\$0	***	***	***	***
4. Ports of Louisiana Tax Credits	\$0	\$0	\$0	\$0	\$0
5. Motion Picture Investor Tax Credit	\$180,000,000	\$152,651,252	\$134,482,210	\$180,000,000	\$180,000,000
6. Research and Development Tax Credit	\$5,521,533	\$7,577,391	\$11,488,084	\$7,400,000	\$8,000,000
7. Digital Interactive Media & Software Tax Credit	\$20,819,668	\$22,994,135	\$16,914,877	\$86,343,000	\$20,000,000
8. Louisiana Motion Picture Incentive Program	***	***	***	***	***
9. Louisiana Capital Companies Tax Credit Program	\$0	\$0	\$0	\$0	\$0
10. New Markets Tax Credit	Negligible	\$54,067	\$0	\$0	\$0
11. University Research and Development Parks	***	***	***	***	***
12. Industrial Tax Equalization Program	\$4,889,021	\$4,503,247	\$2,204,958	\$2,161,000	\$2,118,000
13. Exemptions for Manufacturing Establishments	\$1,500,000	\$1,250,291	\$886,430	\$750,000	\$735,000
14. Enterprise Zones	\$43,941,660	\$43,288,448	\$23,070,138	\$35,800,000	\$35,084,000
15. Sound Recording Investor Tax Credit	\$44,376	\$21,303	\$47,229	\$50,000	\$49,000
16. Urban Revitalization Tax Incentive Program	***	***	***	***	***
17. Mentor-Protégé Tax Credit	***	***	***	***	***
18. Technology Commercialization Credit and Jobs Program	***	***	***	***	***
19. Angel Investor Tax Credit Program	\$1,992,437	\$2,532,525	\$1,782,014	\$2,000,000	\$1,960,000
20. Musical & Theatrical Productions Tax Credit	\$2,379,490	\$1,246,968	\$758,797	\$1,500,000	\$1,470,000
21. Retention and Modernization Credit	\$1,910,000	\$2,892,000	\$2,302,000	\$2,348,000	\$2,395,000
22. Green Jobs Industries Credit	***	***	***	***	***
23. Louisiana Quality Jobs Program	\$157,512,623	\$198,019,582	\$150,061,656	\$170,000,000	\$173,400,000
24. Corporate Tax Apportionment Program	***	***	***	***	***
25. Corporate Headquarters Relocation Program	***	***	***	***	***
26. Competitive Projects Payroll Incentive Program	\$0	\$0	\$0	\$0	\$0
27. Procurement Processing Company Rebate Program	\$37,603,709	\$40,125,783	\$73,100,278	\$81,519,000	\$83,149,000
28. Louisiana Import Tax Credit	***	\$0	\$0	Unable to anticipate	Unable to anticipate
Total Tax Incentive and Exemption Contracts Revenue Loss	\$458,146,542	\$477,156,992	\$417,098,671	\$569,871,000	\$508,360,000

Footnotes for Tax Incentives and Exemption Contracts

1. If applicable, the estimated revenue loss for FYE 6-24 and 6-25 does not reflect the lower tax rate as provided by Acts 2021, No. 389, 395 and 396.

Exemptions	FYE 6-21	FYE 6-22	FYE 6-23	FYE 6-24 (projected)	FYE 6-25 (projected)
Gasoline Tax Exemptions					
1. Casinghead Gasoline	NRR	NRR	NRR	NRR	NRR
2. Aviation Gasoline	\$194,614	\$180,996	\$160,921	\$184,000	\$197,000
Gasoline Tax Refunds					
3. School Bus Drivers	Negligible	Negligible	Negligible	Negligible	Negligible
4. Farmers, Fishermen, and Aircraft	\$12,528	Negligible	\$11,071	Negligible	Negligible
Gasoline Tax Discount					
5. Timely Filing and Payment by Suppliers/Permissive Suppliers	\$2,104,691	\$2,212,785	\$2,073,100	\$2,191,000	\$2,235,000
Diesel Fuels Tax Exemption					
6. Dyed Diesel and Dyed Kerosene Gallons Removed for Non-Highwa Purposes	\$119,821,994	\$150,175,029	\$133,681,704	\$144,052,000	\$139,730,000
Diesel Fuels Tax Refunds					
7. School Bus Drivers	\$127,080	\$111,328	\$138,039	\$115,000	\$113,000
8. Diesel Fuels Used in Licensed Vehicles by Commercial Fishermen	n \$0	\$0	\$0	\$0	\$0
9. Undyed Diesel Fuels Used for Nontaxable Purposes	\$662,579	\$685,029	\$646,734	\$754,000	\$769,000
Diesel Fuels Tax Discount					
10. Timely Filing and Payment by Suppliers/Permissive Suppliers	\$715,812	\$823,100	\$734,687	\$715,000	\$722,000
Special Fuels Tax Refunds		_	_		
11. School Bus Owners	\$0	\$0	\$0	\$0	\$0
Special Fuels Tax Discount					
12. Timely Filing and Payment by Dealers	Negligible	Negligible	Negligible	Negligible	Negligible
Inspection Fee Exemptions			_		
13. Gasoline and Undyed Diesel Brought into Louisiana in Fuel Supp Tanks of Interstate Motor Fuel Users	y \$46,973	\$36,077	\$40,798	\$53,000	\$53,000
14. Undyed Diesel Fuel Used by Commercial Fishermen	\$0	\$0	\$0	\$0	\$0
15. Diesel Fuels Used in or Distributed to Seagoing Vessels	\$513,414	\$537,283	\$556,946	\$600,000	\$585,000
16. Exports of Gasoline or Diesel Fuels	\$946,220	\$1,022,468	\$890,433	\$1,016,000	\$996,000
Total State Revenue Loss	\$125,145,905	\$155,784,095	\$138,934,433	\$149,680,000	\$145,400,000
Federally Imposed Exemptions					
17. Gasoline and Diesel Sales to the Federal Government and Its Agence	sies \$8,618,897	\$6,870,422	\$4,666,371	\$5,785,000	\$5,103,000
18. Interstate Gasoline and Diesel Shipments/Exports	\$127,100,984	\$124,439,618	\$108,053,708	\$121,628,000	\$118,400,000
Total Revenue Loss from Federally Imposed Exemptions	\$135,719,881	\$131,310,040	\$112,720,079	\$127,413,000	\$123,503,000
Total Petroleum Products Tax Revenue Loss	\$260,865,786	\$287,094,135	\$251,654,512	\$277,093,000	\$268,903,000

Exemptions	FYE 6-21	FYE 6-22	FYE 6-23	FYE 6-24 (projected)	FYE 6-25 (projected)
Natural Gas Exclusions		1	1	1	
1. Injection	\$228,200	\$40,057	\$1,222,368	\$292,000	\$362,000
2. Produced Outside the State of Louisiana	\$106,798	Negligible	Negligible	(Negligible)	Negligible
3. Flared or Vented	\$461,538	\$244,172	\$431,801	\$293,000	\$246,000
I. Consumed in Field Operations	\$2,480,651	\$1,943,717	\$4,204,325	\$5,805,000	\$5,805,000
 Consumed in the Production of Natural Resources in the State of Louisiana 	\$0	\$0	\$0	\$0	\$0
G. Used in the Manufacture of Carbon Black	\$16,239	\$24,810	\$72,101	\$16,000	\$15,000
Natural Gas Exemptions					
. Horizontal Wells	\$197,522,415	\$116,252,331	\$163,184,111	\$366,476,000	\$355,482,000
Natural Gas Suspension					
. Deep Wells	\$162,208	\$40,920	Negligible	\$1,648,000	\$1,104,000
Natural Gas Special Rates					
. Incapable Oil-Well Gas	\$154,600	\$123,507	\$415,516	\$633,000	\$652,000
0. Incapable Gas-Well Gas	\$9,094,675	\$8,798,139	\$15,398,582	\$22,552,000	\$23,905,000
1. Orphan Wells	\$0	\$0	\$0	\$0	\$0
2. Inactive Wells	\$52,403	\$22,864	\$36,306	\$14,000	\$14,000
Natural Gas Incentive					
3. Produced Water Injection - Gas Wells	Negligible	Negligible	Negligible	Negligible	Negligible
Oil Deduction					
4. Trucking, Barging, and Pipeline Fees	\$302,568	\$313,773	\$340,319	\$598,000	\$574,000
Oil Exemptions					
5. Horizontal Wells	\$8,013,859	\$8,646,201	\$9,296,623	\$4,207,000	\$5,722,000
6. Orphan Well Rework Program	***	\$0	\$0	\$0	\$0
Oil Suspension					
7. Deep Wells	\$373,988	\$1,532,940	\$42,207	\$2,870,000	\$1,923,000
8. Tertiary Recovery	\$8,738,984	\$14,532,652	\$13,306,287	\$11,676,000	\$11,326,000
Oil Special Rates					
9. Incapable Oil Wells	\$3,239,347	\$7,977,828	\$10,352,114	\$10,880,000	\$10,880,000
20. Stripper Oil Wells	\$13,254,194	\$26,783,872	\$26,794,939	\$24,341,000	\$27,992,000

Natural Resources - Severance Tax

Exemptions	FYE 6-21	FYE 6-22	FYE 6-23	FYE 6-24 (projected)	FYE 6-25 (projected)
Oil Special Rates Continued					
21. Stripper Oil Wells - Value Less than \$20 per Barrel	\$67,090	(Negligible)	\$0	\$0	\$0
22. Orphan Wells	\$0	\$0	\$0	\$0	\$0
23. Inactive Wells	\$304,673	\$879,226	\$681,667	\$562,000	\$562,000
24. Salvage Oil	\$0	\$0	\$0	\$0	\$0
25. Horizontal Mining and Drilling Projects	\$0	\$0	\$0	\$0	\$0
Oil Incentive					
26. Produced Water Injection - Oil Wells	\$0	Negligible	\$0	\$0	\$0
Mineral Exemption					
27. Owned and Severed by Political Subdivisions	\$0	\$0	\$0	\$0	\$0
Total State Revenue Loss	\$244,574,430	\$188,157,009	\$245,779,266	\$452,863,000	\$446,564,000
Federally Imposed Tax Exemptions					
28. U.S. Government Royalty - Gas Wells	\$121,812	\$186,016	\$1,157,155	\$1,601,000	\$1,601,000
29. U.S. Government Royalty - Oil Wells	\$153,814	\$173,134	\$202,998	\$161,000	\$147,000
Total Revenue Loss From Federally Imposed Exemptions	\$275,626	\$359,150	\$1,360,153	\$1,762,000	\$1,748,000
Total Natural Resources - Severance Tax Revenue Loss	\$244,850,056	\$188,516,159	\$247,139,419	\$454,625,000	\$448,312,000

Corporation Franchise Tax

Exemptions	FYE 6-21	FYE 6-22	FYE 6-23	FYE 6-24 ¹ (projected)	FYE 6-25 ¹ (projected)
Exemptions and Exclusions		'	1	'	1
Agricultural Cooperative, Farmer Credit, and Farmers' Credit Cooperative Associations	NRR	NRR	NRR	NRR	NRR
2. Cooperative Marketing Associations	NRR	NRR	NRR	NRR	NRR
3. Credit Unions	NRR	NRR	NRR	NRR	NRR
4. Limited Liability Companies	NRR	NRR	NRR	NRR	NRR
5. Certain Foreign Corporations	NRR	NRR	NRR	NRR	NRR
6. Electric Cooperatives	NRR	NRR	NRR	NRR	NRR
7. Certain Entities	NRR	NRR	NRR	NRR	NRR
Deductions					
8. Bank-Holding Corporations	No data	No data	No data	No data	No data
9. Public-Utility Holding Corporations	No data	No data	No data	No data	No data
10. Public Water Utility Companies	No data	No data	No data	No data	No data
11. Members of Controlled Groups that Include a Telephone Corporation	No data	No data	No data	No data	No data
12. Regulated Utility Companies	No data	No data	No data	No data	No data
13. Holding Company	No data	No data	No data	No data	No data
Preferential Tax Rate					
14. Franchise Tax Suspension for Certain Businesses	\$3,620,994	\$7,480,607	\$5,073,638	\$176,000	Unable to anticipate
Credits					
15. Louisiana Work Opportunity	***	\$0	\$0	Unable to anticipate	Unable to anticipate
16. Donations to Assist Qualified Playgrounds	\$0	\$0	\$0	\$0	\$0
17. Debt Issuance Costs	\$0	\$0	\$0	\$0	\$0
18. Donations to Public Elementary or Secondary Schools	\$0	\$0	\$0	\$0	\$0
19. Donations of Materials, Equipment, or Instructors made to Certain Training Providers	\$0	\$0	\$0	\$0	\$0
20. Employment of the Previously Unemployed	***	***	\$0	***	***
21. Purchase of Qualified Recycling Equipment	Negligible	\$18,611	Negligible	Negligible	Negligible
22. Louisiana Basic-Skills Training	\$0	***	\$0	***	***
23. Apprenticeship (2007)	\$18,201	Negligible	Negligible	\$0	\$0
24. Rehabilitation of Historic Structures	\$6,929,276	\$5,065,224	\$4,276,716	\$6,197,000	\$6,197,000

Footnotes for Corporation Franchise Tax

1. The estimated revenue loss for FYE 6-24 and 6-25 does not reflect tax reform as provided by Acts 2021, No. 389.

Corporation Franchise Tax

Exemptions	FYE 6-21	FYE 6-22	FYE 6-23	FYE 6-24 ¹ (projected)	FYE 6-25 ¹ (projected)
Credits Continued		•	•	•	
25. Youth Jobs	***	\$0	See note 2	See note 2	See note 2
26. Apprenticeship	***	***	See note 2	See note 2	See note 2
27. Louisiana Capital Investment	***	***	***	***	***
28. Louisiana Community Development Financial Institutions Act	***	***	***	***	***
29. Low-Income Housing	***	***	***	***	***
30. Inventory Tax/Ad Valorem Tax	\$115,777,454	\$124,847,698	\$107,012,279	\$109,153,000	\$111,336,000
31. Ad Valorem Tax on Natural Gas	\$1,473,433	\$3,793,671	\$4,380,309	\$4,468,000	\$4,557,000
32. Ad Valorem Tax on Offshore Vessels	\$17,168,886	\$23,336,446	\$4,027,467	\$12,497,000	\$12,747,000
33. Ad Valorem Tax Paid by Certain Telephone Companies	\$8,139,281	\$8,027,787	\$1,547,415	\$1,470,000	\$1,441,000
34. Purchases from Prison Industry Enhancement Contractors	\$0	\$0	\$0	\$0	\$0
35. Milk Producers	\$10,800	\$0	\$0	Unable to anticipate	Unable to anticipate
36. School Readiness Child Care Provider	\$631,031	\$702,582	\$1,206,014	\$1,230,000	\$1,255,000
37. School Readiness Business-Supported Child Care	\$155,750	\$142,197	\$25,333	\$84,000	\$86,000
38. School Readiness Fees and Grants to Resource and Referral Agencies	\$99,014	\$110,625	\$121,328	\$124,000	\$126,000
Total State Revenue Loss	\$154,024,120	\$173,525,448	\$127,670,499	\$135,399,000	\$137,745,000

Footnotes for Corporation Franchise Tax

- 1. The estimated revenue loss for FYE 6-24 and 6-25 does not reflect tax reform as provided by Acts 2021, No. 389.
- 2. The estimated revenue loss for this credit is shown in the listing of credits for number 41, corporation income tax.

Five-Year Revenue Loss Tobacco Tax

Ex	remptions	FYE 6-21	FYE 6-22	FYE 6-23	FYE 6-24 (projected)	FYE 6-25 (projected)
	Discounts					
1.	Tobacco Stamps	\$12,387,087	\$11,445,543	\$10,124,514	\$9,581,000	\$9,006,000
2.	Timely Filing and Payment	\$2,489,751	\$2,677,825	\$2,602,913	\$2,874,000	\$3,133,000
	Exemptions					
3.	Sales to State Institutions	NRR	NRR	NRR	NRR	NRR
	Refunds					
4.	Return of Taxable Cigarettes to the Manufacturer	\$171,610	\$221,879	\$466,442	\$608,000	\$705,000
5.	Return of Taxable Product to the Manufacturer	###	###	###	###	###
6.	Return of Taxable Vapor Product by Retail Dealer to the Manufacturer	Negligible	Negligible	Negligible	Negligible	Negligible
	Total State Revenue Loss	\$15,048,448	\$14,345,247	\$13,193,869	\$13,063,000	\$12,844,000
	Federally Imposed Exemptions					
7.	Sales to the Federal Government and Its Agencies	###	###	###	###	###
8.	Interstate Shipments of Cigarettes	\$114,974,573	\$76,621,162	\$62,574,152	\$42,494,000	\$34,845,000
9.	Interstate Shipments of Tobacco Products	###	###	###	###	###
	Total Revenue Loss from Federally Imposed Exemptions	\$114,974,573	\$76,621,162	\$62,574,152	\$42,494,000	\$34,845,000
	Other Exemptions	\$20,481,723	\$21,363,036	\$17,039,608	\$15,612,000	\$15,768,000
	Total Tobacco Tax Revenue Loss	\$150,504,744	\$112,329,445	\$92,807,629	\$71,169,000	\$63,457,000

Footnotes for Tobacco Tax

Included in the row labeled Other Exemptions.

Fiduciary Income Tax

Ex	emptions	FYE 6-21	FYE 6-22	FYE 6-23	FYE 6-24 ¹ (projected)	FYE 6-25 ¹ (projected)
	Exemptions and Exclusions		•	•	•	•
1.	Interest on State or Local Government Obligations	NRR	NRR	NRR	NRR	NRR
2.	Resident Estates and Trusts Exemption	\$659,328	\$606,467	\$730,601	\$694,000	\$659,000
3.	S Bank Income	\$432,901	\$581,576	\$809,998	\$818,000	\$834,000
4.	Pass-Through Entity Tax Election	***	***	***	Unable to anticipate	Unable to anticipate
5.	Compensation for Disaster Services	\$0	\$0	\$0	Unable to anticipate	Unable to anticipate
	Deductions					
6.	Percentage Depletion	\$117,385	\$81,429	\$267,082	\$254,000	\$241,000
7.	Employment of Qualified Disabled Individuals	\$0	\$0	\$0	Unable to anticipate	Unable to anticipate
	Credits		T	1		
8.	Net Income Taxes Paid to Other States	\$2,627,421	\$2,235,737	\$3,521,548	\$3,557,000	\$3,628,000
9.	Contribution of Tangible Property of a Sophisticated and Technological Nature to Educational Institutions	\$0	***	***	***	***
10.	Certain Refunds Issued by Utilities	\$0	\$0	\$0	\$0	\$0
11.	Louisiana Work Opportunity	***	\$0	\$0	\$0	\$0
12	Employment of Certain First-Time Nonviolent Offenders	\$0	***	***	***	***
13.	Bone Marrow Donor Expense	\$0	\$0	\$0	\$0	\$0
14.	Pregnancy Related Death	***	***	See note 2	See note 2	See note 2
15.	Employment of the Previously Unemployed	***	***	***	***	***
16	Purchase of Qualified Recycling Equipment	\$0	\$0	\$0	\$0	\$0
17.	Donations to Assist Qualified Playgrounds	\$0	\$0	\$0	\$0	\$0
18	Louisiana Basic-Skills Training	***	***	***	***	***
19.	Debt Issuance Costs	\$0	\$0	\$0	\$0	\$0
20	Donations of Materials, Equipment, or Instructors Made to Certain Training Providers	\$0	\$0	\$0	\$0	\$0
21.	Rehabilitation of Historic Structures	\$6,311,364	\$3,126,961	\$994,234	\$1,441,000	\$1,441,000
22	Youth Jobs	***	\$0	See note 3	See note 3	See note 3
23	Apprenticeship (2022)	***	***	See note 3	See note 3	See note 3
24	Donations to Qualified Foster Care Organizations	***	***	See note 4	See note 4	See note 4
25	Apprenticeship (2007)	***	***	***	***	***
26	Donations to Eligible Maternal Wellness Centers	***	***	***	***	***

Footnotes for Fiduciary Income Tax

- 1. The estimated revenue loss for FYE 6-24 and 6-25 does not reflect tax reform as provided by Acts 2021, No. 395. The exception to this is the Federal Income Tax deduction, number 37.
- 2. The estimated revenue loss for this credit is included in the total revenue loss for number 53, individual income tax.
- 3. The estimated revenue loss for this credit is included in the listing of credits for number 41, corporation income tax.
- 4. The estimated revenue loss for this credit is included in the total revenue loss for number 43, corporation income tax.

Fiduciary Income Tax

Exemptions	FYE 6-21	FYE 6-22	FYE 6-23	FYE 6-24 ¹ (projected)	FYE 6-25¹ (projected)
Credits Continued					
27. Donations to School Tuition Organization	\$0	Negligible	\$15,421	\$17,000	\$18,000
28. Inventory Tax/Ad Valorem Tax	\$745,668	\$1,345,547	\$2,244,699	\$2,290,000	\$2,336,000
29. Ad Valorem Tax on Natural Gas	\$0	\$0	\$0	\$0	\$0
30. Ad Valorem Tax on Offshore Vessels	\$865,816	\$1,482,669	\$10,731	\$400,000	\$408,000
31. Ad Valorem Tax Paid by Certain Telephone Companies	\$0	\$0	\$0	\$0	\$0
32. Purchases from Prison Industry Enhancement Contractors	\$0	\$0	\$0	\$0	\$0
33. LA Citizens Property Insurance Corporation Assessments	Negligible	***	***	***	***
34. Solar Energy System	***	***	***	***	***
35. Milk Producers	\$0	\$0	\$21,600	\$0	\$0
36. Conversion of Vehicles to Alternative Fuel	\$0	\$0	\$0	***	***
37. COVID-19 Pandemic ATC License	\$0	\$0	\$0	***	***
38. Restaurant Recycling of Oyster Shells	***	***	***	***	Unable to anticipate
Rebates					
39. Donations to School Tuition Organization	***	***	\$0	***	***
Total State Revenue Loss	\$11,759,883	\$9,460,386	\$8,615,914	\$9,471,000	\$9,565,000
Exemptions Required by the State Constitution or Federal Law					
40. Federal Income Tax Deduction ²	\$16,228,856	\$14,661,455	\$21,515,161	\$5,000,000	\$1,250,000
41. Interest on United States Government Obligations	\$238,634	\$185,098	\$182,742	\$174,000	\$165,000
Total Fiduciary Income Tax Revenue Loss	\$28,227,373	\$24,306,939	\$30,313,817	\$14,645,000	\$10,980,000

Footnotes for Fiduciary Income Tax


- 1. The estimated revenue loss for FYE 6-24 and 6-25 does not reflect tax reform as provided by Acts 2021, No. 395. The exception to this is the Federal Income Tax deduction, number 41.
- 2. The estimated revenue loss for FYE 6-24 and 6-25 includes changes made to repeal the federal income tax deduction beginning with the 2022 tax year.

Exemptions FYE FYE FYE FYE FYE 6-21 6-22 6-23 6-24 6-25 (projected) (projected) **Low Alcohol Tax Discount** 1. Timely Filing and Payment \$580,481 \$578,969 \$532,563 \$535,000 \$519,000 Low Alcohol, Liquor and Wine Tax Refund/Credit Products Returned to Manufacturer or Destroyed by a Dealer \$1.075.000 \$1,044,813 \$694.496 \$361,000 \$356,000 **Liquor and Wine Tax Exemptions** 3. Antiseptic, Scientific, Religious, and Chemical Uses NRR NRR NRR NRR NRR **Liquor and Wine Tax Discount** 4. Timely Filing and Payment \$1,002,047 \$1,062,945 \$1,041,129 \$970,000 \$989,000 **Total State Revenue Loss** \$2.657.528 \$2.686.727 \$2,268,188 \$1.866.000 \$1.864.000 **Federally Imposed Exemptions Low Alcohol Tax Exemptions** Interstate Shipments \$1,570,690 \$1,580,225 \$1,180,525 \$1,372,000 \$1,523,000 Sales to the Federal Government and Its Agencies \$137,168 \$122,741 \$137,897 \$156,000 \$176,000 Sales to Ships Engaged in Interstate or Foreign Negligible Negligible Negligible Negligible Negligible Commerce **Liquor and Wine Tax Exemptions** Interstate Shipments of Alcoholic Beverages \$2,623,764 \$1,999,549 \$720,580 \$233,000 \$201,000 Foreign Consul and Foreign Commerce Negligible Negligible \$15,695 Negligible \$15,000 10. Sales to the Federal Government and Its Agencies \$41,141 \$48,385 \$79,876 \$89,000 \$113,000 \$2,134,573 **Total Revenue Loss from Federally Imposed Exemptions** \$4,372,763 \$3,750,900 \$1,850,000 \$2.028.000 **Total Liquors - Alcoholic Beverage Tax Revenue Loss** \$7,030,291 \$6,437,627 \$4,402,761 \$3,716,000 \$3.892.000


Miscellaneous

Exemptions	FYE 6-21	FYE 6-22	FYE 6-23	FYE 6-24 (projected)	FYE 6-25 (projected)
Exemptions		•	•	'	
Consumable Hemp Products Tax					
CBD Products Approved for Marketing as a Prescription Medication	NRR	NRR	NRR	NRR	NRR
2. CBD Products Recommended for Therapeutic Use Pursuant to R.S. 40:1046	NRR	NRR	NRR	NRR	NRR
Total Consumable Hemp Products Tax Revenue Loss	NRR	NRR	NRR	NRR	NRR
Hazardous Waste Disposal Tax					
3. Timely Payment	Negligible	\$10,958	Negligible	Negligible	Negligible
Total Hazardous Waste Disposal Tax Revenue Loss	Negligible	\$10,958	Negligible	Negligible	Negligible
Oil Spill Contingency Fee					
4. Timely Payment	\$24,868	\$29,877	\$36,099	\$28,000	\$28,000
Total Oil Spill Contingency Fee Revenue Loss	\$24,868	\$29,877	\$36,099	\$28,000	\$28,000
Public Utilities and Carriers Taxes					
Inspection and Supervision Fee			_	_	
5. Ten-Mile Zone	NRR	NRR	NRR	NRR	NRR
6. Power Cost	NRR	NRR	NRR	NRR	NRR
Transportation and Communication Utilities Tax					
7. Seven-Mile Zone ¹	\$3,557,690	\$3,719,458	\$9,381,294	\$9,417,000	\$9,417,000
Total Public Utilities and Carriers Taxes Revenue Loss	\$3,557,690	\$3,719,458	\$9,381,294	\$9,417,000	\$9,417,000
Telecommunication Tax for the Deaf					
8. Timely Payment	\$76,257	\$77,091	\$74,874	\$75,000	\$76,000
9. Prepaid Wireless Devices and Wireless Devices Used for Data Only	Negligible	Negligible	Negligible	\$0	\$0
Federally Imposed Tax Exemptions					
10. Sales to the Federal Government and Its Agencies	Negligible	Negligible	Negligible	Negligible	Negligible
Total Telecommunication Tax for the Deaf Revenue Loss	\$76,257	\$77,091	\$74,874	\$75,000	\$76,000
Total Miscellaneous Taxes Revenue Loss	\$3,658,815	\$3,837,384	\$9,492,267	\$9,520,000	\$9,521,000

Tax Exemptions by Classification - Five-Year Estimated Revenue Loss



Part 5



Tax Exemptions by Classification Summary

Classifications	FYE 6-21	FYE 6-22	FYE 6-23	FYE 6-24 ¹ (projected)	FYE 6-25¹ (projected)
Agricultural/Rural	\$ 52,346,857	\$ 70,925,891	\$ 78,609,148	\$ 80,848,000	\$ 82,463,000
Business Environment	743,505,033	870,956,363	931,306,842	913,460,000	923,669,000
Dealers and Vendors Compensation and Discounts	41,915,891	47,607,198	46,500,155	46,835,000	47,171,000
Educational Breaks for Educational Institutions	26,657,253	30,409,150	31,652,428	33,875,000	34,993,000
Educational Breaks for Taxpayers	44,294,793	39,307,516	43,696,673	44,971,000	46,536,000
Louisiana Constitutional Mandates	2,353,040,938	2,633,657,772	2,352,909,688	2,044,978,000	2,054,347,000
Normal Tax Structure	1,976,619,313	2,063,053,795	2,466,553,396	2,390,081,000	2,394,787,000
Retirement, Disability and Military	378,684,690	355,150,573	364,356,689	357,361,000	351,714,000
Sales Tax - Alternative Reporting Methods or Statutorily Prescribed Methods of Taxation	0	0	0	0	0
Specialty Sales Tax Exemptions	45,023,106	65,033,985	71,066,113	77,495,000	79,045,000
Tax Incentives and Exemption Contracts	521,860,062	557,721,403	503,449,328	694,981,000	633,472,000
Miscellaneous	681,093,566	639,023,782	609,760,692	529,101,000	511,793,000
Summary of Total Revenue Loss by Classification	\$6,865,041,502	\$7,372,847,428	\$7,499,861,152	\$7,213,986,000	\$7,159,990,000

Due to the potential of taxpayer reporting errors on Form R-1029, Louisiana Department of Revenue Sales Tax Return, there is a risk of classification errors for sales tax revenue losses reported in the Tax Exemption Budget document.

Footnotes for Tax Exemptions by Classification

1. In regards to exemptions, exclusions, deductions and nonrefundable credits for Corporation Franchise Tax, Corporation Income Tax, Fiduciary Income Tax, and Individual Income Tax, including those listed under Tax Incentives and Exemption Contracts, the estimated revenue loss for FYE 6-24 and 6-25 does not reflect tax reform as provided by Acts 2021, Nos. 389, 395 and 396. The exception to this is noted where applicable.

Ex	emptions	FYE 6-21	FYE 6-22	FYE 6-23	FYE 6-24	FYE 6-25
					(projected)	(projected)
	Corporation Franchise Tax		•			
1.	Agricultural Cooperative, Farmer Credit, and Farmers' Credit Cooperative Associations	NRR	NRR	NRR	NRR	NRR
2.	Cooperative Marketing Associations	NRR	NRR	NRR	NRR	NRR
35.	Milk Producers	\$10,800	\$0	\$0	Unable to anticipate	Unable to anticipate
	Corporation Income Tax					
50.	Milk Producers	\$39,600	\$43,200	\$25,200	\$25,000	\$25,000
	Fiduciary Income Tax					
35.	Milk Producers	\$0	\$0	\$21,600	\$0	\$0
	Individual Income Tax					
43.	Gasoline & Special Fuels Taxes for Commercial Fisherman	Negligible	***	***	***	***
86.	Milk Producers	\$613,900	\$820,800	\$417,600	\$426,000	\$434,000
	Petroleum Products Tax					
4.	Farmers, Fishermen, and Aircraft	\$12,528	Negligible	\$11,071	Negligible	Negligible
8.	Diesel Fuels Used in Licensed Vehicles by Commercial Fishermen	\$0	\$0	\$0	\$0	\$0
14.	Undyed Diesel Fuel Used by Commercial Fishermen	\$0	\$0	\$0	\$0	\$0
	Sales Tax					
38.	Sales of Raw Agricultural Commodities	\$12,689,168	\$9,459,885	\$7,852,868	\$8,010,000	\$8,170,000
59.	First \$50,000 of New Farm Equipment Used in Poultry Production	See number 147	See number 147	See number 147	See number 147	See number 147
73.	Pharmaceuticals Administered to Livestock for Agricultural Purposes	\$80,415	\$137,726	\$152,759	\$156,000	\$159,000
96.	Sales of Farm Products Direct from the Farm	\$4,392,542	\$4,717,485	\$5,774,845	\$5,890,000	\$6,008,000
97.	Livestock Sold at Market and Racehorses Claimed at Races in Louisiana	\$414,562	\$1,543,491	\$1,596,991	\$1,629,000	\$1,662,000
98.	Feed and Feed Additives for Animals Held for Business Purposes	\$2,716,917	\$1,062,124	\$1,360,546	\$1,388,000	\$1,416,000
99.	Materials Used in the Production or Harvesting of Crawfish	\$213,998	\$179,280	\$227,078	\$232,000	\$236,000
100	. Bait and Feed Used in the Production or Harvesting of Crawfish	\$499,199	\$609,916	\$829,373	\$846,000	\$863,000
101.	Materials Used in the Production or Harvesting of Catfish	\$25,140	\$42,856	\$62,449	\$64,000	\$65,000

Exemptions	FYE 6-21	FYE 6-22	FYE 6-23	FYE 6-24 (projected)	FYE 6-25 (projected)
Sales TaxContinued		•	•	•	
102. Farm Products Produced and Used by the Farmer	\$6,713,770	\$11,981,577	\$15,299,251	\$15,605,000	\$15,917,000
105. Steam Used in Processing of Raw Agricultural Product	\$0	\$0	Negligible	Negligible	Negligible
109. Sales of Fertilizers and Containers to Farmers	See number 125	See number 125	See number 125	See number 125	See number 125
125. Sales of Seeds for Planting Crops	\$12,916,414	\$24,427,116	\$28,063,523	\$28,625,000	\$29,197,000
126. Sales of Utilities to Commercial Farmers for On-Farm Storage	***	Negligible	Negligible	Negligible	Negligible
129. Sales of Pesticides for Agricultural Purposes	\$1,844,110	\$2,806,396	\$2,855,033	\$2,912,000	\$2,970,000
144. Purchases of Supplies, Fuels, and Repair Services for Boats Used by Commercial Fishermen	\$632,078	\$936,824	\$675,762	\$689,000	\$703,000
145. Certain Seafood-Processing Facilities	***	***	***	***	***
146. Certain Purchases by Student Farmers	Negligible	Negligible	Negligible	Negligible	Negligible
147. First \$50,000 of the Sales Price of Certain Farm Equipment and Attachments	\$6,139,531	\$8,926,840	\$9,520,238	\$9,711,000	\$9,905,000
152. Sales of Certain Fuels Used for Farm Purposes	\$2,252,670	\$3,071,068	\$3,609,220	\$3,681,000	\$3,755,000
177. Sales of Polyroll Tubing	\$139,515	\$159,307	\$253,741	\$259,000	\$264,000
190. Sales of Agricultural Fencing Materials to Commercial Farmers	***	***	***	\$700,000	\$714,000
210. Hurricane Impacted Agricultural Fencing Materials Rebate	***	***	\$0	Unable to anticipate	Unable to anticipate
Total Agricultural/Rural Revenue Loss	\$52,346,857	\$70,925,891	\$78,609,148	\$80,848,000	\$82,463,000

Ex	emptions	FYE 6-21	FYE 6-22	FYE 6-23	FYE 6-24 (projected)	FYE 6-25 (projected)
	BUSINESS ENVIRONMENT- GENERAL					
	Corporation Franchise Tax					
3.	Credit Unions	NRR	NRR	NRR	NRR	NRR
4.	Limited Liability Companies	NRR	NRR	NRR	NRR	NRR
5.	Certain Foreign Corporations	NRR	NRR	NRR	NRR	NRR
6.	Electric Cooperatives	NRR	NRR	NRR	NRR	NRR
7.	Certain Entities	NRR	NRR	NRR	NRR	NRR
8.	Bank-Holding Corporations	No data	No data	No data	No data	No data
9.	Public-Utility Holding Corporations	No data	No data	No data	No data	No data
10.	Public Water Utility Companies	No data	No data	No data	No data	No data
11.	Members of Controlled Groups that Include a Telephone Corporation	No data	No data	No data	No data	No data
12.	Regulated Utility Companies	No data	No data	No data	No data	No data
13.	Holding Company	No data	No data	No data	No data	No data
	Corporation Income Tax					
1.	Credit Unions	NRR	NRR	NRR	NRR	NRR
2.	Certain Foreign Corporations	NRR	NRR	NRR	NRR	NRR
3.	Electric Cooperatives	NRR	NRR	NRR	NRR	NRR
4.	State Banking Corporations and Shareholders	NRR	NRR	NRR	NRR	NRR
5.	Dividends from National Banking Corporations and State Banking Corporations	NRR	NRR	NRR	NRR	NRR
7.	Certain Exempt Entities	NRR	NRR	NRR	NRR	NRR
12.	Percentage Depletion	No data	No data	No data	No data	No data
36.	Certain Refunds Issued by Utilities	\$0	\$0	\$0	\$0	\$0
	Fiduciary Income Tax ¹					
6.	Percentage Depletion	\$117,385	\$81,429	\$267,082	\$254,000	\$241,000
10.	Certain Refunds Issued by Utilities	\$0	\$0	\$0	\$0	\$0
	Miscellaneous Taxes					
5.	Ten-Mile Zone (Inspection and Supervision Fee)	NRR	NRR	NRR	NRR	NRR
6.	Power Cost (Inspection and Supervision Fee)	NRR	NRR	NRR	NRR	NRR
7.	Seven-Mile Zone (Transportation and Communication Utilities Tax)	\$3,557,690	\$3,719,458	\$9,381,294	\$9,417,000	\$9,417,000

Footnotes for Business Environment

1. In regards to deductions for Fiduciary Income Tax, the estimated revenue loss for FYE 6-24 and 6-25 does not reflect tax reform as provided by Acts 2021, No. 395.

Business Environment

Exemptions	FYE 6-21	FYE 6-22	FYE 6-23	FYE 6-24 (projected)	FYE 6-25 (projected)
BUSINESS ENVIRONMENT - GENERAL Continued					
Natural Resources - Severance Tax					
1. Injection (Gas)	\$228,200	\$40,057	\$1,222,368	\$292,000	\$362,000
3. Flared or Vented (Gas)	\$461,538	\$244,172	\$431,801	\$293,000	\$246,000
Petroleum Products Tax			·	·	
1. Casinghead Gasoline	NRR	NRR	NRR	NRR	NRR
2. Aviation Gasoline	\$194,614	\$180,996	\$160,921	\$184,000	\$197,000
6. Dyed Diesel and Dyed Kerosene Gallons Removed for Non-Highway Purposes	\$119,821,994	\$150,175,029	\$133,681,704	\$144,052,000	\$139,730,000
9. Undyed Diesel Fuels Used for Nontaxable Purposes	\$662,579	\$685,029	\$646,734	\$754,000	\$769,000
Sales Tax					
9. Manufacturers Rebates on New Motor Vehicles	\$19,581,348	\$6,283,039	\$3,548,602	\$3,620,000	\$3,692,000
32. Purchases of Automobiles for Lease or Rental	\$60,559,004	\$52,719,240	\$68,117,709	\$69,480,000	\$70,870,000
163. Certain Trucks and Trailers Used 80 Percent in Interstate Commerce	\$18,594,405	\$20,297,732	\$26,072,499	\$26,594,000	\$27,126,000
164. Certain Contract Carrier Buses Used 80 Percent in Interstate Commerce	***	***	***	***	***
165. Rail Rolling Stock Sold or Leased in Louisiana	\$10,581	\$16,146	\$27,601	\$28,000	\$29,000
189. Business to Business Samples at Conventions, Trade Shows, Conferences and Similar Events	***	***	***	No data	No data
Total Business Environment - General Revenue Loss	\$223,789,338	\$234,442,327	\$243,558,315	\$254,968,000	\$252,679,000
BUSINESS ENVIRONMENT - INVENTORY TAX/AD VALOREM TAX					
Corporation Franchise Tax					
30. Inventory Tax/Ad Valorem Tax	\$115,777,454	\$124,847,698	\$107,012,279	\$109,153,000	\$111,336,000
31. Ad Valorem Tax on Natural Gas	\$1,473,433	\$3,793,671	\$4,380,309	\$4,468,000	\$4,557,000
32. Ad Valorem Tax on Offshore Vessels	\$17,168,886	\$23,336,446	\$4,027,467	\$12,497,000	\$12,747,000
33. Ad Valorem Tax Paid by Certain Telephone Companies	\$8,139,281	\$8,027,787	\$1,547,415	\$1,470,000	\$1,441,000
Corporation Income Tax					
47. Inventory Tax/Ad Valorem Tax	\$138,782,816	\$143,728,434	\$146,072,527	\$143,151,000	\$146,014,000
48. Ad Valorem Tax on Natural Gas	\$1,769,355	\$1,568,575	\$2,206,965	\$2,097,000	\$1,992,000
49. Ad Valorem Tax on Offshore Vessels	\$8,994,213	\$5,213,879	\$4,529,126	\$5,446,000	\$5,555,000
50. Ad Valorem Tax Paid by Certain Telephone Companies	\$3,160,977	\$6,227,811	\$8,850,025	\$8,673,000	\$8,500,000

Business Environment

Exemptions	FYE	FYE	FYE	FYE	FYE
	6-21	6-22	6-23	6-24	6-25
				(projected)	(projected)
BUSINESS ENVIRONMENT - INVENTORY TAX/AD VALOREM TAX	Continued				
Fiduciary Income Tax					
28. Inventory Tax/Ad Valorem Tax	\$745,668	\$1,345,547	\$2,244,699	\$2,290,000	\$2,336,000
29. Ad Valorem Tax on Natural Gas	\$0	\$0	\$0	\$0	\$0
30. Ad Valorem Tax on Offshore Vessels	\$865,816	\$1,482,669	\$10,731	\$400,000	\$408,000
31. Ad Valorem Tax Paid by Certain Telephone Companies	\$0	\$0	\$0	\$0	\$0
Individual Income Tax					
79. Inventory Tax /Ad Valorem Tax	\$24,737,781	\$28,994,718	\$28,918,258	\$29,497,000	\$30,087,000
80. Ad Valorem Tax on Natural Gas	\$0	\$0	\$0	Negligible	\$0
81. Ad Valorem Tax on Offshore Vessels	\$5,186,229	\$4,480,701	\$2,011,323	\$4,057,000	\$4,138,000
82. Ad Valorem Tax Paid by Certain Telephone Companies	\$0	\$0	\$0	\$0	\$0
Total Business Environment - Inventory Tax/Ad Valorem Tax Revenue Loss	\$326,801,909	\$353,047,936	\$311,811,124	\$323,199,000	\$329,111,000
BUSINESS ENVIRONMENT-BUSINESS UTILITIES SALES TAX					
Sales Tax					
13. Purchases of Electric Power and Natural Gas by Paper or Wood Products Manufacturing Facilities	See number 107				
35. Natural Gas Used in the Production of Iron	See number 107				
36. Electricity for Chlor-Alkali Manufacturing Process	\$10,599,531	\$15,395,568	\$20,506,576	\$10,788,000	\$11,003,000
45. Pelletized Paper Waste Used in a Permitted Boiler	***	***	***	***	***
51. Natural Gas Held, Used, or Consumed in Providing Natural Gas Storage Services or Operating Natural Gas Storage Facilities	See number 107				
85. Use Tax on Residue or Byproducts Consumed by the Producer	***	***	***	***	***
104. Sales of Steam - Nonresidential	See number 106				
106. Sales of Water - Nonresidential	\$5,025,457	\$6,534,636	\$10,347,802	\$10,555,000	\$10,766,000
107. Sales of Electric Power or Energy - Nonresidential	\$144,291,979	\$202,138,217	\$258,628,607	\$263,801,000	\$269,077,000
108. Sale and Purchase of Electricity for Use in Production Activity of Stripper Wells	\$0	\$0	Negligible	Negligible	Negligible
110. Sales of Natural Gas - Nonresidential	See number 107				
111. Energy Sources Used as Boiler Fuel, Except Refinery Gas	See number 107				
168. Utilities Used by Steelworks and Blast Furnaces	See number 107				
Total Business Environment - Business Utilities Sales Tax Revenue Loss	\$159,916,967	\$224,068,421	\$289,482,985	\$285,144,000	\$290,846,000

Business Environment

Ex	emptions	FYE 6-21	FYE 6-22	FYE 6-23	FYE 6-24 (projected)	FYE 6-25 (projected)
	BUSINESS ENVIRONMENT-DIRECT INPUTS AND CONSUMABLES		•			
	Natural Resources - Severance Tax					
4.	Consumed in Field Operations (Gas)	\$2,480,651	\$1,943,717	\$4,204,325	\$5,805,000	\$5,805,000
5.	Consumed in the Production of Natural Resources in the State of Louisiana (Gas)	\$0	\$0	\$0	\$0	\$0
6.	Used in the Manufacture of Carbon Black (Gas)	\$16,239	\$24,810	\$72,101	\$16,000	\$15,000
	Sales Tax					
14.	Purchases of Consumables by Paper and Wood Manufacturers and Loggers	\$9,616,971	\$26,596,601	\$51,796,073	\$15,656,000	\$15,969,000
17.	Rentals or Leases of Certain Oilfield Property to be Re-Leased or Re-Rented	\$799,316	\$1,843,725	\$2,401,687	\$3,589,000	\$3,660,000
25.	Leases or Rentals of Pallets Used in Packaging Products Produced by a Manufacturer	***	***	***	***	***
	Total Business Environment - Direct Inputs and Consumables Revenue Loss	\$12,913,177	\$30,408,853	\$58,474,186	\$25,066,000	\$25,449,000
	BUSINESS ENVIRONMENT-MANUFACTURING MACHINERY AND E	QUIPMENT				
	Sales Tax					
7.	Separately Stated Labor Charges on Property Repaired Out-of-State	***	***	***	***	***
11.	Purchases of Manufacturing Machinery and Equipment	\$16,358,497	\$19,166,907	\$21,810,593	\$22,247,000	\$22,692,000
12.	Purchases of Certain Machinery and Equipment Used to Produce a News Publication	See number 11	See number 11	See number 11	See number 11	See number 11
24.	Property Used in the Manufacture, Production, or Extraction of Unblended Diesel	***	***	***	***	***
43.	Pollution Control Devices and Systems	***	***	***	***	***
79.	Purchases by Motor Vehicle Manufacturers	See number 11	See number 11	See number 11	See number 11	See number 11
80.	Purchases by Glass Manufacturers	See number 11	See number 11	See number 11	See number 11	See number 11
81.	Purchases of Machinery and Equipment by Owners of Certain Radio Stations	***	***	***	***	***
82.	Purchases of Machinery and Equipment by Certain Utilities	\$2,439,748	\$7,861,860	\$3,872,545	\$493,000	\$502,000
143	Lease or Rental of Certain Vessels in Mineral Production	\$1,285,397	\$1,960,059	\$2,297,094	\$2,343,000	\$2,390,000
	Total Business Environment - Manufacturing Machinery and Equipment Revenue Loss	\$20,083,642	\$28,988,826	\$27,980,232	\$25,083,000	\$25,584,000
	Total Business Environment Revenue Loss	\$743,505,033	\$870,956,363	\$931,306,842	\$913,460,000	\$923,669,000

Dealers and Vendors Compensation and Discounts

Exemptions	FYE 6-21	FYE 6-22	FYE 6-23	FYE 6-24 (projected)	FYE 6-25 (projected)
Liquors - Alcoholic Beverage Tax	•		•	•	
1. Timely Filing and Payment (Low Alcohol)	\$580,481	\$578,969	\$532,563	\$535,000	\$519,000
4. Timely Filing and Payment (Liquor and Wine)	\$1,002,047	\$1,062,945	\$1,041,129	\$970,000	\$989,000
Miscellaneous Taxes					
3. Timely Payment (Hazardous Waste Disposal)	Negligible	\$10,958	Negligible	Negligible	Negligible
4. Timely Payment (Oil Spill Contingency Fee)	\$24,868	\$29,877	\$36,099	\$28,000	\$28,000
8. Timely Payment (Telecommunication Tax for the Deaf)	\$76,257	\$77,091	\$74,874	\$75,000	\$76,000
Petroleum Products Tax	'				
5. Timely Filing and Payment by Suppliers/Permissive Suppliers (Gasoline)	\$2,104,691	\$2,212,785	\$2,073,100	\$2,191,000	\$2,235,000
10. Timely Filing and Payment by Suppliers/Permissive Suppliers (Diesel Fuels)	\$715,812	\$823,100	\$734,687	\$715,000	\$722,000
12. Timely Filing and Payment by Dealers (Special Fuels)	Negligible	Negligible	Negligible	Negligible	Negligible
Tobacco Tax					
1. Tobacco Stamps	\$12,387,087	\$11,445,543	\$10,124,514	\$9,581,000	\$9,006,000
2. Timely Filing and Payment	\$2,489,751	\$2,677,825	\$2,602,913	\$2,874,000	\$3,133,000
Sales Tax					
201. Vendor's Compensation	\$22,534,897	\$28,688,105	\$29,280,276	\$29,866,000	\$30,463,000
Total Dealers and Vendors Compensation and Discounts Revenue Loss	\$41,915,891	\$47,607,198	\$46,500,155	\$46,835,000	\$47,171,000

Educational Breaks for Educational Institutions

Ex	emptions	FYE 6-21	FYE 6-22	FYE 6-23	FYE 6-24 (projected)	FYE 6-25 (projected)
	Corporation Franchise Tax					
18.	Donations to Public Elementary or Secondary Schools	\$0	\$0	\$0	\$0	\$0
19.	Donations of Materials, Equipment, or Instructors made to Certain Training Providers	\$0	\$0	\$0	\$0	\$0
36.	School Readiness Child Care Provider	\$631,031	\$702,582	\$1,206,014	\$1,230,000	\$1,255,000
37.	School Readiness Business-Supported Child Care	\$155,750	\$142,197	\$25,333	\$84,000	\$86,000
38.	School Readiness Fees and Grants to Resource and Referral Agencies	\$99,014	\$110,625	\$121,328	\$124,000	\$126,000
	Corporation Income Tax ¹					
25.	Contribution of Tangible Property of a Sophisticated and Technological Nature to Educational Institutions	\$732,078	***	\$0	***	***
27.	Donations to Public Elementary or Secondary Schools	\$0	\$0	\$0	\$0	\$0
30.	Donations of Materials, Equipment, or Instructors Made to Certain Training Providers	\$0	\$0	\$0	\$0	\$0
57.	School Readiness Child Care Provider	\$2,911,429	\$2,725,918	\$4,106,750	\$4,189,000	\$4,273,000
58.	School Readiness Business-Supported Child Care	\$129,800	\$253,933	\$443,901	\$453,000	\$462,000
59.	School Readiness Fees and Grants to Resource and Referral Agencies	\$252,256	\$339,783	\$366,001	\$373,000	\$380,000
	Fiduciary Income Tax			•		
9.	Contribution of Tangible Property of a Sophisticated and Technological Nature to Educational Institutions	\$0	***	***	***	***
20.	Donations of Materials, Equipment, or Instructors Made to Certain Training Providers	\$0	\$0	\$0	\$0	\$0
	Individual Income Tax ¹					
37.	Contribution of Tangible Property of a Sophisticated and Technological Nature to Educational Institutions	\$247,117	\$23,186	Negligible	Negligible	Unable to anticipate
58.	Donations of Materials, Equipment, or Instructors made to Certain Training Providers	Negligible	\$0	\$0	Unable to anticipate	Unable to anticipate
90.	School Readiness Child Care Provider	\$2,965,513	\$5,215,097	\$5,275,286	\$5,381,000	\$5,488,000
91.	School Readiness Child Care Directors and Staff	\$15,713,733	\$16,764,005	\$15,974,743	\$16,294,000	\$17,060,000
92.	School Readiness Business-Supported Child Care	\$38,679	\$248,364	\$265,914	\$271,000	\$277,000
93.	School Readiness Fees and Grants to Resource and Referral Agencies	\$1,184,213	\$1,748,223	\$1,257,343	\$1,282,000	\$1,308,000

Footnotes for Educational Breaks for Educational Institutions

1. In regards to nonrefundable credits for Corporation Income Tax, and Individual Income Tax, the estimated revenue loss for FYE 6-24 and 6-25 does not reflect tax reform as provided by Acts 2021, Nos. 395 and 396.

Educational Breaks for Educational Institutions

Exemptions	FYE 6-21	FYE 6-22	FYE 6-23	FYE 6-24 (projected)	FYE 6-25 (projected)
Sales Tax				(ргојескей)	(projectica)
21. Certain Educational Materials and Equipment Used for Classroom Instruction	\$709,109	\$500,327	\$580,858	\$2,125,000	\$2,167,000
27. Purchases by Regionally Accredited Independent Educational Institutions	\$619,263	\$627,850	\$906,987	\$925,000	\$944,000
52. Purchases by a Private Postsecondary Academic Degree-Granting Institution	\$25,492	\$348,544	\$620,913	\$633,000	\$646,000
53. Purchases of Food Items for School Lunch or Breakfast Programs by Nonpublic Elementary or Secondary Schools	See number 119	See number 119	See number 119	See number 119	See number 119
84. Donations to Certain Schools	\$242,776	\$658,516	\$501,057	\$511,000	\$521,000
148. New Vehicles Furnished by a Dealer for Driver-Education Programs	***	***	***	***	***
Total Educational Breaks for Educational Institutions Revenue Loss	\$26,657,253	\$30,409,150	\$31,652,428	\$33,875,000	\$34,993,000

Educational Breaks for Taxpayers

Ex	emptions	FYE 6-21	FYE 6-22	FYE 6-23	FYE 6-24 (projected)	FYE 6-25 (projected)
	Corporation Income Tax ¹					
46.	Donations to School Tuition Organization (credit)	\$1,546,007	\$1,808,880	\$3,463,255	\$3,781,000	\$4,001,000
61.	Donations to School Tuition Organization (rebate)	\$100,851	\$26,641	\$0	***	***
	Fiduciary Income Tax					
27.	Donations to School Tuition Organization (credit)	\$0	Negligible	\$15,421	\$17,000	\$18,000
39.	Donations to School Tuition Organization (rebate)	***	***	\$0	***	***
	Individual Income Tax ¹				,	
22.	START Savings Program Contribution	\$3,644,121	\$3,505,362	\$3,021,856	\$2,961,000	\$2,902,000
24.	Teachers	***	***	***	***	***
26.	START K-12 Savings Program Contribution	***	***	\$50,575	\$52,000	\$53,000
29.	Elementary & Secondary School Tuition	\$23,084,948	\$19,123,172	\$17,068,498	\$16,727,000	\$17,062,000
30.	Educational Expenses for Home-Schooled Children	\$454,670	\$393,706	\$379,942	\$372,000	\$379,000
31.	Fees and Other Educational Expenses for a Quality Public Education	\$3,315,448	\$2,987,055	\$2,730,323	\$2,676,000	\$2,730,000
41.	Education	\$34,825	Negligible	Negligible	Negligible	***
47.	Educational Expense Incurred for Degree Related to Law Enforcement	***	***	***	***	***
73.	Donations to School Tuition Organization (credit)	\$10,128,740	\$9,335,500	\$15,389,522	\$16,802,000	\$17,781,000
89.	School Readiness Child Care	\$1,412,555	\$1,841,799	\$1,439,242	\$1,468,000	\$1,497,000
95.	Donations to School Tuition Organization (rebate)	\$445,548	\$174,073	\$0	***	***
	Petroleum Products Tax					
3.	School Bus Drivers (Gasoline)	Negligible	Negligible	Negligible	Negligible	Negligible
7.	School Bus Drivers (Diesel Fuels)	\$127,080	\$111,328	\$138,039	\$115,000	\$113,000
11.	School Bus Owners (Special Fuels)	\$0	\$0	\$0	\$0	\$0
	Total Educational Breaks for Taxpayers Revenue Loss	\$44,294,793	\$39,307,516	\$43,696,673	\$44,971,000	\$46,536,000

Footnotes for Educational Breaks for Educational Institutions

^{1.} In regards to deductions and nonrefundable credits for Corporation Income Tax, and Individual Income Tax, the estimated revenue loss for FYE 6-24 and 6-25 does not reflect tax reform as provided by Acts 2021, Nos. 395 and 396.

Louisiana Constitutional Mandates

Exemptions	FYE 6-21	FYE 6-22	FYE 6-23	FYE 6-24 (projected)	FYE 6-25 (projected)
Corporation Income Tax		•	,	•	
62. Federal Income Tax Deduction	\$80,616,102	\$113,139,286	\$138,624,895	\$15,948,000	\$3,987,000
Fiduciary Income Tax					
40. Federal Income Tax Deduction	\$16,228,856	\$14,661,455	\$21,515,161	\$5,000,000	\$1,250,000
Individual Income Tax					
97. Federal Income Tax Deduction	\$877,724,758	\$891,738,939	\$399,378,265	\$20,000,000	\$5,000,000
Sales Tax					
215. Sales of Food for Preparation and Consumption in the Home	\$555,212,086	\$550,232,490	\$584,488,663	\$596,178,000	\$608,102,000
216. Sales of Electric Power or Energy to the Consumer for Residential Use	\$194,964,921	\$205,152,568	\$251,335,231	\$256,362,000	\$261,489,000
217. Sales of Natural Gas to the Consumer for Residential Use	See number 216	See number 216	See number 216	See number 216	See number 216
218. Sales of Water to the Consumer for Residential Use	See number 216	See number 216	See number 216	See number 216	See number 216
219. Drugs Prescribed by Physicians or Dentists	\$334,429,202	\$398,116,394	\$405,793,229	\$588,680,000	\$600,453,000
220. Sales of Gasoline, Gasohol, and Diesel	\$293,865,013	\$460,616,640	\$551,774,244	\$562,810,000	\$574,066,000
Total Louisiana Constitutional Mandates Revenue Loss	\$2,353,040,938	\$2,633,657,772	\$2,352,909,688	\$2,044,978,000	\$2,054,347,000

EX	emptions	FYE 6-21	FYE 6-22	FYE 6-23	FYE 6-24 (projected)	FYE 6-25 (projected)
	NORMAL TAX STRUCTURE - GENERAL					
	Corporation Income Tax					
14.	I.R.C. Section 280E Expense	No data				
15.	I.R.C. Section 280C Expense	No data				
	Fiduciary Income Tax ¹					
3.	S Bank Income	\$432,901	\$581,576	\$809,998	\$818,000	\$834,000
	Individual Income Tax ¹			-	<u>'</u>	
8.	S Bank Income	\$3,931,214	\$5,273,868	\$5,167,921	\$5,065,000	\$4,964,000
11.	Mobile Workforce	***	***	See number 3	See number 3	See number 3
23.	I.R.C. Section 280C Expense	\$600,144	\$1,013,038	\$19,064,514	\$9,532,000	\$2,383,000
40.	Special Allowable Credits	\$301,263	Negligible	Negligible	Negligible	Unable to anticipate
	Liquors - Alcoholic Beverage Tax		1	1		
2.	Products Returned to Manufacturer or Destroyed by a Dealer	\$1,075,000	\$1,044,813	\$694,496	\$361,000	\$356,000
3.	Antiseptic, Scientific, Religious, and Chemical Uses	NRR	NRR	NRR	NRR	NRR
	Sales Tax		-	1	<u>'</u>	
5.	Isolated or Occasional Sales of Tangible Personal Property	\$1,652,695	\$3,188,851	\$5,065,156	\$5,166,000	\$5,270,000
6.	Installation Charges on Tangible Personal Property	\$32,494,652	\$35,353,441	\$35,057,713	\$44,353,000	\$45,240,000
34.	Purchases of Tangible Personal Property for Lease or Rental	\$24,005,797	\$15,069,661	\$39,142,188	\$18,382,000	\$18,750,000
58.	Articles Traded in on Tangible Personal Property	\$251,651	\$528,437	\$841,784	\$859,000	\$876,000
66.	Repair Services Performed in Louisiana When the Repaired Property is Exported	\$1,396,689	\$2,038,892	\$3,495,737	\$3,566,000	\$3,637,000
72.	Work Products of Certain Professionals	\$601,279	\$949,898	\$829,414	\$846,000	\$863,000
78.	Other Constructions Permanently Attached to the Ground	\$42,635,796	\$89,310,789	\$33,510,404	\$34,181,000	\$34,864,000
89.	Advertising Services	\$1,681,328	\$2,199,243	\$1,793,370	\$1,829,000	\$1,866,000
_	. Sales of Gasoline (not subject to motor fuels tax)	***	***	***	***	***
202	. Sales Tax Remitted on Bad Debts from Credit Sales	\$442,206	\$769,763	\$1,437,352	Unable to anticipate	Unable to anticipate
	Tobacco Tax	A.=	******	4400440	*****	4=== ===
4.	Return of Taxable Cigarettes to the Manufacturer	\$171,610	\$221,879	\$466,442	\$608,000	\$705,000
5.	Return of Taxable Product to the Manufacturer	###	###	###	###	###
6.	Return of Taxable Vapor Product by Retail Dealer to the Manufacturer Total Normal Tax Structure - General Revenue Loss	Negligible \$111.674.225	Negligible \$157.544.149	Negligible \$147.376.489	Negligible \$125.566.000	Negligible \$120.608.000

Footnotes for Normal Tax Structure

Included in the row labeled Other Exemptions under Tobacco Tax on the Miscellaneous Classification schedule.

1. In regards to exclusions, deductions and nonrefundable credits for Fiduciary Income Tax, and Individual Income Tax, the estimated revenue loss for FYE 6-24 and 6-25 does not reflect tax reform as provided by Acts 2021, No. 395.

Normal Tax Structure

Ex	emptions	FYE 6-21	FYE 6-22	FYE 6-23	FYE 6-24 (projected)	FYE 6-25 (projected)
	NORMAL TAX STRUCTURE - DOUBLE TAXATION					
	Corporation Income Tax ¹					
9.	Subchapter S Corporation	\$593,080,567	\$612,473,635	\$824,249,891	\$637,218,000	\$649,962,000
20.	Insurance Company Premium Tax	\$70,749,816	\$77,975,762	\$53,724,877	\$54,799,000	\$55,895,000
	Fiduciary Income Tax ¹					
4.	Pass-Through Entity Election	***	***	***	Unable to anticipate	Unable to anticipate
8.	Net Income Taxes Paid to Other State	\$2,627,421	\$2,235,737	\$3,521,548	\$3,557,000	\$3,628,000
	Individual Income Tax1					
10.	Pass-Through Entity Tax Election	\$856,418	\$10,825,300	\$19,762,938	\$25,985,000	\$26,505,000
15.	Entity-Level Income Tax Paid to Other States	Negligible	\$43,777	Negligible	\$10,000	\$10,000
36.	Net Income Taxes Paid to Other States	\$75,832,942	\$101,705,658	\$129,816,933	\$132,413,000	\$129,765,000
	Total Normal Tax Structure - Double Taxation Revenue Loss	\$743,147,164	\$805,259,869	\$1,031,076,187	\$853,982,000	\$865,765,000
	NORMAL TAX STRUCTURE - FEDERAL MANDATORY					
	Fiduciary Income Tax ¹					
41.	Interest on United States Government Obligations	\$238,634	\$185,098	\$182,742	\$174,000	\$165,000
	Individual Income Tax1					
98.	Interest on United States Government Obligations	\$3,753,241	\$2,495,300	\$3,167,604	\$3,104,000	\$3,042,000
	Liquors - Alcoholic Beverage Tax					
6.	Sales to the Federal Government and Its Agencies (Low Alcohol)	\$137,168	\$122,741	\$137,897	\$156,000	\$176,000
9.	Foreign Consul and Foreign Commerce	Negligible	Negligible	\$15,695	Negligible	\$15,000
10.	Sales to the Federal Government and Its Agencies (Liquor and Wine)	\$41,141	\$48,385	\$79,876	\$89,000	\$113,000
	Miscellaneous Taxes					
10.	Sales to the Federal Government and Its Agencies (Telecommunication Tax for the Deaf)	Negligible	Negligible	Negligible	Negligible	Negligible
	Petroleum Products Tax					
17.	Gasoline and Diesel Sales to the Federal Government and Its Agencies	\$8,618,897	\$6,870,422	\$4,666,371	\$5,785,000	\$5,103,000
	Natural Resources - Severance Tax					
28.	U.S. Government Royalty - Gas Wells	\$121,812	\$186,016	\$1,157,155	\$1,601,000	\$1,601,000
29.	U.S. Government Royalty - Oil Wells	\$153,814	\$173,134	\$202,998	\$161,000	\$147,000

Footnotes for Normal Tax Structure

1. In regards to exclusions, deductions and nonrefundable credits for Corporation Income Tax, Fiduciary Income Tax, and Individual Income Tax, the estimated revenue loss for FYE 6-24 and 6-25 does not reflect tax reform as provided by Acts 2021, Nos. 395 and 396. The exception to this is Subchapter S Corporation, number 9 Corporation Income Tax.

Normal Tax Structure

Ex	emptions	FYE 6-21	FYE 6-22	FYE 6-23	FYE 6-24 (projected)	FYE 6-25 (projected)
	NORMAL TAX STRUCTURE - FEDERAL MANDATORYContinued		1	1	1	
	Sales Tax					
18.	Certain Transactions Involving the Construction or Overhaul of U.S. Navy Vessels	\$625,774	\$1,463,738	\$3,382,971	\$3,451,000	\$3,520,000
39.	Sales to the United States Government and Its Agencies	See number 28	See number 28	See number 28	See number 28	See number 28
205	. Sales, Leases, or Rentals of Durable Medical Equipment Paid by or Under Provisions of Medicare	\$0	\$0	\$0	Unable to anticipate	Unable to anticipate
211	Credit for Sales and Use Taxes Paid to Other States on Property Imported into Louisiana	No data	No data	No data	No data	No data
212	Credit for Use Tax Paid on Automobiles Imported by Certain Members of the Armed Services	No data	No data	No data	No data	No data
213	. Purchases Made with Food Stamps and WIC Vouchers	\$78,267,671	\$110,398,253	\$104,023,481	\$79,036,000	\$80,617,000
214	. Use of Vehicles in Louisiana by Active Military Personnel	No data	No data	No data	No data	No data
	Tobacco Tax					
7.	Sales to the Federal Government and Its Agencies	###	###	###	###	###
	Total Normal Tax Structure - Federal Mandatory Revenue Loss	\$91,958,152	\$121,943,087	\$117,016,790	\$93,557,000	\$94,499,000
	NORMAL TAX STRUCTURE - INTERGOVERNMENT					
	Corporation Income Tax					
6.	Interest on State or Local Government Obligations	NRR	NRR	NRR	NRR	NRR
	Fiduciary Income Tax					
1.	Interest on State or Local Government Obligations	NRR	NRR	NRR	NRR	NRR
	Individual Income Tax					
1.	Interest on State or Local Government Obligations	NRR	NRR	NRR	NRR	NRR
	Natural Resources - Severance Tax					
27.	Owned and Severed by Political Subdivisions (Mineral)	\$0	\$0	\$0	\$0	\$0
	Sales Tax					
4.	Purchases, Services and Rentals by a Private Company Working for Local Authority on Construction or Operation of Sewerage or Wastewater Treatment Facilities	***	***	***	***	***
28.	Purchases by State and Local Governments ¹	\$351,750,157	\$372,495,429	\$443,716,306	\$452,591,000	\$461,642,000
	Tobacco Tax					
3.	Sales to State Institutions	NRR	NRR	NRR	NRR	NRR
	Total Normal Tax Structure - Intergovernment Revenue Loss	\$351,750,157	\$372,495,429	\$443,716,306	\$452,591,000	\$461,642,000

Footnotes for Normal Tax Structure

Included in the rows labeled Other Exemptions under Tobacco Tax on the Miscellaneous Classification schedule.

1. These amounts include the total revenue loss for purchases by state and local government and sales to the United States government. (See number 39).

Normal Tax Structure

Ex	emptions	FYE 6-21	FYE 6-22	FYE 6-23	FYE 6-24 (projected)	FYE 6-25 (projected)
	NORMAL TAX STRUCTURE - INTERSTATE COMMERCE					
	Liquors - Alcoholic Beverage Tax					
5.	Interstate Shipments (Low Alcohol)	\$1,570,690	\$1,580,225	\$1,180,525	\$1,372,000	\$1,523,000
7.	Sales to Ships Engaged in Interstate or Foreign Commerce (Low Alcohol)	Negligible	Negligible	Negligible	Negligible	Negligible
8.	Interstate Shipments of Alcoholic Beverages (Liquor and Wine)	\$2,623,764	\$1,999,549	\$720,580	\$233,000	\$201,000
	Petroleum Products Tax					
13.	Gasoline and Undyed Diesel Brought into Louisiana in Fuel Supply Tanks of Interstate Motor Fuel Users	\$46,973	\$36,077	\$40,798	\$53,000	\$53,000
15.	Diesel Fuels Used in or Distributed to Seagoing Vessels	\$513,414	\$537,283	\$556,946	\$600,000	\$585,000
16.	Exports of Gasoline or Diesel Fuels	\$946,220	\$1,022,468	\$890,433	\$1,016,000	\$996,000
18.	Interstate Gasoline and Diesel Shipments/Exports	\$127,100,984	\$124,439,618	\$108,053,708	\$121,628,000	\$118,400,000
	Sales Tax					
131	. Property Purchased for Exclusive Use Outside the State	\$24,992,162	\$50,218,698	\$56,889,838	\$58,028,000	\$59,188,000
151	. Purchases or Leases of Motor Vehicles for Re-Lease or Re-Rent by Qualified Lessors	***	***	***	***	***
	Tobacco Tax					
8.	Interstate Shipments of Cigarettes	\$114,974,573	\$76,621,162	\$62,574,152	\$42,494,000	\$34,845,000
9.	Interstate Shipments of Tobacco Products	###	###	###	###	###
	Total Normal Tax Structure - Interstate Commerce Revenue Loss	\$272,768,780	\$256,455,080	\$230,906,980	\$225,424,000	\$215,791,000
	NORMAL TAX STRUCTURE - NET OPERATING LOSS					
	Corporation Income Tax					
13.	Net Louisiana Operating Loss	\$163,740,247	\$163,167,516	\$256,416,744	\$192,313,000	\$196,159,000
	Total Normal Tax Structure-Net Louisiana Operating Loss	\$163,740,247	\$163,167,516	\$256,416,744	\$192,313,000	\$196,159,000
	NORMAL TAX STRUCTURE - TRIBAL					
	Individual Income Tax ¹					
99.	Native American Income	\$192,786	\$284,412	\$195,229	\$191,000	\$187,000
	Total Normal Tax Structure-Tribal	\$192,786	\$284,412	\$195,229	\$191,000	\$187,000

Footnotes for Normal Tax Structure

Included in the row labeled Other Exemptions under Tobacco Tax on the Miscellaneous Classification schedule.

1. In regards to exemptions for Individual Income Tax, the estimated revenue loss for FYE 6-24 and 6-25 does not reflect tax reform as provided by Acts 2021, No. 395.

Exemptions	FYE 6-21	FYE 6-22	FYE 6-23	FYE 6-24 (projected)	FYE 6-25 (projected)
NORMAL TAX STRUCTURE - SEVERANCE					
Natural Resources - Severance Tax					
2. Produced Outside the State of Louisiana (Gas)	\$106,798	Negligible	Negligible	(Negligible)	Negligible
7. Horizontal Wells (Gas Exemption)	\$197,522,415	\$116,252,331	\$163,184,111	\$366,476,000	\$355,482,000
8. Deep Wells (Gas Suspension)	\$162,208	\$40,920	Negligible	\$1,648,000	\$1,104,000
9. Incapable Oil-Well Gas	\$154,600	\$123,507	\$415,516	\$633,000	\$652,000
10. Incapable Gas-Well Gas	\$9,094,675	\$8,798,139	\$15,398,582	\$22,552,000	\$23,905,000
11. Orphan Wells (Gas Special Rate)	\$0	\$0	\$0	\$0	\$0
12. Inactive Wells (Gas Special Rate)	\$52,403	\$22,864	\$36,306	\$14,000	\$14,000
13. Produced Water Injection - Gas Wells	Negligible	Negligible	Negligible	Negligible	Negligible
14. Trucking, Barging, and Pipeline Fees (Oil)	\$302,568	\$313,773	\$340,319	\$598,000	\$574,000
15. Horizontal Wells (Oil Exemption)	\$8,013,859	\$8,646,201	\$9,296,623	\$4,207,000	\$5,722,000
16. Orphan Well Rework (Oil Exemption)	***	\$0	\$0	\$0	\$0
17. Deep Wells (Oil Suspension)	\$373,988	\$1,532,940	\$42,207	\$2,870,000	\$1,923,000
18. Tertiary Recovery (Oil Suspension)	\$8,738,984	\$14,532,652	\$13,306,287	\$11,676,000	\$11,326,000
19. Incapable Oil Wells	\$3,239,347	\$7,977,828	\$10,352,114	\$10,880,000	\$10,880,000
20. Stripper Oil Wells	\$13,254,194	\$26,783,872	\$26,794,939	\$24,341,000	\$27,992,000
21. Stripper Oil Wells - Value Less than \$20 per Barrel	\$67,090	(Negligible)	\$0	\$0	\$0
22. Orphan Wells (Oil Special Rate)	\$0	\$0	\$0	\$0	\$0
23. Inactive Wells (Oil Special Rate)	\$304,673	\$879,226	\$681,667	\$562,000	\$562,000
24. Salvage Oil	\$0	\$0	\$0	\$0	\$0
25. Horizontal Mining and Drilling Projects (Oil)	\$0	\$0	\$0	\$0	\$0
26. Produced Water Injection - Oil Wells	\$0	Negligible	\$0	\$0	\$0
Total Normal Tax Structure - Severance Revenue Loss	\$241,387,802	\$185,904,253	\$239,848,671	\$446,457,000	\$440,136,000
Total Normal Tax Structure Revenue Loss	\$1,976,619,313	\$2,063,053,795	\$2,466,553,396	\$2,390,081,000	\$2,394,787,000

Retirement, Disability, and Military

Exemptions	FYE 6-21	FYE 6-22	FYE 6-23	FYE 6-24 (projected)	FYE 6-25 (projected)
Individual Income Tax ¹	•	•	•		•
2. Annual Retirement Income	\$33,418,863	\$32,976,526	\$35,111,441	\$34,409,000	\$33,721,000
3. Disability Income ²	\$1,766,832	\$1,293,304	\$750,191	\$735,000	\$720,000
4. State Employees, Teachers, and Other Retirement Benefits	\$135,693,064	\$124,165,493	\$122,246,591	\$119,802,000	\$117,406,000
5. Federal Retirement Benefits	\$44,170,917	\$39,172,660	\$39,646,298	\$38,853,000	\$39,576,000
6. Social Security Benefits	\$155,785,084	\$150,108,028	\$158,869,675	\$155,692,000	\$152,578,000
7. Military Pay	\$7,508,571	\$7,408,477	\$7,715,798	\$7,870,000	\$7,713,000
28. Military Family Assistance Fund	See number 3	See number 3	See number 3	See number 3	See number 3
39. Certain Disabilities	\$321,384	\$26,085	\$16,695	Negligible	Unable to anticipate
61. Employment-Related Expenses for Maintaining Households for Certain Disabled Dependents	Negligible	Negligible	Negligible	***	***
77. Amounts Paid by Certain Military Servicemembers for Obtaining Louisiana Hunting and Fishing Licenses	\$19,975	Negligible	Negligible	***	***
Sales Tax					
55. Sales of Tangible Personal Property by the Louisiana Military Department	Negligible	Negligible	Negligible	Negligible	Negligible
136. Sales by Thrift Shops on Military Installations	See number 55	See number 55	See number 55	See number 55	See number 55
Total Retirement, Disability, and Military Revenue Loss	\$378,684,690	\$355,150,573	\$364,356,689	\$357,361,000	\$351,714,000

Footnotes for Retirement, Disability, and Military

- 1. In regards to exemptions for Individual Income Tax, the estimated revenue loss for FYE 6-24 and 6-25 does not reflect tax reform as provided by Acts 2021, No. 395.
- 2. This includes the revenue loss and projected loss for disability income exclusion, deduction for military family assistance fund, deduction for adaptive home improvements for disabled individuals, and exemption from mobile workforce.

Sales Tax – Alternative Reporting Methods or Statutorily Prescribed Methods of Taxation

Exemptions	FYE 6-21	FYE 6-22	FYE 6-23	FYE 6-24 (projected)	FYE 6-25 (projected)
191. Certain Interchangeable Components; Optional Method to Determine	\$0	\$0	\$0	\$0	\$0
192. Helicopters Leased for Use in the Extraction, Production, or Exploration for Oil, Gas, or Other Minerals	\$0	\$0	\$0	\$0	\$0
193. Cash-Basis Sales Tax Reporting and Remitting for Health and Fitness Club Membership Contracts	\$0	\$0	\$0	\$0	\$0
194. Cash-Basis Reporting Procedure for Rental and Lease Transactions	\$0	\$0	\$0	\$0	\$0
195. Collection from Interstate and Foreign Transportation Dealers	\$0	\$0	\$0	\$0	\$0
196. Extended Time to Register Mobile Homes	\$0	\$0	\$0	\$0	\$0
197. "Sales or Cost Price" of Refinery Gas	\$0	\$0	\$0	\$0	\$0
198. News Publications Distributed at No Cost to Readers	\$0	\$0	\$0	\$0	\$0
199. Leases or Rentals of Railroad Rolling Stock and Leases or Rentals by Railway Companies and Railroad Corporations	\$0	\$0	\$0	\$0	\$0
200. Sales Through Coin-Operated Vending Machines	NRR	NRR	NRR	NRR	NRR
Total Alternative Reporting Method or Statutorily Prescribed Method of Taxation Revenue Loss	\$0	\$0	\$0	\$0	\$0

Specialty Sales Tax Exemptions

Exe	emptions	FYE 6-21	FYE 6-22	FYE 6-23	FYE 6-24 (projected)	FYE 6-25 (projected)
	SPECIALTY SALES TAX EXEMPTIONS - ACTIVITIES OF SPECIFIC	GROUP	•	•	•	,
15.	Room Rentals at Camp and Retreat Facilities	\$17,699	Negligible	Negligible	\$41,000	\$42,000
16.	Room Rentals at Certain Homeless Shelters	\$0	Negligible	Negligible	Negligible	Negligible
19.	Rental or Purchase of Airplanes or Airplane Equipment and Parts by Louisiana Domiciled Commuter Airlines	***	***	***	***	***
22.	Sales and Rentals to Boys State of Louisiana, Inc. and Girls State of Louisiana, Inc.	Negligible	Negligible	Negligible	\$25,000	\$25,000
23.	Vehicle Rentals for Re-Rent to Warranty Customers	\$37,774	Negligible	Negligible	Negligible	Negligible
26.	Leases or Rentals by Short-Term Equipment Rental Dealers for Re-Lease or Re-Rental	***	Negligible	\$92,252	\$396,000	\$404,000
29.	Purchases of Certain Bibles, Songbooks, or Literature by Certain Religious Institutions for Religious Instructional Classes ¹	Prohibited	Prohibited	Prohibited	Prohibited	Prohibited
31.	Purchases by Nonprofit Entities That Sell Donated Goods	\$2,550,824	\$3,461,223	\$3,757,193	\$6,818,000	\$6,955,000
40.	Sales of Food Items by Youth Organizations	\$158,523	Negligible	\$84,924	Negligible	Negligible
50.	Donation of Toys	Negligible	Negligible	Negligible	Negligible	Negligible
57.	Qualifying Events Providing Louisiana Heritage, Culture, Crafts, Art, Food, and Music Sponsored by a Domestic Nonprofit Organization	\$0	\$0	\$0	Negligible	Negligible
60.	Specialty Mardi Gras Items Purchased or Sold by Certain Organizations	***	***	***	***	***
61.	Admissions Charges to Athletic or Entertainment Events of Colleges and Universities	\$30,036	\$47,266	\$48,554	\$50,000	\$51,000
62.	Admissions Charges to Athletic Events and Entertainment Events of Elementary and Secondary Schools	\$221,047	\$445,371	\$410,677	\$419,000	\$427,000
63.	Membership Fees or Dues of Nonprofit or Civic Organizations	\$101,631	\$156,965	\$87,245	\$89,000	\$91,000
64.	Admissions to Museums	***	***	***	***	***
65.	Admissions to Places of Amusement at Camp and Retreat Facilities	Negligible	\$25,522	\$13,034	\$13,000	\$14,000
90.	Purchases by Nonprofit Electric Cooperatives	\$873,703	\$1,642,980	\$1,093,275	\$1,115,000	\$1,137,000
91.	Purchases by a Public Trust	***	***	***	***	***
92.	Sales by State-Owned Domed Stadiums and Baseball Facilities	\$56,588	\$172,670	\$147,553	\$151,000	\$154,000
93.	Sales by Certain Publicly-Owned Facilities	Negligible	\$441,946	\$896,331	\$914,000	\$933,000
119.	Sales of Food by Certain Institutions	\$169,686	\$286,816	\$527,554	\$538,000	\$549,000
123	Sales of 50-Ton Vessels and New Component Parts and Sales of Certain Materials and Services to Vessels Operating in Interstate Commerce	\$13,124,873	\$11,980,532	\$13,561,662	\$13,833,000	\$14,110,000

Footnotes for Specialty Sales Tax Exemptions

1. See Revenue Information Bulletin No. 06-022 issued May 5, 2006.

Specialty Sales Tax Exemptions

Exemptions	FYE 6-21	FYE 6-22	FYE 6-23	FYE 6-24 (projected)	FYE 6-25 (projected)
SPECIALTY SALES TAX EXEMPTIONS - ACTIVITIES OF SPECIFICATIONS - ACTIVITIES - ACTIVITI	C GROUPContinued			•	
127. Sales of Admission Tickets by Little Theater Organizations	Negligible	\$16,370	\$27,210	\$28,000	\$28,000
128. Tickets to Musical Performances by Nonprofit Musical Organizations	\$0	Negligible	\$12,484	\$13,000	\$13,000
133. Admissions to Entertainment by Domestic Nonprofit Charitable, Educational, and Religious Organizations	\$27,520	\$85,088	\$99,035	\$101,000	\$103,000
134. Sales of Tangible Personal Property at or Admissions to Events Sponsored by Certain Nonprofit Groups	\$33,455	\$1,966,228	\$2,232,766	\$2,277,000	\$2,323,000
137. Sales to Nonprofit Literacy Organizations	***	***	***	***	***
142. Outside Gate Admissions and Parking Fees at Fairs, Festivals, and Expositions Sponsored by Nonprofit Organizations	\$0	Negligible	Negligible	Negligible	Negligible
155. Specialty Mardi Gras Items Purchased or Sold by Certain Organizations	***	***	***	***	***
156. Purchases and Sales by Ducks Unlimited and Bass Life	***	***	***	***	***
157. Tickets to Dance, Drama, or Performing Arts Presentations by Certain Nonprofit Organizations	***	***	***	***	***
158. Purchases by and Sales by Certain Nonprofit Organizations Dedicated to the Conservation of Fish and Migratory Waterfowl	***	***	***	***	***
169. Sickle Cell Disease Organizations	***	***	***	***	***
206. Sales Tax Collected by Qualified Charitable Institutions	***	***	***	***	***
207. Louisiana Tax-Free Shopping Program	Negligible	\$149,065	\$238,100	Unable to anticipate	Unable to anticipate
Total Activities of Specific Group Revenue Loss	\$17,403,359	\$20,878,042	\$23,329,849	\$26,821,000	\$27,359,000
SPECIALTY SALES TAX EXEMPTIONS - PURCHASE MADE BY A	SPECIFIC TAXPAYER				
Purchases by Pari-Mutuel Horse Racetracks	***	***	***	***	***
2. Purchases by Off-Track Wagering Facilities	***	***	***	***	***
3. Purchases by Louisiana Insurance Guaranty Association	***	***	***	***	***
8. Installation of Board Roads to Oilfield Operators	\$45,261	\$143,502	\$296,342	\$302,000	\$308,000
10. Manufacturers Rebates Paid Directly to a Dealer	***	***	***	***	***
30. Purchases by the Society of the Little Sisters of the Poor ¹	Prohibited	Prohibited	Prohibited	Prohibited	Prohibited
41. Purchases of New or Used School Buses	\$337,782	\$864,089	\$282,457	\$288,000	\$294,000
42. Tangible Personal Property Sold or Donated to Food Banks	Negligible	Negligible	\$11,973	\$12,000	\$12,000

Footnotes for Specialty Sales Tax Exemptions

1. See Revenue Information Bulletin No. 06-022 issued May 5, 2006.

Exemptions	FYE 6-21	FYE 6-22	FYE 6-23	FYE 6-24 (projected)	FYE 6-25 (projected)
SPECIALTY SALES TAX EXEMPTIONS - PURCHASE MADE BY A	SPECIFIC TAXPAYER	Continued	1		1
46. Purchases of Equipment by Bona Fide Volunteer and Public Fire Department	\$42,159	\$44,984	\$108,247	\$110,000	\$113,000
71. Vehicle Repairs Subsequent to Warranty Lapse	***	***	***	***	***
88. Interstate Telecommunications Services Purchased by Defined Call Centers	***	***	***	***	***
118. Adaptive Driving Equipment and Motor Vehicle Modification	\$0	\$11,290	Negligible	\$0	\$0
132. Additional Tax Levy on Contracts Entered Into Prior to and Within 90 Days of Tax Levy	\$0	\$0	\$0	\$0	\$0
138. Sales or Purchases by Blind Persons Operating Small Businesses	See number 139	See number 139	See number 139	See number 139	See number 139
139. Purchases by Certain Organizations That Promote Training for the Blind	Negligible	Negligible	\$0	Negligible	Negligible
150. Construction Materials and Operating Supplies for Certain Nonprofit Retirement Centers	***	***	***	***	***
153. Sales or Purchases by Certain Sheltered Workshops or Supported Employment Providers	\$15,728	\$19,705	\$38,344	\$39,000	\$40,000
173. Sales of Construction Materials to Habitat for Humanity, Fuller Center for Housing, and Make it Right Foundation	***	\$0	Negligible	Negligible	Negligible
174. Sales of Construction Materials to Animal Shelters for Construction of New Animal Shelters in Louisiana	***	\$0	Negligible	Negligible	Negligible
175. Purchase of Certain Water Conservation Equipment for Use in the Sparta Groundwater Conservation District	***	***	***	***	***
178. Purchase, Lease, or Repair of Certain Capital Equipment and Computer Software by Qualifying Radiation Therapy Treatment Centers	Negligible	\$23,955	Negligible	Negligible	Negligible
179. Purchases of Construction Materials by HandsOn New Orleans and Rebuilding Together New Orleans Covenant Partners	***	***	***	***	***
180. Parish Councils on Aging	\$18,824	\$24,929	\$63,782	\$65,000	\$66,000
182. Purchases by The Fore!Kids Foundation	***	***	***	***	***
183. Sales of Construction Materials to the Make It Right Foundation	***	***	***	***	***
184. Sales of Construction Materials to the St. Bernard Project, Inc.	***	***	***	***	***
204. Materials Used in the Construction, Restoration, or Renovation of Housing in Designated Areas	***	***	***	***	***
208. Motor Vehicles Used by Those with Orthopedic Disabilities	\$35,599	\$48,505	\$44,025	\$45,000	\$46,000
209. Fiber-Optic Cable Equipment Rebate	\$0	\$0	\$0	Unable to anticipate	Unable to anticipate
Total Purchase Made by Specific Taxpayer Revenue Loss	\$495,353	\$1,180,959	\$845,170	\$861,000	\$879,000
SPECIALTY SALES TAX EXEMPTIONS - PURCHASE OF SPECIFI	C ITEM				
33. Sales of Marijuana for Therapeutic Use	\$59,227	\$695,196	\$1,375,259	\$2,305,000	\$2,351,000

Ex	emptions	FYE 6-21	FYE 6-22	FYE 6-23	FYE 6-24 (projected)	FYE 6-25 (projected)
	SPECIALTY SALES TAX EXEMPTIONS - PURCHASE OF SPECIFIC	C ITEMContinued				
37.	Sales of Human-Tissue Transplants	\$2,082,540	\$2,391,090	\$2,883,612	\$3,595,000	\$3,667,000
44.	Certain Aircraft Assembled in Louisiana	\$36,936	\$84,675	\$29,330	Negligible	Negligible
47.	Sales of Telephone Directories by Advertising Companies	***	***	***	***	***
48.	Sales of Cellular Telephones and Electronic Accessories	***	***	***	***	***
49.	Purchases of Butane, Propane, and Liquefied Petroleum Gas by Residential Consumers	See number 216	See number 216	See number 216	See number 216	See number 216
54.	Purchases of Storm Shutter Devices	***	***	***	***	***
56.	Sales of Anthropogenic Carbon Dioxide Used in Qualified Tertiary Recovery Projects	***	***	***	***	***
67.	Repairs, Renovations, or Conversions of Drilling Rigs	\$4,701,179	\$9,062,046	\$13,996,682	\$14,277,000	\$14,562,000
68.	Surface Preparation, Coating, and Painting of Certain Aircraft	\$456,903	\$530,566	\$535,041	\$546,000	\$557,000
69.	Sales of Platinum, Gold, and Silver Bullion and Numismatic Coins at Certain Trade Shows	\$3,024,145	\$3,410,511	\$4,198,897	\$4,283,000	\$4,369,000
70.	Certain Geophysical Survey Information and Data Analyses	Negligible	Negligible	\$19,565	\$20,000	\$20,000
74.	Used Manufactured Homes and 54 Percent of Cost of New Manufactured Homes	\$12,834,938	\$24,258,590	\$20,511,418	\$20,922,000	\$21,340,000
75.	Purchases of Certain Custom Computer Software	***	***	***	***	***
83.	Sales of Newspapers	***	***	***	***	***
86.	Miscellaneous Telecommunications Services	No data	No data	No data	No data	No data
87.	Telecommunications Services Through Coin-Operated Telephones	No data	No data	No data	No data	No data
94.	Boats, Vessels, and Other Water Craft as Demonstrators	Negligible	Negligible	Negligible	Negligible	Negligible
95.	Purchases of Off-Road Vehicles by Certain Buyers Domiciled in Another State	***	***	***	***	***
112	Trucks, Automobiles, and New Aircraft Removed from Inventory for Use as Demonstrators	\$0	\$0	Negligible	Negligible	Negligible
120	Sales of Bakery Products for Home Consumption	***	***	***	***	***
121	Fees Paid by Radio and Television Broadcasters for the Rights to Broadcast Film, Video, and Tapes	***	***	***	***	***
130	Rentals of Motion Picture Film to Commercial Theaters	***	***	***	***	***
135	i. Sales of Newspapers by Religious Organizations	***	***	***	***	***
140	Cable Television Installation and Repair Services	Negligible	\$43,207	\$172,986	\$245,000	\$250,000
141	Receipts from Coin-Operated Washing and Drying Machines in Commercial Laundromats	\$236,256	\$293,170	\$733,369	\$748,000	\$763,000
149	Sales of Gasohol (Not Subject to Motor Fuels Tax)	See number 103	See number 103	See number 103	See number 103	See number 103

Exemptions	FYE 6-21	FYE 6-22	FYE 6-23	FYE 6-24 (projected)	FYE 6-25 (projected)
SPECIALTY SALES TAX EXEMPTIONS - PURCHASE OF SPECIFIC	C ITEMContinued				
154. Purchases of Certain Fuels for Private Residential Consumption	\$564,139	\$786,683	\$497,656	\$508,000	\$518,000
159. Raw Materials Used in the Printing Process	***	***	***	***	***
160. Piggy-Back Trailers or Containers and Rolling Stock	See number 165	See number 165	See number 165	See number 165	See number 165
161. Pharmaceutical Samples Distributed in Louisiana	\$478,237	\$496,609	\$575,135	\$587,000	\$598,000
162. Catalogs Distributed in Louisiana	***	***	***	***	***
166. Rail Rolling Stock Repaired or Fabricated in Louisiana	\$697,855	\$922,641	\$380,875	\$388,000	\$396,000
167. Sales of Railroad Ties to Railroads for Use in Other States	\$0	\$0	Negligible	Negligible	Negligible
171. Sales of Original One-of-a-Kind Works of Art Sold in Certain Locations	Negligible	***	***	***	***
181. Purchases of Breastfeeding Items	***	***	***	***	***
186. Purchases of Feminine Hygiene Products, Diapers, or Both for Individual Personal Use	***	\$0	\$981,269	\$1,001,000	\$1,021,000
187. Antique Airplanes Held by Private Collectors and Not Used for Commercial Purposes	***	***	***	***	***
188. Sale of Certain Antique Motor Vehicles	No data	No data	No data	No data	No data
Total Purchase of Specific Item Revenue Loss	\$25,172,355	\$42,974,984	\$46,891,094	\$49,425,000	\$50,412,000
SPECIALTY SALES TAX EXEMPTIONS - SALES TAX HOLIDAYS					
170. Annual Louisiana Sales Tax Holiday	***	***	***	***	***
172. Hurricane Preparedness Louisiana Sales Tax Holiday	***	***	***	***	***
176. Second Amendment Sales Tax Holiday	***	***	***	\$388,000	\$395,000
185. Hurricane Laura, Hurricane Delta, and COVID-19 Pandemic Sales Tax Holiday	\$1,952,039	Negligible	Negligible	***	***
Total Sales Tax Holidays Revenue Loss	\$1,952,039	Negligible	Negligible	\$388,000	\$395,000
Total Specialty Sales Tax Revenue Loss	\$45,023,106	\$65,033,985	\$71,066,113	\$77,495,000	\$79,045,000

Footnotes for Tax Incentives and Exemption Contracts

1. See Revenue Information Bulletin No. 06-022 issued May 5, 2006.

Tax Incentives and Exemption Contracts

Exe	emptions	FYE 6-21	FYE 6-22	FYE 6-23	FYE 6-24 (projected)	FYE 6-25 (projected)
	INCENTIVES - DEPARTMENT OF CULTURE, RECREATION & TOU	JRISM		1	1	1
	Corporation Franchise Tax ¹					
24.	Rehabilitation of Historic Structures	\$6,929,276	\$5,065,224	\$4,276,716	\$6,197,000	\$6,197,000
	Corporation Income Tax ¹					
39.	Rehabilitation of Historic Structures	\$15,888,822	\$19,746,036	\$27,110,506	\$39,286,000	\$39,286,000
	Fiduciary Income Tax ¹					
21.	Rehabilitation of Historic Structures	\$6,311,364	\$3,126,961	\$994,234	\$1,441,000	\$1,441,000
	Individual Income Tax1					
66.	Rehabilitation of Historic Structures	\$34,301,922	\$52,404,600	\$53,878,134	\$78,076,000	\$78,076,000
74.	Rehabilitation of an Owner Occupied Residential or Mixed-Use Property	\$234,118	\$221,590	\$91,067	Negligible	***
	Tax Incentives					
1.	Atchafalaya Trace Heritage Area Development Zone Tax Exemption	\$0	***	***	***	***
3.	Cane River Heritage Tax Credit	\$0	***	***	***	***
	Total Incentives - Department of Culture, Recreation & Tourism Revenue Loss	\$63,665,502	\$80,564,411	\$86,350,657	\$125,000,000	\$125,000,000
	INCENTIVES - DEPARTMENT OF ENVIRONMENTAL QUALITY					
	Tax Incentives					
2.	Brownfields Investor Tax Credit	\$32,025	***	***	***	***
	Total Incentives - Department of Environmental	\$32,025	***	***	***	***
	INCENTIVES - DEPARTMENT OF ECONOMIC DEVELOPMENT					
	Corporation Franchise Tax					
27.	Louisiana Capital Investment	***	***	***	***	***
	Tax Incentives ¹				,	,
4.	Ports of Louisiana Tax Credits	\$0	\$0	\$0	\$0	\$0
5.	Motion Picture Investor Tax Credit	\$180,000,000	\$152,651,252	\$134,482,210	\$180,000,000	\$180,000,000
6.	Research and Development Tax Credit	\$5,521,533	\$7,577,391	\$11,488,084	\$7,400,000	\$8,000,000
7.	Digital Interactive Media & Software Tax Credit	\$20,819,668	\$22,994,135	\$16,914,877	\$86,343,000	\$20,000,000
8.	Louisiana Motion Picture Incentive Program	***	***	***	***	***

Footnotes for Tax Incentives and Exemption Contracts

1. If applicable, the estimated revenue loss for FYE 6-24 and 6-25 does not reflect the lower tax rate as provided by Acts 2021, No. 389, 395, and 396.

Tax Incentives and Exemption Contracts

Ex	emptions	FYE 6-21	FYE 6-22	FYE 6-23	FYE 6-24 (projected)	FYE 6-25 (projected)
	INCENTIVES - DEPARTMENT OF ECONOMIC DEVELOPMENT	Continued				
	Tax Incentives ¹					
9.	Louisiana Capital Companies Tax Credit Program	\$0	\$0	\$0	\$0	\$0
11.	University Research and Development Parks	***	***	***	***	***
12.	Industrial Tax Equalization Program	\$4,889,021	\$4,503,247	\$2,204,958	\$2,161,000	\$2,118,000
13.	Exemptions for Manufacturing Establishments	\$1,500,000	\$1,250,291	\$886,430	\$750,000	\$735,000
14.	Enterprise Zones ²	\$43,941,660	\$43,288,448	\$23,070,138	\$35,800,000	\$35,084,000
15.	Sound Recording Investor Tax Credit	\$44,376	\$21,303	\$47,229	\$50,000	\$49,000
16.	Urban Revitalization Tax Incentive Program	***	***	***	***	***
17.	Mentor-Protégé Tax Credit	***	***	***	***	***
18.	Technology Commercialization Credit and Jobs Program	***	***	***	***	***
19.	Angel Investor Tax Credit Program	\$1,992,437	\$2,532,525	\$1,782,014	\$2,000,000	\$1,960,000
20.	Musical & Theatrical Productions Tax Credit	\$2,379,490	\$1,246,968	\$758,797	\$1,500,000	\$1,470,000
21.	Retention and Modernization Credit	\$1,910,000	\$2,892,000	\$2,302,000	\$2,348,000	\$2,395,000
22.	Green Jobs Industries Credit	***	***	***	***	***
23.	Louisiana Quality Jobs Program	\$157,512,623	\$198,019,582	\$150,061,656	\$170,000,000	\$173,400,000
24.	Corporate Tax Apportionment Program	***	***	***	***	***
25.	Corporate Headquarters Relocation Program	***	***	***	***	***
26.	Competitive Projects Payroll Incentive Program	\$0	\$0	\$0	\$0	\$0
28.	Louisiana Import Tax Credit	***	\$0	\$0	Unable to anticipate	Unable to anticipate
	Total Incentives - Department of Economic Development Revenue Loss	\$420,510,808	\$436,977,142	\$343,998,393	\$488,352,000	\$425,211,000
	INCENTIVES - DEPARTMENT OF REVENUE					
	Tax Incentives ¹					
10.	New Markets Tax Credit	Negligible	\$54,067	\$0	\$0	\$0
27.	Procurement Processing Company Rebate Program	\$37,603,709	\$40,125,783	\$73,100,278	\$81,519,000	\$83,149,000
	Total Incentives - Department of Revenue Loss	\$37,603,709	\$40,179,850	\$73,100,278	\$81,519,000	\$83,149,000
	INCENTIVES - EMPLOYMENT					
	Corporation Franchise Tax					
15.	Louisiana Work Opportunity	***	\$0	\$0	Unable to anticipate	Unable to anticipate

Footnotes for Tax Incentives and Exemption Contracts

1. If applicable, the estimated revenue loss for FYE 6-24 and 6-25 does not reflect the lower tax rate as provided by Acts 2021, No. 389, 395, and 396.

Tax Incentives and Exemption Contracts

Ex	emptions	FYE 6-21	FYE 6-22	FYE 6-23	FYE 6-24 (projected)	FYE 6-25 (projected)
	INCENTIVES - EMPLOYMENT Continued					
	Corporation Franchise Tax				1	
20.	Employment of the Previously Unemployed	***	***	\$0	***	***
25.	Youth Jobs	***	\$0	See note 1	See note 1	See note 1
	Corporation Income Tax ²					
18.	Employment of Qualified Disabled Individuals	No data	No data	No data	No data	No data
21.	Louisiana Work Opportunity	***	\$0	\$0	\$67,000	\$68,000
23.	Employment of Certain First-Time Nonviolent Offenders	***	\$0	\$0	***	***
26.	Employee and Dependent Health Insurance Coverage	***	***	***	***	***
31.	Employment of the Previously Unemployed	***	***	\$0	***	***
35.	New Jobs	\$48,018	Negligible	Negligible	Negligible	***
37.	Hiring Eligible Re-Entrants	***	***	\$0	***	***
41.	Youth Jobs ³	***	\$0	Negligible	\$28,000	\$29,000
	Fiduciary Income Tax ²					
7.	Employment of Qualified Disabled Individuals	\$0	\$0	\$0	Unable to anticipate	Unable to anticipate
11.	Louisiana Work Opportunity	***	\$0	\$0	\$0	\$0
12.	Employment of Certain First-Time Nonviolent Offenders	\$0	***	***	***	***
15.	Employment of the Previously Unemployed	***	***	***	***	***
22.	Youth Jobs	***	\$0	See note 1	See note 1	See note 1
	Individual Income Tax ²					
32.	Employment of Qualified Disabled Individuals	\$0	\$0	\$0	Negligible	Unable to anticipate
38.	Louisiana Work Opportunity	***	\$0	\$0	\$15,000	\$15,000
48.	Employment of Certain First-Time Drug Offenders	***	***	***	***	***
50.	Employment of Certain First-Time Nonviolent Offenders	***	***	***	***	***
62.	Employment of the Previously Unemployed	***	***	***	***	***
67.	Youth Jobs	***	\$0	See note 1	See note 1	See note 1
	Total Incentives - Employment Revenue Loss	\$48,018	Negligible	\$0	\$110,000	\$112,000
	Total Tax Incentives and Exemption Contracts Revenue Loss	\$521,860,062	\$557,721,403	\$503,449,328	\$694,981,000	\$633,472,000

Footnotes for Tax Incentives and Exemption Contracts

- 1. The estimated revenue loss for this credit is included in the total revenue loss for number 41, corporation income tax.
- 2. In regards to nonrefundable credits for Corporation Income Tax, Fiduciary Income Tax, and Individual Income Tax, the estimated revenue loss for FYE 6-24 and 6-25 does not reflect tax reform as provided by Acts 2021, No. 395 and 396.
- 3. The estimated revenue loss for this credit includes the total revenue loss for corporation franchise, corporation income, fiduciary income, and individual income taxes. The FYE 6-24 and 6-25 estimated revenue loss also includes the total revenue loss for the Apprenticeship credit for corporation franchise, corporation income, fiduciary income, and individual income taxes. The estimated revenue loss for FYE 6-24 and 6-25 does not reflect the tax reform as provided by Acts 2021, Nos. 389, 395, and 396.

Miscellaneous

Exc	emptions	FYE 6-21	FYE 6-22	FYE 6-23	FYE 6-24 (projected)	FYE 6-25 (projected)
	SPECIALTY INCOME TAX EXEMPTIONS - TRAINING EMPLOYEE	S		ı	1	
	Corporation Franchise Tax					
22.	Louisiana Basic-Skills Training	\$0	***	\$0	***	***
23.	Apprenticeship (2007)	\$18,201	Negligible	Negligible	\$0	\$0
26.	Apprenticeship (2022)	***	***	See note 1	See note 1	See note 1
	Corporation Income Tax					
33.	Louisiana Basic-Skills Training	***	***	\$0	***	***
34.	Apprenticeship (2007)	\$21,210	Negligible	\$0	***	***
42.	Apprenticeship (2022)	***	***	See number 41	See number 41	See number 41
	Fiduciary Income Tax					
18.	Louisiana Basic-Skills Training	***	***	***	***	***
22.	Apprenticeship (2022)	***	***	See note 1	See note 1	See note 1
25.	Apprenticeship (2007)	***	***	***	***	***
	Individual Income Tax					
64.	Louisiana Basic-Skills Training	***	***	***	***	***
65.	Apprenticeship (2007)	Negligible	(\$10,819)	Negligible	***	***
68.	Apprenticeship (2022)	***	***	See note 1	See note 1	See note 1
	Total Specialty Income Tax Exemptions - Training Employees Revenue Loss	\$39,411	(\$10,819)	\$0	\$0	\$0
	SPECIALTY INCOME TAX EXEMPTIONS - CORPORATE INCOME	TAX FORMULA				
	Corporation Income Tax					
16.	Interest Income and Dividend Income	No data	No data	No data	No data	No data
	Total Specialty Income Tax Exemptions- Corporate Income Tax formula	No data	No data	No data	No data	No data
	PREFERENTIAL INCOME TAX RATE					
	Corporation Franchise Tax					
14.	Franchise Tax Suspension for Certain Businesses	\$3,620,994	\$7,480,607	\$5,073,638	\$176,000	Unable to anticipate
	Corporation Income Tax		,			'
19.	Pass-Through Entity Tax Election	\$960,050	\$9,497,205	\$16,585,980	\$29,760,000	\$30,355,000
	Total Preferential Tax Rate	\$4,581,044	\$16,977,812	\$21,659,618	\$29,936,000	\$30,355,000
		l	<u> </u>	<u> </u>	· · · · · · · · · · · · · · · · · · ·	

Footnotes for Miscellaneous

1. The estimated revenue loss for this credit is shown in the listing of credits for number 41, corporation income tax.

Miscellaneous

Exemptions		FYE 6-21	FYE 6-22	FYE 6-23	FYE 6-24 (projected)	FYE 6-25 (projected)
PERSONAL INCOME TAX FORMULA						
Fiduciary Income Tax ¹						
2. Resident Estates and Trusts Exemption		\$659,328	\$606,467	\$730,601	\$694,000	\$659,000
Individual Income Tax1						
16. Dependent/Blind/Aged Exemption/Dedu	ction	\$31,930,351	\$28,969,684	\$28,353,316	\$27,786,000	\$27,230,000
18. Excess Federal Itemized Deductions		\$160,778,279	\$151,117,814	\$95,761,358	\$15,000,000	\$3,750,000
27. Personal Exemption-Standard Deduction	1 ²	\$260,571,257	\$231,708,843	\$220,332,054	\$215,925,000	\$211,607,000
Total Personal Income Tax Formula F	Revenue Loss	\$453,939,215	\$412,402,808	\$345,177,329	\$259,405,000	\$243,246,000
NATURAL DISASTER EXEMPTIONS						
Corporation Income Tax1						
10. Compensation for Disaster Services		No data	No data	No data	No data	No data
17. Hurricane Recovery Entity Benefits		No data	No data	No data	No data	No data
52. LA Citizens Property Insurance Corpora	tion Assessment ³	\$191,614	\$19,150	(\$7,857)	Negligible	Negligible
Fiduciary Income Tax ¹						
5. Compensation for Disaster Services		\$0	\$0	\$0	Unable to anticipate	Unable to anticipate
33. LA Citizens Property Insurance Corpora	tion Assessment	Negligible	***	***	***	***
Individual Income Tax1						
9. Compensation for Disaster Services		\$0	\$0	\$0	Unable to anticipate	Unable to anticipate
19. Hurricane Recovery Entity Benefits		\$21,476	Negligible	Negligible	Unable to anticipate	Unable to anticipate
84. LA Citizens Property Insurance Corpora	tion Assessment ³	\$1,096,469	\$78,608	\$16,025	\$12,000	Negligible
Sales Tax						
203. State Sales Tax Paid on Property Destro	yed in a Natural Disaster	Negligible	\$23,794	Negligible	Unable to anticipate	Unable to anticipate
Total Natural Disaster Exemptions Re	evenue Loss	\$1,309,559	\$121,552	\$8,168	\$12,000	Negligible

- 1. In regards to exemptions, deductions, and nonrefundable credits for Corporation Income Tax, Fiduciary Income Tax, and Individual Income Tax, including those listed under Tax Incentives and Exemption Contracts, the estimated revenue loss for FYE 6-24 and 6-25 does not reflect tax reform as provided by Acts 2021, Nos. 395 and 396.
- 2. The fiscal effect assumes no restrictions on eliminating this deduction. Assuming that to reduce this deduction below the levels in effect January 1, 1974, would require a constitutional amendment, 58 percent of the fiscal effect should be considered protected.
- 3. The estimated revenue loss includes credits claimed on a stand alone form for taxpayers not required to file an income tax return.

Exemptions	FYE 6-21	FYE 6-22	FYE 6-23	FYE 6-24 (projected)	FYE 6-25 (projected)
HEALTHCARE/MEDICAL	'	'	'	1	'
Corporation Income Tax					
22. Bone Marrow Donor Expense	\$0	\$0	\$0	\$0	\$0
Fiduciary Income Tax					
13. Bone Marrow Donor Expense	\$0	\$0	\$0	\$0	\$0
14. Pregnancy Related Death	***	***	See note 5	See note 5	See note 5
Individual Income Tax ²					
44. Family Responsibility	***	***	\$0	***	***
45. Small-Town Health Professional	\$862,125	\$729,761	Negligible	Negligible	***
46. Bone Marrow Donor Expense	***	***	***	***	***
52. Stillborn Child	***	***	\$36,085	\$57,000	\$58,000
53. Pregnancy Related Death ³	***	***	Negligible	Negligible	Negligible
59. Long-Term Care Insurance Premiums	***	***	***	***	***
Miscellaneous Taxes					1
CBD Products Approved for Marketing as a Prescription Medication (Consumable Hemp Products Tax)	NRR	NRR	NRR	NRR	NRR
CBD Products Recommended for Therapeutic Use Pursuant to R.S. 40:1046 Consumable Hemp Products Tax	NRR	NRR	NRR	NRR	NRR
Sales Tax					
20. Purchases, Leases, and Sales of Services by Free Hospitals	\$2,483,787	\$1,980,961	\$1,857,551	\$1,895,000	\$1,933,000
76. Materials Used Directly in the Collection of Blood	Negligible	\$17,762	\$20,479	\$21,000	\$21,000
77. Apheresis Kits and Leuko Reduction Filters	Negligible	\$0	Negligible	Negligible	Negligible
113. Orthotic and Prosthetic Devices	\$5,865,964	\$6,393,004	\$7,723,456	\$7,878,000	\$8,035,000
114. Ostomy, Colostomy, Ileostomy, and Other Appliance Devices	\$2,817,652	\$101,273	\$148,251	\$151,000	\$154,000
115. Patient Aids for Home Use when Prescribed by a Physician	***	***	***	***	***
116. Medical Devices Used by Patients Under the Supervision of a Physician	\$30,359,466	\$31,017,624	\$45,528,468	\$46,439,000	\$47,368,000
117. Restorative Materials Used by Dentists	\$476,485	\$736,623	\$662,918	\$676,000	\$690,000
122. Kidney Dialysis Machines, Parts, and Supplies for Home Use When Prescribed by a Physician	\$0	\$0	Negligible	\$102,000	\$104,000
124. Sales of Insulin	***	***	***	***	***
Total Health Care/Medical Revenue Loss	\$42,865,479	\$40,977,008	\$55,977,208	\$57,219,000	\$58,363,000

- 1. The estimated revenue loss for this credit is included in the total revenue loss for number 53, individual income tax.
- 2. In regards to nonrefundable credits for Individual Income Tax, the estimated revenue loss for FYE 6-24 and 6-25 does not reflect tax reform as provided by Acts 2021, No. 395.
- 3. The estimated fiscal effect of this credit includes the total revenue loss for fiduciary income.

Miscellaneous

Ex	emptions	FYE 6-21	FYE 6-22	FYE 6-23	FYE 6-24 (projected)	FYE 6-25 (projected)
	OREGIALTY DEDECOMANGE OF A OREGIFIO ACTIVITY				(projected)	(projected)
	SPECIALTY - PERFORMANCE OF A SPECIFIC ACTIVITY					
42	Corporation Income Tax¹ Donations to Qualified Foster Care Organizations²	***	***	\$0	Unable to entisinate	Unable to anticipate
				φυ ***	Unable to anticipate	v**
44.	Donations to Eligible Maternal Wellness Centers					
0.4	Fiduciary Income Tax¹	***	***	C 10	Can mate 10	C 10
	Donations to Qualified Foster Care Organizations	***	***	See note 10	See note 10	See note 10
26.	Donations to Eligible Maternal Wellness Centers Individual Income Tax¹					
40		***	***	NI C - C - L -	NI	NI C - C - C - C
-	Digital Nomad			Negligible	Negligible	Negligible
14.		See number 3	See number 3	See number 3	See number 3	See number 3
	Construction Code Retrofitting	Negligible	Negligible	Negligible	Negligible	Negligible
20.		\$21,971	\$17,621	\$18,005	\$18,000	\$18,000
	Volunteer Firefighter	\$56,522	\$47,443	\$41,142	\$40,000	\$39,000
	Net Capital Gains	\$43,546,547	\$41,756,662	\$86,853,986	\$85,117,000	\$83,415,000
34.		***	***	\$38,935	\$22,000	\$22,000
35.				See number 34	See number 34	See number 34
42.		\$10,568,083	\$32,671,656	\$13,523,287	\$13,794,000	\$14,070,000 ***
	Accessible and Barrier-Free Constructed Home	\$13,849	***	***	Negligible	
	Firearm Safety Device			***	Unable to anticipate	Unable to anticipate
	Living Organ Donation	Negligible	Negligible	\$0	Negligible	Unable to anticipate
	Donations to Qualified Foster Care Organizations	***	***	See note 10	See note 10	See note 10
70.	Donations to Eligible Maternal Wellness Centers	***	***	***	***	***
76.	Earned Income Tax Credit	\$64,757,027	\$70,062,302	\$66,045,533	\$64,725,000	\$66,020,000
78.	Adoption of Unrelated Infant	***	***	***	Unable to anticipate	Unable to anticipate
	Total Specialty - Performance of a Specific Activity Revenue Loss	\$118,963,999	\$144,555,684	\$166,520,888	\$163,716,000	\$163,584,000
	SPECIALTY - PURCHASE OF CERTAIN ITEMS					
	Corporation Franchise Tax ¹					
21.	Purchase of Qualified Recycling Equipment	Negligible	\$18,611	Negligible	Negligible	Negligible
34.	Purchases from Prison Industry Enhancement Contractors	\$0	\$0	\$0	\$0	\$0
	Corporation Income Tax ¹					
29.	Donations of Property to Certain Offices and Agencies	***	***	***	***	***
32.		\$0	\$0	\$0	\$0	\$0
51.		\$0	\$0	\$0	\$0	\$0
53.	,	***	***	\$0	***	***
	Conversion of Vehicles to Alternative Fuel	\$250,132	\$276,676	\$17,263	Negligible	***
	Fiduciary Income Tax	· ·			, 00	
16.	Purchase of Qualified Recycling Equipment	\$0	\$0	\$0	\$0	\$0

- 1. In regards to exemptions, deductions and nonrefundable credits for Corporation Franchise Tax, Corporation Income Tax, Fiduciary Income Tax, and Individual Income Tax, the estimated revenue loss for FYE 6-24 and 6-25 does not reflect tax reform as provided, by Acts 2021, Nos. 389, 395, and 396.
- 2. The estimated revenue loss for this credit includes the total revenue loss for the credit for corporation income, fiduciary income individual income taxes, and the deductions for individual income tax. The estimated revenue loss for FYE 6-24 and 6-25 does not reflect the tax reform as provided by Acts 2021, Nos. 395, and 396.
- 3. The estimated revenue loss for this credit is included in the total revenue loss for number 43, corporation income tax.

Miscellaneous

Ex	emptions	FYE 6-21	FYE 6-22	FYE 6-23	FYE 6-24 (projected)	FYE 6-25 (projected)
	SPECIALTY - PURCHASE OF CERTAIN ITEMS Continued		•	1	1	<u>'</u>
	Fiduciary Income Tax					
32.	Purchases from Prison Industry Enhancement Contractors	\$0	\$0	\$0	\$0	\$0
34.	Solar Energy System	***	***	***	***	***
36.	Conversion of Vehicles to Alternative Fuel	\$0	\$0	\$0	***	***
	Individual Income Tax1					
49.	Purchase of Bulletproof Vest	Negligible	Negligible	Negligible	Negligible	***
57.	Donations of Property to Certain Offices and Agencies	***	***	***	***	***
63.	Purchase of Qualified Recycling Equipment	Negligible	Negligible	Negligible	Negligible	Negligible
75.	Property Insurance	***	***	***	***	***
83.	Purchases from Prison Industry Enhancement Contractors	\$0	\$0	\$0	\$0	\$0
85.	Solar Energy System	***	***	\$0	***	***
87.	Conversion of Vehicles to Alternative Fuel	\$447,673	\$523,684	\$201,210	\$20,000	Negligible
	Miscellaneous Taxes			_	_	
9.	Prepaid Wireless Devices and Wireless Devices Used for Data Only (Telecommunication Tax for the Deaf)	Negligible	Negligible	Negligible	\$0	\$0
	Total Specialty- Purchase of Certain Items Revenue Loss	\$697,805	\$818,971	\$259,425	\$20,000	Negligible
	SPECIALTY - COMMUNITY DEVELOPMENT					
	Corporation Franchise Tax					
16.	Donations to Assist Qualified Playgrounds	\$0	\$0	\$0	\$0	\$0
17.	Debt Issuance Costs	\$0	\$0	\$0	\$0	\$0
28.	Louisiana Community Development Financial Institutions Act	***	***	***	***	***
29.	Low-Income Housing	***	***	***	***	***
	Corporation Income Tax					
0	Corporation modification					
8.	Governmental Subsidies for Operating Public Transportation Systems	\$0	\$0	\$0	\$0	\$0
_	•	\$0 \$0	\$0 \$0	\$0 \$0	\$0 \$0	\$0 \$0
24.	Governmental Subsidies for Operating Public Transportation Systems	* -	* -	* -	* -	¥ -
24. 28.	Governmental Subsidies for Operating Public Transportation Systems Donations to Assist Qualified Playgrounds	\$0	\$0	\$0	\$0	\$0
24. 28. 38.	Governmental Subsidies for Operating Public Transportation Systems Donations to Assist Qualified Playgrounds Debt Issuance Cost	\$0 \$0	\$0 \$0	\$0 \$0	\$0 \$0	\$0 \$0
24. 28. 38. 40.	Governmental Subsidies for Operating Public Transportation Systems Donations to Assist Qualified Playgrounds Debt Issuance Cost Neighborhood Assistance	\$0 \$0 \$0	\$0 \$0 \$0	\$0 \$0 \$0	\$0 \$0 \$0	\$0 \$0 \$0
24. 28. 38. 40. 45.	Governmental Subsidies for Operating Public Transportation Systems Donations to Assist Qualified Playgrounds Debt Issuance Cost Neighborhood Assistance Louisiana Community Development Financial Institutions Act	\$0 \$0 \$0 ***	\$0 \$0 \$0 ***	\$0 \$0 \$0 \$0	\$0 \$0 \$0 \$0	\$0 \$0 \$0 \$0
24. 28. 38. 40. 45.	Governmental Subsidies for Operating Public Transportation Systems Donations to Assist Qualified Playgrounds Debt Issuance Cost Neighborhood Assistance Louisiana Community Development Financial Institutions Act Low-Income Housing	\$0 \$0 \$0 ***	\$0 \$0 \$0 ***	\$0 \$0 \$0 \$0 \$0 \$0	\$0 \$0 \$0 *** ***	\$0 \$0 \$0 ***
24. 28. 38. 40. 45.	Governmental Subsidies for Operating Public Transportation Systems Donations to Assist Qualified Playgrounds Debt Issuance Cost Neighborhood Assistance Louisiana Community Development Financial Institutions Act Low-Income Housing Restaurant Recycling of Oyster Shells	\$0 \$0 \$0 ***	\$0 \$0 \$0 ***	\$0 \$0 \$0 \$0 \$0 \$0	\$0 \$0 \$0 *** ***	\$0 \$0 \$0 ***


Footnotes for Miscellaneous

1. In regards to nonrefundable credits for Individual Income Tax, the estimated revenue loss for FYE 6-24 and 6-25 does not reflect tax reform as provided by Acts 2021, No. 395.

Miscellaneous


Ex	emptions	FYE 6-21	FYE 6-22	FYE 6-23	FYE 6-24 (projected)	FYE 6-25 (projected)
	SPECIALTY - COMMUNITY DEVELOPMENT Continued	•	•	•	•	
	Fiduciary Income Tax					
38.	Restaurant Recycling of Oyster Shells	***	***	***	Unable to anticipate	Unable to anticipate
	Individual Income Tax ¹					
55.	Donations to Assist Qualified Playgrounds	Negligible	Negligible	Negligible	Unable to anticipate	Unable to anticipate
56.	Debt Issuance Costs	\$0	\$0	\$0	\$0	\$0
71.	Louisiana Community Development Financial Institutions Act	***	***	\$0	***	***
72.	Low-Income Housing	***	***	\$0	***	***
88.	Restaurant Recycling of Oyster Shells	***	***	***	***	Unable to anticipate
	Total Specialty - Community Development Revenue Loss	Negligible	Negligible	Negligible	Unable to anticipate	Unable to anticipate
	COVID-19 PANDEMIC					
	Corporation Income Tax ¹					
11.	COVID-19 Relief Benefits	No data	No data	No data	No data	No data
60.	COVID-19 Pandemic ATC Licenses	Negligible	Negligible	Negligible	***	***
	Fiduciary Income Tax					
37.	COVID-19 Pandemic ATC License	\$0	\$0	\$0	***	***
	Individual Income Tax1					
12.	COVID-19 Relief Benefits	No data	\$1,817,730	\$3,118,448	\$3,181,000	\$477,000
33.	COVID-19 Educational Expenses	\$76,831	Negligible	Negligible	Negligible	***
94.	COVID-19 Pandemic ATC License	\$0	Negligible	Negligible	Unable to anticipate	***
96.	Frontline Workers COVID-19 Hazard Pay	\$38,138,500	***	***	***	***
	Total COVID-19 Pandemic Revenue Loss	\$38,215,331	\$1,817,730	\$3,118,448	\$3,181,000	\$477,000
	OTHER EXEMPTIONS					
	Tobacco Tax					
	Other Exemptions	\$20,481,723	\$21,363,036	\$17,039,608	\$15,612,000	\$15,768,000
	Total Other Exemptions Revenue Loss	\$20,481,723	\$21,363,036	\$17,039,608	\$15,612,000	\$15,768,000
	Total Miscellaneous Revenue Loss	\$681,093,566	\$639,023,782	\$609,760,692	\$529,101,000	\$511,793,000

^{1.} In regards to exemptions, deductions, and nonrefundable credits for Corporation Income Tax and Individual Income Tax, the estimated revenue loss for FYE 6-24 and 6-25 does not reflect tax reform as provided by Acts 2021, Nos. 395 and 396.



Listing of Exemptions

Part 6



Consumable Hemp Products Tax Exemptions

Consumable Hemp Products Tax

{ Introduction }

Act 247 of the 2019 Regular Legislative Session levied an excise tax on industrial hemp-derived CBD products at the rate of three percent of the retail sales price. Act 336 of the 2021 Regular Legislative Session expanded the tax to apply to all consumable hemp products and changed the name to the Consumable Hemp Products Tax. The tax is paid by the retailer on a monthly basis and is in addition to any other state and local sales tax due on the retail sale. Collections from this tax are dedicated to the Early Childhood Education Fund. The tax applies to industrial-hemp derived CBD products for the period January 1, 2020 – July 31, 2021, and to all consumable hemp products as of August 1, 2021.

Legal Citations

R.S. 47:1693

Tax Base

January 1, 2020 - July 31, 2021: Retail sales price of industrial hemp-derived CBD products Beginning August 1, 2021: Retail sales price of consumable hemp products

Tax Rate

3% of retail sales price

Type of Tax Exemptions

Consumable hemp products tax exemptions are in the form of exemptions from the tax. Exemptions are included in the tax base, but specifically exempted by statute.

Significant Changes

There were no changes to the consumable hemp products tax laws during the past year.

Consumable Hemp Products Tax Index of Exemptions

{ Introduction }

	\ Introduction \
EX	EMPTIONS }
1.	CBD Products Approved for Marketing as a Prescription Medication
2.	CBD Products Recommended for Therapeutic Use Pursuant to R.S. 40:1046

Consumable Hemp Products Tax

{ Exemptions }

1. CBD Products Approved for Marketing as a Prescription Medication

This exemption provides an exemption from the excise tax for industrial hemp-derived CBD products which have been approved for marketing as a prescription medication by the U.S. Food and Drug Administration.

Legal Citation

R.S. 47:1693(B)

Origin

Acts 2019, No. 247

Effective Date

January 1, 2020

Beneficiaries

Consumable hemp product retailers who sell CBD products that have been approved for marketing as a prescription medication by the U.S. Food and Drug Administration and the consumers to whom these products are sold

Estimated Fiscal Effect

The Department is unable to estimate the fiscal effect; there are no reporting requirements for this data.

2. CBD Products Recommended for Therapeutic Use Pursuant to R.S. 40:1046

This exemption provides an exemption from the excise tax for industrial hemp-derived CBD products which are recommended for therapeutic use pursuant to R.S. 40:1046 and the consumers to whom these products are sold.

Legal Citation

R.S. 47:1693(B)

Origin

Acts 2019, No. 247

Effective Date

January 1, 2020

Beneficiaries

Consumable hemp product retailers who sell CBD products recommended for therapeutic use pursuant to R.S. 40:1046 and the consumers to whom these products are sold

Estimated Fiscal Effect



{ Introduction }

The Louisiana corporation franchise tax was enacted in 1932. The tax was imposed on every domestic corporation and every foreign corporation authorized or doing business in the state or using any part of its capital, plant, or any other property in the state. As originally enacted, the tax levied was due and payable for the privilege of carrying on or doing business, exercising of its charter, or the continuance of its charter within the state.

An initial tax return covering the period beginning with the date the corporation first becomes liable for filing a return and ending with the close of the accounting period must be filed on or before the fifteenth day of the third month after the corporation first becomes liable. Thereafter, an annual return is due by the fifteenth day of the fourth month after the close of an accounting period. For tax periods beginning on and after January 1, 2017, the annual return is due by the fifteenth day of the fifth month after the close of an accounting period, and the initial tax return is due by the fifteenth day of the fourth month after the corporation first becomes liable. The tax is due on the first day of the calendar year or the taxpayer's fiscal year.

The law has been amended many times since 1932. However, an amendment in 1970 to replace the privilege of doing business language in the original act with the statement that the tax levied is due and payable on any one or all of the incidents referred to in the law was one of the more important amendments. For tax periods beginning after December 31, 2005, the amount of borrowed capital included in taxable capital was reduced until fully phased out for the 2011 franchise tax year.

For tax periods beginning before January 1, 2017, a limited liability company (L.L.C.) is not considered to be a corporation for franchise tax purposes and therefore is not subject to franchise tax. For tax periods beginning on or after January 1, 2017, the imposition of the franchise tax was extended to any entity taxed as a corporation for federal income tax purposes if it meets any of the criteria for franchise tax, with two exceptions: (1) Any L.L.C. qualified and eligible to make an election to be taxed as an S Corporation on the first day of the franchise tax period. (2) Any other entity that was acquired during the period January 1, 2012, to December 31, 2013, by an entity that was taxed as an S Corporation for federal purposes.

Legal Citations

R.S. 47:601 through 47:618

Tax Base

Capital stock, surplus, and undivided profits

Tax Rate

For periods beginning prior to January 1, 2023, the tax is assessed on the taxable base at the rate of \$1.50 per \$1,000 on the first \$300,000 and \$3.00 per \$1,000 over \$300,000. For periods beginning on or after January 1, 2023, the tax is assessed on the taxable base at the rate of \$2.75 for each \$1,000 in excess of \$300,000. The tax is based on the larger of the assessed value of all real and personal property in the state or the amount of issued and outstanding capital stock, surplus, and undivided profits attributable to Louisiana.

Types of Tax Exemptions

Corporation franchise tax exemptions are in the form of exemptions/exclusions, deductions, and credits. Exemptions/exclusions generally refer to organizations or corporations that are statutorily exempt from the imposition of the corporation franchise tax due to the nature of their operation. Deductions are generally defined as a reduction to the taxable base. Credits are generally defined as a reduction to the amount of tax due. All tax exemptions related to the corporation franchise tax are listed in this report.

Significant Changes 2023 Regular Legislative Session

Act 426 expands the rehabilitation of historic tax structures tax credit to include historic structures either individually listed or deemed as a contributing element within a National Register Historic District as determined by the National Park Service. The amount of the credit is increased to 25% of the eligible costs and expenses of the rehabilitation incurred on or after January 1, 2023 and before January 1, 2029, regardless of the year the property is placed in service. In addition, the Act provides that the credit for rehabilitation of a historic structure located in a rural area is 35% of the eligible costs and expenses of the rehabilitation incurred on or after January 1, 2023 and before January 1, 2029. For purposes of the Act, a "rural area" is defined as any of the following: (1) a parish with a population of less than 100,000; (2) a municipality with a population of less than 35,000; or (3) an unincorporated area of a parish with a population of 100,000 or more. Finally, the Act extends the sunset date from January 1, 2026 to January 1, 2029. Effective August 1, 2023.

{ Introduction }

Act 432 provides an exemption for limited liability companies (LLC) filing as a real estate investment trust (REIT) for federal income purposes. To qualify, 100% of the LLC's common stock must be owned by a tax-exempt organization and both the stock ownership and REIT filing requirements must have been met no later than July 1, 2023. Effective June 29, 2023.

Act 435 changes the month for the annual determination of the personal income tax and corporation franchise tax automatic rate reductions. Effective June 28, 2023.

Index of Exemptions

{EX	EMPTIONS/EXCLUSIONS }
1.	Agricultural Cooperative, Farmer Credit, and Farmers' Credit Cooperative Associations
2.	Cooperative Marketing Associations
3.	Credit Unions
4.	Limited Liability Companies
5.	Certain Foreign Corporations
6.	Electric Cooperatives
7.	Certain Entities
{ DE	EDUCTIONS }
8.	Bank-Holding Corporations
9.	Public-Utility Holding Corporations
10.	Public Water Utility Companies
11.	Members of Controlled Groups That Include a Telephone Corporation
12.	Regulated Utility Companies
13.	Holding Company
{ PR	EFERENTIAL TAX RATE }
14.	Franchise Tax Suspension for Certain Businesses
{ CR	REDITS }
15.	Louisiana Work Opportunity
16.	Donations to Assist Qualified Playgrounds
17.	Debt Issuance Costs
18.	Donations to Public Elementary or Secondary Schools
19.	Donations of Materials, Equipment, or Instructors Made to Certain Training Providers
20.	Employment of the Previously Unemployed
21.	Purchase of Qualified Recycling Equipment
22.	Louisiana Basic-Skills Training
23.	Apprenticeship (2007)
24.	Rehabilitation of Historic Structures
25.	Youth Jobs

Corporation Franchise Tax Index of Exemptions

26.	Apprenticeship (2022)	
27.	Louisiana Capital Investment)7
28.	Louisiana Community Development Financial Institutions Act	
29.	Low-Income Housing.	
30.	Inventory Tax/Ad Valorem Tax	
31.	Ad Valorem Tax on Natural Gas	10
32.	Ad Valorem Tax on Offshore Vessels	11
33.	Ad Valorem Tax Paid by Certain Telephone Companies	11
34.	Purchases from Prison Industry Enhancement Contractors	12
35.	Milk Producers	12
36.	School Readiness Child Care Provider	13
37.	School Readiness Business-Supported Child Care	13
38.	School Readiness Fees and Grants to Resource and Referral Agencies	14

{ Exemptions/Exclusions }

Agricultural Cooperative, Farmer Credit, and Farmers' Credit Cooperative Associations

Qualifying cooperative associations are exempt from corporation franchise tax and all other license taxes, except for the annual \$10 license fee paid to the Secretary of State and ad valorem property taxes. The purpose of this exemption is to minimize the tax burden on these nonprofit associations.

Legal Citation

R.S. 3:84

Origin

Acts 1938, No. 40, amended by Acts 1966, No. 228

Effective Date

July 1, 1938

Beneficiaries

The agricultural industry

Estimated Fiscal Effect

The Department is unable to estimate the fiscal effect; there is no reporting requirement for the data.

2. Cooperative Marketing Associations

These associations are exempt from all franchise or other license taxes, except for taxes on real estate, furniture, and fixtures. These associations, however, must pay an annual \$10 license fee. The purpose of this exemption is to minimize the tax burden on these nonprofit organizations.

Legal Citation

R.S. 3:147

Origin

Acts 1922, No. 57

Effective Date

July 1, 1922

Beneficiaries

Cooperative marketing associations and individuals and companies marketing their goods and services through these organizations

Estimated Fiscal Effect

{ Exemptions/Exclusions }

3. Credit Unions

Credit unions, together with all accumulations therein, are exempt from all taxes except for taxes on immovable property owned. The shares of a credit union are not subject to a stock transfer tax when issued by the corporation or when transferred from one member to another. No fees, taxes, or any of the stipulations as to capital stock set forth in general statutes for corporations apply to credit unions. The purpose of this exemption is to minimize the tax burden on these nonprofit organizations.

Legal Citation

R.S. 6:662

Origin

Acts 1924, No. 40

Effective Date

July 1, 1924

Beneficiaries

Individuals who are a member of a state or federal chartered credit union

Estimated Fiscal Effect

The Department is unable to estimate the fiscal effect; there is no reporting requirement for the data.

4. Limited Liability Companies

For taxable periods beginning before January 1, 2017, limited liability companies (L.L.C.) are taxed the same as a partnership. Partnerships are not subject to corporation franchise tax; therefore, limited liability companies are not subject to corporation franchise tax.

For tax periods beginning on or after January 1, 2017, the imposition of the franchise tax was extended to any entity taxed as a corporation for federal income tax purposes if it meets any of the criteria for franchise tax, with three exceptions; (1) Any L.L.C. qualified and eligible to make an election to be taxed as an S Corporation on the first day of the franchise tax period and (2) Any other entity that was acquired during the period January 1, 2012, to December 31, 2013, by an entity that was taxed as an S Corporation for federal purposes. (3) Any L.L.C. filing as a real estate investment trust (REIT) for federal income tax purposes if 100% of the L.L.C.'s common stock is owned by a tax-exempt organization provided that both the stock ownership and REIT filing requirements were met no later than July 1, 2023. Therefore, for the purpose of franchise tax, an L.L.C. is treated and taxed in the same manner that it is treated and taxed for federal income tax purposes.

Legal Citations

R.S. 12:1368, R.S. 47:601(C)

Origin

Acts 1992, No. 780, Renumbered from R.S. 1950, §12:325 by Acts 1968, No. 105, amended by Acts 2016, 1st Ex. Sess., No. 12; Acts 2023, No. 432

Effective Date

July 7, 1992

Beneficiaries

Members of such organizations

Estimated Fiscal Effect

{ Exemptions/Exclusions }

5. Certain Foreign Corporations

Foreign corporations operating as mutual savings banks, mutual savings fund societies, real estate investment trusts, state banks or trust companies, insurance companies, corporations associated with real estate investment trust as its advisor, group insurance and annuity corporations, and nonprofit or nontrading corporations are exempt from the corporation franchise tax if their Louisiana operations are limited to certain activities related to making, acquiring, or participating in loans. The purpose of this exemption is to make it easier for Louisiana businesses and individuals to borrow money.

Legal Citations

R.S. 12:302(L)

Origin

Acts 1968, No. 105, Amended by Acts 1972, No. 751

Effective Date

1968

Beneficiaries

Certain foreign corporations referred to in the law

Estimated Fiscal Effect

The Department is unable to estimate the fiscal effect; there is no reporting requirement for the data.

6. Electric Cooperatives

Electric cooperatives are exempt from all income and excise taxes, except for a fee of \$10 per each one hundred persons or fraction thereof to whom electricity is supplied within the state. The purpose of this exemption is to minimize the tax burden on these nonprofit electric cooperatives.

Legal Citation

R.S. 12:425

Origin

Acts 1940, No. 266, Renumbered from R.S. 1950, §12:325 by Acts 1968, No. 105

Effective Date

July 18, 1940

Beneficiaries

Individuals and companies purchasing electricity from electric cooperatives

Estimated Fiscal Effect

{ Exemptions/Exclusions }

7. Certain Entities

Various franchise tax exemptions have been granted to certain, usually nonprofit, organizations and corporations. The purpose of these exemptions is to minimize the tax burden for qualifying nonprofit organizations. Exempted corporations are listed below.

- A. Labor corporations and corporations organized by labor unions or organizations for the purpose of holding title to property
- B. Family agricultural and family horticultural corporations organized under the laws of and domiciled in the state of Louisiana
- C. Certain agricultural and horticultural corporations, other than family corporations, organized under the laws of and domiciled in the state of Louisiana
- D. Mutual savings banks, national banking corporations, and banking corporations organized under the laws of the state of Louisiana, who pay a tax for their shareholders or whose shareholders pay a tax on their shares of stock under other laws of this state, and building and loan associations
- E. Fraternal beneficiary societies, orders, or associations operating under the lodge system, or for the exclusive benefit of the members of a fraternity itself operating under the lodge system, and providing for the payment of life, sick, accident, or other benefits to members or their dependents
- F. Cemetery companies owned and operated exclusively for the benefit of their members or which are not operated for profit
- G. Any corporation, community chest, or fund, organized and operated exclusively for religious, charitable, scientific, literary or educational purposes, or for the prevention of cruelty to children or animals
- H. Business leagues, chambers of commerce, real estate boards, or boards of trade not organized for profit and of which no part of the net earnings benefits any private shareholder or individual
- Nonprofit civic leagues or organizations operated exclusively for charitable, educational, or recreational purposes
- J. Clubs organized and operated exclusively for pleasure, recreation, or other nonprofit purposes
- K. Benevolent life insurance associations of a purely local character, mutual ditch or irrigation companies, mutual or cooperative telephone companies, or like organizations, but only if 85 percent or more of the income consists of amounts collected from members for the sole purpose of meeting losses and expenses

7. Certain Entities (continued)

- L. Insurance companies paying a premium tax under Title 22 of the Louisiana Revised Statutes of 1950
- M. Certain farmers, fruit growers, or like associations organized and operated on a cooperative basis for the purpose of marketing products or purchasing supplies and equipment
- N. Corporations organized by exempt farmers' cooperatives to finance crop operations of members
- O. Corporations organized for the exclusive purpose of holding title to property, collecting income therefrom, and turning over the entire amount thereof, less expenses, to organizations organized and operated exclusively for religious, charitable, scientific, literary, and educational purposes, of which no part of the net earnings benefits any private stockholder
- P. Voluntary employees' beneficiary associations providing for the payment of life, sick, accident, or other benefits to the association members or their dependents
- Q. Teachers' retirement fund associations of a purely local character, if no part of their net earnings (other than through payment of retirement benefits) benefits any private shareholder or individual, and if the income consists solely of amounts received from public taxation, amounts received from assessments upon the teaching salaries of members, and income from investments

Legal Citation

R.S. 47:608

Origin

Various legislative acts since 1958

Effective Date

Various dates from 1958

Beneficiaries

Members and shareholders of these exempt organizations

Estimated Fiscal Effect

{ Deductions }

8. Bank-Holding Corporations

Bank-holding corporations are allowed a deduction from their taxable base for the portion of their assets used to finance the operation of the subsidiary bank. In order to be deducted, the investments in and advances to subsidiaries must be included in the taxable capital of the holding corporation. The purpose of this deduction is to prevent the double taxation of these assets, first from the holding company and second from the subsidiary bank.

Legal Citation

R.S. 47:602(B)

Origin

Acts 1970, No. 385

Effective Date

Taxable periods beginning after December 31, 1970

Beneficiaries

Bank holding corporations and shareholders

Estimated Fiscal Effect

The Department has no data on this deduction and is unable to determine its estimated fiscal effect.

9. Public-Utility Holding Corporations

A regulated public-utility holding corporation may deduct from its taxable base that portion of its assets used to finance the operation of its subsidiaries. The deduction is calculated by multiplying the sum of its investment in and advances to its subsidiary corporations by its Louisiana corporation franchise tax apportionment percent. In order to be deducted, the investments in and advances to subsidiaries must be included in the taxable capital of the holding corporation. However, public-utility holding companies have a minimum annual corporation franchise tax of \$100,000. The purpose of this deduction is to encourage corporations to relocate their principal office to Louisiana.

Legal Citation

R.S. 47:602(C)

Origin

Acts 1973, No. 119, amended by Acts 1994, No.40

Effective Date

June 1973

Related Provision

R.S. 47:602(G)(4)

Beneficiaries

Public-utility holding companies who own subsidiary corporations and who locate their home office in Louisiana and their shareholders

Estimated Fiscal Effect

The Department has no data on this deduction and is unable to determine its estimated fiscal effect.

{ Deduction }

10. Public Water Utility Companies

Corporations with one or more subsidiary public water utility corporations are allowed to deduct the amounts of its investment in and advances to these subsidiary corporations from taxable capital. In order to be deducted, the investments in and advances to subsidiaries must be included in the taxable capital of the holding corporation. The purpose of this deduction is to tax these assets at the subsidiary corporation level only.

Legal Citation

R.S. 47:602(D)

Origin

Acts 1990, No. 385

Effective Date

Taxable periods beginning on or after January 1, 1991

Beneficiaries

Public utility water corporations with investments in and advances to subsidiary corporations and shareholders of public utility water corporations

Estimated Fiscal Effect

The Department has no data on this deduction and is unable to determine its estimated fiscal effect.

11. Members of Controlled Groups That Include a Telephone Corporation

Any corporation in a controlled group having as a member of such group a telephone corporation regulated by the Louisiana Public Service Commission can deduct from its taxable capital its investment in and advances to any member of the controlled group that is included in its taxable capital. The purpose of this deduction is to eliminate double taxation of investments in and advances to an affiliated corporation in a controlled group having a telephone company as a member of the group.

Legal Citation

R.S. 47:602(E)

Origin

Acts 1994, No. 134

Effective Date

Taxable periods beginning on or after January 1, 1994

Beneficiaries

Corporations in a controlled group having as a member of such group a telephone corporation regulated by the Louisiana Public Service Commission

Estimated Fiscal Effect

The Department has no data on this deduction and is unable to determine its estimated fiscal effect.

{ Deduction }

12. Regulated Utility Companies

Certain regulated public utility companies are allowed to deduct from surplus those accounts representing assets for which no money, service, or thing of value was paid by the utility companies except for the regulated service or product. The purpose of this deduction is to effect equal tax treatment for regulated and nonregulated utility companies

Legal Citations

R.S. 47:605(C), R.S. 47:606(E)

Origin

Acts 1992, No. 156, amended by Acts 2008, 2nd Ex. Sess., No. 10

Effective Date

Taxable periods beginning on or after January 1, 1993

Beneficiaries

Public utility companies that are required by their regulatory authority to increase assets and surplus by amounts meeting the statutes' criteria

Estimated Fiscal Effect

The Department has no data on this deduction and is unable to determine its estimated fiscal effect.

13. Holding Company

Corporations, with one or more subsidiaries as defined below are allowed to deduct the amounts of its investment in and advances to these subsidiary corporations from taxable capital. In order to be deducted, the investments in and advances to subsidiaries must be included in the taxable capital of the holding corporation. The purpose of this deduction is to tax these assets at the subsidiary corporation level only.

For purposes of this deduction, a subsidiary is any corporation that is subject to franchise tax and in which at least 80 percent of the voting and nonvoting power of all classes of their stock, membership, partnership, or other ownership interests are owned, directly or indirectly, by a corporation subject to the franchise tax imposed by R.S. 47:601(A).

Legal Citation

R.S. 47:602(G)

Origin

Acts 2016, 1st Ex. Sess., No. 12

Effective Date

Taxable periods beginning on or after January 1, 2017

Beneficiaries

Corporations whose subsidiary corporations are subject to franchise tax

Estimated Fiscal Effect

The Department has no data on this deduction and is unable to determine its estimated fiscal effect.

{ Preferential Tax Rate }

14. Franchise Tax Suspension for Certain Businesses

The corporation franchise tax levied at a rate of \$1.50 for each \$1,000, or major fraction thereof, on the first \$300,000 of taxable capital will not apply to small business corporations for franchise tax periods beginning between July 1, 2020, and June 30, 2021. A small corporation is defined as a business who is exercising its charter, or qualified to do business, or is actually doing business in the state or owning or using any part of its capital, plant or other property in this state who is subject to the corporation franchise tax and who has taxable capital of one million dollars or less. Acts 2021, No. 389 extended the suspension through franchise tax periods beginning before July 1, 2023. With the passage of Constitutional amendment #2 in November 2021, the \$1.50 rate does not apply to taxable periods beginning on or after January 1, 2023.

Legal Citation

R.S. 47:601.1

Origin

Acts 2020 1st Ex. Sess., No. 15, amended by Acts 2021, No. 389

Effective Date

Effective for franchise tax periods beginning between July 1, 2020, and July 1, 2023.

Related Provision

HCR 66 of the 2020 Regular Session

Beneficiaries

Corporations that have taxable capital of one million dollars or less

Estimated F	iscal Effect
FYE 6-24	FYE 6-25
\$176,000	Unable to anticipate

{ Credits }

15. Louisiana Work Opportunity

A non-refundable credit is allowed for a business that hires an eligible re-entrant. "Eligible re-entrant" means an inmate or former inmate who is eligible to participate and is actively participating in a work release program provided for in R.S. 15:711, 1111, 1199.9, or 1199.10 and meets all of the criteria provided for in R.S. 15:1199.7. The credit is equal to 5% of the total wages paid to an eligible re-entrant in an eligible job for twelve consecutive months following release of the eligible re-entrant from imprisonment. The credit is limited to \$2,500 per eligible re-entrant and is earned upon certification from the Dept. of Public Safety and Corrections or the applicable sheriff. Only one credit may be earned per eligible re-entrant, and the credit may be carried forward for a period not to exceed 5 years.

Legal Citation

R.S. 47:287.750

Origin

Acts 2021, No. 453

Sunset Date

December 31, 2027

Beneficiaries

Businesses employing one or more eligible re-entrants

Administration

The purpose of this exemption is achieved in a fiscally effective manner.

Estimated Fiscal Effect

The Department is unable to estimate the fiscal effect; there were no credits reported in the Fiscal Year 2022-23.

{ Credits }

16. Donations to Assist Qualified Playgrounds

A non-refundable tax credit is allowed for donations to assist qualified playgrounds in certain economically depressed areas. The donation may be in the form of cash, equipment, goods, or services. The purpose of this credit is to encourage donations to qualifying playgrounds.

For returns filed prior to July 1, 2015, the credit is equal to the lesser of \$1,000 or one-half the value of the donation. For returns filed on or after July 1, 2015, regardless of the tax year to which it relates, the credit is equal to the lesser of \$720 or 36 percent of the value of the donation.

If a filing extension was granted prior to July 1, 2015, and the return filed after July 1, 2015, one-third of the reduced portion of the credit may be claimed on the taxpayer's return for each of the taxable years beginning during calendar years 2017, 2018, and 2019.

Legal Citation

R.S. 47:6008

Origin

Acts 1992, No. 898, amended by Acts 1997, No. 658; Acts 2002, No. 11; Acts 2015, No. 125; Acts 2016, 1st Ex. Sess., No. 29; Acts 2017, No. 400

Effective Date

Taxable periods beginning after December 31, 1992

Beneficiaries

Economically depressed areas benefit from this credit, which should help to improve the quality of life of the residents

Estimated Fiscal Effect

\$0; no future activity is anticipated.

17. Debt Issuance Costs

An economic development corporation is allowed a non-refundable credit equal to the filing fee paid to the Louisiana Bond Commission for the preparation and issuance of bonds for returns filed prior to July 1, 2015. For returns filed on or after July 1, 2015, regardless of the tax year to which it relates, the credit is equal to 72 percent of the filing fee paid. The credit is taken in the taxable period in which the expenses were incurred.

If a filing extension was granted prior to July 1, 2015, and the return filed after July 1, 2015, one-third of the reduced portion of the credit may be claimed on the taxpayer's return for each of the taxable years beginning during calendar years 2017, 2018, and 2019.

Legal Citation

R.S. 47:6017

Origin

Acts 2002, No. 78, amended by Acts 2015, No. 125; Acts 2016, 1st Ex. Sess., No. 29; Acts 2017, No. 400

Effective Date

June 25, 2002

Beneficiaries

Economic development corporations

Estimated Fiscal Effect

\$0; this credit has been inactive. No future activity is anticipated.

{ Credits }

18. Donations to Public Elementary or Secondary Schools

A non-refundable credit is allowed for qualified donations made to public elementary or secondary schools. For returns filed prior to July 1, 2015, the credit allowed is for 40 percent of the appraised value of the donation. For returns filed on or after July 1, 2015, regardless of the tax year to which it relates, the credit allowed is for 29 percent of the appraised value of the donation. For tax years beginning on or after January 1, 2017, the credit allowed is for 28 percent of the appraised value of the donation.

If a filing extension was granted prior to July 1, 2015, and the return filed after July 1, 2015, one-third of the reduced portion of the credit may be claimed on the taxpayer's return for each of the taxable years beginning during calendar years 2017, 2018, and 2019.

Legal Citation

R.S. 47:6013

Origin

Acts 1998, No. 51, amended by Acts 2015, No. 125; Acts 2017, No. 400

Effective Date

July 1, 1998

Beneficiaries

Corporations that make such donations and public schools in the state

Estimated Fiscal Effect

\$0; no future activity is anticipated.

Donations of Materials, Equipment, or Instructors Made to Certain Training Providers

A non-refundable credit is allowed for donations of materials, equipment, or instructors made to training providers, vocational/technical schools, apprenticeship programs registered with the Louisiana Workforce Commission, or community colleges within the state. For returns filed prior to July 1, 2015, the credit is for one-half the value of the materials, equipment, or services donated. For returns filed on or after July 1, 2015, regardless of the tax year to which it relates, the credit is for 36 percent of the value. The tax credit when combined with other tax credits, cannot exceed 20 percent of the employer's tax liability for any taxable year.

If a filing extension was granted prior to July 1, 2015, and the return filed after July 1, 2015, one-third of the reduced portion of the credit may be claimed on the taxpayer's return for each of the taxable years beginning during calendar years 2017, 2018, and 2019.

Legal Citation

R.S. 47:6012

Origin

Acts 1998, No. 30, amended by Acts 2002, No. 11; Acts 2015, No. 125; Acts 2017, No. 400

Effective Date

June 24, 1998

Sunset Date

December 31, 2000

Reestablished

August 15, 2002, for taxable periods beginning after December 31, 2002

Beneficiaries

Corporations who take the tax credit and the citizens of the state that benefit from better equipped training facilities

Estimated Fiscal Effect

\$0; this credit has been inactive. No future activity is anticipated.

{ Credits }

20. Employment of the Previously Unemployed

A non-refundable credit is allowed for employment of each previously unemployed person in a qualified newly created full-time job and is allowed during the taxable period that the employee has completed one year of full-time service with the employer. The credit is in lieu of other job tax credits provided for in the law. The purpose of this credit is to encourage creation of new jobs, which will provide job opportunities for the previously unemployed. For returns filed prior to July 1, 2015, the credit is \$750 for each qualified new job and employee. For returns filed on or after July 1, 2015, regardless of the tax year to which it relates, the credit is \$540 for each qualified new job and employee.

If a filing extension was granted prior to July 1, 2015, and the return filed after July 1, 2015, one-third of the reduced portion of the credit may be claimed on the taxpayer's return for each of the taxable years beginning during calendar years 2017, 2018, and 2019.

Legal Citation

R.S. 47:6004

Origin

Acts 1989, No. 636, amended by Acts 2015, No. 125; Acts 2016, 1st Ex. Sess., No. 29; Acts 2017, No. 400

Effective Date

Taxable periods beginning on or after July 1, 1990

Repealed

Acts 2019, No. 202 for corporation franchise tax periods beginning on or after January 1, 2020. However, taxpayers have five years to utilize the credit.

Beneficiaries

Corporations who hire previously unemployed Louisiana citizens as well as Louisiana citizens who benefit from new employment, production and income opportunities

Estimated Fiscal Effect

This credit is repealed as of December 31, 2018; however, any unused credits may still be used. No activity is anticipated.

21. Purchase of Qualified Recycling Equipment

A non-refundable credit is allowed for the purchase of new recycling manufacturing or process equipment and/or qualified service contracts. If the equipment is sold before the total credit is claimed, the credit otherwise allowable may be claimed in the tax year of the sale and any unused credit is canceled for future periods.

The amount of the credit is computed at 20 percent of the cost of the equipment less other tax credits received for the purchase of the equipment, but may not exceed 50 percent of the tax liability before the credit for returns filed prior to July 1, 2015. Total credits certified by the secretary of the Department of Environment Quality in any calendar year shall not exceed five million dollars. For returns filed on or after July 1, 2015, regardless of the tax year to which it relates, the credit is allowed for 14.4 percent of the qualifying purchase or contract. For tax years beginning on or after January 1, 2017, the credit is allowed is for 14 percent. The total credits certified in any calendar year shall not exceed \$3.6 million.

If a filing extension was granted prior to July 1, 2015, and the return filed after July 1, 2015, one-third of the reduced portion of the credit may be claimed on the taxpayer's return for each of the taxable years beginning during calendar years 2017, 2018, and 2019.

Legal Citation

R.S. 47:6005

Origin

Acts 1991, Nos. 359 and 1052, amended by Acts 2005, No. 319; Acts 2015, No. 125; Acts 2017, No. 400

Effective Date

Reestablished June 30, 2005

Beneficiaries

Corporations who invest in qualifying equipment in the state as well as Louisiana citizens who benefit from an improved environment

Estimated Fiscal Effect

A negligible amount for this credit was reported by taxpayers on the corporation franchise tax return data available at the time of publication.

{ Credits }

22. Louisiana Basic-Skills Training

For returns filed prior to July 1, 2015, corporations are allowed a non-refundable credit of \$250 per qualified employee who participates in a basic-skills training program at an accredited school. The credit cannot exceed \$30,000 for any single business in a particular year. For returns filed on or after July 1, 2015, regardless of the tax year to which it relates, the credit is allowed for \$180 per qualified employee and is limited to \$21,600 for any single business or industry enterprise in a particular tax year. Basic-skills training means any employer-paid training for qualified employees that enhances the employees' reading, writing, or mathematical skills to at least a twelfth grade level. The purpose of this credit is to encourage corporations to provide basic skills training, which will result in a more educated workforce.

If a filing extension was granted prior to July 1, 2015, and the return filed after July 1, 2015, one-third of the reduced portion of the credit may be claimed on the taxpayer's return for each of the taxable years beginning during calendar years 2017, 2018, and 2019.

Legal Citation

R.S. 47:6009

Origin

Acts 1992, No. 1098, amended by Acts 1997, No. 658; Acts 2015, No. 125; Acts 2016 1st Ex. Sess., No. 29; Acts 2017, No. 400

Effective Date

July 1, 1993

Repealed

Acts 2019, No. 202 for corporation franchise tax periods beginning on or after January 1, 2020. However, taxpayers have two years to utilize the credit.

Beneficiaries

Companies who provide qualified training to employees as well as Louisiana employees who benefit from improved skills

Estimated Fiscal Effect

This credit is repealed as of December 31, 2018.

23. Apprenticeship (2007)

A non-refundable credit is allowed for employers for employing eligible apprentices. The credit is equal to one dollar for each hour of employment of each eligible apprentice, not to exceed 1,000 hours for each eligible apprentice. An eligible apprentice means a person who has entered into a written apprentice agreement with an employer or an association of employers pursuant to a registered apprenticeship program or a person who is enrolled in a training program accredited by the National Center for Construction Education and Research that has no less than four levels of training and no less than 500 hours of instruction.

Legal Citation

R.S. 47:6033

Origin

Acts 2007, No. 472, amended by Acts 2011, No. 126

Effective Date

July 11, 2007 for taxable periods beginning after December 31, 2007

Repealed

Acts 2015, No. 357, effective June 29, 2015

However, taxpayers have ten years to utilize the credit.

Beneficiaries

Employers of eligible apprentices

Estimated Fiscal Effect

This credit is repealed as of June 29, 2015; however, any unused credits may still be used. No activity is anticipated.

{ Credits }

24. Rehabilitation of Historic Structures

A non-refundable credit is allowed for the eligible cost and expenses incurred during the rehabilitation of a historic structure located in either a downtown development or a cultural district, or contributing to the National Register of Historic Places. Eligible structures must be nonresidential real property or residential rental property. The credit is for 25 percent of the eligible costs and expenses of the rehabilitation incurred prior to January 1, 2018; 20 percent for eligible costs and expenses incurred on or after January 1, 2018, but prior to January 1, 2023; and 25 percent for eligible costs and expenses incurred on or after January 1, 2023. Additionally, for qualifying properties located in a rural area, the credit is 35 percent of the eligible cost and expenses incurred on or after January 1, 2023. No taxpayer or affiliate shall claim more than five million dollars of credit per year for any number of structures rehabilitated within a particular downtown development or a cultural district. The credit is earned only in the year in which the property attributable to the expenditures is placed in service.

For Part 2 applications received by the Department of Culture, Recreation and Tourism (CRT) on or after January 1, 2021, no more than \$125 million in credits can be certified per calendar year.

Legal Citation

R.S. 47:6019

Origin

Acts 2002, No. 60, amended by Acts 2005, No. 439; Acts 2007, No. 182 and 298; Acts 2009, No. 444; Acts 2011, No. 409; Acts 2013, No. 263 and 418; Acts 2015, No. 108; Acts 2017, No. 403; Acts 2020, 1st Ex. Sess., No. 25; Acts 2023, No. 426

Effective Date

July 1, 2002, and taxable periods beginning January 1, 2008, for a cultural district

Sunset Date

Taxable periods ending before January 1, 2029; however, taxpayers have five years to utilize the credit.

Beneficiaries

Individuals or businesses rehabilitating a qualified historic structure

Estimated F	iscal Effect
FYE 6-24	FYE 6-25
\$6,197,000	\$6,197,000

The estimated revenue loss for FYE 6-24 and 6-25 does not reflect tax reform as provided by Acts 2021, No. 389.

25. Youth Jobs

A non-refundable credit is allowed for a business that hires one or more eligible youths on or after July 1, 2021. "Eligible youths" means an individual who has attained the age of 16 but has not yet attained the age of 24, is unemployed prior to being hired by a business applying for the credit, will be working full-time or part-time that pays wages that are equivalent to the wages paid for similar jobs, with adjustments for experience or training, and meets at least one of other enumerated criteria. The credit is equal to \$1,250 for each eligible youth hired in a full-time position and \$750 for each eligible youth hired in a part-time position. The credit is capped at \$5 million per calendar year.

Legal Citation

R.S. 47:6028

Origin

Acts 2021, No. 454

Effective Date

June 23, 2021

Sunset Date

June 30, 2027

Beneficiaries

Businesses hiring one or more eligible youths

Administration

The purpose of this exemption is achieved in a fiscally effective manner.

Estimated Fiscal Effect

See number 41, corporation income tax section.

{ Credits }

26. Apprenticeship (2022)

A non-refundable credit is allowed for a business that hires an eligible apprentice. An "Eligible Apprentice" means 1.) a person who has entered into a written apprenticeship agreement with an employer or an association of employers pursuant to a registered apprenticeship program provide for in Chapter 4 of Title 23 of LA Revised Statutes of 1950; or 2.) is enrolled in a training program accredited by the National Center for Construction Education and Research which has no less than four levels of training and no less than 500 hours of instruction. For each eligible apprentice employed for a minimum of 250 hours, the credit is equal to \$1.25 per hour of employment for a maximum credit of \$1,250 per eligible apprentice. The credit may be carried forward for a period not to exceed 5 years. The credit is capped at \$2 million dollars per calendar year.

Legal Citation

R.S. 47:6033

Origin

Acts 2021, No. 454

Effective Date

Taxable periods beginning after December 31, 2021

Beneficiaries

Businesses employing one or more eligible apprentices

Administration

The purpose of this exemption is achieved in a fiscally effective manner.

Estimated Fiscal Effect

See number 41, corporation income tax section.

27. Louisiana Capital Investment

Corporations are allowed a non-refundable tax credit equal to five percent of the capital costs of a qualifying project. The credit is against the corporation franchise tax that is generated by or arising out of the qualifying project in each of the 20 years commencing with the year during which the qualifying project is placed in service. Certain small projects must employ at least 15 new employees, and certain large projects must employ at least 20 new employees at an average compensation between \$8 and \$10 per hour in order to take the credit. The purpose of this credit is to encourage creation of new jobs through industry expansion.

Legal Citation

R.S. 51:2771

Origin

Acts 1996 1st Ex. Sess., No. 42, amended by Acts 1998, No. 36

Effective Date

July 1, 1996

Sunset Date

June 30, 2000

However, credits granted prior to June 30, 2000, shall remain effective for the remainder of the 20-year period.

Beneficiaries

Corporations that reduce their corporation franchise tax with this credit and individuals who are employed as a result of project expansions

Estimated Fiscal Effect

This credit sunsetted as of June 30, 2000.

{ Credits }

28. Louisiana Community Development Financial Institutions Act

This provision creates the Louisiana Community Development Financial Institutions (LCDFI) Act. A LCDFI is any legal entity whose primary business activity is the investment of cash to acquire equity in or provide financing assistance as a licensed business and industrial development corporation to qualified Louisiana businesses in low-income communities and provides for an income and franchise tax credit for individuals and businesses that invest in LCDFIs. The credits are transferable and can be carried forward indefinitely. Any unused allocation of credits from a previous year may be carried forward and granted in the next year. For returns filed prior to July 1, 2015, the non-refundable credit is to be calculated as 75 percent of the investment. For returns filed on or after July 1, 2015, regardless of the tax year to which it relates, the credit is to be calculated as 54 percent of the investment.

If a filing extension was granted prior to July 1, 2015, and the return filed after July 1, 2015, one-third of the reduced portion of the credit may be claimed on the taxpayer's return for each of the taxable years beginning during calendar years 2017, 2018, and 2019.

Legal Citations

R.S. 51:3081 through 3094

Origin

Acts 2005, No. 491, amended by Acts 2007, No. 345; Acts 2015, No. 125; Acts 2017, No. 400

Effective Date

July 12, 2005

Sunset Date

July 1, 2009, but provisions relevant to any granted tax credits continue to apply until July 1, 2012

Related Provision

R.S. 51:3092

Beneficiaries

Taxpayers that invest in LCDFI's, LCDFIs and low-income communities.

Estimated Fiscal Effect

This credit sunsetted as of July 1, 2009; however, any unused credits may still be used. No activity is anticipated.

29. Low-Income Housing

A non-refundable credit is allowed for providers of certain low-income housing. The credit is computed in accordance with the provisions of Section 42 of the 1986 Internal Revenue Code as modified by Act 972 of the 1990 Legislative Session. The purpose of this credit is to encourage investment in low-income housing.

Legal Citation

R.S. 47:12

Origin

Acts 1990, No. 1033

Effective Date

Taxable periods beginning on or after July 1, 1990

Sunset Date

December 31, 1993; however, unused credits can be carried forward until used.

Beneficiaries

Corporations providing low-income housing and the recipients of low-income housing

Estimated Fiscal Effect

This credit sunsetted as of June 30, 2000.

{ Credits }

30. Inventory Tax/Ad Valorem Tax

A refundable tax credit is allowed for ad valorem taxes paid to political subdivisions on inventory held by manufacturers, distributors, and retailers for returns filed prior to July 1, 2015. For returns filed on or after July 1, 2015, but before July 1, 2016, regardless of the tax year to which it relates, the credit allowed is equal to 100 percent of the ad valorem taxes paid if the amount paid is less than \$10,000. If the ad valorem taxes paid are \$10,000 or more, only 75 percent of the excess credit over tax can be refunded with the remaining 25 percent carried forward for five years.

For returns filed on or after July 1, 2016:

- Groups of affiliated companies are required to be treated as one taxpayer for purposes of the limitations on refundability.
- If the total amount eligible for the credit is less than or equal to \$500,000, 100 percent of any excess credit is refundable, and for total eligible amounts above \$500,000, 75 percent of any excess credit up to a maximum of \$750,000 is refundable.
- For new business entities formed or first registered to do business in Louisiana after April 15, 2016, if the total amount eligible for the credit is less than \$10,000, 100 percent of any excess credit is refundable, and for total eligible amounts \$10,000 or more, 75 percent of any excess credit up to a maximum of \$750,000 is refundable.
- The credit is non-refundable for taxes paid on inventory by any manufacturer who claimed the property tax exemption under the Industrial Tax Exemption Program (ITEP) during the same year the inventory taxes were paid and for taxes paid by any company related to such manufacturer on inventory that is related to the business of such manufacturer.

For tax periods beginning on or after January 1, 2016, certain property held by persons engaged in the short term rental of such items qualifies for the credit. For returns filed on or after July 1, 2017, only taxpayers that are included on the same consolidated federal income tax return are required to combine their inventory taxes paid in order to determine the amount of the excess credit that is refundable.

For taxable years ending after December 31, 2020, the carryover period for the non-refundable portion has increased from five (5) years to 10 years.

Taxpayers who make payment of ad valorem taxes after December 31, 2020, and before April 16, 2021, may elect to treat these payments as having been made on December 31, 2020, for purposes of the credit. For the 2020 tax year only, taxpayers, including members included in a consolidated federal tax return that are treated as one taxpayer, who employed a minimum of 100 full-time employees at each location in the state for whom withholding tax was remitted to

30. Inventory Tax/Ad Valorem Tax (continued)

LDR for at least one month within each of the first three quarters of calendar year 2020, and the total amount eligible for the credit is less than or equal to \$1 million, 100 percent of any excess credit is refundable. Act 59 does not apply to any manufacturer who claimed the property tax exemption under ITEP during the same year the inventory taxes were paid.

Legal Citation

R.S. 47:6006

Origin

Acts 1991, No. 153, amended by Acts 1994, No. 28; Acts 2002, No. 11; Acts 2005, No. 363; Acts 2015, No. 133; Acts 2016, 2nd Ex. Sess., Nos. 4 and 5; Acts 2017, Nos. 338 and 385; Acts 2020, 2nd Ex. Sess., Nos. 50, 56, and 59

Effective Date

July 1, 1992

Beneficiaries

Corporations that are manufacturers, distributors, and retailers paying ad valorem taxes on inventory

Estimated F	iscal Effect
FYE 6-24	FYE 6-25
\$109,153,000	\$111,336,000

{ Credits }

31. Ad Valorem Tax on Natural Gas

A refundable tax credit is allowed for the amount of ad valorem taxes paid to political subdivisions of Louisiana on natural gas held, used, or consumed in providing natural gas storage services or operating natural gas storage facilities for returns filed prior to July 1, 2015. For returns filed on or after July 1, 2015, but before July 1, 2016, regardless of the tax year to which it relates, the credit allowed is equal to 100 percent of the ad valorem taxes paid if the amount paid is less than \$10,000. If the ad valorem taxes paid are \$10,000 or more, only 75 percent of the excess credit over tax can be refunded with the remaining 25 percent carried forward for five years.

For returns filed on or after July 1, 2016:

- Groups of affiliated companies are required to be treated as one taxpayer for purposes of the limitations on refundability.
- If the total amount eligible for the credit is less than or equal to \$500,000, 100 percent of any excess credit is refundable, and for total eligible amounts above \$500,000, 75 percent of any excess credit up to a maximum of \$750,000 is refundable.
- For new business entities formed or first registered to do business in Louisiana after April 15, 2016, if the total amount eligible for the credit is less than \$10,000, 100 percent of any excess credit is refundable, and for total eligible amounts \$10,000 or more, 75 percent of any excess credit up to a maximum of \$750,000 is refundable.

For returns filed on or after July 1, 2017, only taxpayers that are included on the same consolidated federal income tax return are required to combine their taxes paid in order to determine the amount of the excess credit that is refundable.

For taxable years ending after December 31, 2020, the carryover period for the non-refundable portion has increased from five (5) years to 10 years.

Taxpayers who make payment of ad valorem taxes after December 31, 2020, and before April 16, 2021, may elect to treat these payments as having been made on December 31, 2020, for purposes of the credit. For the 2020 tax year only, taxpayers, including members included in a consolidated federal tax return that are treated as one taxpayer, who employed a minimum of 100 full-time employees at each location in the state for whom withholding tax was remitted to LDR for at least one month within each of the first three quarters of calendar year 2020 and the total amount eligible for the credit is less than or equal to \$1 million, 100 percent of any excess credit is refundable. Act 59 does not apply to any manufacturer who claimed the property tax exemption under ITEP during the same year the inventory taxes were paid.

31. Ad Valorem Tax on Natural Gas (continued)

Legal Citation

R.S. 47:6006

Origin

Acts 2005, No. 363, amended by Acts 2015 No. 133; Acts 2016, 2nd Ex. Sess., No. 4; Acts 2017, Nos. 338 and 385; Acts 2020, 2nd Ex. Sess., Nos. 50, 56, and 59

Effective Date

August 15, 2005

Beneficiaries

Corporations paying ad valorem taxes on natural gas held, used, or consumed in providing natural gas storage services or operating natural gas storage facilities

Estimated F	iscal Effect
FYE 6-24	FYE 6-25
\$4,468,000	\$4,557,000

{ Credits }

32. Ad Valorem Tax on Offshore Vessels

A refundable credit is allowed for ad valorem taxes paid on vessels that operate principally in Outer Continental Shelf Lands Act Waters. To qualify for the credit, the taxpayer must certify to the assessor that the vessel operated principally in outer continental shelf waters within the calendar year immediately before the tax year of assessment of the vessel and the ad valorem tax must have been paid to the political subdivision without protest. However, for taxable periods beginning on or after January 1, 2018, a taxpayer who pays the ad valorem tax under protest must notify the Department of Revenue within five business days of the date that the lawsuit is filed. The credit is equal to 100 percent of the taxes paid.

Taxpayers who make payment of ad valorem taxes after December 31, 2020, and before April 16, 2021, may elect to treat these payments as having been made on December 31, 2020, for purposes of the credit.

Legal Citation

R.S. 47:6006.1

Origin

Acts 1994, 3rd Ex. Sess., No. 59, amended by Acts 2002, No. 11; Acts 2017, No. 418; Acts 2020, 2nd Ex. Sess., No. 56

Effective Date

July 7, 1994

Beneficiaries

Corporations paying ad valorem taxes on vessels operating in Outer Continental Shelf Lands Act Waters

Estimated F	iscal Effect
FYE 6-24	FYE 6-25
\$12,497,000	\$12,747,000

33. Ad Valorem Tax Paid by Certain Telephone Companies

A refundable credit is allowed for 40 percent of the total ad valorem taxes paid to Louisiana political subdivisions by telephone companies on their public service properties which are assessed by the Louisiana Tax Commission at 25 percent of fair market value pursuant to 47:1854.

Taxpayers who make payment of ad valorem taxes after December 31, 2020, and before April 16, 2021, may elect to treat these payments as having been made on December 31, 2020, for purposes of the credit.

Legal Citation

R.S. 47:6014

Origin

Acts 2000, No. 22; Acts 2002, No. 11; Acts 2005, No. 266; Acts 2007, No. 358; Acts 2015, No. 357; Acts 2020, 2nd Ex. Sess., No. 56

Effective Date

The credit is effective for income and franchise tax years ending on or after December 31, 2001.

Beneficiaries

Telephone companies and the public they serve

Estimated F	iscal Effect
FYE 6-24	FYE 6-25
\$1,470,000	\$1,441,000

{ Credits }

34. Purchases from Prison Industry Enhancement Contractors

For returns filed prior to July 1, 2015, a refundable credit is allowed for the state sales and use taxes paid on purchases of specialty apparel items from a Private Sector Prison Industry Enhancement (PIE) contractor. For returns filed on or after July 1, 2015, regardless of the tax year to which it relates, a credit is allowed for 72 percent of the state sales and use taxes paid on purchases of specialty apparel items from a PIE contractor. PIE contractors use inmate labor to produce items for sale and then pay 30 percent of the salary paid to the inmates back to the state.

If a filing extension was granted prior to July 1, 2015, and the return filed after July 1, 2015, one-third of the reduced portion of the credit may be claimed on the taxpayer's return for each of the taxable years beginning during calendar years 2017, 2018, and 2019.

Legal Citation

R.S. 47:6018

Origin

Acts 2002, No. 32, amended by Acts 2007, No. 466; Acts 2015, No. 125; Acts 2017, No. 400

Effective Date

This credit is effective for income and franchise tax becoming due after December 31, 2002.

Reestablished

Taxable periods beginning on or after January 1, 2007

Beneficiaries

Private Sector Prison Industry Enhancement contractors and individuals who purchase items from them

Estimated Fiscal Effect

\$0; no activity is anticipated.

35. Milk Producers

A refundable credit is allowed for resident taxpayers engaged in the business of producing milk for sale. The credit will be allowed when the USDA Uniform Price in Federal Order Number 7 drops below the announced production price established by the Department of Agriculture and Forestry at any time during the calendar year. Qualified taxpayers are eligible for tax credits based on the production and sale of milk below the announced production price over a calendar year.

The Department of Health must certify to the Department of Revenue, by January 31 of the following year, which milk producers are eligible to receive the credits. Any producer not certified by the Department of Health will not be entitled to the credits. For returns filed prior to July 1, 2015, the credits allowed for each milk producer may not exceed \$30,000 per calendar year, and the total amount of tax credits allowed for all producers may not exceed \$2.5 million per calendar year. For returns filed on or after July 1, 2015, regardless of the tax year to which it relates, the credits allowed for each milk producer may not exceed \$21,600 per calendar year, and the total amount of tax credits allowed for all producers may not exceed \$1.8 million per calendar year.

If a filing extension was granted prior to July 1, 2015, and the return filed after July 1, 2015, one-third of the reduced portion of the credit may be claimed on the taxpayer's return for each of the taxable years beginning during calendar years 2017, 2018, and 2019.

Legal Citation

R.S. 47:6032

Origin

Acts 2007, No. 461, amended by Acts 2015, No. 125; Acts 2017, No. 400

Effective Date

January 1, 2007

Beneficiaries

Resident taxpayers engaged in the business of producing milk for sale

Estimated Fiscal Effect

The Department is unable to estimate the fiscal effect; there were no credits reported in the Fiscal Year 2022-2023.

{ Credits }

36. School Readiness Child Care Provider

The School Readiness Tax Credits are a comprehensive effort to support Quality Start, a voluntary, quality rating system by the Louisiana Department of Education (LDE) for child care centers through tax breaks to families, child care providers, child care teachers and directors, as well as businesses that support child care.

Child care providers participating in Quality Start are allowed a refundable credit based on the average monthly number of children who either participate in the Child Care Assistance Program administered by LDE or who are foster children in the custody of the Department of Children and Family Services and attending facilities operated by a child care provider, multiplied by an amount based upon the quality rating of the facility.

Legal Citation

R.S. 47:6105

Origin

Acts 2007, No. 394

Effective Date

January 1, 2008

Beneficiaries

Child care providers participating in Quality Start, a program that is designed to increase the quality of child care and early learning for all children throughout Louisiana

Estimated F	iscal Effect
FYE 6-24	FYE 6-25
\$1,230,000	\$1,255,000

37. School Readiness Business-Supported Child Care

The School Readiness Tax Credits are a comprehensive effort to support Quality Start, a voluntary, quality rating system by the Department of Education for child care centers through tax breaks to families, child care providers, child care teachers and directors, as well as businesses that support child care.

A refundable credit is allowed for a taxpayer who incurs eligible business-supported child-care expenses. The credit amount depends upon the quality rating of the child care facility to which the expenses are related or the quality rating of the child care facility that the child attends. Eligible business-supported child-care expenses include expenses to construct, renovate, or expand a child care center, purchase equipment for a center, maintain or operate a center, or subsidize child care for their employees.

Legal Citation

R.S. 47:6107(A)(1)

Origin

Acts 2007, No. 394

Effective Date

January 1, 2008

Beneficiaries

Businesses that support child care centers participating in Quality Start, the child care centers and students, and the state through the increase in the quality of child care and early learning

Estimated F	iscal Effect
FYE 6-24	FYE 6-25
\$84,000	\$86,000

{ Credits }

38. School Readiness Fees and Grants to Resource and Referral Agencies

The School Readiness Tax Credits are a comprehensive effort to support Quality Start, a voluntary, quality rating system by the Department of Education for child care centers through tax breaks to families, child care providers, child care teachers and directors, as well as businesses that support child care.

A refundable credit is allowed for a taxpayer whose business pays fees and grants to child care resource and referral agencies. These are private agencies that contract with the Department of Education to provide important information and services to parents and child care providers. The credit is equal to the amount donated but cannot exceed \$5,000 per tax year.

Legal Citation

R.S. 47:6107(A)(2)

Origin

Acts 2007, No. 394

Effective Date

January 1, 2008

Beneficiaries

Businesses that support child care centers participating in Quality Start, the child care centers and students, and the state through the increase in the quality of child care and early learning.

Estimated F	iscal Effect
FYE 6-24	FYE 6-25
\$124,000	\$126,000

Corporation Income Tax Exemptions

{ Introduction }

The Louisiana corporation income tax was authorized by the 1921 state constitution. The first tax was levied in 1934 at the rate of four percent of corporate earnings exceeding \$3,000. In 1977, Louisiana raised the income tax rate from a flat rate of four percent to a five-tier tax rate schedule that ranged from four percent of the first \$25,000 of taxable income to a maximum of eight percent of the taxable income exceeding \$200,000. In 2021, Louisiana reduced the income tax rate to a three-tier tax rate schedule that ranged from three and one half percent of the first \$50,000 of taxable income to a maximum of seven and one half percent of the taxable income exceeding \$150,000. Louisiana allows a deduction in computing taxable income for 100 percent of the federal income taxes paid on income taxable to Louisiana, which reduces the effective corporation income tax through 2021. For tax periods beginning on or after January 1, 2022, the deduction for the federal income taxes paid on income taxable to Louisiana was repealed in order to reduce the actual tax rates.

Like many other states that impose a corporate income tax, Louisiana closely follows the federal system. That is, the state employs the federal definition of income and deductions with certain modifications. Act 16 of the First Extraordinary Session of 1986 enacted R.S. 47:287.2 through 47:287.785 relative to corporation income tax and provided for the conformance of this tax to the federal tax system.

For multi-state corporations, Louisiana net income is generally determined through formula apportionment. Under the formula apportionment method, total net income is generally apportioned to Louisiana based on the average of three factors: property, revenue, and wages.

Domestic corporations and other entities taxed as corporations for federal income tax purposes that organized under the laws of Louisiana, unless specifically exempted, must file an income tax return each year. Foreign corporations and other entities taxed as corporations for federal income tax purposes, organized under the laws of other states, who derive income from Louisiana sources, regardless of whether or not they have net income, must file an income tax return unless specifically exempted.

An income tax return is due by the fifteenth day of the fourth month following the close of an accounting period. For income tax periods beginning on and after January 1, 2016, the income tax return is due by the fifteenth day of the fifth month following the close of an accounting period.

Legal Citations

R.S. 47:287.2 through 47:287.785

Tax Base

Taxable income earned within or derived from sources within Louisiana.

Tax Rate

For tax periods beginning before January 1, 2022, four percent on the first \$25,000; five percent on the next \$25,000; six percent on the next \$50,000; seven percent on the next \$100,000; eight percent on the taxable income above \$200,000. For tax periods beginning on or after January 1, 2022, three and one half percent on the first \$50,000; five and one half percent on the next \$100,000; seven and one half percent on the taxable income above \$150,000.

Types of Tax Exemptions

Corporation income tax exemptions are in the form of exemptions/exclusions, deductions, and credits. An exemption/exclusion generally means that a corporation is statutorily exempt from the imposition of the corporate income tax because of the nature of the corporation's business or a specific item of income that is not taxed. Deductions are generally defined as a reduction in net income to arrive at taxable income. Credits are generally defined as a reduction to the amount of tax due. All exemptions related to corporation income tax are contained in this report.

The federal income tax deduction, although a statutory deduction, is also required by the state constitution. Repeal of this deduction requires a vote of the people. For this reason, this deduction has been separated from the others and appears at the end of this section.

Significant Changes 2023 Regular Legislative Session

Act 404 creates a refundable income tax credit for restaurants that donate oysters shells for a beneficial use. The amount of the credit is one dollar per 50 pounds of oyster shell material donated or \$2,000, whichever is less. To qualify, the oyster shells must be donated to the Oyster Shell Recycling Program of the Coalition to Restore Coastal Louisiana or any other oyster shell recycling program or activity designated as an approved program or activity. Total credits granted by the Department of Revenue cannot exceed \$100,000 per calendar year and will be granted on a first-come, first-serve basis. Applicable to taxable periods beginning on or after January 1, 2024. Effective August 1, 2023.

Act 426 expands the rehabilitation of historic structures tax credit to include historic structures either individually listed or deemed as a contributing element within a National Register Historic District as determined by the National Park Service. The amount of the credit is increased to 25% of the eligible costs and expenses of the rehabilitation incurred on or after January 1, 2023 and before January 1, 2029, regardless of the year the property is placed in service. In addition, the Act provides that the credit for rehabilitation of a historic structure located in a rural area is 35% of the eligible costs and expenses of the rehabilitation incurred on or after January 1, 2023 and before January 1, 2029. For purposes of the Act, a "rural area" is defined as any of the following: (1) a parish with a population of less than 100,000; (2) a municipality with a population of less than 35,000; or (3) an unincorporated area of a parish with a population of 100,000 or more. Finally, the Act extends the sunset date from January 1, 2026 to January 1, 2029. Effective August 1, 2023.

Act 430 repeals the "throwout rule," as provided in R.S. 47:287.95, which requires unassignable sales to be excluded from both the numerator and the denominator for purposes of determining apportionable income. In addition, the Act amends R.S. 47:287.95(L) relative to market-based sourcing of apportionable income to eliminate an overlap of items specified as allocable income in R.S. 47:287.93. Specifically, the Act eliminates the rental, lease, or license of tangible personal property and immoveable property, and the lease or license of intangible property. The Act is applicable to taxable periods beginning on or after January 1, 2024. Effective January 1, 2024.

Act 437 provides an income tax credit for a donation to an eligible maternal wellness center on or after January 1, 2025 and before December 31, 2030. The credit is equal to 50% of the donation, limited to \$5,000. The Act requires the Louisiana Department of Health to establish and maintain a voluntary registry of maternal wellness centers and make the registry available to the public on its website. The Act further requires registered maternal wellness centers to submit an annual report to both the Louisiana Department of Health and the Department of Revenue no later than February first of each year and include a comprehensive status report on the maternal wellness center's services, activities, expenditures, goals, and objectives achieved. Finally, the Act provides for a calendar year cap of \$5,000,000 on the credit. Applicable to taxable periods beginning on or after January 1, 2025. Effective August 1, 2023.

Act 450 adds partnerships, estates, and trusts as entities eligible for the pass-through entity tax exclusion. The Act requires a partnership, estate, or trust whose federal income is adjusted due to S corporation or partnership income or loss which the partnership, estate, or trust excluded, to furnish a statement of such adjustment within 60 days of the adjustment. Act 450 also authorizes termination of the election for subsequent taxable periods when requested no later than November 1st of the current calendar year or 60 days prior to the close of the taxable year for fiscal year filers. If automatically terminated, the entity is prohibited from making the election for the succeeding five taxable periods. Applicable to taxable periods on or after January 1, 2023. Effective August 1, 2023.

Index of Exemptions

{EXI	EMPTIONS/EXCLUSIONS }
1.	Credit Unions
2.	Certain Foreign Corporations.
3.	Electric Cooperatives
4.	State Banking Corporations and Shareholders
5.	Dividends from National Banking Corporations and State Banking Corporations
6.	Interest on State or Local Government Obligations
7.	Certain Exempt Entities
8.	$\label{thm:constraint} \textbf{Governmental Subsidies for Operating Public Transportation Systems} \ . \ . \ . \ . \ . \ . \ . \ . \ . \ $
9.	Subchapter S Corporation
10.	Compensation for Disaster Services
11.	COVID-19 Relief Benefits
{ DEI	DUCTIONS }
12.	Percentage Depletion
13.	Net Louisiana Operating Loss.
14.	I.R.C. Section 280E Expense
15.	I.R.C. Section 280C Expense
16.	$ \begin{array}{cccccccccccccccccccccccccccccccccccc$
17.	Hurricane Recovery Entity Benefits
18.	Employment of Qualified Disabled Individuals
{ PRI	EFERENTIAL TAX RATE }
19.	Pass-Through Entity Tax Election
{ CRI	EDITS }
20.	Insurance Company Premium Tax
21.	Louisiana Work Opportunity
22.	Bone Marrow Donor Expense.
23.	Employment of Certain First-Time Nonviolent Offenders
24.	Donations to Assist Qualified Playgrounds
25.	Contribution of Tangible Property of Sophisticated & Technological Nature to Educational Institutions
26.	Employee and Dependent Health Insurance Coverage
27.	Donations to Public Elementary or Secondary Schools

Index of Exemptions

28.	Debt Issuance Costs
29.	R.S. 47:6017 Donations of Property to Certain Offices and Agencies
30.	R.S. 47:6011 Donations of Materials, Equipment, or Instructors Made to Certain Training Providers
31.	R.S. 47:6012 Employment of the Previously Unemployed
	R.S. 47:6004
32.	Purchase of Qualified Recycling Equipment
33.	Louisiana Basic-Skills Training
34.	Apprenticeship (2007)
35.	New Jobs.
36.	Certain Refunds Issued by Utilities.
37.	Hiring Eligible Re-Entrants
38.	Neighborhood Assistance
39.	Rehabilitation of Historic Structures
40.	Louisiana Community Development Financial Institutions Act
41.	Youth Jobs
42.	Apprenticeship (2022)
43.	Donations to Qualified Foster Care Organizations
44.	Donations to Eligible Maternal Wellness Centers
45.	Low-Income Housing
46.	Donations to School Tuition Organization.
47.	Inventory Tax/Ad Valorem Tax
48.	Ad Valorem Tax on Natural Gas
49.	Ad Valorem Tax on Offshore Vessels
50.	Ad Valorem Tax Paid by Certain Telephone Companies
51.	Purchases from Prison Industry Enhancement Contractors
52.	LA Citizens Property Insurance Corporation Assessment
53.	Solar Energy System
54.	Milk Producers
55.	Conversion of Vehicles to Alternative Fuel
56.	Restaurant Recycling of Oyster Shells

Index of Exemptions

57.	School Readiness Child Care Provider
58.	School Readiness Business-Supported Child Care
59.	School Readiness Fees and Grants to Resource and Referral Agencies
60.	COVID-19 Pandemic ATC License
{ RE	BATE }
61.	Donations to School Tuition Organization.
{EX	EMPTION REQUIRED BY THE STATE CONSTITUTION }
62.	Federal Income Tax Deduction

{ Exemptions/Exclusions }

1. Credit Unions

Credit unions, together with all accumulations therein, are exempt from all taxes except for immovable property owned. The shares of a credit union are not subject to a stock-transfer tax when issued by the corporation or when transferred from one member to another. No fees or taxes, nor any of the stipulations as to capital stock set forth in general statutes for corporations, apply to credit unions. The purpose of this exemption is to minimize the tax burden on these nonprofit organizations.

Legal Citation

R.S. 6:662

Origin

Acts 1924, No. 40

Effective Date

July 1, 1924

Beneficiaries

Individuals who are members of a state or federally chartered credit union.

Estimated Fiscal Effect

The Department is unable to estimate the fiscal effect; there is no reporting requirement for the data.

2. Certain Foreign Corporations

Foreign corporations operating as mutual savings banks, mutual savings funds societies, real estate investment trusts, state banks or trust companies, insurance companies, corporations associated with real estate investment trusts, group insurance and annuity corporations, and nonprofit or nontrading corporations are exempt from state corporation income tax if their Louisiana operations are limited to certain activities related to making, acquiring, or participating in loans. The purpose of this exemption is to make it easier for Louisiana businesses and individuals to borrow money.

Legal Citations

R.S. 12:302(K) and (L)

Origin

Acts 1968, No. 105

Effective Date

1968

Beneficiaries

Certain foreign corporations referred to in the law

Estimated Fiscal Effect

{ Exemptions/Exclusions }

3. Electric Cooperatives

Electric cooperatives are exempt from all excise and income taxes, except for the fee of \$10 for each 100 persons, or fraction thereof, to whom electricity is supplied within the state. The purpose of this exemption is to minimize the tax burden on nonprofit electric cooperatives.

Legal Citation

R.S. 12:425

Origin

Acts 1924, No. 266

Effective Date

July 1, 1940

Beneficiaries

Individuals and companies purchasing electricity from electric cooperatives

Estimated Fiscal Effect

The Department is unable to estimate the fiscal effect; there is no reporting requirement for the data.

4. State Banking Corporations and Shareholders

State banking corporations and their shareholders are taxed in the same manner as National Banking Corporations who are exempt from corporation income tax. The purpose of this exemption is to grant state corporations and their shareholders the same tax exemptions allowed to national banking corporations and their shareholders.

Legal Citations

R.S. 47:8, R.S. 47:121(2)

Origin

Acts 1966, No. 445

Effective Date

July 1, 1966

Related Provision

R.S. 12:302(K) and (L)

Beneficiaries

State chartered banks and their shareholders

Estimated Fiscal Effect

{ Exemptions/Exclusions }

Dividends from National Banking Corporations and State Banking Corporations

Dividends from national banking corporations and state banking corporations are excluded from the gross income of corporations. The federal law in effect at the time the state income tax statutes were enacted prohibited states from taxing dividends of national banking corporations. Although this prohibition was removed, Louisiana did not change its statutes to tax these dividends. The purpose of this exclusion is to comply with federal laws in effect at the time of enactment.

Legal Citation

R.S. 47:287.71(B)(6)

Origin

Acts 1934, No. 21, Acts 1986, 1st Ex. Sess., No. 16, amended by Acts 2015, No. 123; Acts 2016, 1st Ex. Sess., No. 1; Acts 2017, No. 352

Related Provision

R.S. 47:287.738(F)

Beneficiaries

Individual and corporate shareholders of national banking corporations

Estimated Fiscal Effect

The Department is unable to estimate the fiscal effect; there is no reporting requirement for the data.

6. Interest on State or Local Government Obligations

Interest received on obligations issued by the state or its political or municipal subdivisions is excluded from gross income. The purpose of this exclusion is to encourage investment in Louisiana obligations.

Legal Citations

R.S. 47:48, R.S. 47:287.71(B)(4)

Origin

Acts 1934, No. 21, Acts 1986, 1st Ex. Sess., No. 16

Effective Date

1934

Related Provision

R.S. 47:287.738(F)

Beneficiaries

State and local governments and the individuals and entities that invest in their obligations

Estimated Fiscal Effect

{ Exemptions/Exclusions }

7. Certain Exempt Entities

Organizations described in Internal Revenue Code sections 401(a) or 501 are exempt from corporation income tax to the extent that those organizations are exempt from income taxation under federal law. Also, the Louisiana corporation income statute exempts certain other entities. The purpose of this exemption is to provide financial assistance to these nonprofit organizations. The following is a list of exempt entities:

- A. Labor, agricultural, and horticultural organizations that are educational or instructive in character, and are designed to encourage the development of agricultural and horticultural products. The income from these organizations must be used exclusively to meet the necessary expenses of upkeep and operation
- B. Mutual savings banks, national banking corporations, and banking corporations organized under the laws of the state of Louisiana, who pay a tax for their shareholders, or whose shareholders pay a tax on their shares of stock under other laws of this state, and building and loan associations
- C. Fraternal beneficiary societies, orders, or associations operating under the lodge system, or for the exclusive benefit of the members of a fraternity itself operating under the lodge system, and providing for the payment of life, sick, accident, or other benefits to members of the society, order, or association or their dependents
- D. Nonprofit cemetery companies owned and operated exclusively for the benefit of their members
- E. Any corporation, community chest, or fund, organized and operated exclusively for religious, charitable, scientific, literary or educational purposes, or for the prevention of cruelty to children or animals
- F. Business leagues, chambers of commerce, real estate boards, or boards of trade not organized for profit, and no part of the net earnings benefits any private shareholder or individual
- G. Nonprofit civic leagues or organizations operated exclusively for charitable, educational, or recreational purposes
- H. Clubs organized and operated exclusively for pleasure, recreation, or other nonprofit purposes
- I. Benevolent life insurance associations of a purely local character, mutual ditch or irrigation companies, mutual or cooperative telephone companies, or like organizations, but only if 85 percent or more of the income consists of amounts collected from members for the sole purpose of meeting losses and expenses

7. Certain Exempt Entities (continued)

- J. Farmers' or other mutual hail, cyclone, casualty, or fire insurance companies or associations (including interinsurers and reciprocal underwriters), but only if the income of which is used or held for the purpose of paying losses or expenses
- K. Certain farmers, fruit growers, or like associations organized and operated on a cooperative basis for the purpose of marketing products or purchasing supplies and equipment
- L. Corporations organized by exempt farmers' cooperatives to finance crop operations of members
- M. Corporations organized for the exclusive purpose of holding title to property, collecting income therefrom, and turning over the entire amount thereof, less expenses, to organizations that are organized and operated exclusively for religious, charitable, scientific, literary, and educational purposes. No part of the net earnings can benefit any private stockholder
- N. Voluntary employees' beneficiary associations providing for the payment of life, sick, accident, or other benefits to the members of the association or their dependents
- O. Teachers' retirement fund associations of a purely local character, if no part of their net earnings (other than through payment of retirement benefits) benefits a private shareholder or individual and if the income consists solely of amounts received from public taxation, amounts received from assessments upon the teaching salaries of members, and income in respect of investments

Legal Citations

R.S. 47:121(1)-(15), R.S. 47:287.501, R.S. 47:287.521(A)

Origin

Acts 1934, Nos. 21 and 28, amended by Acts 1964, No. 461; Acts 1981, No. 121; Acts 1986, 1st Ex. Sess., No. 16

Effective Date

1934

Beneficiaries

Members and shareholders of these exempt corporations

Estimated Fiscal Effect

{ Exemptions/Exclusions }

8. Governmental Subsidies for Operating Public Transportation Systems

Funds received by a corporation from a governmental entity to subsidize the operation and maintenance of a public transportation system are excluded from gross income. The purpose of this exclusion is to provide financial assistance to public transportation systems.

For returns filed on or after July 1, 2015, but before June 30, 2018, regardless of the tax year to which it relates, and returns for tax periods beginning during the calendar years of 2015, 2016, and 2017, regardless of date filed, the exemption is limited to 72 percent of the funds received.

If an extension was granted prior to July 1, 2015, and the return was filed by the extended due date, the exemption is reduced; but one-third of the reduced portion of the exemption may be claimed on the taxpayer's return for each of the taxable years beginning during calendar years 2017, 2018, and 2019.

Legal Citations

R.S. 47:51, R.S. 47:287.71(B)(2)

Origin

Acts 1979, No. 300, Acts 1986, 1st Ex. Sess., No. 16, amended by Acts 2015, No. 123; Acts 2018, 2nd Ex. Sess., No. 4

Effective Date

Taxable periods beginning on or after January 1, 1979

Beneficiaries

Certain public-service corporations

Estimated Fiscal Effect

\$0; this exclusion has been inactive. No future activity is anticipated.

9. Subchapter S Corporation

Corporations classified as S corporations under Subchapter S of the Internal Revenue Code are required to file Louisiana corporation income tax returns. To arrive at taxable income Subchapter S corporations may exclude a percentage of their Louisiana net income. The excludable percentage is determined by dividing the number of issued and outstanding shares of capital stock of the Subchapter S corporation owned by Louisiana "resident individuals" on the last day of the corporation's tax year by the total number of issued and outstanding shares of capital stock of the corporation on the last day of the corporation's tax year. No share will be excluded unless its owner has filed a Louisiana individual income tax return that includes the owner's share of the Subchapter S corporation's income. The purpose of this exclusion is to limit income taxation on Subchapter S corporation income to either the corporate or shareholder level. The revenue loss associated with this exclusion is the gross revenue loss calculated using corporate income tax return data and is not offset by the amount of income tax paid on the Subchapter S corporation income included on individual income tax returns.

Legal Citation

R.S. 47:287.732

Origin

Acts 1986, 1st Ex. Sess., No. 16, amended by Acts 1989, No. 622; Acts 2002, No. 17

Effective Date

Taxable periods beginning on or after January 1, 1991

Beneficiaries

Subchapter S corporation shareholders

Estimated Fiscal Effect		
FYE 6-24	FYE 6-25	
\$637,218,000	\$649,962,000	

{ Exemptions/Exclusions }

10. Compensation for Disaster Services

A nonresident business entity whose services are requested by a registered business in the state or by a state or local government that performs disaster or emergency-related work within the state during a declared or emergency period shall exclude all income received for disaster or emergency-related work conducted in the state during the disaster period.

Legal Citations

R.S. 47:53.5, R.S. 47:287.71(B)(8)

Origin

Acts 2017, No. 358

Effective Date

Taxable periods beginning on or after January 1, 2018

Beneficiaries

Nonresident businesses that perform disaster or emergency-related work within the state during a disaster period

Estimated Fiscal Effect

The Department has no data on this deduction and is unable to determine its estimated fiscal effect.

11. COVID-19 Relief Benefits

An exemption is allowed for all state and federal COV-ID-19 relief benefits received by a taxpayer. "COVID-19 relief benefits" means any gratuitous grant, loan, rebate, tax credit, advance refund, or other qualified disaster relief benefit directly or indirectly provided to a taxpayer by the state or federal government, including, but not limited to, benefits provided pursuant to the Coronavirus Aid, Relief, and Economic Security Act, the Taxpayer Certainty and Disaster Relief Act, the COVID-Related Tax Relief Act, the Consolidated Appropriations Act of 2021, the State Coronavirus Relief Program, the Coronavirus Local Recovery Allocation Program, the Louisiana Main Street Recovery Program, the Critical Infrastructure Worker's Hazard Pay Rebate, and pursuant to any other existing or subsequent state or federal COVID-19 relief legislation. A COVID-19 relief benefit does not include any unemployment compensation benefits provided to a taxpayer.

Legal Citations

R.S. 47:293(9)(a), (10), 297.16

Origin

Acts 2021, No. 54

Effective Date

June 4, 2021

Beneficiaries

Taxpayers in receipt of COVID-19 relief benefits

Administration

The purpose of this exemption is achieved in a fiscally effective manner.

Estimated Fiscal Effect

The Department has no data on this deduction and is unable to determine its estimated fiscal effect.

{ Deductions }

12. Percentage Depletion

Louisiana allows a depletion deduction for oil and gas wells that is the greater amount of cost depletion determined under federal law or percentage depletion determined under Louisiana law (Louisiana depletion). For returns filed before July 1, 2015, Louisiana depletion was 22 percent of each property's gross income less 100 percent of rents or royalties paid in relation to the property, limited to 50 percent of the net income of the property. For returns filed on or after July 1, 2015, but before June 30, 2018, regardless of the tax year to which it relates, and returns for tax periods beginning during the calendar years of 2015, 2016, and 2017, regardless of date filed, Louisiana depletion is 15.8 percent of each property's gross income less 72 percent of any rents or royalties paid in relation to the property, limited to 36 percent of the net income of the property. The purpose of this deduction is to promote oil and gas exploration and production.

If an extension was granted prior to July 1, 2015, and the return was filed by the extended due date, the exemption is reduced; but one-third of the reduced portion of the exemption may be claimed on the taxpayer's return for each of the taxable years beginning during calendar years 2017, 2018, and 2019.

Legal Citations

R.S. 47:158(C), R.S. 47:287.745

Origin

Acts 1934, No. 21, Acts 1986, 1st Ex. Sess., No. 16, amended by Acts 2015, No. 123; Acts 2018, 2nd Ex. Sess., No. 4

Effective Date

1934

Beneficiaries

Corporations with percentage depletion on oil and gas properties that is greater than their cost depletion

Estimated Fiscal Effect

The Department has no data on this deduction and is unable to determine its estimated fiscal effect.

13. Net Louisiana Operating Loss

The purpose of this deduction is to allow corporations to offset losses made in one tax year with income earned in another. Corporations are allowed to carry a net operating loss deduction forward for 20 years for returns filed on or after July 1, 2015, regardless of the tax year to which it relates. For losses related to a loss year beginning on or after January 1, 2001, the loss can be carried forward until the loss is fully utilized for returns filed on or after January 1, 2022. For returns filed prior to July 1, 2015, corporations were allowed to carry a net operating loss deduction back for three years and forward for 15 years.

Originally, the net operating loss deduction must be applied in order of the year of loss, beginning with the earliest taxable year first. Beginning with the 2017 tax year, the most recent taxable year is to be applied first. Beginning with the 2020 tax year, net operating loss deductions must again be applied beginning with the earliest taxable year first.

For returns filed prior to July 1, 2015, the deduction was not limited. For returns filed on or after July 1, 2015, regardless of the tax year to which it relates, the deduction is equal to 72% of the available net operating loss, limited to 72 percent of net income.

If an extension was granted prior to July 1, 2015, and the return was filed by the extended due date, the deduction is reduced; but one-third of the reduced portion of the deduction may be claimed on the taxpayer's return for each of the taxable years beginning during calendar years 2017, 2018, and 2019.

Legal Citations

R.S. 47:246, R.S. 47:287.86

Origin

Acts 1979, No. 586, amended by Acts 1986, 1st Ex. Sess., No. 16; Acts 2015, Nos. 103 and 123; Acts 2016 1st Ex. Sess., Nos. 6 and 24; Acts 2016, 2nd Ex. Sess., No. 2; Acts 2018, 2nd Ex. Sess., No. 4; Acts 2019, No. 304: Acts 2021, No. 459

Effective Date

Taxable periods beginning after December 31, 1978

Beneficiaries

Corporations that have losses for one year that can be offset against income earned during other years

Estimated Fiscal Effect	
FYE 6-24	FYE 6-25
\$192,313,000	\$196,159,000

{ Deductions }

14. I.R.C. Section 280E Expense

A deduction is allowed for any expenses that are disallowed under I.R.C. Section 280E. For federal purposes, taxpayers cannot claim expenses related to carrying on a trade or business if the trade or business involves trafficking controlled substances prohibited by federal law. This deduction allows the taxpayer to reduce their federal taxable income by the amount of the deduction that was disallowed for federal income tax purposes that is related to the production or dispensing of therapeutic marijuana. This deduction is only allowed for taxpayers who are licensees of this state pursuant to Part X-E, Chapter 4 of Title 40 of the Louisiana Revised Statutes.

Legal Citation

R.S. 47:287.73(C)(1)

Origin

Acts 2019, No. 331

Effective Date

July 1, 2019

Beneficiaries

Corporations who are licensed through the state of Louisiana to produce or dispense therapeutic marijuana

Estimated Fiscal Effect

The Department has no data on this deduction and is unable to determine its estimated fiscal effect.

15. I.R.C. Section 280C Expense

A deduction is allowed for any expenses that are disallowed under I.R.C. Section 280C. For federal purposes, taxpayers cannot claim certain tax credits and deduct certain expenses associated with those credits. I.R.C. Section 280C requires a taxpayer who elects to claim certain credits that are based on an expense to reduce the federal deduction for the expense by the dollar amount of the credit claimed. This deduction allows the taxpayer to reduce their federal taxable income by the amount of the deduction that was disallowed for federal income tax purposes.

For returns filed on or after July 1, 2015, but before June 30, 2018, regardless of the tax year to which it relates, and returns for tax periods beginning during the calendar years of 2015, 2016, and 2017, regardless of date filed, the deduction is limited to 72 percent of the expenses disallowed under I.R.C. Section 280C.

If an extension was granted prior to July 1, 2015, and the return was filed by the extended due date, the exemption is reduced; but one-third of the reduced portion of the exemption may be claimed on the taxpayer's return for each of the taxable years beginning during calendar years 2017, 2018, and 2019.

Legal Citation

R.S. 47:287.73(C)(4)

Origin

Acts 1986, 1st Ex. Sess., No. 16, amended by Acts 2015, No. 123; Acts 2018, 2nd Ex. Sess., No. 4

Effective Date

December 24, 1986

Beneficiaries

Corporations claiming certain credits on their federal returns

Estimated Fiscal Effect

The Department has no data on this deduction and is unable to determine its estimated fiscal effect.

{ Deductions }

16. Interest Income and Dividend Income

A deduction is allowed from gross income of an amount equal to interest and dividend income that is included on the federal income tax return.

For returns filed on or after July 1, 2015, but before June 30, 2018, regardless of the tax year to which it relates, and returns for tax periods beginning during the calendar years of 2015, 2016, and 2017, regardless of date filed, the deduction is limited to 72 percent of the dividends that would otherwise be included in gross income.

If an extension was granted prior to July 1, 2015, and the return was filed by the extended due date, the exemption is reduced; but one-third of the reduced portion of the exemption may be claimed on the taxpayer's return for each of the taxable years beginning during calendar years 2017, 2018, and 2019.

Legal Citation

R.S. 47:287.738(F)

Origin

Acts 2005, No. 401, amended by Acts 2015, No. 123; Acts 2018, 2nd Ex. Sess., No. 4

Effective Date

Taxable periods beginning after December 31, 2005

Beneficiaries

Taxpayers who have received interest income or dividend income that was included on their federal income tax return

Estimated Fiscal Effect

The Department has no data on this deduction and is unable to determine its estimated fiscal effect.

17. Hurricane Recovery Entity Benefits

Corporations who received funds from a hurricane recovery entity and were required to include those funds on the federal income tax return are allowed a deduction for such funds. The deduction is for hurricane recovery benefits provided by the Road Home Corporation, the Louisiana Recovery Authority, the Louisiana Family Recovery Corps, the Disaster Recovery Unit, and Restore Louisiana for recovery from the Great Flood of 2016.

For returns filed on or after July 1, 2015, but before June 30, 2018, regardless of the tax year to which it relates, and returns for tax periods beginning during the calendar years of 2015, 2016, and 2017, regardless of date filed, the deduction is limited to 72 percent of the funds from a hurricane recovery entity if such benefit was included in federal net income.

If an extension was granted prior to July 1, 2015, and the return was filed by the extended due date, the exemption is reduced; but one-third of the reduced portion of the exemption may be claimed on the taxpayer's return for each of the taxable years beginning during calendar years 2017, 2018, and 2019.

Legal Citation

R.S. 47:287.738(G)

Origin

Acts 2007, No. 247, amended by Acts 2011, No. 401; Acts 2015, No. 123; Acts 2018, 2nd Ex. Sess., No. 4

Effective Date

July 6, 2007, but is retroactive

Beneficiaries

Taxpayers who have received hurricane recovery benefits that were included on their federal income tax return

Estimated Fiscal Effect

The Department has no data on this deduction and is unable to determine its estimated fiscal effect.

{ Deductions }

18. Employment of Qualified Disabled Individuals

A deduction is allowed from income taxes imposed for each taxpayer who provides continuous employment to a qualified disabled individual within Louisiana. A taxpayer shall be eligible to claim the deduction provided for in this Section after employing a qualified individual with a disability for four continuous months for no less than an average of twenty hours a week at a rate comparable to and in the same setting as other employees of the taxpayer performing the same or similar task.

Legal Citation

R.S. 47:297.13

Origin

Acts 2015, No. 117

Effective Date

June 19, 2015

Beneficiaries

Taxpayers who employ qualified disabled individuals within Louisiana

Estimated Fiscal Effect

The Department has no data on this deduction and is unable to determine its estimated fiscal effect.

{ Preferential Tax Rate }

19. Pass-Through Entity Tax Election

An election is allowed for S corporations and other flow through entities to file and pay Louisiana income tax on Louisiana sourced income as if they were C corporations. The electing entities will pay income tax at the married filing jointly individual income tax rates. The election also allows for taxable periods beginning prior to January 1, 2022, the S corporations and pass through entities to claim a federal income tax deduction equal to the income tax that the pass through entity would have paid on its Louisiana income if it had been taxed as a C corporation for federal income tax purposes. All corporation income tax provisions will apply to any entity making the election.

Legal Citation

R.S. 47:287.732.2

Origin

Acts 2019, No. 442; amended by Acts 2023, No. 450

Effective Date

Tax years beginning on or after January 1, 2019

Related Provision

R.S. 47:297.14

Beneficiaries

Entities who make the election and their shareholders, members and partners

Estimated Fiscal Effect		
FYE 6-24	FYE 6-25	
\$29,760,000	\$30,355,000	

{ Credits }

20. Insurance Company Premium Tax

A non-refundable credit is allowed for any premium taxes paid to the Insurance Commissioner of the state of Louisiana. The purpose of this credit is to allow an offset for the premium taxes paid. An offset provided under R.S. 22:832 and R.S. 22:2058 against the premium tax liability has reduced the impact of the premium tax credit. For returns filed on or after July 1, 2015, regardless of the tax year to which it relates, the credit allowed is for 72 percent of the premium taxes paid. Acts 2017, No. 403 repealed this reduction effective June 26, 2017.

If a filing extension was granted prior to July 1, 2015, and the return filed after July 1, 2015, one-third of the reduced portion of the credit may be claimed on the taxpayer's return for each of the taxable years beginning during calendar years 2017, 2018, and 2019.

Legal Citation

R.S. 47:227

Origin

Acts 1934, Nos. 21 and 61, amended by Acts 2015, No. 125; Acts 2017, Nos. 400 and 403

Effective Date

1934

Beneficiaries

Insurance companies that pay premium taxes

Estimated Fiscal Effect	
FYE 6-24	FYE 6-25
\$54,799,000	\$55,895,000

The estimated revenue loss for FYE 6-24 and 6-25 does not reflect tax reform as provided by Acts 2021, No. 396.

21. Louisiana Work Opportunity

A non-refundable credit is allowed for a business that hires an eligible re-entrant. "Eligible re-entrant" means an inmate or former inmate who is eligible to participate and is actively participating in a work release program provided for in R.S. 15:711, 1111, 1199.9, or 1199.10 and meets all of the criteria provided for in R.S. 15:1199.7. The credit is equal to 5% of the total wages paid to an eligible re-entrant in an eligible job for twelve consecutive months following release of the eligible re-entrant from imprisonment. The credit is limited to \$2,500 per eligible re-entrant and is earned upon certification from the Department of Public Safety and Corrections or the applicable sheriff. Only one credit may be earned per eligible re-entrant and the credit may be carried forward for a period not to exceed five years.

Legal Citation

R.S. 47:287.750

Origin

Acts 2021, No. 453

Effective Date

June 23, 2021

Sunset Date

December 31, 2027

Beneficiaries

Businesses employing one or more eligible re-entrants

Administration

The purpose of this exemption is achieved in a fiscally effective manner.

Estimated Fiscal Effect	
FYE 6-24	FYE 6-25
\$67,000	\$68,000

{ Credits }

22. Bone Marrow Donor Expense

A non-refundable credit is allowed for 25 percent of certain expenses paid or incurred during the tax year by an employer to provide a program for employees who are potentially or who actually become bone marrow donors for returns filed prior to July 1, 2015. For returns filed on or after July 1, 2015, regardless of the tax year to which it relates, the credit is allowed for 18 percent of qualified expenses. The purpose of this credit is to encourage bone marrow donation.

If a filing extension was granted prior to July 1, 2015, and the return filed after July 1, 2015, one-third of the reduced portion of the credit may be claimed on the taxpayer's return for each of the taxable years beginning during calendar years 2017, 2018, and 2019.

Legal Citation

R.S. 47:287.758

Origin

Acts 1992, No. 206, amended by Acts 2015, No. 125; Acts 2017, No. 400

Effective Date

August 21, 1992

Provision for Other Taxes

R.S. 47: 297(I)

Beneficiaries

Individuals who donate bone-marrow and individuals who need bone-marrow transplants

Estimated Fiscal Effect

\$0; no activity is anticipated.

23. Employment of Certain First-Time Nonviolent Offenders

For returns filed prior to July 1, 2015, a non-refundable credit of \$200 per employee per year for a maximum of two years is allowed for employing certain first time non-violent offenders. For returns filed on or after July 1, 2015, regardless of the tax year to which it relates, the credit is for \$140 per employee. The offender must have successfully completed a court-ordered program and have worked 180 full-time days. The purpose of this credit is to encourage employment of first-time nonviolent offenders.

If a filing extension was granted prior to July 1, 2015, and the return filed after July 1, 2015, one-third of the reduced portion of the credit may be claimed on the taxpayer's return for each of the taxable years beginning during calendar years 2017, 2018, and 2019.

Legal Citation

R.S. 47:287.752

Origin

Acts 1994, 3rd Ex. Sess., No. 104, amended by Acts 1997, No. 658; Acts 2001, No. 1032; Acts 2005, No. 285; Acts 2015, No. 125; Acts 2016, 1st Ex. Sess., No. 29; Acts 2017, No. 400

Effective Date

Taxable periods beginning on or after January 1, 1994

Sunset Date

December 31, 2019

Provisions for Other Taxes

R.S. 47:297(O)

Beneficiaries

First-time nonviolent offenders who are employed by businesses that receive the credit and the companies and individuals who employ them

Estimated Fiscal Effect

This credit sunsetted December 31, 2019.

{ Credits }

24. Donations to Assist Qualified Playgrounds

A non-refundable tax credit is allowed for donations to assist qualified playgrounds in certain economically depressed areas. The donation may be in the form of cash, equipment, goods, or services. The purpose of this credit is to encourage donations to qualifying playgrounds.

For returns filed prior to July 1, 2015, the credit is equal to the lesser of \$1,000 or one-half the value of the donation. For returns filed on or after July 1, 2015, regardless of the tax year to which it relates, the credit is equal to the lesser of \$720 or 36 percent of the value of the donation.

If a filing extension was granted prior to July 1, 2015, and the return filed after July 1, 2015, one-third of the reduced portion of the credit may be claimed on the taxpayer's return for each of the taxable years beginning during calendar years 2017, 2018, and 2019.

Legal Citation

R.S. 47:6008

Origin

Acts 1992, No. 898 amended by Acts 1997, No. 658; Acts 2002, No. 11; Acts 2015, No. 125; Acts 2016, 1st Ex. Sess., No. 29; Acts 2017, No. 400

Effective Date

Tax periods beginning after December 31, 1992

Beneficiaries

Economically depressed areas benefit from this credit, which should help to improve the quality of life of the residents.

Estimated Fiscal Effect

\$0; this credit has been inactive. No future activity is anticipated.

25. Contribution of Tangible Property of Sophisticated & Technological Nature to Educational Institutions

A non-refundable credit is allowed for contributions of tangible property of a sophisticated and technological nature to educational institutions. For returns filed prior to July 1, 2015, the credit allowed is 40 percent of the property's value, or, in the case of sales below cost, 40 percent of the difference between the price received and the property's value, subject to the limitations prescribed in the statute. For returns filed on or after July 1, 2015, regardless of the tax year to which it relates, the credit allowed is for 29 percent, subject to the limitations prescribed in the statute. The purpose of this credit is to allow a tax credit to corporations, persons, estates, and trusts that donate, sell below cost, or contribute properties of a sophisticated and technological nature to educational institutions in the state of Louisiana.

If a filing extension was granted prior to July 1, 2015, and the return filed after July 1, 2015, one-third of the reduced portion of the credit may be claimed on the taxpayer's return for each of the taxable years beginning during calendar years 2017, 2018, and 2019.

Legal Citations

R.S. 47:37, R.S. 47:287.755

Origin

Acts 1983, No. 667; and Acts 1986, 1st Ex. Sess., No. 16; amended by Acts 1997, No. 658, Acts 2015, No. 125; Acts 2017 Nos. 400 and 403

Effective Date

January 1, 1984

Sunset Date

December 31, 2019

Beneficiaries

Educational institutions, students, teachers, and the state as a whole

Estimated Fiscal Effect

The Department is unable to estimate the fiscal effect; the credit sunsetted December 31, 2019.

{ Credits }

26. Employee and Dependent Health Insurance Coverage

A non-refundable tax credit is allowed for providing employee and dependent health insurance coverage when any contractor or subcontractor with a contract for the construction of a public work offers health insurance coverage and pays at least 75 percent of the total premium for the health insurance coverage for each full-time employee who elects to participate and pays at least 50 percent of total premium for each dependent of the full-time employee who elects to participate. For returns filed prior to July 1, 2015, contractors who participate are eligible for a five percent income tax credit on 40 percent of the amount of the contract received in a tax year, not to exceed \$3 million per year. For returns received on or after July 1, 2015, regardless of the tax year to which it relates, contractors who participate are eligible for a three percent income tax credit on 40 percent of the amount of the contract received in a tax year, not to exceed \$2.6 million per year. The credit is allowed against the income tax for the period in which the credit is earned.

If a filing extension was granted prior to July 1, 2015, and the return filed after July 1, 2015, one-third of the reduced portion of the credit may be claimed on the taxpayer's return for each of the taxable years beginning during calendar years 2017, 2018, and 2019.

Legal Citation

R.S. 47:287.759

Origin

Acts 2005, No. 504, amended by Acts 2015, No. 125; Acts 2017, No. 400

Effective Date

For tax years beginning on and after January 1, 2005

Sunset Date

Taxable periods beginning after December 31, 2007

However, unused credits may still be claimed.

Beneficiaries

Qualified contractors or subcontractors offering health insurance coverage

Estimated Fiscal Effect

This credit sunsetted December 31, 2007; however, any unused credits may still be used.

27. Donations to Public Elementary or Secondary Schools

A non-refundable credit is allowed for qualified donations made to public elementary or secondary schools. For returns filed prior to July 1, 2015, the credit allowed is for 40 percent of the appraised value of the donation. For returns filed on or after July 1, 2015, regardless of the tax year to which it relates, the credit allowed is for 29 percent of the appraised value of the donation. For tax years beginning on or after January 1, 2017, the credit allowed is for 28 percent of the appraised value of the donation.

If a filing extension was granted prior to July 1, 2015, and the return filed after July 1, 2015, one third of the reduced portion of the credit may be claimed on the taxpayer's return for each of the taxable years beginning during calendar years 2017, 2018, and 2019.

Legal Citation

R.S. 47:6013

Origin

Acts 1998, No. 51, amended by Acts 2015, No. 125; Acts 2017, No. 400 and 403

Effective Date

July 1, 1998

Beneficiaries

Corporations that make such donations and public schools in the state

Estimated Fiscal Effect

\$0; this credit has been inactive. No future activity is anticipated.

{ Credits }

28. Debt Issuance Costs

An economic development corporation is allowed a non-refundable credit equal to the filing fee paid to the Louisiana Bond Commission for the preparation and issuance of bonds for returns filed prior to July 1, 2015. For returns filed on or after July 1, 2015, regardless of the tax year to which it relates, the credit is equal to 72 percent of the filing fee paid. The credit is taken in the taxable period in which the expenses were incurred.

If a filing extension was granted prior to July 1, 2015, and the return filed after July 1, 2015, one-third of the reduced portion of the credit may be claimed on the taxpayer's return for each of the taxable years beginning during calendar years 2017, 2018, and 2019.

Legal Citation

R.S. 47:6017

Origin

Acts 2002, No. 78, amended by Acts 2015, No. 125; Acts 2016, 1st Ex. Sess., No. 29; Acts 2017, No. 400

Effective Date

June 25, 2002

Beneficiaries

Economic development corporations

Estimated Fiscal Effect

\$0; this credit has been inactive. No future activity is anticipated.

29. Donations of Property to Certain Offices and Agencies

A non-refundable credit is allowed for 50 percent of the value of historical property donated to the Old State Capitol, the State Capitol Complex, and the State Archives. The amount of the credit in any year is limited to 25 percent of the donor's tax liability. The maximum amount of credit that may be granted in the aggregate in any single year is \$70,000. The purpose of this credit is to encourage donations of property with historical value to certain state agencies. This serves to preserve such property for future generations.

Legal Citation

R.S. 47:6011

Origin

Acts 1996, No. 10, amended by Acts 1998, No. 16

Effective Date

August 1, 1996

Sunset Date

June 30, 2000

However, unused credits may be carried forward until the full credit has been used.

Beneficiaries

Corporations that make donations

Estimated Fiscal Effect

This credit sunsetted as of June 30, 2000; however, any unused credits may still be used. No activity is anticipated.

{ Credits }

Donations of Materials, Equipment, or Instructors Made to Certain Training Providers

A non-refundable credit is allowed for donations of materials, equipment, or instructors made to training providers, vocational/technical schools, apprenticeship programs registered with the Louisiana Workforce Commission, or community colleges within the state. For returns filed prior to July 1, 2015, the credit is for one-half the value of the materials, equipment, or services donated. For returns filed on or after July 1, 2015, regardless of the tax year to which it relates, the credit is for 36 percent of the value. The tax credit, when combined with other tax credits, cannot exceed 20 percent of the employer's tax liability for any taxable year.

If a filing extension was granted prior to July 1, 2015, and the return filed after July 1, 2015, one-third of the reduced portion of the credit may be claimed on the taxpayer's return for each of the taxable years beginning during calendar years 2017, 2018, and 2019.

Legal Citation

R.S. 47:6012

Origin

Acts 1998, No. 30, amended by Acts 2002, No. 11; Acts 2015, No. 125; Acts 2016, 1st Ex. Sess., No. 29; Acts 2017, No. 400

Effective Date

June 24, 1998

Sunset Date

December 31, 2000

Reestablished

August 15, 2002, for taxable periods beginning after December 31, 2002

Beneficiaries

Corporations who take the tax credit and the citizens of the state that benefit from better equipped training facilities

Estimated Fiscal Effect

\$0; no activity is anticipated.

31. Employment of the Previously Unemployed

A non-refundable credit is allowed for employment of each previously unemployed person in a qualified newly created full-time job and is allowed during the taxable period that the employee has completed one year of full-time service with the employer. The credit is in lieu of other job tax credits provided for in the law. The purpose of this credit is to encourage creation of new jobs, which will provide job opportunities for the previously unemployed. For returns filed prior to July 1, 2015, the credit is \$750 for each qualified new job and employee. For returns filed on or after July 1, 2015, regardless of the tax year to which it relates, the credit is \$540 for each qualified new job and employee.

If a filing extension was granted prior to July 1, 2015, and the return filed after July 1, 2015, one-third of the reduced portion of the credit may be claimed on the taxpayer's return for each of the taxable years beginning during calendar years 2017, 2018, and 2019.

Legal Citation

R.S. 47:6004

Origin

Acts 1989, No. 636, amended by Acts 2015, No. 125; Acts 2016, 1st Ex. Sess., No. 29; Acts 2017, No. 400

Effective Date

Taxable periods beginning on or after July 1, 1990

Repealed

Acts 2019, No. 202 for income tax periods beginning on or after January 1, 2019. However, taxpayers have five years to utilize the credit.

Beneficiaries

Corporations who hire previously unemployed Louisiana citizens as well as Louisiana citizens who benefit from new employment, production, and income opportunities

Estimated Fiscal Effect

This credit is repealed as of December 31, 2018; however, any unused credits may still be used. No activity is anticipated.

{ Credits }

32. Purchase of Qualified Recycling Equipment

A non-refundable credit is allowed for the purchase of new recycling manufacturing or process equipment and/or qualified service contracts. If the equipment is sold before the total credit is claimed, the credit otherwise allowable may be claimed in the tax year of the sale, and any unused credit is canceled for future periods.

The amount of the credit is computed at 20 percent of the cost of the equipment, less other tax credits received for the purchase of the equipment, but may not exceed 50 percent of the tax liability before the credit for returns filed prior to July 1, 2015. Total credits certified by the secretary of the Department of Environment Quality in any calendar year shall not exceed five million dollars. For returns filed on or after July 1, 2015, regardless of the tax year to which it relates, the credit is allowed for 14.4 percent of the qualifying purchase or contract. For tax years beginning on or after January 1, 2017, the credit is allowed is for 14 percent. The total credits certified in any calendar year shall not exceed \$3.6 million.

If a filing extension was granted prior to July 1, 2015, and the return filed after July 1, 2015, one-third of the reduced portion of the credit may be claimed on the taxpayer's return for each of the taxable years beginning during calendar years 2017, 2018, and 2019.

Legal Citation

R.S. 47:6005

Origin

Acts 1991, Nos. 359 and 1052, amended by Acts 2005, No. 319; Acts 2015, No. 125; Acts 2016 1st Ex. Sess., No. 29; Acts 2017, No. 400

Effective Date

Reestablished June 30, 2005

Beneficiaries

Corporations who invest in qualifying equipment in the state as well as Louisiana citizens who benefit from an improved environment

Estimated Fiscal Effect

\$0; no activity is anticipated.

33. Louisiana Basic-Skills Training

For returns filed prior to July 1, 2015, corporations are allowed a non-refundable credit of \$250 per qualified employee who participates in a basic-skills training program at an accredited school. The credit cannot exceed \$30,000 for any single business in a particular year. For returns filed on or after July 1, 2015, regardless of the tax year to which it relates, the credit is allowed for \$180 per qualified employee and is limited to \$21,600 for any single business or industry enterprise in a particular tax year. Basic-skills training means any employer-paid training for qualified employees that enhances the employees' reading, writing, or mathematical skills to at least a twelfth grade level. The purpose of this credit is to encourage corporations to provide basic skills training, which will result in a more educated workforce.

If a filing extension was granted prior to July 1, 2015, and the return filed after July 1, 2015, one-third of the reduced portion of the credit may be claimed on the taxpayer's return for each of the taxable years beginning during calendar years 2017, 2018, and 2019.

Legal Citation

R.S. 47:6009

Origin

Acts 1992, No. 1098, amended by Acts 1997, No. 658; Acts 2015, No. 125; Acts 2016 1st Ex. Sess., No. 29; Acts 2017, No. 400

Effective Date

July 1, 1993

Repealed

Acts 2019, No. 202 for income tax periods beginning on or after January 1, 2019. However, taxpayers have two years to utilize the credit.

Beneficiaries

Companies who provide qualified training to employees as well as Louisiana employees who benefit from improved skills

Estimated Fiscal Effect

This credit is repealed as of December 31, 2018.

{ Credits }

34. Apprenticeship (2007)

A non-refundable credit is allowed for employers for employing eligible apprentices. The credit is equal to one dollar for each hour of employment of each eligible apprentice, not to exceed 1,000 hours for each eligible apprentice. An eligible apprentice means a person who has entered into a written apprentice agreement with an employer or an association of employers pursuant to a registered apprenticeship program or a person who is enrolled in a training program accredited by the National Center for Construction Education and Research that has no less than four levels of training and no less than 500 hours of instruction.

Legal Citation

R.S. 47:6033

Origin

Acts 2007, No. 472, Amended by Acts 2011, No. 126

Effective Date

July 11, 2007, for taxable periods beginning after December 31, 2007

Repealed

Acts 2015, No. 357, effective June 29, 2015; however, tax-payers have ten years to utilize the credit.

Beneficiaries

Employers of eligible apprentices

Estimated Fiscal Effect

\$0; no activity is anticipated.

35. New Jobs

For returns filed prior to July 1, 2015, a non-refundable credit is allowed for each employee hired into a newly created job. The amount of the credit depends on whether the new employee qualifies as economically disadvantaged or is a resident of a neighborhood with an unemployment rate of 10 percent or more. The total jobs credit is limited to 50 percent of the tax liability. For returns filed on or after July 1, 2015, regardless of the tax year to which it relates, the credit is limited to 36 percent of the tax liability. The purpose of this credit is to encourage corporations to create new jobs in Louisiana.

If a filing extension was granted prior to July 1, 2015, and the return filed after July 1, 2015, one-third of the reduced portion of the credit may be claimed on the taxpayer's return for each of the taxable years beginning calendar years 2017, 2018, and 2019.

Legal Citations

R.S. 47:34, R.S. 47:287.749

Origin

Acts 1978, No. 596, amended by Acts 1986, No.16; Acts 2015, No. 125; Acts 2017, Nos. 400 and 403

Effective Date

1978

Sunset Date

December 31, 2019

Beneficiaries

Corporations creating new jobs

Estimated Fiscal Effect

A negligible amount for this credit was reported by taxpayers on the corporation income tax return data available at the time of publication.

{ Credits }

36. Certain Refunds Issued by Utilities

Refunds made by utility companies resulting from denial of rate increases may be credited against gross income. If a deduction from gross income would result in a net loss, the utility company may elect to take a non-refundable credit subject to certain limitations. For returns filed on or after July 1, 2015, regardless of the tax year to which it relates, the credit is equal to 72 percent of the income tax increase. The purpose of this credit is to accurately reflect the utility company's gross income.

If a filing extension was granted prior to July 1, 2015, and the return filed after July 1, 2015, one-third of the reduced portion of the credit may be claimed on the taxpayer's return for each of the taxable years during calendar years 2017, 2018, and 2019.

Legal Citations

R.S. 47:265, R.S. 47:287.664

Origin

Acts 1960, Nos. 1 and 210, amended by Acts 2015, No. 125; Acts 2017, No. 400

Effective Date

1960

Beneficiaries

Utility companies making refunds under these circumstances

Estimated Fiscal Effect

The effects of this credit have been replaced by the provisions of the net operating loss statute. (See R.S. 47:287.86.) Therefore, as long as §287.86 is valid, there should be no fiscal effect.

37. Hiring Eligible Re-Entrants

For returns filed prior to July 1, 2015, a non-refundable credit is allowed for \$150 per eligible re-entrant and shall not exceed 50 percent of the corporate income tax for hiring re-entrants who have been convicted of a felony and who have successfully completed the Intensive Incarceration Program. For returns filed on or after July 1, 2015, regardless of the tax year to which it relates, the credit allowed is \$108 per eligible re-entrant and shall not exceed 36 percent of the corporate income tax. The purpose of this credit is to provide job opportunities to qualified individuals.

If a filing extension was granted prior to July 1, 2015, and the return filed after July 1, 2015, one-third of the reduced portion of the credit may be claimed on the taxpayer's return for each of the taxable years during calendar years 2017, 2018, and 2019.

Legal Citation

R.S. 47:287.748

Origin

Acts 1987, No. 758, amended by Acts 2015, No. 125; Acts 2017, Nos. 400 and 403

Effective Date

Taxable periods beginning after December 31, 1986

Sunset Date

December 31, 2019

Beneficiaries

Individuals employed as a result of this tax credit

Estimated Fiscal Effect

This credit sunsetted December 31, 2019. No activity is anticipated.

{ Credits }

38. Neighborhood Assistance

A non-refundable credit is allowed to businesses that provide neighborhood assistance, job training for individuals, community service, or crime prevention to upgrade impoverished areas. For returns filed prior to July 1, 2015, the Commissioner of Administration may allow a credit of up to 70 percent of the actual amount contributed to approved programs. The credit for any corporation shall not exceed \$250,000 annually. For returns filed on or after July 1, 2015, regardless of the tax year to which it relates, the Commissioner of Administration may allow a credit of up to 50 percent of the actual amount contributed to approved programs. The credit for any corporation shall not exceed \$180,000 annually. The total amount of the tax credit granted for programs approved by the Commissioner may not exceed one percent of the total amount of state corporate income tax collected in the prior fiscal year. The purpose of this credit is to encourage assistance to impoverished areas.

If a filing extension was granted prior to July 1, 2015, and the return filed after July 1, 2015, one-third of the reduced portion of the credit may be claimed on the taxpayer's return for each of the taxable years beginning during calendar years 2017, 2018, and 2019.

Legal Citations

R.S. 47:35, R.S. 47:287.753

Origin

Acts 1982, No. 653, amended by Acts 2015, No. 125; Acts 2017, No. 400

Effective Date

July 22, 1982

Beneficiaries

Residents of impoverished areas of the state

Estimated Fiscal Effect

\$0; this credit has been inactive. No future activity is anticipated.

39. Rehabilitation of Historic Structures

A non-refundable credit is allowed for the eligible cost and expenses incurred during the rehabilitation of a historic structure located in either a downtown development or a cultural district, or contributing to the National Register of Historic Places. Eligible structures must be nonresidential real property or residential rental property. The credit is for 25 percent of the eligible costs and expenses of the rehabilitation incurred prior to January 1, 2018; 20 percent for eligible costs and expenses incurred on or after January 1, 2018, but prior to January 1, 2023; and 25 percent for eligible costs and expenses incurred on or after January 1, 2023. Additionally, for qualifying properties located in a rural area, the credit is 35 percent of the eligible costs and expenses incurred on or after January 1, 2023. No taxpayer or affiliate shall claim more than five million dollars of credit per year for any number of structures rehabilitated within a particular downtown development or a cultural district. The credit is earned only in the year in which the property attributable to the expenditures is placed in service.

For Part 2 applications received by the Department of Culture, Recreation and Tourism (CRT) on or after January 1, 2021, no more than \$125 million in credits can be certified per calendar year.

Legal Citation

R.S. 47:6019

Origin

Acts 2002, No. 60, amended by Acts 2004, 1st Ex. Sess., No. 12; Acts 2005, No. 439; Acts 2007, No. 182 and 298; Acts 2009, No. 444; Acts 2011, No. 409; Acts 2013, No. 263 and 418; Acts 2015, No. 108; Acts 2017, No. 403; Acts 2020,1st Ex. Sess., No. 25; Acts 2023, No. 426

Effective Date

July 1, 2002, and taxable periods beginning January 1, 2008, for a cultural district

Sunset Date

Taxable periods ending prior to January 1, 2029; however, taxpayers have five years to utilize the credit.

Beneficiaries

Individuals or businesses rehabilitating a qualified historic structure

Estimated Fiscal Effect	
FYE 6-24	FYE 6-25
\$39,286,000	\$39,286,000

The estimated revenue loss for FYE 6-24 and 6-25 does not reflect tax reform as provided by Acts 2021, No. 396.

{ Credits }

40. Louisiana Community Development Financial Institutions Act

This provision creates the Louisiana Community Development Financial Institutions (LCDFI) Act. An LCDFI is any legal entity whose primary business activity is the investment of cash to acquire equity in or provide financing assistance as a licensed business and industrial development corporation to qualified Louisiana businesses in low-income communities and provides for an income and franchise tax credit for individuals and businesses that invest in LCDFIs. The credits are transferable and can be carried forward indefinitely. Any unused allocation of credits from a previous year may be carried forward and granted in the next year. For returns filed prior to July 1, 2015, the non-refundable credit is to be calculated as 75 percent of the investment. For returns filed on or after July 1, 2015, regardless of the tax year to which it relates, the credit is to be calculated as 54 percent of the investment.

If a filing extension was granted prior to July 1, 2015, and the return filed after July 1, 2015, one-third of the reduced portion of the credit may be claimed on the taxpayer's return for each of the taxable years beginning during calendar years 2017, 2018, and 2019.

Legal Citations

R.S. 51:3081 through 3094

Origin

Acts 2005, No. 491, amended by Acts 2007, No. 345; Acts 2015, No. 125; Acts 2017, No. 400

Effective Date

July 12, 2005

Sunset Date

July 1, 2009, but provisions relevant to any granted tax credits continue to apply until July 1, 2012

Beneficiaries

Taxpayers that invest in LCDFIs and low-income communities

Estimated Fiscal Effect

This credit sunsetted as of July 1, 2009; however, any unused credits may still be used. No activity is anticipated.

41. Youth Jobs

A non-refundable credit is allowed for a business that hires one or more eligible youths on or after July 1, 2021. "Eligible youths" means an individual who has attained the age of 16 but has not yet attained the age of 24, is unemployed prior to being hired by a business applying for the credit, will be working full-time or part-time that pays wages that are equivalent to the wages paid for similar jobs, with adjustments for experience or training, and meets at least one of other enumerated criteria. The credit is equal to \$1,250 for each eligible youth hired in a full-time position and \$750 for each eligible youth hired in a part-time position. The credit is capped at \$5 million per calendar year.

Legal Citations

R.S. 47:6028

Origin

Acts 2021, No. 454

Effective Date

June 23, 2021

Sunset Date

June 30, 2027

Beneficiaries

Businesses hiring one or more eligible youths

Administration

The purpose of this exemption is achieved in a fiscally effective manner.

Estimated Fiscal Effect	
FYE 6-24	FYE 6-25
\$28,000	\$29,000

The estimated revenue loss for FYE 6-24 and 6-25 does not reflect tax reform as provided by Acts 2021, Nos. 389, 395, and 396.

Note: This amount includes the total revenue loss for youth jobs credit (See numbers 25, corporation franchise tax section; 22, fiduciary income tax section; and 67, individual income tax section) and apprenticeship credit (See numbers 26, corporation franchise tax; 42, corporation income tax section; 23, fiduciary income tax section; and 68, individual income tax section).

{ Credits }

42. Apprenticeship (2022)

A non-refundable credit is allowed for a business that hires an eligible apprentice. An "Eligible Apprentice" means 1.) a person who has entered into a written apprenticeship agreement with an employer or an association of employers pursuant to a registered apprenticeship program provide for in Chapter 4 of Title 23 of LA Revised Statutes of 1950; or 2.) is enrolled in a training program accredited by the National Center for Construction Education and Research which has no less than four levels of training and no less than 500 hours of instruction. For each eligible apprentice employed for a minimum of 250 hours, the credit is equal to \$1.25 per hour of employment for a maximum credit of \$1,250 per eligible apprentice. The credit may be carried forward for a period no to exceed 5 years. The credit is capped at \$2 million dollars per calendar year.

Legal Citations

R.S. 47:6033

Origin

Acts 2021, No. 454

Effective Date

Taxable periods beginning after December 31, 2021

Beneficiaries

Businesses employing one or more eligible apprentices

Administration

The purpose of this exemption is achieved in a fiscally effective manner.

Estimated Fiscal Effect

See number 41, corporation income tax section.

43. Donations to Qualified Foster Care Organizations

A non-refundable credit is allowed for taxpayers who make donations to a qualified foster care organization during the taxable year. The credit is equal to the amount of the donation used by the foster care organization to provide services to qualified individuals, or \$50,000, whichever is less. The maximum amount of credit that may be granted in the aggregate in any calendar year is \$500,000. The credit may be combined with any federal tax credit or deduction earned for the same donation. Unused credits may be carried forward for up to five subsequent years.

Legal Citations

R.S. 47:6042

Origin

Acts 2021, No. 378

Effective Date

For donations made on or after January 1, 2022

Beneficiaries

Taxpayers who donate funds to qualified foster care organizations

Estimated Fiscal Effect

The Department is unable to estimate the fiscal effect; there were no credits reported in the Fiscal Year 2022-2023.

Note: This amount includes the total revenue loss for donations to qualified fostercare organizations for fiduciary income tax section number 24; and individual income tax section number 69.

{ Credits }

44. Donations to Eligible Maternal Wellness Centers

A non-refundable credit is allowed for taxpayers who make a donation to an eligible wellness center as defined in R.S. 47:6112(1). The credit is equal to 50 percent of the donation and cannot exceed 50 percent of the taxpayer's tax liability. The amount of credits granted by the Department of Revenue is capped at \$5 million per calendar year and will be granted on a first-come, first-serve basis. No more than 20 percent of the credits available can be allocated to a single maternal wellness center.

Legal Citations

R.S. 47:6113

Origin

Acts 2023, No. 437

Effective Date

For donations made on or after January 1, 2025

Sunset Date

December 31, 2030

Beneficiaries

Taxpayers who donate funds to an eligible maternal wellness center

Estimated Fiscal Effect

The Department is unable to estimate the fiscal effect of this credit; the credit is effective for tax year 2025, which will be first filed in FYE 6-26.

45. Low-Income Housing

A non-refundable credit is allowed to providers of certain low-income housing. The credit is computed in accordance with the provisions of Section 42 of the 1986 Internal Revenue Code as modified by Act 972 of the 1990 Legislative Session. The purpose of this credit is to encourage investment in low-income housing.

Legal Citation

R.S. 47:12

Origin

Acts 1990, No. 1033

Effective Date

Taxable periods beginning on or after July 1, 1990

Sunset Date

December 31, 1993

However, unused credits can be carried forward until used.

Beneficiaries

Corporations providing low-income housing and the recipients of low-income housing

Estimated Fiscal Effect

This credit sunsetted as of December 31, 1993; however, any unused credits may still be used. No activity is anticipated.

{ Credits }

46. Donations to School Tuition Organization

A non-refundable credit is available for taxpayers who donate to certain school tuition organizations (STO). The credit is equal to the amount of the donation used by the STO to fund a scholarship, not including any administrative costs paid by the donation. The credit is earned when the donation is made.

Legal Citation

R.S. 47:6301

Origin

Acts 2017, No. 377

Effective Date

January 1, 2018

Beneficiaries

Taxpayers who make such donations and low-income students that receive such scholarships

Estimated Fiscal Effect	
FYE 6-24	FYE 6-25
\$3,781,000	\$4,001,000

The estimated revenue loss for FYE 6-24 and 6-25 does not reflect tax reform as provided by Acts 2021, No. 396.

47. Inventory Tax/Ad Valorem Tax

A refundable tax credit is allowed for ad valorem taxes paid to political subdivisions on inventory held by manufacturers, distributors, and retailers for returns filed prior to July 1, 2015. For returns filed on or after July 1, 2015, but before July 1, 2016, regardless of the tax year to which it relates, the credit allowed is equal to 100 percent of the ad valorem taxes paid if the amount paid is less than \$10,000. If the ad valorem taxes paid are \$10,000 or more, only 75 percent of the excess credit over tax can be refunded with the remaining 25 percent carried forward for five years.

For returns filed on or after July 1, 2016:

- Groups of affiliated companies are required to be treated as one taxpayer for purposes of the limitations on refundability.
- If the total amount eligible for the credit is less than or equal to \$500,000, 100 percent of any excess credit is refundable, and for total eligible amounts above \$500,000, 75 percent of any excess credit up to a maximum of \$750,000 is refundable.
- For new business entities formed or first registered to do business in Louisiana after April 15, 2016, if the total amount eligible for the credit is less than \$10,000, 100 percent of any excess credit is refundable, and for total eligible amounts \$10,000 or more, 75 percent of any excess credit up to a maximum of \$750,000 is refundable.
- The credit is non-refundable for taxes paid on inventory by any manufacturer who claimed the property tax exemption under the Industrial Tax Exemption Program (ITEP) during the same year the inventory taxes were paid and for taxes paid by any company related to such manufacturer on inventory that is related to the business of such manufacturer.

For tax periods beginning on or after January 1, 2016, certain property held by persons engaged in the short term rental of such items qualifies for the credit. For returns filed on or after July 1, 2017, only taxpayers who are included on the same consolidated federal income tax return are required to combine their inventory taxes paid in order to determine the amount of the excess credit that is refundable.

For taxable years ending after December 31, 2020, the carryover period for the non-refundable portion has increased from five (5) years to 10 years.

Taxpayers who make payment of ad valorem taxes after December 31, 2020, and before April 16, 2021, may elect to treat these payments as having been made on December 31, 2020, for purposes of the credit. For the 2020 tax year only, taxpayers, including members included in a consolidated

{ Credits }

47. Inventory Tax/Ad Valorem Tax (continued)

federal tax return who are treated as one taxpayer, who employed a minimum of 100 full-time employees at each

location in the state for whom withholding tax was remitted to LDR for at least one month within each of the first three quarters of calendar year 2020 and the total amount eligible for the credit is less than or equal to \$1 million, 100 percent of any excess credit is refundable. Act 59 does not apply to any manufacturer who claimed the property tax exemption under ITEP during the same year the inventory taxes were paid.

Legal Citation

R.S. 47:6006

Origin

Acts 1991, No. 153, amended by Acts 1994, No. 28; Acts 2002, No. 11; Acts 2005, No. 363; Acts 2015 No. 133; Acts 2016, 2nd Ex. Sess., Nos. 4 and 5; Acts 2017, Nos. 338 and 385; Acts 2020, 2nd Ex. Sess., Nos. 50, 56, and 59

Effective Date

July 1, 1992

Beneficiaries

Corporations that are manufacturers, distributors and retailers paying ad valorem taxes on inventory

Estimated Fiscal Effect	
FYE 6-24	FYE 6-25
\$143,151,000	\$146,014,000

48. Ad Valorem Tax on Natural Gas

A refundable tax credit is allowed for the amount of ad valorem taxes paid to political subdivisions of Louisiana on natural gas held, used, or consumed in providing natural gas storage services or operating natural gas storage facilities for returns filed prior to July 1, 2015. For returns filed on or after July 1, 2015, but before July 1, 2016, regardless of the tax year to which it relates, the credit allowed is equal to 100 percent of the ad valorem taxes paid if the amount paid is less than \$10,000. If the ad valorem taxes paid are \$10,000 or more, only 75 percent of the excess credit over tax can be refunded with the remaining 25 percent carried forward for five years.

For returns filed on or after July 1, 2016:

- Groups of affiliated companies are required to be treated as one taxpayer for purposes of the limitations on refundability.
- If the total amount eligible for the credit is less than or equal to \$500,000, 100 percent of any excess credit is refundable, and for total eligible amounts above \$500,000, 75 percent of any excess credit up to a maximum of \$750,000 is refundable.
- For new business entities formed or first registered to do business in Louisiana after April 15, 2016, if the total amount eligible for the credit is less than \$10,000, 100 percent of any excess credit is refundable, and for total eligible amounts \$10,000 or more, 75 percent of any excess credit up to a maximum of \$750,000 is refundable.

For returns filed on or after July 1, 2017, only taxpayers who are included on the same consolidated federal income tax return are required to combine their taxes paid in order to determine the amount of the excess credit that is refundable.

For taxable years ending after December 31, 2020, the carryover period for the non-refundable portion has increased from five (5) years to 10 years.

Taxpayers who make payment of ad valorem taxes after December 31, 2020, and before April 16, 2021, may elect to treat these payments as having been made on December 31, 2020, for purposes of the credit. For the 2020 tax year only, taxpayers, including members included in a consolidated federal tax return who are treated as one taxpayer, who employed a minimum of 100 full-time employees at each location in the state for whom withholding tax was remitted to LDR for at least one month within each of the first three quarters of calendar year 2020 and the total amount eligible for the credit is less than or equal to \$1 million, 100 percent of any excess credit is refundable. Act 59 does not apply to any manufacturer who claimed the property tax exemption under ITEP during the same year the inventory taxes were paid.

{ Credits }

48. Ad Valorem Tax on Natural Gas *(continued)*

Legal Citation

R.S. 47:6006

Origin

Acts 2005, No. 363, amended by Acts 2015 No. 133; Acts 2016, 2nd Ex. Sess., No. 4; Acts 2017, Nos. 338 and 385; Acts 2020, 2nd Ex. Sess., Nos. 50, 56, and 59

Effective Date

August 15, 2005

Beneficiaries

Corporations paying ad valorem taxes on natural gas held, used, or consumed in providing natural gas storage services or operating natural gas storage facilities

Estimated Fiscal Effect	
FYE 6-24	FYE 6-25
\$2,097,000	\$1,992,000

49. Ad Valorem Tax on Offshore Vessels

A refundable credit is allowed for ad valorem taxes paid on vessels that operate principally in Outer Continental Shelf Lands Act waters. To qualify for the credit, the taxpayer must certify to the assessor that the vessel operated principally in outer continental shelf waters within the calendar year immediately before the tax year of assessment of the vessel and the ad valorem tax must have been paid to the political subdivision without protest. However, for taxable periods beginning on or after January 1, 2018, a taxpayer who pays the ad valorem tax under protest must notify the Department of Revenue within five business days of the date that the lawsuit is filed. The credit is equal to 100 percent of the taxes paid.

Taxpayers who make payment of ad valorem taxes after December 31, 2020, and before April 16, 2021, may elect to treat these payments as having been made on December 31, 2020, for purposes of the credit.

Legal Citation

R.S. 47:6006.1

Origin

Acts 1994, 3rd Ex. Sess., No. 59, amended by Acts 2002, No. 11; Acts 2017, No. 418; Acts 2020, 2nd Ex. Sess., No. 56

Effective Date

July 7, 1994

Beneficiaries

Corporations paying ad valorem taxes on vessels operating in Outer Continental Shelf Lands Act Waters

Estimated Fiscal Effect	
FYE 6-24	FYE 6-25
\$5,446,000	\$5,555,000

{ Credits }

50. Ad Valorem Tax Paid by Certain Telephone Companies

A refundable credit is allowed for 40 percent of the total ad valorem taxes paid to Louisiana political subdivisions by telephone companies on their public service properties which are assessed by the Louisiana Tax Commission at 25 percent of fair market value pursuant to R.S. 47:1854.

Taxpayers who make payment of ad valorem taxes after December 31, 2020, and before April 16, 2021, may elect to treat these payments as having been made on December 31, 2020, for purposes of the credit.

Legal Citation

R.S. 47:6014

Origin

Acts 2000, No. 22; Acts 2002, No. 11; Acts 2005, No. 266; Acts 2007, No. 358; Acts 2015, No. 357; Acts 2020, 2nd Ex. Sess., No. 56

Effective Date

The credit is effective for income tax years ending on or after December 31, 2001.

Beneficiaries

Telephone companies and the public they serve

Estimated Fiscal Effect	
FYE 6-24	FYE 6-25
\$8,673,000	\$8,500,000

51. Purchases from Prison Industry Enhancement Contractors

For returns filed prior to July 1, 2015, a refundable credit is allowed for the state sales and use taxes paid on purchases of specialty apparel items from a Private Sector Prison Industry Enhancement (PIE) contractor. For returns filed on or after July 1, 2015, regardless of the tax year to which it relates, a credit is allowed for 72 percent of the state sales and use taxes paid on purchases of specialty apparel items from a PIE contractor. PIE contractors use inmate labor to produce items for sale and then pay 30 percent of the salary paid to the inmates back to the state.

If a filing extension was granted prior to July 1, 2015, and the return filed after July 1, 2015, one-third of the reduced portion of the credit may be claimed on the taxpayer's return for each of the taxable years beginning during calendar years 2017, 2018, and 2019.

Legal Citation

R.S. 47:6018

Origin

Acts 2002, No. 32, amended by Acts 2007, No. 466; Acts 2015, No. 125; Acts 2017, No. 400

Effective Date

The credit is effective for income and franchise tax becoming due after December 31, 2002.

Reestablished

Taxable periods beginning on or after January 1, 2007

Beneficiaries

Private Sector Prison Industry Enhancement contractors and corporations who purchases items from them

Estimated Fiscal Effect

\$0; this credit has been inactive. No future activity is anticipated.

{ Credits }

52. LA Citizens Property Insurance Corporation Assessment

A refundable credit is allowed for the amount of surcharges, market equalization charges, or assessments paid as a result of the assessments levied by the Louisiana Citizens Property Insurance Corporation due to Hurricanes Katrina and Rita. This credit is available to taxpayers who paid the assessments as a part of their property's insurance premium. For returns filed prior to July 1, 2015, the credit is equal to 100 percent of the assessment paid.

For returns filed on or after July 1, 2015, the credit is for 72 percent of the assessment paid. For taxable periods beginning on or after January 1, 2016, the credit is 25 percent.

A taxpayer can claim the credit after payment is made on a form provided by the secretary instead of on their Louisiana income tax return.

If a filing extension was granted prior to July 1, 2015, and the return filed after July 1, 2015, one-third of the reduced portion of the credit may be claimed on the taxpayer's return for each of the taxable years beginning during calendar years 2017, 2018, and 2019.

Legal Citation

R.S. 47:6025

Origin

Acts 2006, 2nd Ex. Sess., No. 4, amended by Acts 2007, No. 382; Acts 2015, Nos. 125; Acts 2016, 2nd Ex. Sess., No. 9; Acts 2017, Nos. 400 and 403

Effective Date

Taxable periods beginning on or after January 1, 2006

Sunset Date

December 31, 2019

Beneficiaries

Taxpayers who have paid the assessments levied by the LA Citizens Property Insurance Corporation

Estimated Fiscal Effect

A negligible amount for this credit was reported by taxpayers on the corporation income tax return data available at the time of publication.

53. Solar Energy System

As of January 1, 2017, a refundable credit is allowed for taxpayers who purchased and installed, through a lease with the residence owner, a solar electric system at a single-family detached residence located in the state. Only one credit is allowed per residence including prior installations for which a credit was received. The credit is equal to 38 percent of the first \$20,000 of the cost of such system. For the purpose of determining the amount of the credit on leased systems, the cost of a system is limited to no more than \$2 per watt. Since the system is limited to providing for no more than six kilowatts of energy, the maximum credit base for leased systems is \$12,000. The credit may be used in addition to any federal tax credits earned for the same system, except a taxpayer may not receive any other state tax credit, exemption, exclusion, deduction, or any other tax benefit for property for which a tax credit has been received under this Section. Only one tax credit is available for any eligible system, and use of the credit must be disclosed when the

The cap on the credit for non-leased systems has been reached for FYE 6-16, 6-17, and 6-18. The cap on the credit for leased systems has been reached for FYE 6-15. Act 413 of the 2017 Regular Session provides for payment of solar tax credit claims in annual installments for eligible taxpayers who were denied or would have been denied as a result of the credit cap provisions imposed by Act 131 of the 2015 Regular Session. The annual installments will be paid in equal parts over three fiscal years beginning in FYE 6-18 and ending in FYE 6-20.

Fiscal Year	Leased	Non-Leased
2014-2015	\$19 million	No cap
2015-2016	\$10 million	\$10 million
2016-2017	\$10 million	\$10 million
2017-2018	\$5 million	\$5 million

Legal Citation

R.S. 47:6030

Origin

Acts 2007, No. 371, amended by Acts 2009, No. 467; Acts 2013, No. 428; Acts 2015, No. 131; Acts 2017, No. 413

Effective Date

January 1, 2008

Beneficiaries

Taxpayers installing solar energy systems on their property

Estimated Fiscal Effect

This credit sunsetted December 31, 2015.

{ Credits }

54. Milk Producers

A refundable credit is allowed for resident taxpayers engaged in the business of producing milk for sale. The credit is allowed when the USDA Uniform Price in Federal Order Number 7 drops below the announced production price established by the Department of Agriculture and Forestry at any time during the calendar year. Qualified taxpayers are eligible for tax credits based on the production and sale of milk below the announced production price over a calendar year.

The Department of Health must certify to the Department of Revenue, by January 31 of the following year, which milk producers are eligible to receive the credits. Any producer not certified by the Department of Health will not be entitled to the credits. For returns filed prior to July 1, 2015, the credits allowed for each milk producer may not exceed \$30,000 per calendar year, and the total amount of tax credits allowed for all producers may not exceed \$2.5 million per calendar year. For returns filed on or after July 1, 2015, regardless of the tax year to which it relates, the credits allowed for each milk producer may not exceed \$21,600 per calendar year, and the total amount of tax credits allowed for all producers may not exceed \$1.8 million per calendar year.

If a filing extension was granted prior to July 1, 2015, and the return filed after July 1, 2015, one-third of the reduced portion of the credit may be claimed on the taxpayer's return for each of the taxable years beginning during calendar years 2017, 2018, and 2019.

Legal Citation

R.S. 47:6032

Origin

Acts 2007, No. 461, amended by Acts 2015, No. 125; Acts 2017, No. 400

Effective Date

January 1, 2007

Beneficiaries

Resident taxpayers engaged in the business of producing milk for sale

Estimated Fiscal Effect		
FYE 6-24	FYE 6-25	
\$25,000	\$25,000	

55. Conversion of Vehicles to Alternative Fuel

A refundable credit is allowed for the cost of the qualified clean burning motor vehicle fuel property for the taxable period in which the property is purchased and installed provided the motor vehicle is registered in Louisiana. The purpose of this credit is to provide an incentive to persons or corporations to invest in qualified clean-burning motor vehicle fuel property.

For returns filed prior to July 1, 2015, the credit is for 50 percent of the cost of the qualified property. If the taxpayer purchases a new motor vehicle equipped with qualified clean burning motor vehicle fuel property and is unable to or elects not to determine the exact cost attributable to the property, the taxpayer may claim a credit equal to 10 percent of the cost of the motor vehicle or \$3,000, whichever is less.

For purchases made July 1, 2015, through June 21, 2017, the credit is for 36 percent of the cost of the qualified property. If the taxpayer purchases a new motor vehicle equipped with qualified property and is unable to or elects not to determine the exact cost attributable to the property, the taxpayer may claim a credit equal to 7.2 percent of the cost of the motor vehicle or \$1,500, whichever is less.

For purchases installed in a vehicle conversion or building of fueling stations after June 21, 2017, the credit is 30 percent of the cost. For qualifying new vehicle purchased on or after June 22, 2017, but before June 26, 2017, the credit is for 7.2 percent of the cost of the qualified vehicle or \$1,500, whichever is less. For qualifying new vehicle purchased on or after June 26, 2017, the credit is equal to 10 percent of the cost of the qualified vehicle or \$2,500, whichever is less. For all purchases of qualified clean-burning motor fuel property on or after January 1, 2018, the credit is non-refundable.

If a filing extension was granted prior to July 1, 2015, and the return filed after July 1, 2015, one-third of the reduced portion of the credit may be claimed on the taxpayer's return for each of the taxable years beginning during calendar years 2017, 2018, and 2019.

Legal Citation

R.S. 47:6035

Origin

Acts 2009, No. 469, amended by Acts 2015, No. 125; Acts 2017, Nos. 325, 400 and 403; Acts 2021, No. 385

{ Credits }

55. Conversion of Vehicles to Alternative Fuel (continued)

Effective Date

January 1, 2009

Sunset Date

July 1, 2021, for new purchases and conversions; December 31, 2021, for property that is directly related to the delivery of an alternative fuel into the fuel tank of a motor vehicle propelled by an alternative fuel

Beneficiaries

Owners purchasing qualified clean burning motor vehicle fuel property

Estimated Fiscal Effect	
FYE 6-24	FYE 6-25
Negligible	***

56. Restaurant Recycling of Oyster Shells

A refundable credit is allowed for restaurants that donate oyster shells for use in benefitting the environment. The credit is equal to \$1 per 50 pounds of oyster shell material donated or \$2,000, whichever is less. To qualify, the oyster shells must be donated to the Oyster Shell Recycling Program of the Coalition to Restore Coastal Louisiana or any other oyster shell recycling program or activity designated as an approved program or activity. The amount of credits granted by the Department of Revenue is capped at \$100,000 per calendar year and will be granted on a first-come, first-serve basis.

Legal Citation

R.S. 47:6043

Origin

Acts 2023, No. 404

Effective Date

Taxable periods beginning on or after January 1, 2024

Sunset Date

December 31, 2028

Beneficiaries

Restaurants that donate oyster shells as well as Louisiana citizens who benefit from an improved environment

Estimated Fiscal Effect

The Department is unable to estimate the fiscal effect of this credit; the credit is effective for tax year 2024, which will be first filed in FYE 6-25.

{ Credits }

57. School Readiness Child Care Provider

The School Readiness Tax Credits are a comprehensive effort to support Quality Start, a voluntary, quality rating system by the Louisiana Department of Education (LDE) for child care centers through tax breaks to families, child care providers, child care teachers and directors, as well as businesses that support child care.

Child care providers participating in Quality Start are allowed a refundable credit based on the average monthly number of children who either participate in the Child Care Assistance Program administered by LDE or who are foster children in the custody of The Department of Children and Family Services and attending facilities operated by a child care provider, multiplied by an amount based upon the quality rating of the facility.

Legal Citation

R.S. 47:6105

Origin

Acts 2007, No. 394

Effective Date

January 1, 2008

Beneficiaries

Child care providers participating in Quality Start, a program that is designed to increase the quality of child care and early learning for all children throughout Louisiana

Estimated Fiscal Effect	
FYE 6-24	FYE 6-25
\$4,189,000	\$4,273,000

58. School Readiness Business-Supported Child Care

The School Readiness Tax Credits are a comprehensive effort to support Quality Start, a voluntary, quality rating system by the Department of Education for child care centers through tax breaks to families, child care providers, child care teachers and directors, as well as businesses that support child care.

A refundable credit is allowed for a taxpayer who incurs eligible business-supported child-care expenses. The credit amount depends upon the quality rating of the child care facility to which the expenses are related or the quality rating of the child care facility that the child attends. Eligible business-supported child-care expenses include expenses to construct, renovate, or expand a child care center, purchase equipment for a center, maintain or operate a center, or subsidize child care for their employees.

Legal Citation

R.S. 47:6107(A)(1)

Origin

Acts 2007, No. 394

Effective Date

January 1, 2008

Beneficiaries

Businesses that support child care centers participating in Quality Start, the child care centers and students, and the state through the increase in the quality of child care and early learning

Estimated Fiscal Effect	
FYE 6-24	FYE 6-25
\$453,000	\$462,000

{ Credits }

59. School Readiness Fees and Grants to Resource and Referral Agencies

The School Readiness Tax Credits are a comprehensive effort to support Quality Start, a voluntary, quality rating system by the Department of Education for child care centers through tax breaks to families, child care providers, child care teachers and directors, as well as businesses that support child care.

A refundable credit is allowed for a taxpayer whose business pays fees and grants to child care resource and referral agencies. These are private agencies that contract with the Department of Education to provide important information and services to parents and child care providers. The credit is equal to the amount donated but cannot exceed \$5,000 per tax year.

Legal Citation

R.S. 47:6107(A)(2)

Origin

Acts 2007, No. 394

Effective Date

January 1, 2008

Beneficiaries

Businesses that support child care centers participating in Quality Start, the child care centers and students and the state through the increase in the quality of child care and early learning

Estimated Fiscal Effect	
FYE 6-24	FYE 6-25
\$373,000	\$380,000

60. COVID-19 Pandemic ATC License

A refundable credit is allowed for the amount of the 2020 annual state license and permit fees imposed by Alcohol and Tobacco Control ("ATC") paid by a business such as a bar that is licensed to sell or serve alcoholic beverages for consumption on their premises by paying customers.

The credit is equal to the amount paid for the annual state license and permit fees that is attributable to any calendar month, or fraction thereof, during 2020 that the permit holder was required to temporarily close operations pursuant to Proclamation Number 30 JBE 2020, or any subsequent proclamation declaring the existence of a statewide COVID-19 public health emergency. For purposes of this credit, a business qualifies for the credit for the months they were not able to exercise their ATC permit to sell alcohol.

Legal Citation

R.S. 47:6041

Origin

Acts 2020 2nd Ex. Sess., No. 60

Effective Date

November 5, 2020, for taxable periods beginning on January 1, 2020, through December 31, 2020

Beneficiaries

Owners or operators of establishments licensed to sell or serve alcoholic beverages for consumption on their premises by paying customers that were required to temporarily close operations due to COVID-19

Estimated Fiscal Effect

This credit sunsetted December 31, 2020.

{ Rebate }

61. Donations to School Tuition Organization

A rebate is available for taxpayers who donate to certain school tuition organizations (STO). In order to qualify to receive the rebate the taxpayer must file an income tax return with LDR. The rebate is equal to the amount of the donation used by the STO to fund a scholarship, not including any administrative costs paid by the donation. Rebates will be claimed and paid after the conclusion of school year after receiving certification by the STO and the Department of Education.

Act 377 of the 2017 Legislative Session changed the rebate to a non-refundable credit for donations made on or after January 1, 2018.

Legal Citation

R.S. 47:6301

Origin

Acts 2012, No. 25, amended by Acts 2017, No. 377

Effective Date

Effective for donations made January 1, 2013 through December 31, 2017

Beneficiaries

Taxpayers that make such donations and low-income students that receive such scholarships

Estimated Fiscal Effect

This rebate is effective for donations made on or before December 31, 2017.

{ Exemption Required by the State Constitution }

62. Federal Income Tax Deduction

A deduction is allowed for federal income taxes paid on income taxed by Louisiana. The purpose of this deduction is to reduce the corporate income tax burden.

On November 13, 2021, Constitutional Amendment No. 2 was adopted, and the mandatory deduction for federal income taxes paid was reclassified as permissive and subject to legislative control. Acts 2021, No. 396 repealed the deduction for tax periods beginning on or after January 1, 2022.

Legal Citations

La. Const., art. VII, Part I, § 4(A), R.S. 47:55, R.S. 47:241, R.S. 47:287.85, R.S. 47:287.732.2(C)

Origin

1974 Constitution and Acts 1974, No. 188, amended by Acts 2021, No. 134 and 396

Effective Date

July 12, 1974

Beneficiaries

All corporate taxpayers who paid federal income tax

Estimated Fiscal Effect	
FYE 6-24	FYE 6-25
\$15,948,000	\$3,987,000

Fiduciary Income Tax Exemptions

{ Introduction }

Louisiana's fiduciary income tax was first imposed in 1934. In 1996, the Louisiana Legislature enacted legislation to conform Louisiana income tax laws on estates and trusts to the Internal Revenue Code for purposes of simplifying preparation and filing of returns as well as to improve enforcement and aiding in the interpretation of the income tax law. Resident estates and trusts with income from whatever source derived must file a fiduciary income tax return in Louisiana. Nonresident estates and trusts must file a fiduciary income tax return in Louisiana if they have income earned within or derived from sources within the state.

Like other states that impose a fiduciary income tax, Louisiana closely follows the federal system utilizing the federal definition of income and deductions with certain modifications. Louisiana taxable income is a modified federal taxable income less federal income taxes paid for tax periods beginning before January 1, 2022, and a modified federal taxable income for tax periods beginning on or after January 1, 2022.

Any resident or nonresident estate or trust required to file a tax return must do so by the fifteenth day of the fifth month after the close of their taxable year. Beginning in tax year 2022, resident and nonresident estates and trusts are allowed an automatic filing extension of six months.

Legal Citations

R.S. 47:181 through 47:188, R.S. 47:300.1 through 47:300.11

Tax Base

For tax periods beginning before January 1, 2022, the tax base is comprised of federal taxable income less federal income taxes paid with adjustments for other modifications to federal taxable income. For tax periods beginning on or after January 1, 2022, the tax base is comprised of federal taxable income with adjustments for other modifications to federal taxable income.

Tax Rate

For tax periods beginning before January 1, 2022, the tax is assessed on the taxable base at a rate of 2% on the first \$10,000 of Louisiana taxable income, 4% on the next \$40,000 of Louisiana taxable income, and 6% on Louisiana taxable income in excess of \$50,000. For tax periods beginning on or after January 1, 2022, the tax is assessed on the taxable base at a rate of 1.85% on the first \$10,000 of Louisiana taxable income, 3.5% on the next \$40,000 of Louisiana taxable income, and 4.25% on Louisiana taxable income in excess of \$50,000.

Types of Tax Exemptions

Fiduciary income tax exemptions are in the form of exemptions/exclusions, deductions, and credits. Exemptions/exclusions generally mean a specific item of income that is not included in taxable income. Deductions are generally defined as a reduction in net income to arrive at taxable income. Credits are generally defined as a reduction to the amount of tax due. All exemptions related to fiduciary income tax are contained in this report.

The federal income tax deduction, although a statutory deduction, is also required by the state constitution. Repeal of this deduction requires a vote of the people. For this reason, this deduction has been separated from the other exemptions and appears at the end of this section.

Significant Changes

2023 Regular Legislative Session

Act 404 creates a refundable income tax credit for restaurants that donate oysters shells for a beneficial use. The amount of the credit is one dollar per 50 pounds of oyster shell material donated or \$2,000, whichever is less. To qualify, the oyster shells must be donated to the Oyster Shell Recycling Program of the Coalition to Restore Coastal Louisiana or any other oyster shell recycling program or activity designated as an approved program or activity. Total credits granted by the Department of Revenue cannot exceed \$100,000 per calendar year and will be granted on a first-come, first-serve basis. Applicable to taxable periods beginning on or after January 1, 2024. Effective August 1, 2023.

Act 426 expands the rehabilitation of historic structures tax credit to include historic structures either individually listed or deemed as a contributing element within a National Register Historic District as determined by the National Park Service. The amount of the credit is increased to 25% of the eligible costs and expenses of the rehabilitation incurred on or after January 1, 2023 and before January 1, 2029, regardless of the year the property is placed in service. In addition, the Act provides that the credit for rehabilitation of a historic structure located in a rural area is 35% of the eligible costs and expenses of the rehabilitation incurred on or after January 1, 2023 and before January 1, 2029. For purposes of the Act, a "rural area" is defined

{ Introduction }

as any of the following: (1) a parish with a population of less than 100,000; (2) a municipality with a population of less than 35,000; or (3) an unincorporated area of a parish with a population of 100,000 or more. Finally, the Act extends the sunset date from January 1, 2026 to January 1, 2029. Effective August 1, 2023.

Act 437 provides an income tax credit for a donation to an eligible wellness center on or after January 1, 2025 and before December 31, 2030. The credit is equal to 50% of the donation, limited to \$5,000. The Act requires the Louisiana Department of Health to establish and maintain a voluntary registry of maternal wellness centers and make the registry available to the public on its website. The Act further requires registered maternal wellness centers to submit an annual report to both the Louisiana Department of Health and the Department of Revenue no later than February first of each year and include a comprehensive status report on the maternal wellness center's services, activities, expenditures, goals, and objectives achieved. Finally, the Act provides for a calendar year cap of \$5,000,000 on the credit. Applicable to taxable periods beginning on or after January 1, 2025. Effective August 1, 2023.

Act 450 adds partnerships, estates, and trusts as entities eligible for the pass-through entity tax exclusion. The Act requires a partnership, estate, or trust whose federal income is adjusted due to S corporation or partnership income or loss which the partnership, estate, or trust excluded, to furnish a statement of such adjustment within 60 days of the adjustment. Act 450 also authorizes termination of the election for subsequent taxable periods when requested no later than November 1st of the current calendar year or 60 days prior to the close of the taxable year for fiscal year filers. If automatically terminated, the entity is prohibited from making the election for the succeeding five taxable periods. Applicable to taxable periods on or after January 1, 2023. Effective August 1, 2023.

Fiduciary Income Tax Index of Exemptions

(122	EMPTIONS/EXCLUSIONS }
1.	Interest on State or Local Government Obligations
2.	Resident Estates and Trusts
3.	S Bank Income
4.	Pass-Through Entity Tax Election
5.	Compensation for Disaster Services
{ DE	DUCTIONS }
6.	Percentage Depletion
7.	Employment of Qualified Disabled Individuals
{ CR	EDITS }
8.	Net Income Taxes Paid to Other States
9.	Contribution of Tangible Property of a Sophisticated & Technological Nature to Educational Institutions 16. R.S. 47:37, R.S. 47:287.755
10.	Certain Refunds Issued by Utilities. 16. R.S. 47:265, R.S. 47:287.664 16.
11.	Louisiana Work Opportunity
12.	Employment of Certain First-Time Nonviolent Offenders
13.	Bone Marrow Donor Expense
14.	Pregnancy Related Death
15.	Employment of the Previously Unemployed
16.	Purchase of Qualified Recycling Equipment
17.	Donations to Assist Qualified Playgrounds
18.	Louisiana Basic Skills Training
19.	Debt Issuance Costs
20.	Donations of Materials, Equipment, or Instructors Made to Certain Training Providers
21.	Rehabilitation of Historic Structures
22.	Youth Jobs
23.	Apprenticeship (2022)
24.	Donations to Qualified Foster Care Organizations
25.	Apprenticeship (2007)
26.	Donations to Eligible Maternal Wellness Centers

Fiduciary Income Tax Index of Exemptions

27.	Donations to School Tuition Organization
28.	Inventory Tax/Ad Valorem Tax
29.	Ad Valorem Tax on Natural Gas
30.	Ad Valorem Tax on Offshore Vessels
31.	Ad Valorem Tax Paid by Certain Telephone Companies
32.	Purchases from Prison Industry Enhancement Contractors
33.	LA Citizens Property Insurance Corporation Assessment
34.	Solar Energy System
35.	Milk Producers
36.	Conversion of Vehicles to Alternative Fuel
37.	COVID-19 Pandemic ATC License
38.	Restaurant Recycling of Oyster Shells
{ RE	BATE }
39.	Donations to School Tuition Organization
{EX	EMPTIONS REQUIRED BY THE STATE CONSTITUTION OR FEDERAL LAW }
40.	Federal Income Tax Deduction
41.	Interest on United States Government Obligations

{ Exemptions/Exclusions }

1. Interest on State or Local Government Obligations

Interest received on obligations issued by the state or its political or municipal subdivisions is exempt from tax table income. The purpose of this exclusion is to encourage investment in Louisiana obligations.

Legal Citation

R.S. 47:48, R.S. 47:300.6 (B)(1)(a), R.S. 47:300.7

Origin

Acts 1934, No. 21

Effective Date

July 12, 1934

Beneficiaries

State and local governments and the individuals and entities that invest in their obligations

Estimated Fiscal Effect

The Department is unable to estimate the fiscal effect; there is no reporting requirement for the data.

2. Resident Estates and Trusts

Resident estates and trusts are allowed to exempt up to \$2,500 of their federal taxable income when calculating their Louisiana taxable income. The \$2,500 exemption includes any exemption allowed under IRC section 642(b).

Legal Citation

R.S. 47:300.6(B)(2)(c)

Origin

Acts 2000, No. 40

Effective Date

Taxable periods beginning after December 31, 2000

Beneficiaries

Resident estates and trusts subject to Louisiana income tax

Estimated Fiscal Effect	
FYE 6-24	FYE 6-25
\$694,000	\$659,000

The estimated revenue loss for FYE 6-24 and 6-25 does not reflect tax reform as provided by Acts 2021, No. 395.

{ Exemptions/Exclusions }

3. S Bank Income

An S Bank shareholder may exclude an amount equal to the S Bank shareholder's nontaxable income from Louisiana taxable income. S Bank nontaxable income is defined as the portion of the income reported by an S Bank on Form 1120S Schedule K-1, or equivalent document, which is attributable to the net earnings used to compute the S Bank's shares tax as provided in R.S. 47:1967.

Legal Citation

R.S. 47:297.3, R.S. 47:300.6 (B)(2)(d), R.S. 47:300.7 (C) (2)(c)

Origin

Acts 2002, No. 30

Effective Date

Tax periods beginning on or after January 1, 2003

Beneficiaries

Individuals, trusts, and estates that are S Bank shareholders

Estimated Fiscal Effect	
FYE 6-24	FYE 6-25
\$818,000	\$834,000

The estimated revenue loss for FYE 6-24 and 6-25 does not reflect tax reform as provided by Acts 2021, No. 395.

4. Pass-Through Entity Tax Election

A resident or nonresident estate or trust who is a shareholder, partner, or member of a pass-through entity that makes the election under R.S. 47:287.732.2 to pay Louisiana income tax at the entity level is allowed to exclude any net income or loss received from the entity. This exclusion is not allowed for any income that is not subject to tax at the entity level.

Legal Citation

R.S. 47:300.6(B)(2)(e), R.S. 47:300.7(C)(2)(d)

Origin

Acts 2023, No. 450

Effective Date

Effective for tax periods beginning on or after January 1, 2023

Related Provision

R.S. 47:287.732.2

Beneficiaries

Resident and nonresident estates and trusts who are share-holders, partners, and members of pass-through entities who make the election authorized in R.S. 47:287.732.2

Estimated Fiscal Effect

The Department is unable to estimate the fiscal effect of this deduction; the deduction is effective for tax year 2023, which will be first filed in FYE 6-24.

{ Exemptions/Exclusions }

5. Compensation for Disaster Services

An out-of-state business that performs disaster or emergency-related work within the state during a declared or emergency period shall exclude all income received for disaster or emergency-related work conducted in the state during the disaster period.

Legal Citation

R.S. 47:53.5, R.S. 47:242

Origin

Acts 2017, No. 358

Effective Date

Taxable periods beginning on or after January 1, 2018

Beneficiaries

Nonresident businesses that perform disaster or emergency-related work within the state during a disaster period

Estimated Fiscal Effect

The Department is unable to estimate the fiscal effect of this exclusion because there is no way of knowing how many businesses will qualify. { Deductions }

6. Percentage Depletion

Louisiana allows a depletion deduction for oil and gas wells that is the greater amount of cost depletion determined under federal law or percentage depletion determined under Louisiana law (Louisiana depletion).

Legal Citation

R.S. 47:300.6 (B)(2)(b), R.S. 47:300.7(C)(2)(b)

Origin

Acts 1996, No. 41, amended by Acts 1998, No. 61; Acts 2000, No. 40; Acts 2002, No. 30; Acts 2016, 1st Ex. Sess., No. 30

Effective Date

1997

Beneficiaries

Taxpayers with percentage depletion on oil and gas properties that is greater than their cost depletion

Estimated Fiscal Effect	
FYE 6-24	FYE 6-25
\$254,000	\$241,000

The estimated revenue loss for FYE 6-24 and 6-25 does not reflect tax reform as provided by Acts 2021, No. 395.

{ Deductions }

7. Employment of Qualified Disabled Individuals

A deduction is allowed from income taxes imposed for each taxpayer who provides continuous employment to a qualified disabled individual within Louisiana. A taxpayer shall be eligible to claim the deduction provided for in this Section after employing a qualified individual with a disability for four continuous months for no less than an average of twenty hours a week at a rate comparable to and in the same setting as other employees of the taxpayer performing the same or similar task.

Legal Citation

R.S. 47:297.13

Origin

Acts 2015, No. 117

Effective Date

June 19, 2015

Beneficiaries

Taxpayers that employ qualified disabled individuals within Louisiana

Estimated Fiscal Effect

The Department is unable to estimate the fiscal effect; there were no deductions reported in the Fiscal Year 2022-2023.

{ Credits }

8. Net Income Taxes Paid to Other States

For returns filed prior to July 1, 2015, a non-refundable credit is allowed for net income taxes paid to other states. For returns filed on or after July 1, 2015, regardless of the tax year to which it relates, the credit is limited to the amount of Louisiana income tax that would have been imposed if the income earned in the other state had been earned in Louisiana and is not allowed for income taxes paid to a state that allows nonresidents a credit against the income taxes imposed by that state for taxes paid or payable to the state of residence. The provisions for returns filed on or after July 1, 2015, are effective through tax year 2023.

Starting with tax year 2018, the credit is calculated by multiplying a taxpayer's Louisiana income tax liability by a ratio, the numerator of which is the taxpayer's Louisiana tax table income attributable to other states on which tax has been paid, and the denominator of which is the taxpayer's total Louisiana tax table. The purpose of this credit is to allow taxpayers to deduct the income tax paid to other states on income also taxed by Louisiana so as not to subject the taxpayer to double taxation.

If a filing extension was granted prior to July 1, 2015, and the return filed after July 1, 2015, one-third of the reduced portion of the credit may be claimed on the taxpayer's return for each of the taxable years beginning during calendar years 2017, 2018, and 2019.

Legal Citation

R.S. 47:33

Origin

Acts 1946, No. 203, amended by Acts 2015, No. 109, Acts 2018, 2nd Ex. Sess., No. 6

Effective Date

1946

Beneficiaries

Louisiana resident trusts who derive taxable income from other states

Estimated Fiscal Effect	
FYE 6-24	FYE 6-25
\$3,557,000	\$3,628,000

The estimated revenue loss for FYE 6-24 and 6-25 does not reflect tax reform as provided by Acts 2021, No. 395.

{ Credits }

9. Contribution of Tangible Property of a Sophisticated & Technological Nature to Educational Institutions

A non-refundable credit is allowed for contributions of tangible property of a sophisticated and technological nature to educational institutions. For returns filed prior to July 1, 2015, the credit allowed is 40 percent of the property's value, or, in the case of sales below cost, 40 percent of the difference between the price received and the property's value, subject to the limitations prescribed in the statute. For returns filed on or after July 1, 2015, regardless of the tax year to which it relates, the credit allowed is for 29 percent, subject to the limitations prescribed in the statute. The purpose of this credit is to allow a tax credit to corporations, persons, estates, and trusts that donate, sell below cost, or contribute properties of a sophisticated and technological nature to educational institutions in the state of Louisiana.

If a filing extension was granted prior to July 1, 2015, and the return filed after July 1, 2015, one-third of the reduced portion of the credit may be claimed on the taxpayer's return for each of the taxable years beginning during calendar years 2017, 2018, and 2019.

Legal Citation

R.S. 47:37, R.S. 47:287.755

Origin

Acts 1983, No. 667, and Acts 1986, 1st Ex. Sess., No. 16; amended by Acts 1997, No. 658; Acts 2015, No. 125; Acts 2017, Nos. 400 and 403

Effective Date

January 1, 1984

Sunset Date

December 31, 2019

Beneficiaries

Educational institutions, students, teachers, the state as a whole, and donors who make a contribution of equipment

Estimated Fiscal Effect

This credit sunsetted December 31, 2019. No activity is anticipated.

10. Certain Refunds Issued by Utilities

Refunds made by utility companies resulting from denial of rate increases, may be credited against gross income. If a deduction from gross income would result in a net loss, the utility company may elect to take a non-refundable credit subject to certain limitations. For returns filed on or after July 1, 2015, regardless of the tax year to which it relates, the credit is equal to 72 percent of the income tax increase. The purpose of this credit is to accurately reflect the utility company's gross income.

If a filing extension was granted prior to July 1, 2015, and the return filed after July 1, 2015, one-third of the reduced portion of the credit may be claimed on the taxpayer's return for each of the taxable years during calendar years 2017, 2018, and 2019.

Legal Citation

R.S. 47:265, R.S. 47:287.664

Origin

Acts 1960, Nos. 1 and 210, amended by Acts 2015, No. 125; Acts 2017, No. 400

Effective Date

1960

Beneficiaries

Utility companies making refunds under these circumstances

Estimated Fiscal Effect

The effects of this credit have been replaced by the provisions of the net operating loss statute. (See R.S. 47:287.86.) Therefore, as long as §287.86 is valid, there should be no fiscal effect.

{ Credits }

11. Louisiana Work Opportunity

A non-refundable credit is allowed for a business that hires an eligible re-entrant. "Eligible re-entrant" means an inmate or former inmate who is eligible to participate and is actively participating in a work release program provided for in R.S. 15:711, 1111, 1199.9, or 1199.10 and meets all of the criteria provided for in R.S. 15:1199.7. The credit is equal to 5% of the total wages paid to an eligible re-entrant in an eligible job for twelve consecutive months following release of the eligible re-entrant from imprisonment. The credit is limited to \$2,500 per eligible re-entrant and is earned upon certification from the Department of Public Safety and Corrections or the applicable sheriff. Only one credit may be earned per eligible re-entrant and the credit may be carried forward for a period not to exceed five years.

Legal Citation

R.S. 47:287.750

Origin

Acts 2021, No. 453

Effective Date

June 23, 2021

Sunset Date

December 31, 2027

Beneficiaries

Businesses employing one or more eligible re-entrants

Administration

The purpose of this exemption is achieved in a fiscally effective manner.

Estimated Fiscal Effect

\$0; no activity is anticipated.

12. Employment of Certain First-Time Nonviolent Offenders

For returns filed prior to July 1, 2015, a non-refundable credit of \$200 per employee per year for a maximum of two years is allowed for employing certain first time non-violent offenders. For returns filed on or after July 1, 2015, regardless of the tax year to which it relates, the credit is for \$140 per employee. The offender must have successfully completed a court-ordered program and have worked 180 full-time days. The purpose of this credit is to encourage employment of first-time nonviolent offenders.

If a filing extension was granted prior to July 1, 2015, and the return filed after July 1, 2015, one-third of the reduced portion of the credit may be claimed on the taxpayer's return for each of the taxable years beginning during calendar years 2017, 2018, and 2019.

Legal Citation

R.S. 47:287.752

Origin

Acts 1994, 3rd Ex. Sess., No. 104, amended by Acts 1997, No. 658; Acts 2001, No. 1032; Acts 2005, No. 285; Acts 2015, No. 125; Acts 2016, 1st Ex. Sess., No. 29; Acts 2017, No. 400 and 403

Effective Date

1960

Effective Date

Taxable periods beginning on or after January 1, 1994

Sunset Date

December 31, 2019

Provision for Other Taxes

R.S. 47:297(O)

Beneficiaries

First-time nonviolent offenders who are employed by businesses that receive the credit and the companies and individuals who employ them

Estimated Fiscal Effect

This credit sunsetted December 31, 2019. No activity is anticipated.

{ Credits }

13. Bone Marrow Donor Expense

A non-refundable credit is allowed for 25 percent of certain expenses paid or incurred during the tax year by an employer to provide a program for employees who are potentially or who actually become bone-marrow donors for returns filed prior to July 1, 2015. For returns filed on or after July 1, 2015, regardless of the tax year to which it relates, the credit is allowed for 18 percent of qualified expenses. The purpose of this credit is to encourage bone marrow donation.

If a filing extension was granted prior to July 1, 2015, and the return filed after July 1, 2015, one-third of the reduced portion of the credit may be claimed on the taxpayer's return for each of the taxable years beginning during calendar years 2017, 2018, and 2019.

Legal Citation

R.S. 47:287.758

Origin

Acts 1992, No. 206, amended by Acts 2015, No. 125; Acts 2017, No. 400

Effective Date

August 21, 1992

Provision for Other Taxes

R.S. 47: 297(I)

Beneficiaries

Individuals who donate bone marrow and individuals who need bone-marrow transplants

Estimated Fiscal Effect

\$0; no activity is anticipated.

14. Pregnancy Related Death

A refundable income tax credit is given for the reasonable funeral and burial expenses associated with the pregnancy-related death of a Louisiana resident. The estate of the deceased can claim the credit. If the estate does not claim the credit, the individual who actually paid the funeral and burial expenses may claim the credit. The credit is for the actual reasonable funeral and burial expenses paid or \$5,000, whichever is less, and must be claimed for the taxable year in which the death occurred.

To qualify, the death must have occurred while pregnant, during labor and delivery, or within one year after child-birth from a pregnancy complication, a chain of events initiated by the pregnancy, or the aggravation of an unrelated condition by the normal effects of the pregnancy.

Legal Citation

R.S. 47:297.22

Origin

Acts 2021, No. 470

Effective Date

January 1, 2022

Beneficiaries

Individuals or estates who pay funeral and burial expenses for a pregnancy-related death

Estimated Fiscal Effect

See number 53, individual income tax section.

{ Credits }

15. Employment of the Previously Unemployed

A non-refundable credit is allowed for employment of each previously unemployed person in a qualified newly created full-time job and is allowed during the taxable period that the employee has completed one year of full-time service with the employer. The credit is in lieu of other job tax credits provided for in the law. The purpose of this credit is to encourage creation of new jobs, which will provide job opportunities for the previously unemployed. For returns filed prior to July 1, 2015, the credit is \$750 for each qualified new job and employee. For returns filed on or after July 1, 2015, regardless of the tax year to which it relates, the credit is \$540 for each qualified new job and employee.

If a filing extension was granted prior to July 1, 2015, and the return filed after July 1, 2015, one-third of the reduced portion of the credit may be claimed on the taxpayer's return for each of the taxable years beginning during calendar years 2017, 2018, and 2019.

Legal Citation

R.S. 47:6004

Origin

Acts 1989, No. 636, amended by Acts 2015, No. 125; Acts 2016, 1st Ex. Sess., No. 29; Acts 2017, No. 400

Effective Date

Taxable periods beginning on or after July 1, 1990

Repealed

Acts 2019, No. 202 for income tax periods beginning on or after January 1, 2019. However, taxpayers have five years to utilize the credit.

Beneficiaries

Corporations who hire previously unemployed Louisiana citizens as well as Louisiana citizens who benefit from new employment, production and income opportunities

Estimated Fiscal Effect

This credit is repealed as of December 31, 2018; however, any unused credits may still be used. No activity is anticipated.

16. Purchase of Qualified Recycling Equipment

A non-refundable credit is allowed for the purchase of new recycling manufacturing or process equipment and/or qualified service contracts. If the equipment is sold before the total credit is claimed, the credit otherwise allowable may be claimed in the tax year of the sale, and any unused credit is canceled for future periods.

The amount of the credit is computed at 20 percent of the cost of the equipment, less other tax credits received for the purchase of the equipment, but may not exceed 50 percent of the tax liability before the credit for returns filed prior to July 1, 2015. Total credits certified by the secretary of The Department of Environment Quality in any calendar year shall not exceed five million dollars. For returns filed on or after July 1, 2015, regardless of the tax year to which it relates, the credit is allowed for 14.4 percent of the qualifying purchase or contract. For tax years beginning on or after January 1, 2017, the credit is allowed is for 14 percent. The total credits certified in any calendar year shall not exceed \$3.6 million.

If a filing extension was granted prior to July 1, 2015, and the return filed after July 1, 2015, one-third of the reduced portion of the credit may be claimed on the taxpayer's return for each of the taxable years beginning during calendar years 2017, 2018, and 2019.

Legal Citation

R.S. 47:6005

Origin

Acts 1991, Nos. 359 and 1052, amended by Acts 2005, No. 319; Acts 2015, No. 125; Acts 2017, No. 400

Effective Date

Reestablished June 30, 2005

Beneficiaries

Individuals who invest in qualifying equipment in the state as well as Louisiana citizens who benefit from an improved environment

Estimated Fiscal Effect

\$0; this credit has been inactive. No future activity is anticipated.

{ Credits }

17. Donations to Assist Qualified Playgrounds

A non-refundable tax credit is allowed for donations to assist qualified playgrounds in certain economically depressed areas. The donation may be in the form of cash, equipment, goods, or services. The purpose of this credit is to encourage donations to qualifying playgrounds. For returns filed prior to July 1, 2015, the credit is equal to the lesser of \$1,000 or one-half the value of the donation. For returns filed on or after July 1, 2015, regardless of the tax year to which it relates, the credit is equal to the lesser of \$720 or 36 percent of the value of the donation.

If a filing extension was granted prior to July 1, 2015, and the return filed after July 1, 2015, one-third of the reduced portion of the credit may be claimed on the taxpayer's return for each taxable years beginning during calendar years 2017, 2018, and 2019.

Legal Citation

R.S. 47:6008

Origin

Acts 1992, No. 898, amended by Acts 1997, No. 658; Acts 2002, No. 11; Acts 2015, No. 125; Acts 2016, 1st Ex. Sess., No. 29; Acts 2017, No. 400

Effective Date

Tax periods beginning after December 31, 1992

Beneficiaries

Economically depressed areas benefit from this credit, which should help to improve the quality of life of the residents.

Estimated Fiscal Effect

\$0; this credit has been inactive. No future activity is anticipated.

18. Louisiana Basic Skills Training

For returns filed prior to July 1, 2015, trusts are allowed a non-refundable credit of \$250 per qualified employee who participates in a basic skills training program at an accredited school. The credit cannot exceed \$30,000 for any single business in a particular year. For returns filed on or after July 1, 2015, regardless of the tax year to which it relates, the credit is allowed for \$180 per qualified employee and is limited to \$21,600 for any single business or industry enterprise in a particular tax year. Basic skills training means any employer-paid training for qualified employees that enhances the employees' reading, writing, or mathematical skills to at least a twelfth grade level. The purpose of this credit is to encourage corporations to provide basic skills training, which will result in a more educated workforce.

If a filing extension was granted prior to July 1, 2015, and the return filed after July 1, 2015, one-third of the reduced portion of the credit may be claimed on the taxpayer's return for each of the taxable years beginning during calendar years 2017, 2018, and 2019.

Legal Citation

R.S. 47:6009

Origin

Acts 1992, No. 1098, amended by Acts 2015, No. 125; Acts 2016 1st Ex. Sess., No. 29; Acts 2017, No. 400

Effective Date

July 1, 1993

Repealed

Acts 2019, No. 202 for income tax periods beginning on or after January 1, 2019. However, taxpayers have two years to utilize the credit.

Beneficiaries

Companies who provide qualified training to employees as well as Louisiana employees who benefit from improved skills

Estimated Fiscal Effect

This credit is repealed as of December 31, 2018.

{ Credits }

19. Debt Issuance Costs

An economic development corporation is allowed a non-refundable credit equal to the filing fee paid to the Louisiana Bond Commission for the preparation and issuance of bonds for returns filed prior to July 1, 2015. For returns filed on or after July 1, 2015, regardless of the tax year to which it relates, the credit is equal to 72 percent of the filing fee paid. The credit is taken in the taxable period in which the expenses were incurred.

If a filing extension was granted prior to July 1, 2015, and the return filed after July 1, 2015, but before June 30, 2018, one-third of the reduced portion of the credit may be claimed on the taxpayer's return for each of the taxable years beginning during calendar years 2017, 2018, and 2019.

Legal Citation

R.S. 47:6017

Origin

Acts 2002, No. 78, amended by Acts 2015, No. 125; Acts 2016, 1st Ex. Sess., No. 29; Acts 2017, No. 400

Effective Date

June 25, 2002

Beneficiaries

Economic development corporations

Estimated Fiscal Effect

\$0; this credit has been inactive. No future activity is anticipated.

20. Donations of Materials, Equipment, or Instructors Made to Certain Training Providers

A non-refundable credit is allowed for donations of materials, equipment, or instructors made to training providers, vocational/technical schools, apprenticeship programs registered with the Louisiana Workforce Commission, or community colleges within the state. For returns filed prior to July 1, 2015, the credit is for one-half the value of the materials, equipment, or services donated. For returns filed on or after July 1, 2015, regardless of the tax year to which it relates, the credit is for 36 percent of the value. The tax credit, when combined with other tax credits, cannot exceed 20 percent of the employer's tax liability for any taxable year.

If a filing extension was granted prior to July 1, 2015, and the return filed after July 1, 2015, one-third of the reduced portion of the credit may be claimed on the taxpayer's return for each of the taxable years beginning during calendar years 2017, 2018, and 2019.

Legal Citation

R.S. 47:6012

Origin

Acts 1998, No. 30, amended by Acts 2002, No. 11; Acts 2015, No. 125; Acts 2017, No. 400

Effective Date

June 24, 1998

Sunset Date

December 31, 2000

Reestablished

August 15, 2002, for taxable periods beginning after December 31, 2002

Beneficiaries

Individuals who take the tax credit and the citizens of the state that benefit from better equipped training facilities

Estimated Fiscal Effect

\$0; no activity is anticipated.

{ Credits }

21. Rehabilitation of Historic Structures

A non-refundable credit is allowed for the eligible cost and expenses incurred during the rehabilitation of a historic structure located in either a downtown development or a cultural district, or contributing to the National Register of Historic Places. Eligible structures must be nonresidential real property or residential rental property. The credit is 25 percent for eligible costs and expenses of the rehabilitation incurred prior to January 1, 2018; 20 percent for eligible costs and expenses incurred on or after January 1, 2018, but prior to January 1, 2023; and 25 percent for eligible costs and expenses incurred on or after January 1, 2023. Additionally, for qualifying properties located in a rural area, the credit is 35 percent of the eligible costs and expenses incurred on or after January 1, 2023. No taxpayer or affiliate shall claim more than five million dollars of credit per year for any number of structures rehabilitated within a particular downtown development or a cultural district. The credit is earned only in the year in which the property attributable to the expenditures is placed in service.

For Part 2 applications received by the Department of Culture, Recreation and Tourism (CRT) on or after January 1, 2021, no more than \$125 million in credits can be certified per calendar year.

Legal Citation

R.S. 47:6019

Origin

Acts 2002, No. 60, amended by Acts 2004, 1st Ex. Sess., No. 12; Acts 2005, No. 439; Acts 2007, No. 182 and 298; Acts 2009, No. 444; Acts 2011, No. 409; Acts 2013, Nos. 263 and 418; Acts 2015, No. 108; Acts 2017, No. 403; Acts 2020, 1st Ex. Sess., No. 25; Acts 2023, No. 426

Effective Date

July 1, 2002 and taxable periods beginning January 1, 2008 or a cultural district

Sunset Date

Taxable periods ending prior to January 1, 2029. However, taxpayers have five years to utilize the credit.

Beneficiaries

Individuals or businesses rehabilitating a qualified historic structure

Estimated Fiscal Effect	
FYE 6-24	FYE 6-25
\$1,441,000	\$1,441,000

The estimated revenue loss for FYE 6-24 and 6-25 does not reflect tax reform as provided by Acts 2021, No. 395.

22. Youth Jobs

A non-refundable credit is allowed for a business that hires one or more eligible youths on or after July 1, 2021. "Eligible youths" means an individual who has attained the age of 16 but has not yet attained the age of 24, is unemployed prior to being hired by a business applying for the credit, will be working a full-time or part-time position that pays wages that are equivalent to the wages paid for similar jobs, with adjustments for experience or training, and meets at least one of other enumerated criteria. The credit is equal to \$1,250 for each eligible youth hired in a full-time position and \$750 for each eligible youth hired in a part-time position. The credit is capped at \$5 million per calendar year.

Legal Citation

R.S. 47:6028

Origin

Acts 2021, No. 454

Effective Date

June 23, 2021

Sunset Date

June 30, 2027

Beneficiaries

Businesses hiring one or more eligible youths

Administration

The purpose of this exemption is achieved in a fiscally effective manner.

Estimated Fiscal Effect

See number 41, corporation income tax section.

{ Credits }

23. Apprenticeship (2022)

A non-refundable credit is allowed for a business that hires an eligible apprentice. An "Eligible Apprentice" means: 1.) a person who has entered into a written apprenticeship agreement with an employer or an association of employers pursuant to a registered apprenticeship program provided for in Chapter 4 of Title 23 of LA Revised Statutes of 1950; or 2.) is enrolled in a training program accredited by the National Center for Construction Education and Research which has no less than four levels of training and no less than 500 hours of instruction. For each eligible apprentice employed for a minimum of 250 hours, the credit is equal to \$1.25 per hour of employment for a maximum credit of \$1,250 per eligible apprentice. The credit may be carried forward for a period no to exceed five years. The credit is capped at \$2 million dollars per calendar year.

Legal Citation

R.S. 47:6033

Origin

Acts 2021, No. 454

Effective Date

Taxable periods beginning after December 31, 2021

Beneficiaries

Businesses employing one or more eligible apprentices

Administration

The purpose of this exemption is achieved in a fiscally effective manner.

Estimated Fiscal Effect

See number 41, corporation income tax section.

24. Donations to Qualified Foster Care Organizations

A non-refundable credit is allowed for taxpayers who make donations to a qualified foster care organization during the taxable year. The credit is equal to the amount of the donation used by the foster care organization to provide services to qualified individuals, or \$50,000, whichever is less. The maximum amount of credit that may be granted in the aggregate in any calendar year is \$500,000. The credit may be combined with any federal tax credit or deduction earned for the same donation. Unused credits may be carried forward for up to five subsequent years.

Legal Citation

R.S. 47:6042

Origin

Acts 2021, No. 378

Effective Date

For donations made on or after January 1, 2022

Beneficiaries

Taxpayers who donate funds to qualified foster care organizations

Estimated Fiscal Effect

See number 43, corporation income tax section.

{ Credits }

25. Apprenticeship (2007)

A non-refundable credit is allowed for employers for employing eligible apprentices. The credit is equal to one dollar for each hour of employment of each eligible apprentice, not to exceed 1,000 hours for each eligible apprentice. An eligible apprentice is a person who has entered into a written apprentice agreement with an employer or an association of employers pursuant to a registered apprenticeship program or a person who is enrolled in a training program accredited by the National Center for Construction Education and Research that has no less than four levels of training and no less than 500 hours of instruction.

Legal Citation

R.S. 47:6033

Origin

Acts 2007, No. 472, amended by Acts 2011, No. 126

Effective Date

July 11, 2007 for taxable periods beginning after December 31, 2007

Repealed

Acts 2015, No. 357, effective June 29, 2015. However, tax-payers have ten years to utilize credit.

Beneficiaries

Employers of eligible apprentices

Estimated Fiscal Effect

This credit is repealed as of June 29, 2015; however, any unused credits may still be used. No activity is anticipated.

26. Donations to Eligible Maternal Wellness Centers

A non-refundable credit is allowed for taxpayers who make a donation to an eligible wellness center as defined in R.S. 47:6112(1). The credit is equal to 50 percent of the donation and cannot exceed 50 percent of the taxpayer's tax liability. The amount of credits granted by the Department of Revenue is capped at \$5 million per calendar year and will be granted on a first-come, first-serve basis. No more than 20 percent of the credits available can be allocated to a single maternal wellness center.

Legal Citation

R.S. 47:6113

Origin

Acts 2023, No. 437

Effective Date

For donations made on or after January 1, 2025

Sunset Date

December 31, 2030

Beneficiaries

Taxpayers who donate funds to an eligible maternal wellness center

Estimated Fiscal Effect

The Department is unable to estimate the fiscal effect of this credit; the credit is effective for tax year 2025, which will be first filed in FYE 6-26.

{ Credits }

27. Donations to School Tuition Organization

A non-refundable credit is available for taxpayers who donate to certain school tuition organizations (STO). The credit is equal to the amount of the donation used by the STO to fund a scholarship, not including any administrative costs paid by the donation. The credit is earned when the donation is made.

Legal Citation

R.S. 47:6301

Origin

Acts 2017, No. 377

Effective Date

January 1, 2018

Beneficiaries

Taxpayers that make such donations and low-income students that receive such scholarships

Estimated Fiscal Effect

Estimated Fiscal Effect	
FYE 6-24	FYE 6-25
\$17,000	\$18,000

28. Inventory Tax/Ad Valorem Tax

A refundable tax credit is allowed for ad valorem taxes paid to political subdivisions on inventory held by manufacturers, distributors, and retailers for returns filed prior to July 1, 2015. For returns filed on or after July 1, 2015, but before July 1, 2016, regardless of the tax year to which it relates, the credit allowed is equal to 100 percent of the ad valorem taxes paid if the amount paid is less than \$10,000. If the ad valorem taxes paid are \$10,000 or more, only 75 percent of the excess credit over tax can be refunded with the remaining 25 percent carried forward for five years.

For returns filed on or after July 1, 2016:

- Groups of affiliated companies are required to be treated as one taxpayer for purposes of the limitations on refundability.
- If the total amount eligible for the credit is less than or equal to \$500,000, 100 percent of any excess credit is refundable, and for total eligible amounts above \$500,000, 75 percent of any excess credit up to a maximum of \$750,000 is refundable.
- For new business entities formed or first registered to do business in Louisiana after April 15, 2016, if the total amount eligible for the credit is less than \$10,000, 100 percent of any excess credit is refundable, and for total eligible amounts \$10,000 or more, 75 percent of any excess credit up to a maximum of \$750,000 is refundable.
- The credit is non-refundable for taxes paid on inventory by any manufacturer who claimed the property tax exemption under the Industrial Tax Exemption Program (ITEP) during the same year the inventory taxes were paid, and for taxes paid by any company related to such manufacturer on inventory that is related to the business of such manufacturer.

For tax periods beginning on or after January 1, 2016, certain property held by persons engaged in the short term rental of such items qualifies for the credit. For returns filed on or after July 1, 2017, only taxpayers that are included on the same consolidated federal income tax return are required to combine their inventory taxes paid in order to determine the amount of the excess credit that is refundable.

For taxable years ending after December 31, 2020, the carryover period for the non-refundable portion has increased from five (5) years to 10 years.

Taxpayers who make payment of ad valorem taxes after December 31, 2020, and before April 16, 2021, may elect to treat these payments as having been made on December 31, 2020, for purposes of the credit. For the 2020 tax year only, taxpayers, including members included in a consolidated federal tax return that are treated as one taxpayer, who

{ Credits }

28. Inventory Tax/Ad Valorem Tax (continued)

employed a minimum of 100 full-time employees at each location in the state for whom withholding tax was remitted to LDR for at least one month within each of the first three quarters of calendar year 2020 and the total amount eligible for the credit is less than or equal to \$1 million, 100 percent of any excess credit is refundable. Act 59 does not apply to any manufacturer who claimed the property tax exemption under ITEP during the same year the inventory taxes were paid.

Legal Citation

R.S. 47:6006

Origin

Acts 1991, No. 153, amended by Acts 1994, No. 28; Acts 2002, No. 11; Acts 2005, No. 363; Acts 2015, No. 133; Acts 2016, 2nd Ex. Sess., Nos. 4 and 5; Acts 2017, Nos. 338 and 385; Acts 2020, 2nd Ex. Sess., Nos. 50, 56, and 59

Effective Date

July 1, 1992

Beneficiaries

Corporations that are manufacturers, distributors, and retailers paying ad valorem taxes on inventory

Estimated Fiscal Effect	
FYE 6-24	FYE 6-25
\$2,290,000	\$2,336,000

29. Ad Valorem Tax on Natural Gas

A refundable tax credit is allowed for the amount of ad valorem taxes paid to political subdivisions of Louisiana on natural gas held, used, or consumed in providing natural gas storage services or operating natural gas storage facilities for returns filed prior to July 1, 2015. For returns filed on or after July 1, 2015, but before July 1, 2016, regardless of the tax year to which it relates, the credit allowed is equal to 100 percent of the ad valorem taxes paid if the amount paid is less than \$10,000. If the ad valorem taxes paid are \$10,000 or more, only 75 percent of the excess credit over tax can be refunded with the remaining 25 percent carried forward for five years.

For returns filed on or after July 1, 2016:

- Groups of affiliated companies are required to be treated as one taxpayer for purposes of the limitations on refundability.
- If the total amount eligible for the credit is less than or equal to \$500,000, 100 percent of any excess credit is refundable, and for total eligible amounts above \$500,000, 75 percent of any excess credit up to a maximum of \$750,000 is refundable.
- For new business entities formed or first registered to do business in Louisiana after April 15, 2016, if the total amount eligible for the credit is less than \$10,000, 100 percent of any excess credit is refundable, and for total eligible amounts \$10,000 or more, 75 percent of any excess credit up to a maximum of \$750,000 is refundable.

For returns filed on or after July 1, 2017, only taxpayers that are included on the same consolidated federal income tax return are required to combine their taxes paid in order to determine the amount of the excess credit that is refundable.

For taxable years ending after December 31, 2020, the carryover period for the non-refundable portion has increased from five (5) years to 10 years.

Taxpayers who make payment of ad valorem taxes after December 31, 2020, and before April 16, 2021, may elect to treat these payments as having been made on December 31, 2020, for purposes of the credit. For the 2020 tax year only, taxpayers, including members included in a consolidated federal tax return that are treated as one taxpayer, who employed a minimum of 100 full-time employees at each location in the state for whom withholding tax was remitted to LDR for at least one month within each of the first three quarters of calendar year 2020 and the total amount eligible for the credit is less than or equal to \$1 million, 100 percent of any excess credit is refundable. Act 59 does not apply to any manufacturer who claimed the property tax exemption under ITEP during the same year the inventory taxes were paid.

{ Credits }

29. Ad Valorem Tax on Natural Gas (continued)

Legal Citation

R.S. 47:6006

Origin

Acts 2005, No. 363, amended by Acts 2015, No.133; Acts 2016, 2nd Ex. Sess., No. 4; Acts 2017, Nos. 338 and 385; Acts 2020, 2nd Ex. Sess., Nos. 50, 56, and 59

Effective Date

August 15, 2005

Beneficiaries

Corporations paying ad valorem taxes on natural gas held, used, or consumed in providing natural gas storage services or operating natural gas storage facilities

Estimated Fiscal Effect

\$0; no activity is anticipated.

30. Ad Valorem Tax on Offshore Vessels

A refundable credit is allowed for ad valorem taxes paid on vessels that operate principally in Outer Continental Shelf Lands Act Waters. To qualify for the credit, the taxpayer must certify to the assessor that the vessel operated principally in outer continental shelf waters within the calendar year immediately before the tax year of assessment of the vessel and the ad valorem tax must have been paid to the political subdivision without protest. However, for taxable periods beginning on or after January 1, 2018, a taxpayer who pays the ad valorem tax under protest must notify the Department of Revenue within five business days of the date that the lawsuit is filed. The credit is equal to 100 percent of the taxes paid.

Taxpayers who make payment of ad valorem taxes after December 31, 2020, and before April 16, 2021, may elect to treat these payments as having been made on December 31, 2020, for purposes of the credit.

Legal Citation

R.S. 47:6006.1

Origin

Acts 1994, 3rd Ex. Sess., No. 59, amended by Acts 2002, No. 11; Acts 2017, No. 418; Acts 2020, 2nd Ex. Sess., No. 56

Effective Date

July 7, 1994

Beneficiaries

Corporations paying ad valorem taxes on vessels operating in Outer Continental Shelf Lands Act Waters

Estimated Fiscal Effect		
FYE 6-24	FYE 6-25	
\$400,000	\$408,000	

{ Credits }

31. Ad Valorem Tax Paid by Certain Telephone Companies

A refundable credit is allowed for 40 percent of the total ad valorem taxes paid to Louisiana political subdivisions by telephone companies on their public service properties which are assessed by the Louisiana Tax Commission at 25 percent of fair market value pursuant to R.S. 47:1854.

Taxpayers who make payment of ad valorem taxes after December 31, 2020, and before April 16, 2021, may elect to treat these payments as having been made on December 31, 2020, for purposes of the credit.

Legal Citation

R.S. 47:6014

Origin

Acts 2000, No. 22; Acts 2002, No. 11; Acts 2005, No. 266; Acts 2007, No. 358; Acts 2015, No. 357; Acts 2020, 2nd Ex. Sess., No. 56

Effective Date

Tax years ending on or after December 31, 2001

Beneficiaries

Telephone companies and the public they serve

Estimated Fiscal Effect

\$0; no activity is anticipated.

32. Purchases from Prison Industry Enhancement Contractors

For returns filed prior to July 1, 2015, a refundable credit is allowed for the state sales and use taxes paid on purchases of specialty apparel items from a Private Sector Prison Industry Enhancement (PIE) contractor. For returns filed on or after July 1, 2015, regardless of the tax year to which it relates, a credit is allowed for 72 percent of the state sales and use taxes paid on purchases of specialty apparel items from a PIE contractor. PIE contractors use inmate labor to produce items for sale and then pay 30 percent of the salary paid to the inmates back to the state.

If a filing extension was granted prior to July 1, 2015, and the return filed after July 1, 2015, one-third of the reduced portion of the credit may be claimed on the taxpayer's return for each of the taxable years beginning during calendar years 2017, 2018, and 2019.

Legal Citation

R.S. 47:6018

Origin

Acts 2002, No. 32, amended by Acts 2007, No. 466; Acts 2015, No. 125; Acts 2017, No. 400

Effective Date

Taxable periods beginning on or after December 31, 2002

Reestablished

Taxable periods beginning on or after January 1, 2007

Beneficiaries

Private Sector Prison Industry Enhancement contractors and individuals who purchase items from them

Estimated Fiscal Effect

\$0; no activity is anticipated.

{ Credits }

33. LA Citizens Property Insurance Corporation Assessment

A refundable credit is allowed for the amount of surcharges, market equalization charges, or assessments paid as a result of the assessments levied by the Louisiana Citizens Property Insurance Corporation due to Hurricanes Katrina and Rita. This credit is available to taxpayers who paid the assessments as a part of their property's insurance premium. For returns filed prior to July 1, 2015, the credit is equal to 100 percent of the assessment paid. For returns filed on or after July 1, 2015, the credit is for 72 percent of the assessment paid. For taxable periods beginning on or after January 1, 2016, the credit is 25 percent.

If a filing extension was granted prior to July 1, 2015, and the return filed after July 1, 2015, one-third of the reduced portion of the credit may be claimed on the taxpayer's return for each of the taxable years beginning during calendar years 2017, 2018, and 2019.

Legal Citation

R.S. 47:6025

Origin

Acts 2006, 2nd Ex. Sess., No. 4, amended by Acts 2007, No. 382; Acts 2015, No. 125; Acts 2016, 2nd Ex. Sess., No. 9; Acts 2017, Nos. 400 and 403

Effective Date

Taxable periods beginning on or after January 1, 2006

Sunset Date

December 31, 2019

Beneficiaries

Taxpayers who have paid the assessments levied by the LA Citizens Property Insurance Corporation

Estimated Fiscal Effect

This credit sunsetted December 31, 2019.

34. Solar Energy System

As of January 1, 2017, a refundable credit is allowed for taxpayers who purchased and installed, through a lease with the residence owner, a solar electric system at a single-family detached residence located in the state. Only one credit is allowed per residence including prior installations for which a credit was received. The credit is equal to 38 percent of the first \$20,000 of the cost of such system. For the purpose of determining the amount of the credit on leased systems, the cost of a system is limited to no more than \$2 per watt. Since the system is limited to providing for no more than six kilowatts of energy, the maximum credit base for leased systems is \$12,000. The credit may be used in addition to any federal tax credits earned for the same system, except that, a taxpayer may not receive any other state tax credit, exemption, exclusion, deduction, or any other tax benefit for property for which a tax credit has been received under this Section. Only one tax credit is available for any eligible system and use of the credit must be disclosed when the property is sold.

The cap on the credit for non-leased systems has been reached for FYE 6-16, 6-17 and 6-18. The cap on the credit for leased systems has been reached for FYE 6-15. Act 413 of the 2017 Regular Session provides for payment of solar tax credit claims in annual installments for eligible taxpayers who were denied or would have been denied as a result of the credit cap provisions imposed by Act 131 of the 2015 Regular Session. The annual installments will be paid in equal parts over three fiscal years beginning in FYE 6-18 and ending in FYE 6-20.

Fiscal Year	Leased	Non-Leased
2014-2015	\$19 million	No cap
2015-2016	\$10 million	\$10 million
2016-2017	\$10 million	\$10 million
2017-2018	\$5 million	\$5 million

Legal Citation

R.S. 47:6030

Origin

Acts 2007, No. 371, amended by Acts 2009, No. 467; Acts 2013, No. 428; Acts 2015, No. 131; Acts 2017, No. 413

Effective Date

January 1, 2008

Sunset Date

December 31, 2015

Beneficiaries

Taxpayers installing solar energy systems on their property

Estimated Fiscal Effect

This credit sunsetted December 31, 2015.

{ Credits }

35. Milk Producers

A refundable credit is allowed for resident taxpayers engaged in the business of producing milk for sale. The credit is allowed when the USDA Uniform Price in Federal Order Number 7 drops below the announced production price established by the Department of Agriculture and Forestry at any time during the calendar year. Qualified taxpayers are eligible for tax credits based on the production and sale of milk below the announced production price over a calendar year.

The Department of Health must certify to the Department of Revenue, by January 31 of the following year, which milk producers are eligible to receive the credits. Any producer not certified by the Department of Health will not be entitled to the credits. For returns filed prior to July 1, 2015, the credits allowed for each milk producer may not exceed \$30,000 per calendar year, and the total amount of tax credits allowed for all producers may not exceed \$2.5 million per calendar year. For returns filed on or after July 1, 2015, regardless of the tax year to which it relates, the credits allowed for each milk producer may not exceed \$21,600 per calendar year, and the total amount of tax credits allowed for all producers may not exceed \$1.8 million per calendar year.

If a filing extension was granted prior to July 1, 2015, and the return filed after July 1, 2015, one-third of the reduced portion of the credit may be claimed on the taxpayer's return for each of the taxable years beginning during calendar years 2017, 2018, and 2019.

Legal Citation

R.S. 47:6032

Origin

Acts 2007, No. 461, amended by Acts 2015, No. 125; Acts 2017, No. 400

Effective Date

January 1, 2007

Beneficiaries

Resident taxpayers engaged in the business of producing milk for sale

Estimated Fiscal Effect

\$0; no activity is anticipated.

36. Conversion of Vehicles to Alternative Fuel

A refundable credit is allowed for the cost of the qualified clean burning motor vehicle fuel property for the taxable period in which the property is purchased and installed provided the motor vehicle is registered in Louisiana. The purpose of this credit is to provide an incentive to persons or corporations to invest in qualified clean-burning motor vehicle fuel property.

For returns filed prior to July 1, 2015, the credit is for 50 percent of the cost of the qualified property. If the taxpayer purchases a new motor vehicle equipped with qualified clean burning motor vehicle fuel property and is unable to or elects not to determine the exact cost attributable to the property, the taxpayer may claim a credit equal to 10 percent of the cost of the motor vehicle or \$3,000, whichever is less.

For purchases made July 1, 2015 through June 21, 2017, the credit is for 36 percent of the cost of the qualified property. If the taxpayer purchases a new motor vehicle equipped with qualified property and is unable to or elects not to determine the exact cost attributable to the property, the taxpayer may claim a credit equal to 7.2 percent of the cost of the motor vehicle or \$1,500, whichever is less.

For purchases installed in a vehicle conversion or building of fueling stations after June 21, 2017, the credit is 30 percent of the cost. For qualifying new vehicles purchased on or after June 22, 2017, but before June 26, 2017, the credit is for 7.2 percent of the cost of the qualified vehicle or \$1,500, whichever is less. For qualifying new vehicles purchased on or after June 26, 2017, the credit is equal to 10 percent of the cost of the qualified vehicle or \$2,500, whichever is less. For all purchases of qualified clean-burning motor fuel property on or after January 1, 2018, the credit is non-refundable.

If a filing extension was granted prior to July 1, 2015, and the return filed after July 1, 2015, one-third of the reduced portion of the credit may be claimed on the taxpayer's return for each of the taxable years beginning during calendar years 2017, 2018, and 2019.

Legal Citation

R.S. 47:6035

Origin

Acts 2009, No. 469, amended by Acts 2015, No. 125; Acts 2017, Nos. 325, 400 and 403; Acts 2021, No. 385

Effective Date

January 1, 2009

Sunset Date

July 1, 2021 for new purchases and conversions. December 31, 2021 for property that is directly related to the delivery of an alternative fuel into the fuel tank of a motor vehicle propelled by an alternative fuel.

Beneficiaries

Owners purchasing qualified clean burning motor vehicle fuel property

Estimated Fiscal Effect

This credit sunsetted December 31, 2021.

{ Credits }

37. COVID-19 Pandemic ATC License

A refundable credit is allowed for the amount of the 2020 annual state license and permit fees imposed by Alcohol and Tobacco Control ("ATC") paid by a business such as a bar that is licensed to sell or serve alcoholic beverages for consumption on their premises by paying customers.

The credit is equal to the amount paid for the annual state license and permit fees that is attributable to any calendar month, or fraction thereof, during 2020 that the permit holder was required to temporarily close operations pursuant to Proclamation Number 30 JBE 2020, or any subsequent proclamation declaring the existence of a statewide COVID-19 public health emergency. For purposes of this credit, a business qualifies for the credit for the months they were not able to exercise their ATC permit to sell alcohol.

Legal Citation

R.S. 47:6041

Origin

Acts 2020 2nd Ex. Sess., No. 60

Effective Date

November 5, 2020 for taxable periods beginning on January 1, 2020, through December 31, 2020.

Beneficiaries

Owners or operators of establishments licensed to sell or serve alcoholic beverages for consumption on their premises by paying customers that were required to temporarily close operations due to COVID-19

Estimated Fiscal Effect

This credit sunsetted December 31, 2020.

38. Restaurant Recycling of Oyster Shells

A refundable credit is allowed for restaurants that donate oyster shells for use in benefitting the environment. The credit is equal to \$1 per 50 pounds of oyster shell material donated or \$2,000, whichever is less. To qualify, the oyster shells must be donated to the Oyster Shell Recycling Program of the Coalition to Restore Coastal Louisiana or any other oyster shell recycling program or activity designated as an approved program or activity. The amount of credits granted by the Department of Revenue is capped at \$100,000 per calendar year and will be granted on a first-come, first-serve basis.

Legal Citation

R.S. 47:6043

Origin

Acts 2023, No. 404

Effective Date

Taxable periods beginning on or after January 1, 2024

Sunset Date

December 31, 2028

Beneficiaries

Restaurants that donate oyster shells as well as Louisiana citizens who benefit from an improved environment

Estimated Fiscal Effect

The Department is unable to estimate the fiscal effect of this credit; the credit is effective for tax year 2024, which will be first filed in FYE 6-25.

{ Rebate }

39. Donations to School Tuition Organization

A rebate is available for taxpayers who donate to certain school tuition organizations (STO). In order to qualify to receive the rebate the taxpayer must file an income tax return with LDR. The rebate is equal to the amount of the donation used by the STO to fund a scholarship, not including any administrative costs paid by the donation. Rebates will be claimed and paid after the conclusion of the school year after receiving certification by the STO and the Department of Education.

Act 377 of the 2017 Legislative Session changed the rebate to a non-refundable credit for donations made on or after January 1, 2018.

Legal Citation

R.S. 47:6301

Origin

Acts 2012, No. 25, amended by Acts 2017, No. 377

Effective Date

Effective for donations made January 1, 2013 through December 31, 2017

Beneficiaries

Taxpayers that make such donations and low-income students that receive such scholarships

Estimated Fiscal Effect

This rebate is effective for donations made on or before December 31, 2017.

{ Exemptions Required by the State Constitution or Federal Law }

40. Federal Income Tax Deduction

A deduction is allowed for federal income taxes paid on income taxed by Louisiana. The purpose of this deduction is to reduce the corporate income tax burden.

On November 13, 2021, Constitutional Amendment No. 2 was adopted and the mandatory deduction for federal income taxes paid was reclassified as permissive and subject to legislative control. Acts 2021, No. 395 repealed the deduction for tax periods beginning on or after January 1, 2022.

Legal Citation

La. Const., art. VII, Part I, § 4(A), R.S. 47:55, R.S. 47:241, R.S. 47:287.85, R.S. 47:300.6(A), R.S. 47:300.7(A)

Origin

1974 Constitution and Acts 1974, No. 188, amended by Acts 2021, No. 134 and 395

Effective Date

July 12, 1974

Beneficiaries

All corporate taxpayers that paid federal income tax

Estimated Fiscal Effect		
FYE 6-24	FYE 6-25	
\$5,000,000	\$1,250,000	

{ Exemptions Required by the State Constitution or Federal Law }

41. Interest on United States Government Obligations

Interest and dividends from obligations issued directly by the U.S. government such as Treasury bills, U.S. savings bonds and U.S. agency obligations are exempt from Louisiana state income tax under R.S. 47:300.6 and 300.7. Also, interest and dividends from U.S. government obligations are prohibited from state taxation by 31 U.S.C. Section 3124(a) which states in part, "stocks and obligations of the United States Government are exempt from taxation by a State or political subdivision of a State. The exemption applies to each form of taxation that would require the obligation, the interest on the obligation or both, to be considered in computing a tax."

Legal Citation

31 U.S.C. Section 3124(a), R.S. 47:300.6(B)(2)(a), R.S. 47:300.7(C)(2)(a)

Beneficiaries

The U.S. government and the individuals and entities that invest in their obligations

Estimated Fiscal Effect		
FYE 6-24	FYE 6-25	
\$174,000	\$165,000	

Individual Income Tax Exemptions

{ Introduction }

Louisiana's individual income tax was first imposed in 1934. The tax is assessed on a resident individual's income derived from all sources and a nonresident individual's income derived from Louisiana sources. Resident individuals are allowed a credit for income tax paid to other states on income that is also taxed by Louisiana.

Like other states that impose a personal income tax, Louisiana closely follows the federal system utilizing the federal definition of income and deductions with certain modifications. Louisiana tax-table income is a modified federal adjusted gross income less federal income taxes paid for tax periods beginning before January 1, 2022, and a modified federal adjusted gross income for tax periods beginning on or after January 1, 2022.

The income tax base is partially diminished by a combined personal exemption/standard deduction of \$4,500 for single filers and married taxpayers filing separately or \$9,000 for married taxpayers filing jointly, head-of-household filers, and qualifying widowers. Additional \$1,000 deductions are given for each dependent and each taxpayer who is blind or 65 years of age or older.

Any resident, nonresident, or part-year resident required to file a tax return must do so by the fifteenth day of the fifth month after the close of their taxable year. Beginning with tax year 2022, all individual income tax filers receive an automatic filing extension of six months.

Legal Citations

R.S. 47:21 through 47:285, R.S. 47:290 through 47:299

Tax Base

For tax periods beginning before January 1, 2022, the tax base is comprised of federal adjusted gross income less federal income tax and the portion of federal itemized deductions that were in excess of the federal standard deduction with adjustments for other modifications to federal adjusted gross income.

For tax periods beginning on or after January 1, 2022, the tax base is comprised of federal adjusted gross income less the portion of federal itemized deductions for medical expenses that were in excess of the federal standard deduction with adjustments for other modifications to federal adjusted gross income.

Tax Rate

Tax tables are used to determine tax liability using rates as follows:

	Effective for taxable periods beginning after December 31, 2002	Effective for taxable periods beginning after December 31, 2008	Effective for taxable periods beginning after December 31, 2021
34 . 1 . 1	2% on the first \$25,000	2% on the first \$25,000	1.85% on the first \$25,000
Married couple filing joint return or	4% on the next \$25,000	4% on the next \$75,000	3.5% on the next \$75,000
qualifying widow	6% on the taxable income above \$50,000	6% on the taxable income above \$100,000	4.25% on the taxable income above \$100,000
Single, Head of	2% on the first \$12,500	2% on the first \$12,500	1.85% on the first \$12,500
Household, or	4% on the next \$12,500	4% on the next \$37,500	3.5% on the next \$37,500
married filing sepa- rately	6% on the taxable income above \$25,000	6% on the taxable income above \$50,000	4.25% on the taxable income above \$50,000

Types of Tax Exemptions

Individual income tax exemptions are in the form of exemptions/exclusions, deductions, and credits. Exemptions/exclusions generally mean a specific item of income that is not included in taxable income. Deductions are generally defined as a reduction in net income to arrive at taxable income. Credits are generally defined as a reduction to the amount of tax due. All exemptions related to individual income tax are contained in this report.

The federal income tax deduction, although a statutory deduction, is also required by the state constitution. Repeal of this deduction requires a vote of the people. For this reason, this deduction has been separated from the other exemptions and appears at the end of this section.

{ Introduction }

Significant Changes 2023 Regular Legislative Session

Act 239 creates a checkoff on individual income tax returns to designate a donation of all or part of the tax refund amount to Holden's Hope. Applicable to tax years beginning on or after January 1, 2023. Effective August 1, 2023.

Act 242 directs the Department of Revenue to promulgate regulations relative to the net capital gains deduction for the purpose of reducing administrative requirements for certain taxpayers. At a minimum, the regulations must contain: (1) documentation requirements applicable to taxpayers claiming the deduction; (2) a de minimus exception to documentation requirements for small transactions eligible for the deduction; (3) restrictions on eligibility for transactions where the majority of the physical assets are located outside of Louisiana; and (4) restrictions on eligibility for transactions between related parties. Applicable to taxable years beginning on or after January 1, 2023. Effective August 1, 2023.

Act 262 allows taxpayers who claim the construction code retrofitting deduction to be eligible to receive grant funds under the LA Fortify Home Fund. Applicable to taxable years beginning on or after January 1, 2023. Effective June 12, 2023.

Act 403 creates a non-refundable credit against individual income tax for the purchase of one or more firearm safety devices in an eligible transaction. The credit is equal to the amount of the purchase price up to \$500. The purchase must be from a federally licensed dealer. Eligible items include safes, gun safes, gun cases, lock boxes, or other devices designed to be or that can be used to store a firearm and which can only be unlocked by a key, combination or other similar means. Total credits granted by the Department of Revenue cannot exceed \$500,000 per calendar year. Credits will be granted on a first-come, first-serve basis. Taxpayers must submit receipts with their return when claiming the credit. Unused credits can be carried forward for five years. Applicable to taxable periods beginning on or after January 1, 2023, but no credit may be claimed after December 31, 2027. Effective July 1, 2023.

Act 404 creates a refundable income tax credit for restaurants that donate oysters shells for a beneficial use. The amount of the credit is one dollar per 50 pounds of oyster shell material donated or \$2,000, whichever is less. To qualify, the oyster shells must be donated to the Oyster Shell Recycling Program of the Coalition to Restore Coastal Louisiana or any other oyster shell recycling program or activity designated as an approved program or activity. Total credits granted by the Department of Revenue cannot exceed \$100,000 per calendar year and will be granted on a first-come, first-serve basis. Applicable to taxable periods beginning on or after January 1, 2024. Effective August 1, 2023.

Act 413 clarifies that taxpayers cannot claim both the credit for taxes paid to other states and the deduction for entity-level taxes paid to other states. Act 413 also repeals R.S. 47:33(A)(4) which was held to be unconstitutional and makes all other safeguards provided for in R.S. 47:33(A) permanent. Applicable to taxable years beginning on or after January 1, 2023. Effective June 15, 2023.

Act 423 increases the limitation on the deductions for elementary and secondary school tuition, educational expenses for home-schooled children, and educational expenses for a quality public education from \$5,000 to \$6,000 per child. Applicable to taxable years beginning on or after January 1, 2024. Effective June 27, 2023.

Act 426 expands the rehabilitation of historic structures tax credit to include historic structures either individually listed or deemed as a contributing element within a National Register Historic District as determined by the National Park Service. The amount of the credit is increased to 25% of the eligible costs and expenses of the rehabilitation incurred on or after January 1, 2023 and before January 1, 2029, regardless of the year the property is placed in service. In addition, the Act provides that the credit for rehabilitation of a historic structure located in a rural area is 35% of the eligible costs and expenses of the rehabilitation incurred on or after January 1, 2023 and before January 1, 2029. For purposes of the Act, a "rural area" is defined as any of the following: (1) a parish with a population of less than 100,000; (2) a municipality with a population of less than 35,000; or (3) an unincorporated area of a parish with a population of 100,000 or more. Finally, the Act extends the sunset date from January 1, 2026 to January 1, 2029. Effective August 1, 2023.

Act 434 increases an individual's federal income tax liability, for purposes of the federal income tax deduction, by an amount equal to the amount by which the taxpayer's federal income tax was reduced through claiming disaster losses attributable to Hurricane Ida as itemized deductions on their federal return for tax years 2020 and 2021. Effective June 27, 2023.

Act 435 changes the month for the annual determination of the personal income tax and corporation franchise tax automatic rate reductions. Effective June 28, 2023.

Act 437 provides an income tax credit for a donation to an eligible maternal wellness center on or after January 1, 2025 and before December 31, 2030. The credit is equal to 50% of the donation, limited to \$5,000. The Act requires the Louisiana De-

Introduction

{ Introduction }

partment of Health to establish and maintain a voluntary registry of maternal wellness centers and make the registry available to the public on its website. The Act further requires registered maternal wellness centers to submit an annual report to both the Louisiana Department of Health and the Department of Revenue no later than February first of each year and include a comprehensive status report on the maternal wellness center's services, activities, expenditures, goals, and objectives achieved. Finally, the Act provides for a calendar year cap of \$5,000,000 on the credit. Applicable to taxable periods beginning on or after January 1, 2025. Effective August 1, 2023.

Act 452 creates a \$5,000 refundable credit against individual income tax for taxpayers who adopt a child who is unrelated to the taxpayer, and is less than three years old. The age of the child is determined at the time of placement. The credit must be claimed in the year the adoption is finalized. The credit cannot be claimed for a child adopted from foster care. Taxpayers who claim this credit cannot also claim the deduction provided in R.S. 47:297.21. Effective June 29, 2023 for adoptions finalized on or after January 1, 2023.

{EX	EMPTIONS/EXCLUSIONS }
1.	Interest on State or Local Government Obligations
2.	Annual Retirement Income
3.	Disability Income
4.	State Employees, Teachers, and Other Retirement Benefits
5.	Federal Retirement Benefits
6.	Social Security Benefits
7.	Military Pay
8.	S Bank Income
9.	Compensation for Disaster Services
10.	Pass-Through Entity Tax Election
11.	Mobile Workforce
12.	COVID-19 Relief Benefits
13.	Digital Nomad
{ DE	DUCTIONS }
14.	Adaptive Home Improvements for Disabled Individuals
15.	Entity-Level Income Tax Paid to Other States
16.	Dependent/Blind/Aged Exemption/Deduction 20 R.S. 47:79(B), R.S. 47:294(B) 20
17.	Construction Code Retrofitting
18.	Excess Federal Itemized Deductions
19.	Hurricane Recovery Entity Benefits
20.	Recreation Volunteer
21.	Volunteer Firefighter
22.	START Savings Program Contribution
23.	I.R.C. Section 280C Expense
24.	Teachers
25.	Net Capital Gains
26.	START K-12 Savings Program Contribution
27.	Personal Exemption—Standard Deduction
28.	Military Family Assistance Fund.

29.	Elementary & Secondary School Tuition						
30.	Educational Expenses for Home-Schooled Children						
31.	Fees and Other Educational Expenses for a Quality Public Education						
32.	Employment of Qualified Disabled Individuals						
33.	COVID-19 Educational Expenses						
34.	Adoption from Foster Care						
35.	Private Adoption of Certain Infants	•		•	•	•	210
{ CR	EDITS }						
36.	Net Income Taxes Paid to Other States	•	•	•	•	•	211
37.	$\label{lem:contribution} \textbf{Contribution of Tangible Property of a Sophisticated \& Technological Nature to Educational Institutions} \\ R.S.~47:37, R.S.~47:287.755$						
38.	Louisiana Work Opportunity						
39.	Certain Disabilities.						
40.	Special Allowable Credits						
41.	Education						
42.	Certain Child Care Expenses						
43.	Gasoline & Special Fuels Taxes for Commercial Fisherman						
44.	Family Responsibility						
45.	Small-Town Health Professional						
46.	Bone Marrow Donor Expense						
4 7.	Educational Expenses Incurred for Degree Related to Law Enforcement						
48.	Employment of Certain First-Time Drug Offenders						
49.	Purchase of Bullet proof Vest						
50.	Employment of Certain First-Time Nonviolent Offenders						
51.	Accessible and Barrier-Free Constructed Home						
52.	Stillborn Child						
53.	Pregnancy Related Death						
54.	Firearm Safety Device						
55.	Donations to Assist Qualified Playgrounds						
56.	Debt Issuance Costs	•	•	•	•	•	221

57.	Donations of Property to Certain Offices and Agencies
58.	Donations of Materials, Equipment, or Instructors Made to Certain Training Providers
59.	Long-Term Care Insurance Premiums.
60.	Living Organ Donation
61.	Employment-Related Expense for Maintaining Household for Certain Disabled Dependents
62.	Employment of the Previously Unemployed
63.	Purchase of Qualified Recycling Equipment
64.	Louisiana Basic Skills Training
65.	Apprenticeship (2007)
66.	Rehabilitation of Historic Structures
<i>6</i> 7.	Youth Jobs
68.	Apprenticeship (2022)
69.	Donations to Qualified Foster Care Organizations
70.	Donations to Eligible Maternal Wellness Centers
71.	Louisiana Community Development Financial Institutions Act
72.	Low-Income Housing
73.	Donations to School Tuition Organization
74.	Rehabilitation of an Owner Occupied Residential or Mixed-Use Property
75.	Property Insurance
76.	Earned Income Tax Credit
77.	Amounts Paid by Certain Military Servicemembers for Obtaining Louisiana Hunting & Fishing Licenses 231 R.S. 47:297.9
78.	Adoption of Unrelated Infant
79.	Inventory Tax/Ad Valorem Tax
80.	Ad Valorem Tax on Natural Gas
81.	Ad Valorem Tax on Offshore Vessels
82.	Ad Valorem Tax Paid by Certain Telephone Companies
83.	Purchases from Prison Industry Enhancement Contractors
84.	LA Citizens Property Insurance Corporation Assessment
85.	Solar Energy System

86.	Milk Producers
87.	Conversion of Vehicles to Alternative Fuel
88.	Restaurant Recycling of Oyster Shells
89.	School Readiness Child Care 239 R.S. 47:6104 239
90.	School Readiness Child Care Provider
91.	School Readiness Child Care Directors and Staff
92.	School Readiness Business-Supported Child Care
93.	School Readiness Fees and Grants to Resource and Referral Agencies
94.	COVID-19 Pandemic ATC License
{ REI	BATES }
95.	Donations to School Tuition Organization
96.	Frontline Workers COVID-19 Hazard Pay
{EXF	EMPTIONS REQUIRED BY THE STATE CONSTITUTION OR FEDERAL LAW }
9 7.	Federal Income Tax Deduction
98.	Interest on United States Government Obligations
99.	Native American Income

{ Exemptions/Exclusions }

1. Interest on State or Local Government Obligations

Interest received on obligations issued by the state or its political or municipal subdivisions is exempt from tax table income. The purpose of this exclusion is to encourage investment in Louisiana obligations.

Legal Citation

R.S. 47:48, R.S. 47:293(9)(b)

Origin

Acts 1934, No. 21

Effective Date

July 12, 1934

Beneficiaries

State and local governments and the individuals and entities that invest in their obligations

Estimated Fiscal Effect

The Department is unable to estimate the fiscal effect; there is no reporting requirement for the data.

2. Annual Retirement Income

Persons 65 years or older may exclude up to \$6,000 of annual retirement income from their taxable income. The purpose of this exclusion is to reduce the tax burden for persons 65 years or older.

Legal Citation

R.S. 47:44.1(A)

Origin

Acts 1981, No. 880

Effective Date

Taxable periods beginning after December 31, 1980

Beneficiaries

Retirees, 65 years or older, with taxable retirement income

Estimated Fiscal Effect		
FYE 6-24	FYE 6-25	
\$34,409,000	\$33,721,000	

{ Exemptions/Exclusions }

3. Disability Income

Individuals receiving annual disability income for a permanent total disability as provided for in R.S. 23:1221(2) may exclude up to \$6,000 of disability income. An individual claiming an exemption under R.S. 47:79(A)(2), for blindness, loss of one or more limbs, mental incapacitation, or for deafness is not eligible for this exemption.

Legal Citation

R.S. 47:44.1(B)

Origin

Acts 2000, No. 34

Effective Date

January 1, 2001

Beneficiaries

Individual receiving certain disability income

Estimated Fiscal Effect		
FYE 6-24	FYE 6-25	
\$735,000	\$720,000	

The estimated revenue loss for FYE 6-24 and FYE 6-25 does not reflect tax reform as provided by Acts 2021, No. 395.

Note: This amount includes the total revenue loss for deduction for adaptive home improvements for disabled individuals, mobile workforce and deduction for military family assistance fund. (See numbers 11, 14, and 28, individual income tax section).

4. State Employees, Teachers, and Other Retirement Benefits

Individuals receiving benefits from certain retirement systems are allowed to exclude those benefits from their Louisiana tax-table income. Acts 68 and 69 of 1991, amended and reenacted R.S. 33:7203 and R.S. 40:427.2(E), relative to Municipal and State Police Employees Retirement Systems, to provide that deferred retirement option plan funds are exempt from state income tax. The purpose of this exclusion is to shelter certain retirement benefits from the income tax.

Legal Citations

Logai Oitatio	
R.S. 11:405	State Employees' Retirement System
R.S. 11:570	Funded Judicial Retirement Plan
R.S. 11:1378	Non-contributory Judicial Retirement Plan
	Beginning after Dec. 30, 1980
R.S. 11:704	Teachers' Retirement System
R.S. 11:704	Teachers' Retirement System of Orleans
	Parish
R.S. 11:1003	Louisiana School Employees'
	Retirement System
R.S. 11:1331	Louisiana State Police
	Retirement System
R.S. 11:1403	Assessors Retirement Fund
R.S. 11:1526	Clerks' of Court Retirement and Relief
	Fund
R.S. 11:1583	District Attorneys' Retirement System
R.S. 11:1735	Municipal Employees' Retirement
D 0 11 1=05	System
R.S. 11:1735	City of Baton Rouge Retirement System
R.S. 11:1735	Employees' Retirement System of East
D 0 11 1=05	Baton Rouge Parish
R.S. 11:1735	Employees' Retirement System of
D.C. 11 1007	Shreveport
R.S. 11:1905	Parochial Employees' Retirement
D C 11.201/	System City of Alexandria Employees'
R.S. 11:3014	City of Alexandria Employees' Retirement System
R.S. 11:2033	Registrars of Voters Employees'
K.S. 11.20 <i>33</i>	Retirement System
R.S. 11:2182	Sheriffs' Pension and Relief Fund
R.S. 11:2228	Municipal Police Employees'
10.0. 11.2220	Retirement System
R.S. 11:2263	Firefighters Retirement System
	(See note at end of this list.)
R.S. 11:3389	Firefighters' Pension and Relief Fund of
	New Orleans
R.S. 11:3566	Policemen's Pension and Relief Fund for
	Alexandria

{ Exemptions/Exclusions }

4. State Employees, Teachers, and Other Retirement Benefits (continued)

R.S. 11:3568	Policemen's Pension and Relief Fund for
	City of Bossier City
R.S. 11:3608	Policemen's Pension and Relief Fund for
	City of Lafayette
R.S. 11:3658	Policemen's Pension and Relief Fund for
	the Police Department of the City of
	New Orleans
R.S. 11:2228	Policemen's Pension and Relief Fund for
	Lafayette
R.S. 11:3691	Harbor Police Retirement System (Port
	of New Orleans)
R.S. 11:2228	Policemen's Pension and Relief Fund of
	the City of Shreveport
R.S. 11:3823	Employees' Retirement System of the
	City of New Orleans
R.S. 11:952.3	LSU Retirement System

Note: The Firefighters' Retirement System was established effective January 1, 1980, by R.S. 11:2251 et seq. As of October 1999, all of the local firefighters' retirement systems have merged with this system except the systems for the cities of Baton Rouge and New Orleans.

Firemen's Pension and Relief Fund of the following:

R.S. 11:3118	Alexandria
R.S. 11:3205	Bossier City
R.S. 11:3300	Lafayette
R.S. 11:3389	New Orleans

Origin

Various legislation since 1946

Effective Date

1946 and subsequent years

Beneficiaries

Retirees of various Louisiana public retirement systems

Estimated Fiscal Effect		
FYE 6-24	FYE 6-25	
\$119,802,000	\$117,406,000	

The estimated revenue loss for FYE 6-24 and FYE 6-25 does not reflect tax reform as provided by Acts 2021, No. 395.

5. Federal Retirement Benefits

Federal retirement benefits received by federal retirees, both military and nonmilitary, may be excluded from Louisiana taxable income. Act 185 of the 2021 Regular Legislative Session provides an exemption for military survivor benefit plan payments made to a surviving spouse or other plan named beneficiary. The purpose of this exclusion is to shelter federal retirement benefits from the income tax.

Legal Citations

R.S. 47:44.2 Federal Retirement System Benefits R.S. 47:44.2 Railroad Retirement System Benefits R.S. 47:52 Disability Pay to World War II Veterans R.S. 47:297.17 Military Survivor Benefits U.S.C.A. 45:231(m) Railroad Retirement Supplemental

Origin

Acts 1989, No. 812

Effective Date

1988

Beneficiaries

Individuals receiving federal retirement income, both military and nonmilitary

Estimated Fiscal Effect		
FYE 6-24	FYE 6-25	
\$38,853,000	\$39,576,000	

{ Exemptions/Exclusions }

6. Social Security Benefits

Social Security benefits received by individuals that are taxable for federal purposes may be excluded from Louisiana taxable income. The purpose of this exclusion is to shelter Social Security benefits from the income tax.

Legal Citation

R.S. 47:44.2

Origin

Acts 1989, No. 812

Effective Date

1984

Beneficiaries

Individuals receiving Social Security income

Estimated Fiscal Effect		
FYE 6-24	FYE 6-25	
\$155,692,000	\$152,578,000	

The estimated revenue loss for FYE 6-25 and FYE 6-25 does not reflect tax reform as provided by Acts 2021, No. 395.

7. Military Pay

For tax periods beginning after December 31, 2002, and before January 1, 2022, compensation of the first \$30,000 paid to a member of the United States armed forces for services performed outside the state is exempt from income tax. For tax years beginning on or after January 1, 2022, the exclusion is for the first \$50,000. Such member must be on active duty and the duty must be continuous and uninterrupted for 120 days or more.

Legal Citation

R.S. 47:293(9)(e)

Origin

Act 2000, No. 34, amended by Acts 2006, 1st Ex. Sess. No. 25; Acts 2007, No. 160; Acts 2021, No. 161

Effective Date

January 1, 2001

Beneficiaries

Military personnel deriving income outside Louisiana

Estimated Fiscal Effect		
FYE 6-24	FYE 6-25	
\$7,870,000	\$7,713,000	

{ Exemptions/Exclusions }

8. S Bank Income

An S Bank shareholder may exclude an amount equal to the S Bank shareholder's nontaxable income from Louisiana tax table income. S Bank nontaxable income is defined as the portion of the income reported by an S Bank on Form 1120S Schedule K-1, or equivalent document, which is attributable to the net earnings used to compute the S Bank's shares tax as provided in R.S. 47:1967.

Legal Citations

R.S. 47:297.3

Origin

Acts 2002, No. 30

Effective Date

Tax periods beginning on or after January 1, 2003

Beneficiaries

Individuals, trusts, and estates that are S Bank Shareholders

Estimated Fiscal Effect		
FYE 6-24	FYE 6-25	
\$5,065,000	\$4,964,000	

The estimated revenue loss for FYE 6-24 and FYE 6-25 does not reflect tax reform as provided by Acts 2021, No. 395.

9. Compensation for Disaster Services

An out-of-state employee who performs disaster or emergency-related work within the state during a declared or emergency period shall exclude all income received for disaster or emergency-related work conducted in the state during the disaster period.

Legal Citations

R.S. 47:53.5, R.S. 47:111, R.S. 47:293(10)

Origin

Acts 2017, No. 358

Effective Date

Taxable periods beginning on or after January 1, 2018

Beneficiaries

Nonresident individuals that perform disaster or emergency-related work within the state during a disaster period

Estimated Fiscal Effect

The Department is unable to estimate the fiscal effect of this exclusion because there is no way of knowing how many businesses will qualify.

{ Exemptions/Exclusions }

10. Pass-Through Entity Tax Election

An individual who is a shareholder, partner or member of a pass-through entity that makes the election under R.S. 47:287.732.2 to pay Louisiana income tax at the entity level is allowed to exclude any net income or loss received from the entity. This exclusion is not allowed for any income that is not subject to tax at the entity level.

Legal Citation

R.S. 47:297.14

Origin

Acts 2019, No. 442

Effective Date

Effective for tax periods beginning on or after January 1, 2019

Related Provision

R.S. 47:287.732.2, R.S. 47:293(9)(a)(xviii) and (10)

Beneficiaries

Individuals who are shareholders, partners and members of pass-through entities who make the election under R.S. 47:287.732.2

Estimated Fiscal Effect		
FYE 6-24	FYE 6-25	
\$25,985,000	\$26,505,000	

The estimated revenue loss for FYE 6-24 and FYE 6-25 does not reflect tax reform as provided by Acts 2021, No. 395.

11. Mobile Workforce

Income earned by a nonresident employee for performing employment duties within the state for 25 days or less is exempt from income tax. If the employee works in the state for more than 25 days in a year, they are subject to state taxation on all days of earnings in the state, including the first 25 days. To qualify, the individual must be performing duties in more than one state and the wages are not paid for employment duties performed by the individual in the individual's capacity as a professional athlete, staff member of a professional athletic team, professional entertainer, public figure, or qualified production employee. The exemption does not apply if the nonresident individual has any other income derived from sources within Louisiana for the taxable year.

Legal Citation

R.S. 47:242(1)(g)(ii), 47:242(2)(b), 47:248, and 47:293(10)

Origin

Acts 2021, No. 383

Effective Date

Taxable periods beginning on or after January 1, 2022

Related Provision

R.S. 47:111(A)(12), and 47:112.2

Beneficiaries

Nonresident employees who work less than 25 days in Louisiana

Estimated Fiscal Effect

See number 3, individual income tax section.

{ Exemptions/Exclusions }

12. COVID-19 Relief Benefits

An exemption is allowed for all state and federal COV-ID-19 relief benefits received by a taxpayer. "COVID-19 relief benefits" means any gratuitous grant, loan, rebate, tax credit, advance refund, or other qualified disaster relief benefit directly or indirectly provided to a taxpayer by the state or federal government, including, but not limited to benefits provided pursuant to the Coronavirus Aid, Relief, and Economic Security Act, the Taxpayer Certainty and Disaster Relief Act, the COVID-Related Tax Relief Act, the Consolidated Appropriations Act of 2021, the State Coronavirus Relief Program, the Coronavirus Local Recovery Allocation Program, the Louisiana Main Street Recovery Program, the Critical Infrastructure Worker's Hazard Pay Rebate, and pursuant to any other existing or subsequent state or federal COVID-19 relief legislation. A COVID-19 relief benefit does not include any unemployment compensation benefits provided to a taxpayer.

Legal Citation

R.S. 47:293(9)(a), (10), 47:297.16

Origin

Acts 2021, No. 54

Effective Date

June 4, 2021

Beneficiaries

Taxpayers in receipt of COVID-19 relief benefits

Estimated Fiscal Effect		
FYE 6-24	FYE 6-25	
\$3,181,000	\$477,000	

13. Digital Nomad

Individuals who meet the requirement of a digital nomad are allowed to exclude 50% of their gross wages, not to exceed \$150,000. The exemption only applies to gross wages resulting from services performed as a digital nomad and earned from remote work. The exemption applies for up to two taxable years during taxable years 2022, 2023, 2024, and 2025 and is limited to 500 eligible taxpayers.

To qualify as a digital nomad, the individual must establish residency in Louisiana after December 31, 2021, be considered a covered person with major medical health insurance, work remotely full-time for a nonresident business as provided for by rule, file a Louisiana resident or part-year resident individual income tax return for the taxable year in which the exemption is claimed, not have established residency or domicile in Louisiana for any of the prior three years immediately preceding the establishment of residency or domicile after December 31, 2021, has not been required to file a Louisiana resident or part-year resident individual income tax return for any of the prior three years, and perform the majority of employment duties in this state either remotely or at a coworking space.

The purpose of the exemption is to induce individuals to locate in Louisiana who will make significant contributions to the development of the economy of the state of Louisiana.

Legal Citation

R.S. 47:293(9)(a)(xx) and 297.18

Origin

Acts 2021, No. 387

Effective Date

January 1, 2022

Sunset Date

December 31, 2025

Beneficiaries

Taxpayers who qualify as digital nomads

Estimated Fiscal Effect

A negligible amount for this exemption was reported by taxpayers on the individual income tax return data available at the time of publication.

{ Deductions }

14. Adaptive Home Improvements for Disabled Individuals

Individuals with a disability, as described by R.S. 51:2232(3), that is permanent in nature are allowed to deduct from gross income up to \$5,000 of expenses incurred to make necessary adaptations to their home. The disabled individual's gross family income must be \$50,000 or less to qualify for this deduction. The purpose of this deduction is to provide financial relief to individuals for expenses incurred modifying their homes to accommodate disabilities.

Legal Citation

R.S. 47:59.1

Origin

Acts 1994, No. 11 amended by Acts 1997, No. 658; Acts 2001, No. 1032

Effective Date

June 7, 1994

Beneficiaries

Individuals with disabilities who incur qualified home adaptation expenses

Estimated Fiscal Effect

See number 3, individual income tax section.

15. Entity-Level Income Tax Paid to Other States

A deduction is allowed for an individual partner, member, or shareholder's proportionate share of an entity-level tax paid to other state that is based solely upon net income included in the entity's federal taxable income without any capital component. The deduction is for the tax paid during the tax year and is limited to the extent that the proportionate share of the related income is or was taxed by Louisiana. The deduction is in lieu of, and not in addition to, the credit for taxes paid to other states.

Legal Citations

R.S. 47:33(6)

Origin

Acts 2018, 2nd Ex. Sess., No. 6; amended by Acts 2023, No. 413

Effective Date

Tax periods beginning on or after January 1, 2018

Beneficiaries

Taxpayers that are partners, members, or shareholders of entities that are subject to entity level income taxes imposed by other states whose taxes does not qualify for the credit for taxes paid to other states.

Estimated Fiscal Effect		
FYE 6-24	FYE 6-25	
\$10,000	\$10,000	

{ Deductions }

Dependent/Blind/Aged Exemption/ Deduction

A \$1,000 deduction from the lowest tax bracket is allowed for each dependent and for the extra exemption for taxpayers who are blind or age 65 and older. The purpose of this deduction is to reduce the tax burden for taxpayers with dependents, taxpayers who are blind, and taxpayers who are aged 65 or older.

Legal Citations

R.S. 47:79(B), R.S. 47:294(B)

Origin

Acts 1934, No. 21, amended by Acts 1980, No. 316

Effective Date

January 1, 1935

Beneficiaries

All individual taxpayers who file a tax return and claim one or more dependents, are blind, or aged 65 or older.

Estimated Fiscal Effect		
FYE 6-24	FYE 6-25	
\$27,786,000	\$27,230,000	

The estimated revenue loss for FYE 6-24 and FYE 6-25 does not reflect tax reform as provided by Acts 2021, No. 395.

17. Construction Code Retrofitting

A deduction is allowed for voluntarily retrofitting an existing residential structure for which the taxpayer claims the homestead exemption. "Voluntarily retrofitting an existing residential structure" means that the retrofitting is not a construction, reconstruction, alteration, or repair of the structure required by the State Uniform Construction Code because the structure is a new residential structure or because of damage or destruction of an existing residential structure. The deduction is equal to 50 percent of the cost paid or incurred on or after January 1, 2007, less any other state, municipal or federal-sponsored incentives. The total amount of deduction granted may not exceed \$5,000 per retrofitted residential structure, and will be claimed on the return for the taxable year in which the work is completed. Taxpayers who claim the deduction are eligible to receive grant funds under the LA Fortify Home Fund.

Legal Citation

R.S. 47:293(2)(a)(i)

Origin

Acts 2007, No. 467; amended by Acts 2023, No. 262

Effective Date

July 11, 2007 for tax years beginning on and after January 1, 2008

Beneficiaries

Individual taxpayers who are homeowners

Estimated Fiscal Effect

A negligible amount for this deduction was reported by taxpayers on the individual income tax return data available at the time of publication.

{ Deductions }

18. Excess Federal Itemized Deductions

For taxable periods beginning on or after January 1, 2009, taxpayers are allowed to deduct 100 percent of the federal itemized deductions that were in excess of the federal standard deduction. For taxable periods beginning on or after January 1, 2022, taxpayers are allowed to deduct 100 percent of the federal itemized deductions for medical expenses that were in excess of the federal standard deduction. The purpose of this deduction is to shelter a portion of a taxpayer's income from state income tax.

Legal Citation

R.S. 47:293(3)

Origin

Acts 1980, No. 316, amended by Acts 2000, No. 38; Acts 2002, No. 24; Acts 2002, No. 51; Acts 2007, No. 399; Acts 2021, No. 395

Effective Date

Reestablished August 15, 2007 for taxable periods beginning on or after January 1, 2007

Beneficiaries

Individual taxpayers who itemize their federal deductions

Estimated Fiscal Effect	
FYE 6-24	FYE 6-25
\$15,000,000	\$3,750,000

19. Hurricane Recovery Entity Benefits

Individuals who received funds from a hurricane recovery entity and were required to include those funds on the federal income tax return are allowed a deduction for such funds. The deduction is for hurricane recovery benefits provided by the Road Home Corporation, the Louisiana Recovery Authority, the Louisiana Family Recovery Corps, the Disaster Recovery Unit, and Restore Louisiana for recovery from the Great Flood of 2016.

Legal Citation

R.S. 47:293(5)

Origin

Acts 2007, No. 247, amended by Acts 2011, No. 401

Effective Date

July 6, 2007, but the deduction is retroactive

Beneficiaries

Taxpayers who have received hurricane recovery benefits that were included on their federal income tax return

Estimated Fiscal Effect

The Department is unable to estimate the fiscal effect; the Department does not know how many taxpayers will qualify for the deduction.

{ Deductions }

20. Recreation Volunteer

A \$500 deduction is allowed for recreation department volunteers who volunteer a minimum of 30 hours in a calendar year and receive a written certification from the recreation department that they have completed the required number of service hours.

Legal Citation

R.S. 47:293(7)(a)

Origin

Acts 2007, No. 458

Effective Date

January 1, 2007

Beneficiaries

Communities where individuals volunteer with their recreation departments

Estimated Fiscal Effect	
FYE 6-24	FYE 6-25
\$18,000	\$18,000

The estimated revenue loss for FYE 6-24 and FYE 6-25 does not reflect tax reform as provided by Acts 2021, No. 395.

21. Volunteer Firefighter

A \$500 deduction for volunteer firefighters who complete 24 hours of continuing education during the calendar year and are either an active member of the Louisiana State Fireman's Association or are on the personnel roster for the State Fire Marshal's Volunteer Fireman's Insurance Program.

Legal Citation

R.S. 47:293(7)(a)

Origin

Acts 2007, No. 458

Effective Date

January 1, 2007

Beneficiaries

Communities with volunteer firefighters

Estimated Fiscal Effect	
FYE 6-24	FYE 6-25
\$40,000	\$39,000

{ Deductions }

22. START Savings Program Contribution

Relative to the Student Tuition Assistance and Revenue Trust Program, the amount an owner deposits into an education savings account shall be deducted from taxable income up to a maximum of \$2,400 per account owned per taxable year for account owners filing single returns and up to a maximum of \$4,800 per beneficiary per taxable year for account owners filing joint returns. An individual may designate on his income tax return that any part of his income tax refund be deposited into the fund. Any funds withdrawn from the account to pay expenses other than qualified higher education expense as defined in R.S. 17:3092(10) are included in taxable income. The law was amended in 2001 to allow for the difference between the total deposited, if less than the maximum and \$2,400 to be carried forward to subsequent years.

Legal Citations

R.S. 17:3095(A)(1), 17:3098, 47:120.62, 47:293(9)(a)(vi)

Origin

Acts 2000, No. 45, amended by Acts 2001, No. 332; Acts 2005, No. 292

Effective Date

July 1, 2000, for taxable periods after January 1, 2001

Beneficiaries

All individuals who deposit funds into a qualified education savings account

Estimated Fiscal Effect	
FYE 6-24	FYE 6-25
\$2,961,000	\$2,902,000

The estimated revenue loss for FYE 6-24 and FYE 6-25 does not reflect tax reform as provided by Acts 2021, No. 395.

23. I.R.C. Section 280C Expense

A deduction is allowed for any expenses that are disallowed under I.R.C. Section 280C. For federal purposes, taxpayers cannot claim certain tax credits and deduct certain expenses associated with those credits. I.R.C. Section 280C requires a taxpayer who elects to claim certain credits that are based on an expense to reduce the federal deduction for the expense by the dollar amount of the credit claimed. This deduction allows the taxpayer to reduce their federal adjusted gross income by the amount of the deduction that was disallowed for federal income tax purposes.

Legal Citation

R.S. 47:293(9)(a)(ix)

Origin

Acts 2006, 1st Ex. Sess., No. 25

Effective Date

Taxable periods beginning after December 31, 2003

Beneficiaries

Individuals who are business owners who claim certain credits on their federal returns

Estimated Fiscal Effect	
FYE 6-24	FYE 6-25
\$9,532,000	\$2,383,000

{ Deductions }

24. Teachers

A \$1,000 deduction is allowed for individuals who were previously employed as a public school classroom teacher in Jefferson, Orleans, Plaquemines, St. Bernard, and St. Tammany parishes and who signed a contract to be employed as a public school classroom teacher for at least three years.

Legal Citation

R.S. 47:293(11)

Origin

Acts 2007, No. 351

Effective Date

Taxable periods beginning in 2007 and 2008

Sunset Date

December 31, 2008

Beneficiaries

Teachers previously employed as a public school classroom teacher in Jefferson, Orleans, Plaquemines, St. Bernard, and St. Tammany parishes

Estimated Fiscal Effect

This deduction sunsetted December 31, 2008.

25. Net Capital Gains

Taxpayers are allowed a deduction for net capital gains, limited to gains recognized and treated for federal income tax purposes as arising from the sale or exchange of an equity interest in or substantially all of the assets of a nonpublicly traded corporation, partnership, limited liability company, or other business organization commercially domiciled in this state.

For sales or exchanges occurring before June 28, 2016, the deduction is for the gain included in federal adjusted gross income. Beginning June 28, 2016, the business must have been held for a minimum of five years immediately prior to the sale or exchange to qualify for the deduction and the business must have been commercially domiciled in Louisiana for at least five years prior to the sale or exchange.

Length of Commercial Domicile Deduction	Amount of Deduction
At least 5 years but less than 10 years	50%
At least 10 years but less than 15 years	60%
At least 15 years but less than 20 years	70%
At least 20 years but less than 25 years	80%
At least 25 years but less than 30 years	90%
30 or more years	100%

Legal Citation

R.S. 47:293(9)(a)(xvii) and 293.2

Origin

Acts 2009, No. 457, amended by Acts 2016, 2nd Ex. Sess., No. 11; Acts 2023, No. 242

Effective Date

August 15, 2009 for all taxable periods beginning on or after January 1, 2010

Beneficiaries

Investors in nonpublicly traded companies domiciled in Louisiana

Estimated Fiscal Effect	
FYE 6-24	FYE 6-25
\$85,117,000	\$83,415,000

{ Deductions }

26. START K-12 Savings Program Contribution

Relative to the Louisiana Student Tuition Assistance and Revenue Trust Kindergarten Through Grade Twelve Program, the amount an owner deposits into an education savings account shall be deducted from taxable income up to a maximum of \$1,200 per account owned per taxable year for account owners filing single returns and up to a maximum of \$2,400 per account owned per taxable year for account owners filing joint returns. Any funds withdrawn from the account to pay expenses other than qualified education expenses, as defined in R.S. 17:3100.2 are included in taxable income. The difference between the total deposited, if less than the maximum of \$1,200 for single filers, or \$2,400 joint filers, can carry forward to subsequent years.

Disbursements from the START K-12 Savings Program contributions that are deducted under R.S. 17:3100.5 and that are used to pay tuition and fees for a student's enrollment in a nonpublic, public, or public laboratory elementary or secondary school are not eligible for the deductions authorized by R.S. 47:297.10, 297.11 and 297.12.

Legal Citation

R.S. 17:3100.5(A)(1), R.S. 47:293(9)(a)(xx)

Origin

Acts 2021, No. 52

Effective Date

January 1, 2022, for taxable periods beginning on or after January 1, 2022

Beneficiaries

Taxpayers who deposit funds into a qualified education savings account

Estimated Fiscal Effect	
FYE 6-24	FYE 6-25
\$52,000	\$53,000

27. Personal Exemption—Standard Deduction

Taxpayers are allowed a deduction from tax table income. The combined personal exemption/standard deduction is \$4,500 for taxpayers filing single or separate returns and \$9,000 for taxpayers filing joint returns or as head of household and is deducted from the lowest tax bracket. The purpose of this deduction is to shelter a portion of a taxpayer's income from state income tax.

Legal Citation

R.S. 47:294(A)

Origin

Acts 1934, No. 21

Effective Date

1934

Beneficiaries

All individual taxpayers who file a tax return

Estimated Fiscal Effect	
FYE 6-24	FYE 6-25
\$215,925,000	\$211,607,000

The fiscal effect assumes no restrictions on eliminating this deduction. Assuming that to reduce this deduction below the levels in effect January 1, 1974, would require a constitutional amendment, 58 percent of the fiscal effect should be considered constitutionally protected.

{ Deductions }

28. Military Family Assistance Fund

Activated military personnel or family members of activated military personnel who receive payments or awards from the Louisiana Military Family Assistance Fund are allowed a deduction of the payments received.

Legal Citation

R.S. 47:297.5

Origin

Acts 2005, No. 151

Effective Date

June 28, 2005

Beneficiaries

Activated military personnel or family members of activated military personnel who have received benefits from the Military Family Assistance Fund

Estimated Fiscal Effect

See number 3, individual income tax section.

29. Elementary & Secondary School Tuition

Residents with dependents attending a nonpublic elementary or secondary school which complies with the criteria set forth in Brumfield, et al. v. Dodd, et al. 425 F. Supp. 528 and Section 501(c)(3) of the Internal Revenue Code or any public elementary or secondary laboratory school operated by a public college or university are allowed a deduction for tuition and fees required by the school. Amounts paid on or after January 1, 2009 for tuition, fees, uniforms, textbooks and other supplies required by the school can be deducted for a child who was claimed as a dependent on the current or prior year's tax return.

Prior to the 2011 tax year the deduction was equal to 50 percent of the tuition and fees per dependent, limited to \$5,000. Starting with the 2011 tax year, the deduction is equal to the actual amount paid, limited to \$5,000. Starting with the 2024 tax year, the deduction is equal to the actual amount paid, limited to \$6,000.

Legal Citation

R.S. 47:297.10

Origin

Acts 2008, 2nd Ex. Sess., No. 8, amended by Acts 2009, Nos. 460 and 451; Acts 2011, No. 121; Acts 2023, No. 423

Effective date

March 24, 2008

Beneficiaries

Taxpayers with dependents attending a nonpublic elementary or secondary school

Estimated Fiscal Effect	
FYE 6-24	FYE 6-25
\$16,727,000	\$17,062,000

{ Deductions }

30. Educational Expenses for Home-Schooled Children

Residents with dependents who are home-schooled are allowed a deduction for educational expenses. Qualified educational expenses include amounts paid on or after January 1, 2009 for the purchase of textbooks and curricula necessary for home-schooling of each child claimed as a dependent on the current or prior year's tax return.

The deduction is equal to 50 percent of the qualified educational expenses for each dependent, limited to \$5,000. Starting with the 2024 tax year, the deduction is limited to \$6,000.

Legal Citation

R.S. 47:297.11

Origin

Acts 2008, 2nd Ex. Sess., No. 8, amended by Acts 2009, Nos. 451 and 460; Acts 2023, No. 423

Effective date

March 24, 2008

Beneficiaries

Taxpayers who are home-schooling their dependents

Estimated Fiscal Effect	
FYE 6-24	FYE 6-25
\$372,000	\$379,000

The estimated revenue loss for FYE 6-24 and FYE 6-25 does not reflect tax reform as provided by Acts 2021, No. 395.

31. Fees and Other Educational Expenses for a Quality Public Education

Residents with dependents attending a public elementary or secondary school are allowed a deduction for fees or other amounts paid during the year. The amounts that can be deducted include amounts paid on or after January 1, 2009 for uniforms, textbooks and other supplies required by the school for each child claimed as a dependent on the current or prior year's tax return. The deduction is equal to 50 percent of the amounts paid per dependent, limited to \$5,000. Starting with the 2024 tax year, the deduction is limited to \$6,000.

Legal Citation

R.S. 47:297.12

Origin

Acts 2008, 2nd Ex. Sess., No. 8, amended by Acts 2009, Nos. 451 and 460; Acts 2023, No. 423

Effective date

March 24, 2008

Beneficiaries

Taxpayers with dependents attending a public elementary or secondary school

Estimated Fiscal Effect	
FYE 6-24	FYE 6-25
\$2,676,000	\$2,730,000

{ Deductions }

32. Employment of Qualified Disabled Individuals

A deduction is allowed from income taxes imposed for each taxpayer who provides continuous employment to a qualified disabled individual within Louisiana. A taxpayer shall be eligible to claim the deduction provided for in this Section after employing a qualified individual with a disability for four continuous months for no less than an average of twenty hours a week at a rate comparable to and in the same setting as other employees of the taxpayer performing the same or similar task.

Legal Citation

R.S. 47:297.13

Origin

Acts 2015, No. 117

Effective date

June 19, 2015

Beneficiaries

Taxpayers that employ qualified disabled individuals within Louisiana

Estimated Fiscal Effect

The Department is unable to estimate the fiscal effect; there were no deductions reported in the Fiscal Year 2022-2023.

33. COVID-19 Educational Expenses

Residents with dependents attending a public elementary or secondary school, a nonpublic elementary or secondary school which complies with the criteria set forth in Brumfield, et al. v. Dodd, et al. 425 F. Supp. 528 and Section 501(c)(3) of the Internal Revenue Code, or any public elementary or secondary laboratory school operated by a public college or university are allowed a deduction for educational coaching services paid or incurred by a taxpayer between March 13, 2020, and Dec. 31, 2020, as a result of the COVID-19 pandemic. The deduction is allowed for a child who was claimed as a dependent on the current or prior year's tax return and is equal to the actual amount paid, limited to \$5,000 per child.

The "in-person facilitator of virtual education" is an individual that provided in-person instruction or assistance to one or more elementary or secondary school students. The facilitator must have been at least 18 years of age at the time the coaching services were provided or, if not 18 years of age at the time the services were provided, have graduated from high school. The facilitator cannot be the taxpayer, the taxpayer's spouse, the child of the taxpayer, the spouse of the taxpayer's children, the taxpayer's brothers, sisters or their spouses, the taxpayer's parents, or the parents of the taxpayer's spouse.

Expenses for this deduction cannot also be used for the Elementary and Secondary School Tuition deduction, Educational Expenses for Home-Schooled Children deduction, Educational Expenses for a Quality Public Education deduction, or the Child Care credit.

Legal Citation

R.S. 47:297.15

Origin

Acts 2020, 2nd Ex. Sess., No. 13

Effective date

October 28, 2020

Beneficiaries

Taxpayers who paid for educational coaching services during COVID-19 pandemic

Estimated Fiscal Effect

The Department is unable to estimate the fiscal effect; the exemption is effective for tax year 2020 only.

{ Deductions }

34. Adoption from Foster Care

A deduction of \$5,000 from taxable income is allowed for a taxpayer who adopts a child who is in foster care, as defined in Children's Code Article 603, or a youth receiving extended foster care services pursuant to the Extended Foster Care Program Act. The deduction shall be in lieu of the \$1,000 dependency deduction authorized under R.S. 47:294 and is taken the year in which the adoption becomes final.

Legal Citation

R.S. 47:297.20

Origin

Acts 2021, No. 378

Effective date

January 1, 2022

Beneficiaries

Taxpayers who adopt youth or children from foster care

Estimated Fiscal Effect		
FYE 6-24	FYE 6-25	
\$22,000	\$22,000	

35. Private Adoption of Certain Infants

A deduction of \$5,000 is allowed for a taxpayer who adopts an unrelated infant who is less than one year of age through a private agency, as defined in Children's Code Article 1169(1), or adopts an unrelated infant who is less than one year of age through an attorney. The age of the infant is determined at the time of the adoption placement.

The deduction shall be in lieu of the \$1,000 dependency deduction authorized under R.S. 47:294 and is taken the year in which the adoption becomes final.

Legal Citation

R.S. 47:297.21

Origin

Acts 2021, No. 378

Effective date

January 1, 2022

Beneficiaries

Taxpayers who adopt certain infants from an attorney or private agency

Estimated Fiscal Effect

See number 34, individual income tax section.

{ Credits }

36. Net Income Taxes Paid to Other States

For returns filed prior to July 1, 2015, a non-refundable credit is allowed for net income taxes paid to other states. For returns filed on or after July 1, 2015, regardless of the tax year to which it relates, the credit is limited to the amount of Louisiana income tax that would have been imposed if the income earned in the other state had been earned in Louisiana and is not allowed for income taxes paid to a state that allows nonresidents a credit against the income taxes imposed by that state for taxes paid or payable to the state of residence.

Starting with tax year 2018, the credit is calculated by multiplying a taxpayer's Louisiana income tax liability by a ratio, the numerator of which is the taxpayer's Louisiana tax table income attributable to other states on which tax has been paid, and the denominator of which is the taxpayer's total Louisiana tax table. The purpose of this credit is to allow taxpayers to deduct the income tax paid to other states on income also taxed by Louisiana, so as not to subject the taxpayer to double taxation.

If a filing extension was granted prior to July 1, 2015, and the return filed after July 1, 2015, one-third of the reduced portion of the credit may be claimed on the taxpayer's return for each of the taxable years beginning during calendar years 2017, 2018, and 2019.

Legal Citation

R.S. 47:33

Origin

Acts 1946, No. 203, amended by Acts 2015, No. 109, Acts 2018, 2nd Ex. Sess., No. 6; Acts 2023, No. 413

Effective date

1946

Beneficiaries

Louisiana resident individuals who derive taxable income from other states

Estimated Fiscal Effect	
FYE 6-24	FYE 6-25
\$132,413,000	\$129,765,000

The estimated revenue loss for FYE 6-24 and 6-25 does not reflect tax reform as provided by Acts 2021, No. 395.

37. Contribution of Tangible Property of a Sophisticated & Technological Nature to Educational Institutions

A non-refundable credit is allowed for contributions of tangible personal property of a sophisticated and technological nature to educational institutions. For returns filed prior to July 1, 2015, the credit allowed is 40 percent of the property's value, or, in the case of sales below cost, 40 percent of the difference between the price received and the property's value, subject to the limitations prescribed in the statute. For returns filed on or after July 1, 2015, regardless of the tax year to which it relates, the credit allowed is for 29 percent, subject to the limitations prescribed in the statute. The purpose of this credit is to allow a tax credit to corporations, persons, estates, and trusts that donate, sell below cost, or contribute properties of a sophisticated and technological nature to educational institutions in the state of Louisiana.

If a filing extension was granted prior to July 1, 2015, and the return filed after July 1, 2015, one-third of the reduced portion of the credit may be claimed on the taxpayer's return for each of the taxable years beginning during calendar years 2017, 2018, and 2019.

Legal Citations

R.S. 47:37, R.S. 47:287.755

Origin

Acts 1983, No. 667, and Acts 1986, 1st Ex. Sess., No. 16; amended by Acts 1997, No. 658; Acts 2015, No. 125; Acts 2017, Nos. 400 and 403

Effective Date

January 1, 1984

Sunset Date

December 31, 2019

Beneficiaries

Educational institutions, students, teachers, the state as a whole, and donors who make a contribution of equipment

Estimated Fiscal Effect

The Department is unable to estimate the fiscal effect; this credit sunsetted December 31, 2019.

{ Credits }

38. Louisiana Work Opportunity

A non-refundable credit is allowed for a business that hires an eligible re-entrant. "Eligible re-entrant" means an inmate or former inmate who is eligible to participate and is actively participating in a work release program provided for in R.S. 15:711, 1111, 1199.9, or 1199.10 and meets all of the criteria provided for in R.S. 15:1199.7. The credit is equal to 5% of the total wages paid to an eligible re-entrant in an eligible job for twelve consecutive months following release of the eligible re-entrant from imprisonment. The credit is limited to \$2,500 per eligible re-entrant and is earned upon certification from the Dept. of Public Safety and Corrections or the applicable sheriff. Only one credit may be earned per eligible re-entrant and the credit may be carried forward for a period not to exceed 5 years.

Legal Citations

R.S. 47:287.750

Origin

Acts 2021, No. 453

Effective Date

June 23, 2021

Sunset Date

December 31, 2027

Beneficiaries

Businesses employing one or more eligible re-entrants

Administration

The purpose of this exemption is achieved in a fiscally effective manner.

Estimated Fiscal Effect	
FYE 6-24	FYE 6-25
\$15,000	\$15,000

39. Certain Disabilities

For returns filed prior to July 1, 2015, a non-refundable credit of \$100 is allowed for taxpayers, spouses, or dependents who are blind, deaf, mentally incapacitated, or have lost the use of a limb. For returns filed on or after July 1, 2015, regardless of the tax year to which it relates, the credit is \$72. The purpose of this credit is to reduce the tax burden for persons with certain disabilities.

If a filing extension was granted prior to July 1, 2015, and the return filed after July 1, 2015, one-third of the reduced portion of the credit may be claimed on the taxpayer's return for each of the taxable years beginning during calendar years 2017, 2018, and 2019.

Legal Citation

R.S. 47:297(A)

Origin

Acts 1980, No. 316, amended by Acts 2015, No. 125; Acts 2017, No. 400

Effective Date

Taxable periods beginning after December 31, 1979

Sunset Date

December 31, 2019

Beneficiaries

Individual taxpayers with certain disabilities

Estimated Fiscal Effect

The Department is unable to estimate the fiscal effect; this credit sunsetted December 31, 2019.

{ Credits }

40. Special Allowable Credits

A non-refundable credit is allowed for a percentage of certain federal income tax credits. Beginning in 1975, the use of federal tax as an entry into state tax tables gave taxpayers benefit of the following credits:

- credit for contributions to candidates for public office
- credit for the elderly
- investment credit
- foreign tax credit
- work incentive credit
- jobs credit
- residential energy credit

In 1980, the method was changed to use federal adjusted gross income to calculate the amount of tax due. Because the change eliminated federal tax credits, this provision was enacted. Beginning in 1986, the credit is equal to 10 percent, limited to \$25. For returns filed on or after July 1, 2015, regardless of the tax year to which it relates, the credit is 7.2 percent, limited to \$18.

For taxable periods beginning on or after January 1, 2017, the credit is equal to 7 percent, limited to \$18. The purpose of this credit is to allow some of the federal credits to also be applied against the state tax liability.

If a filing extension was granted prior to July 1, 2015, and the return filed after July 1, 2015, one-third of the reduced portion of the credit may be claimed on the taxpayer's return for each of the taxable years beginning during calendar years 2017, 2018, and 2019.

Legal Citation

R.S. 47:297(B)

Origin

Acts 1980, No. 316; Acts 2015, No. 125; Acts 2017, Nos. 400 and 403

Effective Date

Taxable periods beginning after December 31, 1979

Sunset Date

December 31, 2019

Beneficiaries

Individual taxpayers who are entitled to certain federal credits

Estimated Fiscal Effect

This credit sunsetted December 31, 2019.

41. Education

A non-refundable credit is allowed for each qualified dependent child who was in school in kindergarten through 12th grade at least part of the year. This credit enacted in 1980, was suspended beginning with the tax year 1986 through tax year 1995. The credit was again suspended beginning with the tax year 2000 through tax year 2005.

Until the end of FYE 6-15, the credit is equal to \$25 per qualified dependent child. For returns filed on or after July 1, 2015, regardless of the tax year to which it relates, the credit is equal to \$18. Starting with tax year 2015, the credit is limited to Louisiana residents for dependents attending school in Louisiana who does not claim the elementary and secondary school tuition deduction. The credit is sunsetted and is no longer available starting with tax year 2017.

If a filing extension was granted prior to July 1, 2015, and the return filed after July 1, 2015, one-third of the reduced portion of the credit may be claimed on the taxpayer's return for each of the taxable years beginning during calendar years 2017, 2018, and 2019.

Legal Citation

R.S. 47:297(D)

Origin

Acts 1980, No. 316, amended by Acts 2000, No. 38; Acts 2002, No. 25; Acts 2015, Nos. 125 and 140; Acts 2017, No. 375

Effective Date

Taxable periods beginning after December 31, 2005

Sunset Date

Taxable periods beginning after December 31, 2016

Beneficiaries

Individual taxpayers with school age dependent children

Estimated Fiscal Effect

This credit sunsetted December 31, 2016.

{ Credits }

42. Certain Child Care Expenses

Taxpayers are allowed a credit for a percentage of the federal child and dependent care credit taken on a resident's federal income tax return. If a federal credit was not taken because of the alternative minimum tax, then no state credit is allowed because the Louisiana credit is based on the credits taken on the federal return.

The state child care tax credit is allowed as follows:

Federal Adjusted Gross Income	Percent of Federal Credit
\$25,000 or less	50%
\$25,001 to \$35,000	30%
\$35,001 to \$60,000	10%
Over \$60,000	Lesser of \$25 or 10%

For tax years beginning on or after January 1, 2006 taxpayers whose federal adjusted gross income is \$25,000 or less will be allowed a refundable credit without regard to whether a federal credit is claimed.

Legal Citation

R.S. 47:297.4

Origin

Acts 2002, No. 25, amended by Acts 2005, No. 495

Effective Date

Taxable periods beginning on or after January 1, 2003

Beneficiaries

Individual taxpayers who are claiming a child and dependent care credit on their federal income tax return

Estimated Fiscal Effect	
FYE 6-24	FYE 6-25
\$13,794,000	\$14,070,000

The estimated revenue loss for FYE 6-24 and FYE 6-25 does not reflect tax reform as provided by Acts 2021, No. 395.

43. Gasoline & Special Fuels Taxes for Commercial Fisherman

A non-refundable credit is allowed for gasoline and special fuels taxes paid for operating or propelling any commercial fishing boat, if a refund of the taxes has not been received pursuant to R.S. 47:802.2 and R.S. 47:1681. For returns filed on or after July 1, 2015, regardless of the tax year to which it relates, the credit is equal to 72 percent of the gasoline and special fuels taxes. The purpose of this credit is to allow taxpayers additional time to obtain a refund of the taxes since under R.S. 47:802.2 and R.S. 47:1681 the refund application period is only six months.

If a filing extension was granted prior to July 1, 2015, and the return filed after July 1, 2015, one-third of the reduced portion of the credit may be claimed on the taxpayer's return for each of the taxable years beginning during calendar years 2017, 2018, and 2019.

Legal Citation

R.S. 47:297(C)

Origin

Act 1993, No. 164, amended by Acts 2015, No. 125; Acts 2017, Nos. 400 and 403

Effective Date

For taxable years beginning after December 31, 1992

Sunset Date

December 31, 2019

Beneficiaries

Licensed commercial fishermen

Estimated Fiscal Effect

This credit sunsetted December 31, 2019.

{ Credits }

44. Family Responsibility

A non-refundable credit is allowed for 33.33 percent of the amount a taxpayer contributed in a program of voluntary family responsibility developed and implemented by the Department of Health. The credit is limited to \$200 per year. For returns filed on or after July 1, 2015, regardless of the tax year to which it relates, the credit is for 24 percent, limited to \$144 per year. The purpose of this credit is to encourage individuals to donate money to the Family Responsibility Program.

If a filing extension was granted prior to July 1, 2015, and the return filed after July 1, 2015, one-third of the reduced portion of the credit may be claimed on the taxpayer's return for each of the taxable years beginning during calendar years 2017, 2018, and 2019.

Legal Citations

R.S. 47:297(F) and R.S. 46:449

Origin

Acts 1983, No. 672, amended by Acts 2015, No. 125; Acts 2017, Nos. 400 and 403

Effective Date

Taxable periods beginning after December 31, 1982

Repealed

Acts 2019, No. 202 for income tax periods beginning on or after January 1, 2019.

Beneficiaries

Persons receiving intermediate or skilled nursing care in the state with insufficient income and resources to meet the costs of the care

Estimated Fiscal Effect

This credit is repealed as of December 31, 2018.

45. Small-Town Health Professional

A non-refundable credit is allowed for qualified doctors, primary nurse practitioners, and dentists who relocate their primary office to certain locations, for the lesser of the tax due or \$3,600 per taxable year up to a maximum of five years. For taxable periods beginning on or after January 1, 2019, Act 338 of the 2019 Regular Session expanded eligibility of the credit to include qualified physician assistants and optometrists. The amount of credit certified by the Department of Health and granted by the Department of Revenue is capped at \$1.5 million per calendar year. The purpose of this credit is to encourage eligible medical professionals to locate to small towns.

If a filing extension was granted prior to July 1, 2015, and the return filed after July 1, 2015, one-third of the reduced portion of the credit may be claimed on the taxpayer's return for each of the taxable years beginning during calendar years 2017, 2018, and 2019.

Legal Citation

R.S. 47:297(H)

Origin

Acts 1991, No. 1059, amended by Acts 2015, No. 125; Acts 2017, Nos. 342 and 400; Acts 2019, No. 338

Effective Date

January 1, 1991

Sunset Date

December 31, 2020

Beneficiaries

Eligible medical professionals who locate in small towns and the hospitals, residents, and patients of that area

Estimated Fiscal Effect

This credit is repealed as of December 31, 2020.

{ Credits }

46. Bone Marrow Donor Expense

A non-refundable credit is allowed for 25 percent of certain expenses paid or incurred during the tax year by an employer to provide a program for employees who are potentially or who actually become bone marrow donors for returns filed prior to July 1, 2015. For returns filed on or after July 1, 2015, regardless of the tax year to which it relates, the credit is allowed for 18 percent of qualified expenses. The purpose of this credit is to encourage bone marrow donation.

If a filing extension was granted prior to July 1, 2015, and the return filed after July 1, 2015, one-third of the reduced portion of the credit may be claimed on the taxpayer's return for each of the taxable years beginning during calendar years 2017, 2018, and 2019.

Legal Citation

R.S. 47:297(I)

Origin

Acts 1992, No. 206, amended by Acts 2015, No. 125; Acts 2017, Nos. 400 and 403

Effective Date

August 21, 1992

Sunset Date

December 31, 2019

Provision for Other Taxes

R.S. 47:287.758

Beneficiaries

Individuals who donate bone marrow and individuals who need bone marrow transplants

Estimated Fiscal Effect

This credit sunsetted December 31, 2019.

47. Educational Expenses Incurred for Degree Related to Law Enforcement

For returns filed prior to July 1, 2015, a non-refundable credit is allowed for certain law enforcement officers and employees of the Department of Public Safety and Corrections for certain educational expenses incurred in pursuit of an undergraduate degree related to law enforcement. The amount of credit allowed in a tax year is equal to the lesser of the tax due, the amount of the qualifying educational expenses, or \$750. For returns filed on or after July 1, 2015, regardless of the tax year to which it relates, the amount of credit allowed in a tax year is equal to the lesser of the tax due, 72 percent of the qualifying educational expenses, or \$540.

If a filing extension was granted prior to July 1, 2015, and the return filed after July 1, 2015, one-third of the reduced portion of the credit may be claimed on the taxpayer's return for each of the taxable years beginning during calendar years 2017, 2018, and 2019.

Legal Citation

R.S. 47:297(J)

Origin

Acts 1994, No. 23, amended by Acts 2015, No. 125; Acts 2017, Nos. 400 and 403

Effective Date

Taxable periods beginning on or after January 1, 1995

Sunset Date

December 31, 2019

Beneficiaries

Employees and law enforcement officers pursuing a degree related to law enforcement

Estimated Fiscal Effect

This credit sunsetted December 31, 2019.

{ Credits }

48. Employment of Certain First-Time Drug Offenders

For returns filed prior to July 1, 2015, a non-refundable credit of \$200 per employee per year for a maximum of two years is allowed for employing certain first-time drug offenders. For returns filed on or after July 1, 2015, regardless of the tax year to which it relates, the credit is \$144 per employee per year. The offender must have successfully completed a court-ordered drug treatment rehabilitation program, must be less than 25 years old at the time of initial employment, and must have worked for 180 full days. The purpose of this credit is to encourage employment of first-time drug offenders who complete a drug rehabilitation program.

If a filing extension was granted prior to July 1, 2015, and the return filed after July 1, 2015, one-third of the reduced portion of the credit may be claimed on the taxpayer's return for each of the taxable years beginning during calendar years 2017, 2018, and 2019.

Legal Citation

R.S. 47:297(K)

Origin

Acts 1994, No. 104, amended by Acts 2015, No. 125; Acts 2017, Nos. 400 and 403

Effective Date

Taxable periods beginning on or after January 1, 1994

Sunset Date

December 31, 2019

Beneficiaries

First-time drug offenders who are employed by businesses that receive the credit and the companies and individuals who employ them

Estimated Fiscal Effect

This credit sunsetted December 31, 2019.

49. Purchase of Bulletproof Vest

For returns filed prior to July 1, 2015, a non-refundable credit is allowed for the purchase of a bulletproof vest by qualified law enforcement officers and certain employees of the Department of Public Safety and Corrections. The credit allowed is for the purchase price of the vest or \$100, whichever is less. For returns filed on or after July 1, 2015, regardless of the tax year to which it relates, the credit allowed is 72 percent of the purchase price of the vest or \$72, whichever is less. Only one credit is allowed for the five-year period beginning with the purchase of the vest.

If a filing extension was granted prior to July 1, 2015, and the return filed after July 1, 2015, one-third of the reduced portion of the credit may be claimed on the taxpayer's return for each of the taxable years beginning during calendar years 2017, 2018, and 2019.

Legal Citation

R.S. 47:297(L)

Origin

Acts 1998, No. 20, amended by Acts 2015, No. 125; Acts 2017, Nos. 400 and 403

Effective date

Taxable periods beginning after December 31, 1997

Sunset Date

December 31, 2019

Beneficiaries

Law enforcement officers and certain employees of the Department of Public Safety and Corrections

Estimated Fiscal Effect

This credit sunsetted December 31, 2019.

{ Credits }

50. Employment of Certain First-Time Nonviolent Offenders

For returns filed prior to July 1, 2015, a non-refundable credit of \$200 per employee per year for a maximum of two years is allowed for employing certain first time non-violent offenders. For returns filed on or after July 1, 2015, regardless of the tax year to which it relates, the credit is for \$140 per employee. The offender must have successfully completed a court-ordered program and have worked 180 full-time days. The purpose of this credit is to encourage employment of first-time nonviolent offenders.

If a filing extension was granted prior to July 1, 2015, and the return filed after July 1, 2015, one-third of the reduced portion of the credit may be claimed on the taxpayer's return for each of the taxable years beginning during calendar years 2017, 2018, and 2019.

Legal Citation

R.S. 47:297(O)

Origin

Acts 2005, Nos. 285, amended by Acts 2015, No. 125; Acts 2017, Nos. 400 and 403

Effective Date

Taxable periods beginning on or after January 1, 2005

Sunset Date

December 31, 2019

Provision for Other Taxes

R.S. 47:287.752

Beneficiaries

First time nonviolent offenders who are employed by businesses that receive the credit and the companies and individuals who employ them

Estimated Fiscal Effect

This credit sunsetted December 31, 2019.

51. Accessible and Barrier-Free Constructed Home

A non-refundable credit is allowed for taxpayers who include accessible and barrier-free design elements in the construction of a new one- or two-family dwelling. The taxpayer must own the newly constructed one- or two-family dwelling and must qualify for and claim the homestead exemption on the home and the credit must be taken in the taxable year in which the construction of the dwelling is completed. Only one tax credit may be granted per dwelling. For tax years beginning before 2018, the credit is for the lesser of 72 percent of the tax due or \$720.

Beginning with tax year 2018, the credit is for \$5,000, or the cost of the construction of a new one- or two-family dwelling or the renovation of an existing dwelling, whichever is less. The taxpayer must own the newly constructed one- or two-family dwelling and must qualify for and claim the homestead exemption on the home. The taxpayer shall be allowed the credit in any case where there is a valid enforceable contract of a lease, as defined in Civil Code Article 2668, between the taxpayer and any individual who has a physical disability that requires or will require, the inclusion of accessible and barrier-free design elements in the dwelling and who occupies and resides in any portion of such dwelling pursuant to the terms of the contract of lease. The total amount of credits allowed in any calendar year may not exceed \$500,000.

Legal Citation

R.S. 47:297(P)

Origin

Acts 2011, No. 392, amended by Acts 2015, No. 125; Acts 2017, Nos. 270, 400 and 403

Effective Date

Taxable periods beginning on or after January 1, 2012

Sunset Date

December 31, 2019

Beneficiaries

Taxpayers who include accessible and barrier-free design elements in either the construction of a new home or renovation of an existing dwelling

Estimated Fiscal Effect

This credit sunsetted December 31, 2019; however, any unused credits may still be used.

{ Credits }

52. Stillborn Child

A refundable credit of \$2,000 is allowed for taxpayers who have undergone delivery of a stillborn child. A "stillborn child" is a child who meets the requirements set forth in R.S. 47:297.19(B). Taxpayers must be a resident and will claim the credit on their return for the taxable year in which the stillbirth occurred.

Legal Citation

R.S. 47:297.19

Origin

Acts 2021, No. 467

Effective Date

Taxable periods beginning on or after January 1, 2012

Beneficiaries

Any taxpayer who delivers a stillborn child

Estimated Fiscal Effect		
FYE 6-24	FYE 6-25	
\$57,000	\$58,000	

The estimated revenue loss for 6-24 and FYE 6-25 does not reflect tax reform as provided by Acts 2021, No. 395.

53. Pregnancy Related Death

A refundable income tax credit is allowed for the reasonable funeral and burial expenses associated with the pregnancy-related death of a Louisiana resident. The estate of the deceased can claim the credit. If the estate does not claim the credit, the individual who actually paid the funeral and burial expenses may claim the credit. The credit is for the actual reasonable funeral and burial expenses paid or \$5,000, whichever is less, and must be claimed for the taxable year in which the death occurred.

To qualify, the death must have occurred while pregnant, during labor and delivery, or within one year after child-birth from a pregnancy complication, a chain of events initiated by the pregnancy, or the aggravation of an unrelated condition by the normal effects of the pregnancy.

Legal Citation

R.S. 47:297.22

Origin

Acts 2021, No. 470

Effective Date

January 1, 2022

Beneficiaries

Individuals or estates who pay funeral and burial expenses for a pregnancy-related death

Estimated Fiscal Effect

A negligible amount for this credit was reported by taxpayers on the individual income tax return data available at the time of publication.

Note: This amount includes the total revenue loss for number 14, fiduciary income tax section.

{ Credits }

54. Firearm Safety Device

A non-refundable credit is allowed for the purchase of one or more firearm safety devices in an eligible transaction. The credit is equal to the amount of the purchase price limited to \$500. The purchase must be from a federally licensed dealer. Eligible items include safes, gun safes, gun cases, lock boxes, or other devices designed to be or can be used to store a firearm and which can only be unlocked by a key, combination or other similar means. The credit may not be claimed for more than one transaction, but multiple qualifying items can be purchased in the single transaction. The amount of credits granted by the Department of Revenue is capped at \$500,000 per calendar year and will be granted on a first-come, first-serve basis. Unused credits may be carried forward five years.

Legal Citation

R.S. 47:297.24

Origin

Acts 2023, No. 403

Effective Date

Taxable periods beginning on or after January 1, 2023

Sunset Date

December 31, 2027

Beneficiaries

Taxpayers who purchase eligible firearm safety device

Estimated Fiscal Effect

The Department is unable to estimate the fiscal effect; this credit is effective January 1, 2023.

55. Donations to Assist Qualified Playgrounds

A non-refundable tax credit is allowed for donations to assist qualified playgrounds in certain economically depressed areas. The donation may be in the form of cash, equipment, goods, or services. The purpose of this credit is to encourage donations to qualifying playgrounds.

For returns filed prior to July 1, 2015, the credit is equal to the lesser of \$1,000 or one-half the value of the donation. For returns filed on or after July 1, 2015, regardless of the tax year to which it relates, the credit is equal to the lesser of \$720 or 36 percent of the value of the donation.

If a filing extension was granted prior to July 1, 2015, and the return filed after July 1, 2015, one-third of the reduced portion of the credit may be claimed on the taxpayer's return for each taxable year beginning during calendar years 2017, 2018, and 2019.

Legal Citation

R.S. 47:6008

Origin

Acts 1992, No. 898, amended by Acts 1997, No. 658; Acts 2002, No. 11; Acts 2015, No. 125; Acts 2016, 1st Ex. Sess., No. 29; Acts 2017, No. 400

Effective Date

Tax periods beginning after December 31, 1992

Beneficiaries

Economically depressed areas benefit from this credit, which should help to improve the quality of life of the residents

Estimated Fiscal Effect

A negligible amount for this credit was reported by taxpayers on the individual income tax return data available at the time of publication.

{ Credits }

56. Debt Issuance Costs

An economic development corporation is allowed a non-refundable credit equal to the filing fee paid to the Louisiana Bond Commission for the preparation and issuance of bonds for returns filed prior to July 1, 2015. For returns filed on or after July 1, 2015, regardless of the tax year to which it relates, the credit is equal to 72 percent of the filing fee paid. The credit is taken in the taxable period in which the expenses were incurred.

If a filing extension was granted prior to July 1, 2015, and the return filed after July 1, 2015, one-third of the reduced portion of the credit may be claimed on the taxpayer's return for each of the taxable years beginning during calendar years 2017, 2018, and 2019.

Legal Citation

R.S. 47:6017

Origin

Acts 2002, No. 78, amended by Acts 2015, No. 125; Acts 2016, 1st Ex. Sess., No. 29; Acts 2017, No. 400

Effective Date

June 25, 2002

Beneficiaries

Economic development corporations

Estimated Fiscal Effect

\$0; this credit has been inactive. No future activity is anticipated.

57. Donations of Property to Certain Offices and Agencies

A non-refundable credit is allowed for 50 percent of the value of historical property donated to the Old State Capitol, the State Capitol Complex, and the State Archives. The amount of the credit in any year is limited to 50 percent of the donor's tax liability. The maximum amount of credit that may be granted in the aggregate in any single year is \$70,000. The purpose of this credit is to encourage donations to certain state agencies of property with historical value. This serves to preserve such property for future generations.

Legal Citation

R. S. 47:6011

Origin

Acts 1996, No. 10, amended by Acts 1998, No. 16

Effective Date

August 1, 1996

Sunset Date

June 30, 2000

However, unused credits may be carried forward until the full credit has been used.

Beneficiaries

Individuals who make such donations

Estimated Fiscal Effect

This credit sunsetted as of June 30, 2000; however, any unused credits may still be used. No activity is anticipated.

{ Credits }

Donations of Materials, Equipment, or Instructors Made to Certain Training Providers

A non-refundable credit is allowed for donations of materials, equipment, or instructors made to training providers, vocational/technical schools, apprenticeship programs registered with the Louisiana Workforce Commission, or community colleges within the state. For returns filed prior to July 1, 2015, the credit is for one-half the value of the materials, equipment, or services donated. For returns filed on or after July 1, 2015, regardless of the tax year to which it relates, the credit is for 36 percent of the value. The tax credit when combined with other tax credits cannot exceed 20 percent of the employer's tax liability for any taxable year.

If a filing extension was granted prior to July 1, 2015, and the return filed after July 1, 2015, one-third of the reduced portion of the credit may be claimed on the taxpayer's return for each of the taxable years beginning during calendar years 2017, 2018, and 2019.

Legal Citation

R.S. 47:6012

Origin

Acts 1998, No. 30, amended by Acts 2002, No. 11; Acts 2015, No. 125; Acts 2017, No. 400

Effective Date

June 24, 1998

Sunset Date

December 31, 2000

Reestablished

August 15, 2002 for taxable periods beginning after December 31, 2002

Beneficiaries

Individuals who take the tax credit and the citizens of the state that benefit from better equipped training facilities

Estimated Fiscal Effect

The Department is unable to estimate the fiscal effect; there were no credits reported in the Fiscal Year 2022-23.

59. Long-Term Care Insurance Premiums

For returns filed prior to July 1, 2015, an individual who purchases a federally qualifying long-term care insurance policy is allowed a non-refundable credit for 10 percent of the total amount of premiums paid annually. For returns filed on or after July 1, 2015, regardless of the tax year to which it relates, an individual who purchases a federally qualifying long-term care insurance policy is allowed a tax credit for 7 percent of the total amount of premiums paid annually. Taxpayers applying for the credit must complete a form prescribed by the department.

For the premiums to qualify for the credit, the long-term care insurance policy must:

- Be approved by the commissioner of insurance for sale in Louisiana.
- Comply with the requirements of Part VI of Chapter 1 of Title 22 of the Louisiana Revised Statutes of 1950.
- Qualify for the federal credit as a long-term care insurance contract as defined in Section 7702B(b) of the Internal Revenue Code of 1986.

If a filing extension was granted prior to July 1, 2015, and the return filed after July 1, 2015, one-third of the reduced portion of the credit may be claimed on the taxpayer's return for each of the taxable years beginning during calendar years 2017, 2018, and 2019.

Legal Citation

R.S. 47:297(M)

Origin

Acts 2002, No. 54, amended by Acts 2015, No. 125; Acts 2017, Nos. 400 and 403

Effective Date

The credit becomes effective if and when the legislature enacts a special fund to finance the credit.

Sunset Date

December 31, 2019

Beneficiaries

Individuals who purchase a federally qualifying long-term care insurance policy

Estimated Fiscal Effect

The legislature has not created a special fund to finance the credit.

{ Credits }

60. Living Organ Donation

For returns filed prior to July 1, 2015, a non-refundable credit is allowed for expenses by a taxpayer if related to the taxpayer's travel or absence from work related to the taxpayer's or the taxpayer's spouse's living organ donation. The amount of credit allowed shall not exceed \$10,000 per organ donation. For returns filed on or after July 1, 2015, regardless of the tax year to which it relates, the credit is equal to 72 percent of the expenses paid, limited to \$7,200 per organ donation.

If a filing extension was granted prior to July 1, 2015, and the return filed after July 1, 2015, one-third of the reduced portion of the credit may be claimed on the taxpayer's return for each of the taxable years beginning during calendar years 2017, 2018, and 2019.

Legal Citation

R.S. 47:297(N)

Origin

Acts 2005, No. 277, amended by Acts 2015, No. 125; Acts 2017, Nos. 400 and 403

Effective Date

July 1, 2005, applicable to tax years beginning on or after January 1, 2005

Sunset Date

December 31, 2019; however, taxpayers have ten years to utilize the credit.

Beneficiaries

Taxpayers making a living organ donation

Estimated Fiscal Effect

A negligible amount for this credit was reported by taxpayers on the individual tax return data available at the time of publication.

61. Employment-Related Expense for Maintaining Household for Certain Disabled Dependents

A non-refundable credit is allowed for persons maintaining a household that includes dependents who are physically or mentally disabled. The credit is equal to the applicable percentage of employment related expense allowable pursuant to Section 21 of the Internal Revenue Code. Unused credits are carried forward. The purpose of this credit is to provide some relief to taxpayers who incur such extraordinary expenses.

Legal Citation

R.S. 47:297.2

Origin

Acts 1996, No. 27, amended by Acts 2017, No. 403

Effective Date

Taxable periods beginning after December 31, 1996

Sunset Date

December 31, 2019

Beneficiaries

Families with disabled dependents benefit from this credit

Estimated Fiscal Effect

This credit sunsetted December 31, 2019.

{ Credits }

62. Employment of the Previously Unemployed

A non-refundable credit is allowed for employment of each previously unemployed person in a qualified newly created full-time job and is allowed during the taxable period that the employee has completed one year of full-time service with the employer. The credit is in lieu of other job tax credits provided for in the law. The purpose of this credit is to encourage creation of new jobs, which will provide job opportunities for the previously unemployed. For returns filed prior to July 1, 2015, the credit is \$750 for each qualified new job and employee. For returns filed on or after July 1, 2015, regardless of the tax year to which it relates, the credit is \$540 for each qualified new job and employee.

If a filing extension was granted prior to July 1, 2015, and the return filed after July 1, 2015, one-third of the reduced portion of the credit may be claimed on the taxpayer's return for each of the taxable years beginning during calendar years 2017, 2018, and 2019.

Legal Citation

R.S. 47:6004

Origin

Acts 1989, No. 636, amended by Acts 2015, No. 125; Acts 2016, 1st Ex. Sess., No. 29; Acts 2017, No. 400

Effective Date

Taxable periods beginning on or after July 1, 1990

Repealed

Acts 2019, No. 202 for income tax periods beginning on or after January 1, 2019. However, taxpayers have five years to utilize the credit.

Beneficiaries

Corporations who hire previously unemployed Louisiana citizens as well as Louisiana citizens who benefit from new employment, production and income opportunities

Estimated Fiscal Effect

This credit is repealed as of December 31, 2018; however, any unused credits may still be used. No activity is anticipated.

63. Purchase of Qualified Recycling Equipment

A non-refundable credit is allowed for the purchase of new recycling manufacturing or process equipment and/or qualified service contracts. If the equipment is sold before the total credit is claimed, the credit otherwise allowable may be claimed in the tax year of the sale and any unused credit is canceled for future periods.

The amount of the credit is computed at 20 percent of the cost of the equipment less other tax credits received for the purchase of the equipment, but may not exceed 50 percent of the tax liability before the credit for returns filed prior to July 1, 2015. Total credits certified by the secretary of the Department of Environment Quality in any calendar year shall not exceed five million dollars. For returns filed on or after July 1, 2015, regardless of the tax year to which it relates, the credit is allowed for 14.4 percent of the qualifying purchase or contract. For tax years beginning on or after January 1, 2017, the credit is allowed is for 14 percent. The total credits certified in any calendar year shall not exceed \$3.6 million.

If a filing extension was granted prior to July 1, 2015, and the return filed after July 1, 2015, one-third of the reduced portion of the credit may be claimed on the taxpayer's return for each of the taxable years beginning during calendar years 2017, 2018, and 2019.

Legal Citation

R.S. 47:6005

Origin

Acts 1991, Nos. 359 and 1052, amended by Acts 2005, No. 319; Acts 2015, No. 125; Acts 2017, No. 400

Effective Date

Reestablished June 30, 2005

Beneficiaries

Individuals who invest in qualifying equipment in the state as well as Louisiana citizens who benefit from an improved environment

Estimated Fiscal Effect	
FYE 6-24	FYE 6-25
Negligible	Negligible

{ Credits }

64. Louisiana Basic Skills Training

For returns filed prior to July 1, 2015, corporations are allowed a non-refundable credit of \$250 per qualified employee who participates in a basic-skills training program at an accredited school. The credit cannot exceed \$30,000 for any single business in a particular year. For returns filed on or after July 1, 2015, regardless of the tax year to which it relates, the credit is allowed for \$180 per qualified employee and is limited to \$21,600 for any single business or industry enterprise in a particular tax year. "Basic skills" training means any employer-paid training for qualified employees that enhances the employees' reading, writing, or mathematical skills to at least a twelfth grade level. The purpose of this credit is to encourage corporations to provide basic skills training, which will result in a more educated workforce.

If a filing extension was granted prior to July 1, 2015, and the return filed after July 1, 2015, one-third of the reduced portion of the credit may be claimed on the taxpayer's return for each of the taxable years beginning during calendar years 2017, 2018, and 2019.

Legal Citation

R.S. 47:6009

Origin

Acts 1992, No. 1098, amended by Acts 2015, No. 125; Acts 2016 1st Ex. Sess., No. 29; Acts 2017, No. 400

Effective Date

July 1, 1993

Repealed

Acts 2019, No. 202 for income tax periods beginning on or after January 1, 2019. However, taxpayers have two years to utilize the credit.

Beneficiaries

Companies who provide qualified training to employees as well as Louisiana employees who benefit from improved skills

Estimated Fiscal Effect

This credit is repealed as of December 31, 2018.

65. Apprenticeship (2007)

A non-refundable credit is allowed for employers for employing eligible apprentices. The credit is equal to one dollar for each hour of employment of each eligible apprentice, not to exceed 1,000 hours for each eligible apprentice. An eligible apprentice is a person who has entered into a written apprentice agreement with an employer or an association of employers pursuant to a registered apprenticeship program or a person who is enrolled in a training program accredited by the National Center for Construction Education and Research that has no less than four levels of training and no less than 500 hours of instruction.

Legal Citation

R.S. 47:6033

Origin

Acts 2007, No. 472, amended by Acts 2011, No. 126

Effective Date

July 11, 2007 for taxable periods beginning after December 31, 2007

Repealed

Acts 2015, No. 357, effective June 29, 2015

However, taxpayers have ten years to utilize credit.

Beneficiaries

Employers of eligible apprentices

Estimated Fiscal Effect

This credit is repealed as of June 29, 2015; however, any unused credits may still be used. No activity is anticipated.

{ Credits }

66. Rehabilitation of Historic Structures

A non-refundable credit is allowed for the eligible cost and expenses incurred during the rehabilitation of a historic structure located in either a downtown development or a cultural district, or contributing to the National Register of Historic Places. Eligible structures must be nonresidential real property or residential rental property. The credit is 25 percent for eligible costs and expenses of the rehabilitation incurred prior to January 1, 2018; 20 percent for eligible costs and expenses incurred on or after January 1, 2018, but prior to January 1, 2023; and 25 percent for eligible costs and expenses incurred on or after January 1, 2023. Additionally, for qualifying properties located in a rural area, the credit is 35 percent of the eligible costs and expenses incurred on or after January 1, 2023. No taxpayer or affiliate shall claim more than five million dollars of credit per year for any number of structures rehabilitated within a particular downtown development or a cultural district. The credit is earned only in the year in which the property attributable to the expenditures is placed in service.

For Part 2 applications received by the Department of Culture, Recreation and Tourism (CRT) on or after January 1, 2021, no more than \$125 million in credits can be certified per calendar year.

Legal Citation

R.S. 47:6019

Origin

Acts 2002, No. 60, amended by Acts 2004, 1st Ex. Sess., No. 12; Acts 2005, No. 439; Acts 2007, No. 182 and 298; Acts 2009, No. 444; Acts 2011, No. 409; Acts 2013, Nos. 263 and 418; Acts 2015, No. 108; Acts 2017, No. 403; Acts 2020, 1st Ex. Sess., No. 25; Acts 2023, No. 426

Effective Date

July 1, 2002 and taxable periods beginning January 1, 2008 for a cultural district

Sunset Date

Taxable periods ending prior to January 1, 2029

However, taxpayers have five years to utilize the credit.

Beneficiaries

Individuals or businesses rehabilitating a qualified historic structure

Estimated Fiscal Effect	
FYE 6-24	FYE 6-25
\$78,076,000	\$78,076,000

The estimated revenue loss for FYE 6-24 and FYE 6-25 does not reflect tax reform as provided by Acts 2021, No. 395.

67. Youth Jobs

A non-refundable credit is allowed for a business that hires one or more eligible youths on or after July 1, 2021. "Eligible youths" means an individual who has attained the age of 16 but has not yet attained the age of 24, is unemployed prior to being hired by a business applying for the credit, will be working full-time or part-time that pays wages that are equivalent to the wages paid for similar jobs, with adjustments for experience or training, and meets at least one of other enumerated criteria. The credit is equal to \$1,250 for each eligible youth hired in a full-time position and \$750 for each eligible youth hired in a part-time position. The credit is capped at \$5 million per calendar year.

Legal Citation

R.S. 47:6028

Origin

Acts 2021, No. 454

Effective Date

June 23, 2021

Sunset Date

June 30, 2027

Beneficiaries

Businesses hiring one or more eligible youths

Administration

The purpose of this exemption is achieved in a fiscally effective manner.

Estimated Fiscal Effect

See number 41, corporation income tax section.

{ Credits }

68. Apprenticeship (2022)

A non-refundable credit is allowed for a business that hires an eligible apprentice. An "Eligible Apprentice" means 1.) a person who has entered into a written apprenticeship agreement with an employer or an association of employers pursuant to a registered apprenticeship program provide for in Chapter 4 of Title 23 of LA Revised Statutes of 1950 or 2.) is enrolled in a training program accredited by the National Center for Construction Education and Research which has no less than four levels of training and no less than 500 hours of instruction. For each eligible apprentice employed for a minimum of 250 hours, the credit is equal to \$1.25 per hour of employment for a maximum credit of \$1,250 per eligible apprentice. The credit may be carried forward for a period not to exceed 5 years. The credit is capped at \$2 million dollars per calendar year.

Legal Citation

R.S. 47:6033

Origin

Acts 2021, No. 454

Effective Date

Taxable periods beginning after December 31, 2021

Beneficiaries

Businesses employing one or more eligible apprentices

Administration

The purpose of this exemption is achieved in a fiscally effective manner.

Estimated Fiscal Effect

See number 41, corporation income tax section.

69. Donations to Qualified Foster Care Organizations

A non-refundable credit is allowed for taxpayers who make donations to a qualified foster care organization during the taxable year. The credit is equal to the amount of the donation used by the foster care organization to provide services to qualified individuals, or \$50,000, whichever is less. The maximum amount of credit that may be granted in the aggregate in any calendar year is \$500,000. The credit may be combined with any federal tax credit or deduction earned for the same donation. Unused credits may be carried forward for up to five subsequent years.

Legal Citation

R.S. 47:6042

Origin

Acts 2021, No. 378

Effective Date

For donations made on or after January 1, 2022

Beneficiaries

Taxpayers who donate funds to qualified foster care organizations

Estimated Fiscal Effect

See number 43, corporation income tax section.

{ Credits }

70. Donations to Eligible Maternal Wellness Centers

A non-refundable credit is allowed for taxpayers who make a donation to an eligible wellness center as defined in R.S. 47:6112(1). The credit is equal to 50 percent of the donation and cannot exceed 50 percent of the taxpayer's tax liability. The amount of credits granted by the Department of Revenue is capped at \$5 million per calendar year and will be granted on a first-come, first-serve basis. No more than 20 percent of the credits available can be allocated to a single maternal wellness center.

Legal Citation

R.S. 47:6113

Origin

Acts 2023, No. 437

Effective Date

For donations made on or after January 1, 2025

Sunset Date

December 31, 2030

Beneficiaries

Taxpayers who donate funds to an eligible maternal wellness center

Estimated Fiscal Effect

The Department is unable to estimate the fiscal effect; this credit is effective January 1, 2025.

71. Louisiana Community Development Financial Institutions Act

This provision creates the Louisiana Community Development Financial Institutions (LCDFI) Act. A (LCDFI) is any legal entity whose primary business activity is the investment of cash to acquire equity in or provide financing assistance as a licensed business and industrial development corporation to qualified Louisiana businesses in low-income communities and provides for an income and franchise tax credit for individuals and businesses that invest in LCDFIs. The credits are transferable and can be carried forward indefinitely. Any unused allocation of credits from a previous year may be carried forward and granted in the next year. For returns filed prior to July 1, 2015, the non-refundable credit is to be calculated as 75 percent of the investment. For returns filed on or after July 1, 2015, regardless of the tax year to which it relates, the credit is to be calculated as 54 percent of the investment.

If a filing extension was granted prior to July 1, 2015, and the return filed after July 1, 2015, one-third of the reduced portion of the credit may be claimed on the taxpayer's return for each of the taxable years beginning during calendar years 2017, 2018, and 2019.

Legal Citations

R.S. 51:3081 through 3094

Origin

Acts 2005, No. 491, amended by Acts 2007, No. 345; Acts 2015, No. 125; Acts 2017, No. 400

Effective Date

July 12, 2005

Sunset Date

July 1, 2009, but provisions relevant to any granted tax credits continue to apply until July 1, 2012

Beneficiaries

Taxpayers that invest in LCDFI's, LCFIs, and low-income communities

Estimated Fiscal Effect

This credit sunsetted as of July 1, 2009; however, any unused credits may still be used. No activity is anticipated.

{ Credits }

72. Low-Income Housing

A non-refundable credit is allowed for providers of certain low-income housing. The credit is computed in accordance with the provisions of Section 42 of the 1986 Internal Revenue Code as modified by Act 972 of the 1990 Legislative Session. The purpose of this credit is to encourage investment in low-income housing.

Legal Citation

R.S. 47:12

Origin

Acts 1990, No. 1033

Effective Date

Taxable periods beginning on or after July 1, 1990

Sunset Date

December 31, 1993

However, unused credits can be carried forward until used.

Beneficiaries

Individuals providing low-income housing and the recipients of low-income housing

Estimated Fiscal Effect

This credit sunsetted as of December 31, 1993; however, any unused credits may still be used. No activity is anticipated.

73. Donations to School Tuition Organization

A non-refundable credit is available for taxpayers who donate to certain school tuition organizations (STO). The credit is equal to the amount of the donation used by the STO to fund a scholarship, not including any administrative costs paid by the donation. The credit is earned when the donation is made.

Legal Citation

R.S. 47:6301

Origin

Acts 2017, No. 377

Effective Date

January 1, 2018

Beneficiaries

Taxpayers that make such donations and low-income students that receive such scholarships

Estimated Fiscal Effect	
FYE 6-24	FYE 6-25
\$16,802,000	\$17,781,000

The estimated revenue loss for FYE 6-24 and FYE 6-25 does not reflect tax reform as provided by Acts 2021, No. 395.

{ Credits }

74. Rehabilitation of an Owner Occupied Residential or Mixed-Use Property

This provision provides a refundable credit for a percentage of eligible expenses rehabilitating an owner occupied residential or mixed-use property located in a National Register historic district, a local historic district, a main street district, a cultural products district, or a downtown development district, or is eligible for listing on the National Register, or has been certified by the State Historic Preservation Office. For returns filed prior to July 1, 2015, the credit is limited to \$25,000 per structure and the percent of expenses allowed for the credit varies by income level. Total credits granted cannot exceed \$10 million in any calendar year. For returns filed on or after July 1, 2015, regardless of the tax year to which it relates, the credit is limited to \$18,600 per structure and the percent of expenses allowed for the credit varies by income level. Total credits granted cannot exceed \$7.2 million in any calendar year. The tax credit is divided into five equal portions to be applied against the tax for the five-year period beginning in the taxable period in which the rehabilitated residential structure is first placed in service.

If a filing extension was granted prior to July 1, 2015, and the return filed after July 1, 2015, one-third of the reduced portion of the credit may be claimed on the taxpayer's return for each of the taxable years beginning during calendar years 2017, 2018, and 2019.

Legal Citation

R.S. 47:297.6

Origin

Acts 2005, No. 479, amended by Acts 2007, No. 188 and 298; Acts 2015, No. 125; Acts 2017, No. 400

Effective Date

January 1, 2006

Sunset Date

Taxable periods ending prior to January 1, 2018

Beneficiaries

Individuals rehabilitating qualified property

Estimated Fiscal Effect

This credit sunsetted December 31, 2008.

75. Property Insurance

A refundable credit is allowed for seven percent of the premiums paid by individuals on their primary residence for homeowners' insurance, condominium owners' insurance, or tenant homeowners' insurance. Any Citizens property insurance assessment must be subtracted from the total premium paid before applying the seven percent credit rate.

This credit is limited to tax years beginning in 2008 only.

Legal Citation

R.S. 47:297.7

Origin

Acts 2007, No. 447, amended by Acts 2007, No. 371

Effective Date

January 1, 2008

Sunset Date

December 31, 2008

Beneficiaries

Taxpayers who have paid premiums on their primary residence for homeowners' insurance, condominium owners' insurance, or tenant homeowners' insurance

Estimated Fiscal Effect

This credit sunsetted December 31, 2008.

{ Credits }

76. Earned Income Tax Credit

A refundable credit is allowed for residents of the state who are eligible for the federal earned income tax credit. For taxable periods beginning before January 1, 2019, the credit is equal to 3.5 percent of the federal earned income tax credit taken on a resident's federal income tax return. For taxable periods beginning January 1, 2019 through December 31, 2030, the credit is equal to 5 percent of the federal earned income tax credit taken on a resident's federal income tax return.

Legal Citation

R.S. 47:297.8

Origin

Acts 2007, No. 278, amended by Acts 2018, 2nd Ex. Sess., No. 6; Acts 2021, No. 453

Effective Date

January 1, 2008

Beneficiaries

Individual taxpayers who are claiming the earned income tax credit on their federal income tax return

Estimated Fiscal Effect	
FYE 6-24	FYE 6-25
\$64,725,000	\$66,020,000

77. Amounts Paid by Certain Military Servicemembers for Obtaining Louisiana Hunting & Fishing Licenses

For returns filed prior to July 1, 2015, a refundable credit is allowed for the amounts paid by an active or reserve military servicemember, the spouse of an active or reserve military servicemember, or the dependent of such servicemember for obtaining a Louisiana noncommercial hunting or fishing license. For returns filed on or after July 1, 2015, regardless of the tax year to which it relates, the credit is for 72 percent of the amounts paid. The license purchased shall be valid only during the time the servicemember is on active duty. The credit does not apply to purchases of lifetime licenses.

If a filing extension was granted prior to July 1, 2015, and the return filed after July 1, 2015, one-third of the reduced portion of the credit may be claimed on the taxpayer's return for each of the taxable years beginning during calendar years 2017, 2018, and 2019.

Legal Citation

R.S. 47:297.9

Origin

Acts 2007, No. 306, amended by Acts 2015, No. 125; Acts 2017, Nos. 400 and 403

Effective Date

July 1, 2007

Sunset Date

December 31, 2019

Beneficiaries

Military personnel obtaining Louisiana hunting and fishing licenses

Estimated Fiscal Effect

This credit sunsetted December 31, 2019.

{ Credits }

78. Adoption of Unrelated Infant

A refundable credit of \$5,000 is allowed for taxpayers who adopt a child who is unrelated to the taxpayer, and less than three years old. The age of the child is determined at the time of placement. The credit cannot be claimed for a child adopted from foster care. Taxpayers who claim this credit cannot also claim the deduction provided in R.S. 47:297.21, and the credit is taken the year in which the adoption becomes final.

Legal Citation

R.S. 47:297.23

Origin

Acts 2023, No. 452

Effective Date

June 29, 2023 for adoptions finalized on or after January 1, 2023

Sunset Date

December 31, 2028

Beneficiaries

Taxpayers who adopt an unrelated child through an attorney or private agency

Estimated Fiscal Effect

The Department is unable to estimate the fiscal effect; this credit is effective January 1, 2023.

79. Inventory Tax/Ad Valorem Tax

A refundable tax credit is allowed for ad valorem taxes paid to political subdivisions on inventory held by manufacturers, distributors, and retailers for returns filed prior to July 1, 2015. For returns filed on or after July 1, 2015, but before July 1, 2016, regardless of the tax year to which it relates, the credit allowed is equal to 100 percent of the ad valorem taxes paid if the amount paid is less than \$10,000. If the ad valorem taxes paid are \$10,000 or more, only 75 percent of the excess credit over tax can be refunded with the remaining 25 percent carried forward for five years.

For returns filed on or after July 1, 2016:

- Groups of affiliated companies are required to be treated as one taxpayer for purposes of the limitations on refundability.
- If the total amount eligible for the credit is less than or equal to \$500,000, 100 percent of any excess credit is refundable, and for total eligible amounts above \$500,000, 75 percent of any excess credit up to a maximum of \$750,000 is refundable.
- For new business entities formed or first registered to do business in Louisiana after April 15, 2016, if the total amount eligible for the credit is less than \$10,000, 100 percent of any excess credit is refundable, and for total eligible amounts \$10,000 or more, 75 percent of any excess credit up to a maximum of \$750,000 is refundable.
- The credit is non-refundable for taxes paid on inventory by any manufacturer who claimed the property tax exemption under the Industrial Tax Exemption Program (ITEP) during the same year the inventory taxes were paid, and for taxes paid by any company related to such manufacturer on inventory that is related to the business of such manufacturer.

For tax periods beginning on or after January 1, 2016, certain property held by persons engaged in the short term rental of such items qualifies for the credit. For returns filed on or after July 1, 2017, only taxpayers that are included on the same consolidated federal income tax return are required to combine their inventory taxes paid in order to determine the amount of the excess credit that is refundable.

For taxable years ending after December 31, 2020, the carryover period for the non-refundable portion has increased from five (5) years to 10 years.

Taxpayers who make payment of ad valorem taxes after December 31, 2020, and before April 16, 2021, may elect to treat these payments as having been made on December 31, 2020, for purposes of the credit. For the 2020 tax year only, taxpayers, including members included in a consolidated federal tax return that are treated as one taxpayer, who employed

{ Credits }

79. Inventory Tax/Ad Valorem Tax (continued)

a minimum of 100 full-time employees at each location in the state for whom withholding tax was remitted to LDR for at least one month within each of the first three quarters of calendar year 2020 and the total amount eligible for the credit is less than or equal to \$1 million, 100 percent of any excess credit is refundable. Act 59 does not apply to any manufacturer who claimed the property tax exemption under ITEP during the same year the inventory taxes were paid.

Legal Citation

R.S. 47:6006

Origin

Acts 1991, No. 153, amended by Acts 1994, No. 28; Acts 2002, No. 11; Acts 2005, No. 363; Acts 2015, No. 133; Acts 2016, 2nd Ex. Sess., Nos. 4 and 5; Acts 2017, Nos. 338 and 385; Acts 2020, 2nd Ex. Sess., Nos. 50, 56, and 59

Effective Date

July 1, 1992

Beneficiaries

Corporations that are manufacturers, distributors, and retailers paying ad valorem taxes on inventory

Estimated Fiscal Effect	
FYE 6-24	FYE 6-25
\$29,497,000	\$30,087,000

80. Ad Valorem Tax on Natural Gas

A refundable tax credit is allowed for the amount of ad valorem taxes paid to political subdivisions of Louisiana on natural gas held, used, or consumed in providing natural gas storage services or operating natural gas storage facilities for returns filed prior to July 1, 2015. For returns filed on or after July 1, 2015, but before July 1, 2016, regardless of the tax year to which it relates, the credit allowed is equal to 100 percent of the ad valorem taxes paid if the amount paid is less than \$10,000. If the ad valorem taxes paid are \$10,000 or more, only 75 percent of the excess credit over tax can be refunded with the remaining 25 percent carried forward for five years.

For returns filed on or after July 1, 2016:

- Groups of affiliated companies are required to be treated as one taxpayer for purposes of the limitations on refundability.
- If the total amount eligible for the credit is less than or equal to \$500,000, 100 percent of any excess credit is refundable, and for total eligible amounts above \$500,000, 75 percent of any excess credit up to a maximum of \$750,000 is refundable.
- For new business entities formed or first registered to do business in Louisiana after April 15, 2016, if the total amount eligible for the credit is less than \$10,000, 100 percent of any excess credit is refundable, and for total eligible amounts \$10,000 or more, 75 percent of any excess credit up to a maximum of \$750,000 is refundable.

For returns filed on or after July 1, 2017, only taxpayers that are included on the same consolidated federal income tax return are required to combine their taxes paid in order to determine the amount of the excess credit that is refundable.

For taxable years ending after December 31, 2020, the carryover period for the non-refundable portion has increased from five (5) years to 10 years.

Taxpayers who make payment of ad valorem taxes after December 31, 2020, and before April 16, 2021, may elect to treat these payments as having been made on December 31, 2020, for purposes of the credit. For the 2020 tax year only, taxpayers, including members included in a consolidated federal tax return that are treated as one taxpayer, who employed a minimum of 100 full-time employees at each location in the state for whom withholding tax was remitted to LDR for at least one month within each of the first three quarters of calendar year 2020 and the total amount eligible for the credit is less than or equal to \$1 million, 100 percent of any excess credit is refundable. Act 59 does not apply to any manufacturer who claimed the property tax exemption under ITEP during the same year the inventory taxes were paid.

{ Credits }

80. Ad Valorem Tax on Natural Gas (continued)

Legal Citation

R.S. 47:6006

Origin

Acts 2005, No. 363, amended by Acts 2015, No.133; Acts 2016, 2nd Ex. Sess., No. 4; Acts 2017, Nos. 338 and 385; Acts 2020, 2nd Ex. Sess., Nos. 50, 56, and 59

Effective date

August 15, 2005

Beneficiaries

Corporations paying ad valorem taxes on natural gas held, used, or consumed in providing natural gas storage services or operating natural gas storage facilities

Estimated Fiscal Effect

\$0; no future activity is anticipated.

81. Ad Valorem Tax on Offshore Vessels

A refundable credit is allowed for ad valorem taxes paid on vessels that operate principally in Outer Continental Shelf Lands Act Waters. To qualify for the credit, the taxpayer must certify to the assessor that the vessel operated principally in outer continental shelf waters within the calendar year immediately before the tax year of assessment of the vessel and the ad valorem tax must have been paid to the political subdivision without protest. However, for taxable periods beginning on or after January 1, 2018, a taxpayer who pays the ad valorem tax under protest must notify the Department of Revenue within five business days of the date that the lawsuit is filed. The credit is equal to 100 percent of the taxes paid.

Taxpayers who make payment of ad valorem taxes after December 31, 2020, and before April 16, 2021, may elect to treat these payments as having been made on December 31, 2020, for purposes of the credit.

Legal Citation

R.S. 47:6006.1

Origin

Acts 1994, 3rd Ex. Sess., No. 59, amended by Acts 2002, No. 11; Acts 2017, No. 418; Acts 2020, 2nd Ex. Sess., No. 56

Effective Date

July 7, 1994

Beneficiaries

Corporations paying ad valorem taxes on vessels operating in Outer Continental Shelf Lands Act Waters

Estimated Fiscal Effect		
FYE 6-24	FYE 6-25	
\$4,057,000	\$4,138,000	

{ Credits }

82. Ad Valorem Tax Paid by Certain Telephone Companies

A refundable credit is allowed for 40 percent of the total ad valorem taxes paid to Louisiana political subdivisions by telephone companies on their public service properties which are assessed by the Louisiana Tax Commission at 25 percent of fair market value pursuant to 47:1854.

Taxpayers who make payment of ad valorem taxes after December 31, 2020, and before April 16, 2021, may elect to treat these payments as having been made on December 31, 2020, for purposes of the credit.

Legal Citation

R.S. 47:6014

Origin

Acts 2000, No. 22; Acts 2002, No. 11; Acts 2005, No. 266; Acts 2007, No. 358; Acts 2015, No. 357; Acts 2020, 2nd Ex. Sess., No. 56

Effective Date

Tax years ending on or after December 31, 2001

Beneficiaries

Telephone companies and the public they serve

Estimated Fiscal Effect

\$0; this credit has been inactive. No future activity is anticipated.

83. Purchases from Prison Industry Enhancement Contractors

For returns filed prior to July 1, 2015, a refundable credit is allowed for the state sales and use taxes paid on purchases of specialty apparel items from a Private Sector Prison Industry Enhancement (PIE) contractor. For returns filed on or after July 1, 2015, regardless of the tax year to which it relates, a credit is allowed for 72 percent of the state sales and use taxes paid on purchases of specialty apparel items from a PIE contractor. PIE contractors use inmate labor to produce items for sale and then pay 30 percent of the salary paid to the inmates back to the state.

If a filing extension was granted prior to July 1, 2015, and the return filed after July 1, 2015, one-third of the reduced portion of the credit may be claimed on the taxpayer's return for each of the taxable years beginning during calendar years 2017, 2018, and 2019.

Legal Citation

R.S. 47:6018

Origin

Acts 2002, No. 32, amended by Acts 2007, No. 466; Acts 2015, No. 125; Acts 2017, No. 400

Effective Date

Taxable periods beginning on or after December 31, 2002

Reestablished

Taxable periods beginning on or after January 1, 2007

Beneficiaries

Private Sector Prison Industry Enhancement contractors and individuals who purchase items from them

Estimated Fiscal Effect

\$0; this credit has been inactive. No future activity is anticipated.

{ Credits }

84. LA Citizens Property Insurance Corporation Assessment

A refundable credit is allowed for the amount of surcharges, market equalization charges, or assessments paid as a result of the assessments levied by the Louisiana Citizens Property Insurance Corporation due to Hurricanes Katrina and Rita. This credit is available to taxpayers who paid the assessments as a part of their homeowner's insurance premium. For returns filed prior to July 1, 2015, the credit is equal to 100 percent of the assessment paid. For returns filed on or after July 1, 2015, the credit is for 72 percent of the assessment paid. For taxable periods beginning on or after January 1, 2016, the credit is 25 percent.

A taxpayer can claim the credit after payment is made on a form provided by the secretary instead of on their Louisiana income tax return.

If a filing extension was granted prior to July 1, 2015, and the return filed after July 1, 2015, one-third of the reduced portion of the credit may be claimed on the taxpayer's return for each of the taxable years beginning during calendar years 2017, 2018, and 2019.

Legal Citation

R.S. 47:6025

Origin

Acts 2006, 2nd Ex. Sess., No. 4, amended by Acts 2007, No. 382; Acts 2015, No. 125; Acts 2016, 2nd Ex. Sess., No. 9; Acts 2017, Nos. 400 and 403

Effective Date

Taxable periods beginning on or after January 1, 2006

Sunset Date

December 31, 2019

Beneficiaries

Taxpayers who have paid the assessments levied by the LA Citizens Property Insurance Corporation

Estimated Fiscal Effect	
FYE 6-24	FYE 6-25
\$12,000	Negligible

85. Solar Energy System

As of January 1, 2017, a refundable credit is allowed for taxpayers who purchased and installed, through a lease with the residence owner, a solar electric system at a single-family detached residence located in the state. Only one credit is allowed per residence including prior installations for which a credit was received. The credit is equal to 38 percent of the first \$20,000 of the cost of such system. For the purpose of determining the amount of the credit on leased systems, the cost of a system is limited to no more than \$2 per watt. Since the system is limited to providing for no more than six kilowatts of energy, the maximum credit base for leased systems is \$12,000. The credit may be used in addition to any federal tax credits earned for the same system, except that, a taxpayer may not receive any other state tax credit, exemption, exclusion, deduction, or any other tax benefit for property for which a tax credit has been received under this Section. Only one tax credit is available for any eligible system and use of the credit must be disclosed when the property is sold.

The cap on the credit for non-leased systems has been reached for FYE 6-16, 6-17 and 6-18. The cap on the credit for leased systems has been reached for FYE 6-15. Act 413 of the 2017 Regular Session provides for payment of solar tax credit claims in annual installments for eligible taxpayers who were denied or would have been denied as a result of the credit cap provisions imposed by Act 131 of the 2015 Regular Session. The annual installments will be paid in equal parts over three fiscal years beginning in FYE 6-18 and ending in FYE 6-20.

Fiscal Year	Leased	Non-Leased
2014-2015	\$19 million	No cap
2015-2016	\$10 million	\$10 million
2016-2017	\$10 million	\$10 million
2017-2018	\$5 million	\$5 million

Legal Citation

R.S. 47:6030

Origin

Acts 2007, No. 371, amended by Acts 2009, No. 467; Acts 2013, No. 428; Acts 2015, No. 131; Acts 2017, No. 413

Effective Date

January 1, 2008

Sunset Date

December 31, 2015

Beneficiaries

Taxpayers installing solar energy systems on their property

Estimated Fiscal Effect

This credit sunsetted December 31, 2015.

{ Credits }

86. Milk Producers

A refundable credit is allowed for resident taxpayers engaged in the business of producing milk for sale. The credit is allowed when the USDA Uniform Price in Federal Order Number 7 drops below the announced production price established by the Department of Agriculture and Forestry at any time during the calendar year. Qualified taxpayers are eligible for tax credits based on the production and sale of milk below the announced production price over a calendar year.

The Department of Health must certify to the Department of Revenue, by January 31 of the following year, which milk producers are eligible to receive the credits. Any producer not certified by the Department of Health will not be entitled to the credits. For returns filed prior to July 1, 2015, the credits allowed for each milk producer may not exceed \$30,000 per calendar year, and the total amount of tax credits allowed for all producers may not exceed \$2.5 million per calendar year. For returns filed on or after July 1, 2015, regardless of the tax year to which it relates, the credits allowed for each milk producer may not exceed \$21,600 per calendar year, and the total amount of tax credits allowed for all producers may not exceed \$1.8 million per calendar year.

If a filing extension was granted prior to July 1, 2015, and the return filed after July 1, 2015, one-third of the reduced portion of the credit may be claimed on the taxpayer's return for each of the taxable years beginning during calendar years 2017, 2018, and 2019.

Legal Citation

R.S. 47:6032

Origin

Acts 2007, No. 461, amended by Acts 2015, No. 125; Acts 2017, No. 400

Effective Date

January 1, 2007

Beneficiaries

Resident taxpayers engaged in the business of producing milk for sale

Estimated Fiscal Effect	
FYE 6-24	FYE 6-25
\$426,000	\$434,000

87. Conversion of Vehicles to Alternative Fuel

A refundable credit is allowed for the cost of the qualified clean burning motor vehicle fuel property for the taxable period in which the property is purchased and installed provided the motor vehicle is registered in Louisiana. The purpose of this credit is to provide an incentive to persons or corporations to invest in qualified clean-burning motor vehicle fuel property.

For returns filed prior to July 1, 2015, the credit is for 50 percent of the cost of the qualified property. If the taxpayer purchases a new motor vehicle equipped with qualified clean burning motor vehicle fuel property and is unable to or elects not to determine the exact cost attributable to the property, the taxpayer may claim a credit equal to 10 percent of the cost of the motor vehicle or \$3,000, whichever is less.

For purchases made July 1, 2015 through June 21, 2017, the credit is for 36 percent of the cost of the qualified property. If the taxpayer purchases a new motor vehicle equipped with qualified property and is unable to or elects not to determine the exact cost attributable to the property, the taxpayer may claim a credit equal to 7.2 percent of the cost of the motor vehicle or \$1,500, whichever is less.

For purchases installed in a vehicle conversion or building of fueling stations after June 21, 2017, the credit is 30 percent of the cost. For qualifying new vehicle purchased on or after June 22, 2017, but before June 26, 2017, the credit is for 7.2 percent of the cost of the qualified vehicle or \$1,500, whichever is less. For qualifying new vehicle purchased on or after June 26, 2017, the credit is equal to 10 percent of the cost of the qualified vehicle or \$2,500, whichever is less. For all purchases of qualified clean-burning motor fuel property on or after January 1, 2018, the credit is non-refundable.

If a filing extension was granted prior to July 1, 2015, and the return filed after July 1, 2015, one-third of the reduced portion of the credit may be claimed on the taxpayer's return for each of the taxable years beginning during calendar years 2017, 2018, and 2019.

Legal Citation

R.S. 47:6035

Origin

Acts 2009, No. 469, amended by Acts 2015, No. 125; Acts 2017, Nos. 325, 400 and 403; Acts 2021, No. 385

Effective Date

January 1, 2009

Sunset Date

July 1, 2021 for new purchases and conversions. December 31, 2021 for property that is directly related to the delivery of an alternative fuel into the fuel tank of a motor vehicle propelled by an alternative fuel.

{ Credits }

87. Conversion of Vehicles to Alternative Fuel (continued)

Beneficiaries

Owners purchasing qualified clean burning motor vehicle fuel property

Estimated F	iscal Effect
FYE 6-24	FYE 6-25
\$20,000	Negligible

The estimated revenue loss for FYE 6-24 and FYE 6-25 does not reflect tax reform as provided by Acts 2021, No. 395.

88. Restaurant Recycling of Oyster Shells

A refundable credit is allowed for restaurants that donate oyster shells for use in benefitting the environment. The credit is equal to \$1 per 50 pounds of oyster shell material donated or \$2,000, whichever is less. To qualify, the oyster shells must be donated to the Oyster Shell Recycling Program of the Coalition to Restore Coastal Louisiana or any other oyster shell recycling program or activity designated as an approved program or activity. The amount of credits granted by the Department of Revenue is capped at \$100,000 per calendar year and will be granted on a first-come, first-serve basis.

Legal Citation

R.S. 47:6043

Origin

Acts 2023, No. 404

Effective Date

Taxable periods beginning on or after January 1, 2024

Sunset Date

December 31, 2028

Beneficiaries

Restaurants that donate oyster shells as well as Louisiana citizens who benefit from an improved environment

Estimated Fiscal Effect

The Department is unable to estimate the fiscal effect; this credit is effective January 1, 2024.

{ Credits }

89. School Readiness Child Care

The School Readiness Tax Credits are a comprehensive effort to support Quality Start, a voluntary, quality rating system by the Department of Education for child care centers through tax breaks to families, child care providers, child care teachers and directors, as well as businesses that support child care.

The School Readiness Child Care Credit is allowed for children under the age of six who attended a quality-rated child care facility as designated by the Department of Education. The credit is for individuals based upon the credit provided for child care expenses in R.S. 47:297.4 and the quality rating of the child care facility.

Legal Citation

R.S. 47:6104

Origin

Acts 2007, No. 394

Effective Date

January 1, 2008

Beneficiaries

Individual taxpayers who have a child under the age of six enrolled in an eligible child care facility participating in the Quality Start program that is designed to increase the quality of child care and early learning for all children throughout Louisiana

Estimated F	iscal Effect
FYE 6-24	FYE 6-25
\$1,468,000	\$1,497,000

90. School Readiness Child Care Provider

The School Readiness Tax Credits are a comprehensive effort to support Quality Start, a voluntary, quality rating system by the Louisiana Department of Education (LDE) for child care centers through tax breaks to families, child care providers, child care teachers and directors, as well as businesses that support child care.

Child care providers participating in Quality Start are allowed a refundable credit based on the average monthly number of children who either participate in the Child Care Assistance Program administered by LDE or who are foster children in the custody of Department of Children, Family and Services and attending facilities operated by a child care provider, multiplied by an amount based upon the quality rating of the facility.

Legal Citation

R.S. 47:6105

Origin

Acts 2007, No. 394

Effective Date

January 1, 2008

Beneficiaries

Child care providers participating in Quality Start, a program that is designed to increase the quality of child care and early learning for all children throughout Louisiana

Estimated Fiscal Effect								
FYE 6-24	FYE 6-25							
\$5,381,000	\$5,488,000							

{ Credits }

91. School Readiness Child Care Directors and Staff

The School Readiness Tax Credits are a comprehensive effort to support Quality Start, a voluntary, quality rating system by the Department of Education for child care centers through tax breaks to families, child care providers, child care teachers and directors, as well as businesses that support child care.

Child care teachers and directors will be eligible for the refundable credit based on the level of their education if they teach in centers participating in Quality Start. As long as the center is participating in Quality Start, and therefore has at least one star, the teachers and directors are eligible to apply for the credit. Eligible teachers and directors must meet all of the educational requirements and must have worked at least six months of the calendar year at the same child care center.

The credit is adjusted annually by the percentage increase in the Consumer Price Index United States city average for all urban consumers (CPI-U), as prepared by the United States Department of Labor, Bureau of Labor Statistics, as determined by the secretary of the Department of Revenue on December 1st of the preceding calendar year.

Legal Citation

R.S. 47:6106

Origin

Acts 2007, No. 394

Effective Date

January 1, 2008

Beneficiaries

Eligible teachers and directors of licensed child care centers participating in the Quality Start program, the children of the facility and the State of Louisiana through the increase in the quality of child care and early learning for all children throughout the state

Estimated F	iscal Effect
FYE 6-24	FYE 6-25
\$16,294,000	\$17,060,000

92. School Readiness Business-Supported Child Care

The School Readiness Tax Credits are a comprehensive effort to support Quality Start, a voluntary, quality rating system by the Department of Education for child care centers through tax breaks to families, child care providers, child care teachers and directors, as well as businesses that support child care.

A refundable credit is allowed for a taxpayer who incurs eligible business-supported child-care expenses. The credit amount depends upon the quality rating of the child care facility to which the expenses are related or the quality rating of the child care facility that the child attends. Eligible business-supported child-care expenses include expenses to construct, renovate, or expand a child care center, purchase equipment for a center, maintain or operate a center, or subsidize child care for their employees.

Legal Citation

R.S. 47:6107(A)(1)

Origin

Acts 2007, No. 394

Effective Date

January 1, 2008

Beneficiaries

Businesses that support child care centers participating in Quality Start, the child care centers and students and the state through the increase in the quality of child care and early learning

Estimated F	iscal Effect
FYE 6-24	FYE 6-25
\$271,000	\$277,000

{ Credits }

93. School Readiness Fees and Grants to Resource and Referral Agencies

The School Readiness Tax Credits are a comprehensive effort to support Quality Start, a voluntary, quality rating system by the Department of Education for child care centers through tax breaks to families, child care providers, child care teachers and directors, as well as businesses that support child care.

A refundable credit is allowed for a taxpayer whose business pays fees and grants to child care resource and referral agencies. These are private agencies that contract with the Department of Education to provide important information and services to parents and child care providers. The credit is equal to the amount donated but cannot exceed \$5,000 per tax year.

Legal Citation

R.S. 47:6107(A)(2)

Origin

Acts 2007, No. 394

Effective Date

January 1, 2008

Beneficiaries

Businesses that support child care centers participating in Quality Start, the child care centers and students and the state through the increase in the quality of child care and early learning

Estimated F	iscal Effect
FYE 6-24	FYE 6-25
\$1,282,000	\$1,308,000

94. COVID-19 Pandemic ATC License

A refundable credit is allowed for the amount of the 2020 annual state license and permit fees imposed by Alcohol and Tobacco Control ("ATC") paid by a business such as a bar that is licensed to sell or serve alcoholic beverages for consumption on their premises by paying customers.

The credit is equal to the amount paid for the annual state license and permit fees that is attributable to any calendar month, or fraction thereof, during 2020 that the permit holder was required to temporarily close operations pursuant to Proclamation Number 30 JBE 2020, or any subsequent proclamation declaring the existence of a statewide COVID-19 public health emergency. For purposes of this credit, a business qualifies for the credit for the months they were not able to exercise their ATC permit to sell alcohol.

Legal Citation

R.S. 47:6041

Origin

Acts 2020 2nd Ex. Sess., No. 60

Effective Date

November 5, 2020 for taxable periods beginning on January 1, 2020, through December 31, 2020.

Beneficiaries

Owners or operators of establishments licensed to sell or serve alcoholic beverages for consumption on their premises by paying customers that were required to temporarily close operations due to COVID-19

Estimated Fiscal Effect

This credit sunsetted December 31, 2020.

{ Rebates }

95. Donations to School Tuition Organization

A rebate is available for taxpayers who donate to certain school tuition organizations (STO). In order to qualify to receive the rebate the taxpayer must file an income tax return with LDR. The rebate is equal to the amount of the donation used by the STO to fund a scholarship, not including any administrative costs paid by the donation. Rebates will be claimed and paid after the conclusion of the school year after receiving certification by the STO and the Department of Education.

Act 377 of the 2017 Legislative Session changed the rebate to a non-refundable credit for donations made on or after January 1, 2018.

Legal Citation

R.S. 47:6301

Origin

Acts 2012, No. 25, amended by Acts 2017, No. 377

Effective Date

Effective for donations made January 1, 2013 through December 31, 2017

Beneficiaries

Taxpayers that make such donations and low-income students that receive such scholarships

Estimated Fiscal Effect

This rebate is effective for donations made on or before December 31, 2017.

96. Frontline Workers COVID-19 Hazard Pay

A one-time hazard pay rebate is available for essential critical infrastructure workers within the Enterprise Zone Program. Eligible workers must be Louisiana residents who worked at least 200 hours in an eligible job category between March 22, 2020, and May 14, 2020, providing inperson services to the public. The rebate is equal to \$250 for workers whose adjusted gross income is \$50,000 or less on the worker's 2019 or, if unavailable at filing, 2018 Louisiana individual income tax return. Applications must be submitted between July 15, 2020, and October 31, 2020.

The total amount of rebates that can be issued is limited to \$50 million. The rebates are funded by \$25 million from the Coronavirus Local Recovery Allocation Fund (R.S. 39:100.43) and \$25 million from the Louisiana Main Street Recovery Fund (R.S. 39:100.44). However, additional rebates may be paid if monies are made available for the payment of these rebates and the Joint Legislative Committee on the Budget approves the payment of additional rebates.

Legal Citation

R.S. 51:1787(K)

Origin

Acts 2020, 1st Ex. Sess., No. 12

Effective Date

July 1, 2020

Beneficiaries

Taxpayers that are employed as critical infrastructure workers during the COVID-19 pandemic.

Estimated Fiscal Effect

This rebate is effective for FYE 6-21 only.

{Exemptions Required by the State Constitution or Federal Law }

97. Federal Income Tax Deduction

A deduction is allowed for federal income tax on income that Louisiana income tax is paid. The purpose of this deduction is to shelter from taxation the portion of a taxpayer's income that represents federal income taxes paid.

On November 13, 2021, Constitutional Amendment No. 2 was adopted and the mandatory deduction for federal income taxes paid was reclassified as permissive and subject to legislative control. Acts 2021, No. 395 repealed the deduction for tax periods beginning on or after January 1, 2022.

Legal Citations

La. Const., art. VII, Part I, § 4(A), R.S. 47:293(4), R.S. 47:293(9)(a)(ii)

Origin

1974 Constitution and Acts 1974, No. 188, amended by Acts 2021, No. 134 and 395

Effective Date

July 12, 1974

Beneficiaries

All individual taxpayers who file a tax return and have paid federal income tax

Estimated F	iscal Effect
FYE 6-24	FYE 6-25
\$20,000,000	\$5,000,000

98. Interest on United States Government Obligations

Interest and dividends from obligations issued directly by the U.S. government such as Treasury bills, U.S. savings bonds and U.S. agency obligations are exempt from Louisiana state income tax under R.S. 47:293. Also, interest and dividends from U.S. government obligations are prohibited from state taxation by 31 U.S.C. Section 3124(a) which states in part, "stocks and obligations of the United States Government are exempt from taxation by a State or political subdivision of a State. The exemption applies to each form of taxation that would require the obligation, the interest on the obligation or both, to be considered in computing a tax."

Legal Citations

31 U.S.C. Section 3124(a), R.S. 47:293(9)(a)(iii)

Beneficiaries

The U.S. government and the individuals and entities that invest in their obligations

Estimated F	iscal Effect
FYE 6-24	FYE 6-25
\$3,104,000	\$3,042,000

The estimated revenue loss for FYE 6-24 and FYE 6-25 does not reflect tax reform as provided by Acts 2021, No. 395.

{Exemptions Required by the State Constitution or Federal Law }

99. Native American Income

Income derived from sources on the reservation that have been earned or received by an enrolled member of a federally recognized Indian tribe who resides on that tribe's reservation is exempt from Louisiana individual income tax.

Legal Citations

18 U.S.C. Section 1162, R.S. 47:293(9)(a)(iii)

Beneficiaries

Native Americans living and working on their tribe's reservation

Estimated F	iscal Effect
FYE 6-24	FYE 6-25
\$191,000	\$187,000

The estimated revenue loss for FYE 6-24 and FYE 6-25 does not reflect tax reform as provided by Acts 2021, No. 395.

Hazardous Waste Disposal Tax Exemption

Hazardous Waste Disposal Tax

{ Introduction }

In 1984, Act 8 of the First Extraordinary Session levied a one-time tax on the hazardous waste content of the land. The tax was at the rate of \$2 per ton of waste disposed or stored in the land during 1981, 1982, 1983, and the first six months of 1984. This tax was administered by the Department of Environmental Quality, but collected by the Department of Revenue.

This Act also levied the hazardous waste disposal tax on the disposal of hazardous waste in Louisiana and on certain storage of waste. The disposal tax rates were set at \$5 per dry-weight ton of waste disposed at the same site where produced or generated and \$10 per dry-weight ton of waste disposed or stored at a site other than where produced or generated. The tax was deemed collectible from the generator of the hazardous waste, if the generator disposed of his own hazardous waste, or from the disposer who must collect the tax from the generator of the waste at the time that the disposer received the waste. All generators and disposers must be registered with the Louisiana Department of Environmental Quality.

In 1988, Act 655 increased the rates to \$10 per dry-weight ton of hazardous waste disposed on site and \$20 per dry-weight ton of hazardous waste disposed at another site. This Act further provided that the rates would increase \$1 per year until 1998. Additional provisions of the 1988 Act were the imposition of a tax of \$25 per dry-weight ton of extremely hazardous waste disposed in Louisiana and for the taxation of waste imported into Louisiana for disposal or storage.

The tax rates were again increased in 1990 by the passage of Act 391. This legislation changed the rates from \$10, \$20, and \$25 per dry-weight ton to \$30, \$60, and \$100, respectively. An additional provision allowed a credit of 0.5 percent of the tax due for collecting and remitting the tax timely. A tax on the transportation of hazardous and extremely hazardous wastes was also levied at the rate of \$25 per gross-weight ton of hazardous or extremely hazardous wastes transported in Louisiana for disposal or storage in Louisiana.

During the 1992 Regular Legislative Session, Act 526 was enacted which reduced the tax on the disposal of waste at a site other than where produced from \$60 per dry-weight ton to \$40 per dry-weight ton. This legislation also repealed the tax on transporting hazardous or extremely hazardous waste effective July 1, 1992.

Legal Citations

R.S. 47:821 through 47:832

Tax Base

Dry-weight ton, or fraction thereof, of hazardous or extremely hazardous wastes disposed in Louisiana and of hazardous wastes stored for more than 90 days

Tax Rate

Effective July 1, 1992:

- \$30 per ton of hazardous waste disposed at the site where produced
- \$40 per ton of hazardous waste disposed at a site other than where produced
- \$100 per ton of extremely hazardous waste disposed

Imported wastes produced out-of-state and disposed in Louisiana are taxed at either the current effective tax rate or at the rate that would be paid for disposal in the generating state, whichever is higher.

Types of Tax Exemptions

For hazardous waste disposal tax purposes, the tax exemption is in the form of a credit. Credits are generally defined as a reduction to the amount of tax due.

Significant Changes

There were no changes to the hazardous waste disposal tax laws during the past year.

Hazardous Waste Disposal Tax

Index of Exemption

{ CR	EDIT }																													
1.	Timely Payment . R.S. 47:823(E)	 • •	 •	•	•	•	 	•	•	•	•	•	•	•	•	•	•	•	•	 •	•	•	•	•	•	•	•	•	•	184

Hazardous Waste Disposal Tax

{ Credit }

1. Timely Payment

A credit of 0.5 percent is allowed for the accurate and timely remittance of the taxes due. The purpose of this credit is to encourage compliance and to compensate companies for expenses related to collection and remittance of the tax.

Legal Citation

R.S. 47:823(E)

Origin

Acts 1990, No. 391

Effective Date

August 1, 1990

Beneficiaries

Registered generators and disposers of hazardous waste who accurately and timely remit the taxes due

Estimated Fiscal Effect								
FYE 6-24	FYE 6-25							
Negligible	Negligible							

Liquors-Alcoholic Beverage Tax Exemptions

{ Introduction }

The alcoholic beverage tax law encompasses the taxation of two categories of alcoholic beverages: (a) beverages of low-alcoholic content that are defined as alcoholic beverages containing not more than six percent alcohol by volume, and (b) beverages of high-alcoholic content that are defined as alcoholic beverages containing more than six percent alcohol by volume. Act 2 of the Extraordinary Session of 1933 first imposed an alcoholic beverage tax of \$1 per 31-gallon barrel on beer, porter, ale, fruit juices and wine. Act 15 of the 1934 Regular Session imposed a tax on liquor at 50¢ per wine gallon; sparkling wines at 50¢ per wine gallon; still wines not more than 14 percent alcohol by volume at 50¢ per wine gallon; still wines between 14 percent and 24 percent alcohol by volume at 10¢ per wine gallon; still wines over 24 percent alcohol by volume at 50¢ per wine gallon; and beer at \$1.50 per 31-gallon barrel. Tax stamps were used to indicate that the appropriate taxes had been paid. A discount of five percent of the face value of the stamps purchased in lots of \$100 or more was allowed to dealers.

The tax rates of beverages of alcoholic content have changed numerous times since 1934 as shown below:

Low Alcohol and Malt Beverages

```
1934
         $1.50
                  per 31-gallon barrel
1948
         $10.00
                  per 31-gallon barrel
2016
                  per 31-gallon barrel
         $12.50
Liquor
1934
         $.50
                  per wine gallon
1935
         $.60
                  per wine gallon
1938
         $1.00
                  per wine gallon
1940
                  per wine gallon
         $1.50
1956
                  per wine gallon
         $1.68
1970
         $2.50
                  per wine gallon
1978
         $.66
                  per liter
2016
         $.80
                  per liter
```

Sparkling Wines and Still Wines over 24% alcohol by volume

```
1934
         $.50
                  per wine gallon
1935
         $.60
                  per wine gallon
1938
         $1.00
                  per wine gallon
1940
         $1.50
                  per wine gallon
1956
         $1.58
                  per wine gallon
1978
         $.42
                  per liter
2016
         $.55
                  per liter
```

Still Wines not over 14% alcohol by volume

1934	\$.05	per wine gallon
1940	\$.15	per wine gallon
1942	\$.10	per wine gallon
1956	\$.11	per wine gallon
1978	\$.03	per liter
2016	\$.20	per liter

Still Wines between 14% and 24% alcohol by volume

```
1934
         $.10
                  per wine gallon
1940
         $.30
                  per wine gallon
1942
         $.20
                  per wine gallon
1956
         $.21
                  per wine gallon
1978
         $.06
                  per liter
2016
         $.35
                  per liter
```

The provisions related to the use of tax stamps for alcoholic beverages and the purchase discount were repealed in 1964 and were replaced by a six percent discount for timely filing and remitting the taxes on beverages of high alcohol content. This discount was reduced to three and one-third percent in 1972 and a two percent discount was enacted for beverages of low alcohol content. Acts 1978, No. 441 changed the measurement of liquor and wines from gallons to liters for tax purposes. The rates effectively remained unchanged as the per-gallon rates convert to the per-liter rates.

{ Introduction }

The alcoholic beverage taxes are collected from the first handlers in Louisiana, usually bonded wholesale dealers. The bond required of manufacturers or wholesalers of alcoholic beverages is a minimum of \$10,000 for each type of permit held.

During the 1998 Regular Legislative Session, Act 71 established provisions by which sparkling and still wines could be sold and shipped directly to consumers in Louisiana by a manufacturer or retailer of such beverage domiciled outside of Louisiana. Included in the statutory requirements were the stipulations that in order for the wine to be shipped into Louisiana, the applicable taxes must be paid in full, the consumer to whom the wine is being shipped must be 21 years of age or older, and the wine must be purchased for the consumer's personal consumption.

Act 808 of the 2006 Regular Legislative Session repealed the Native Wine Law (previously enacted by Acts 1990, No. 736), and defined and established permit procedures for wine producers. The Act permits wine producers, under certain conditions, to ship product directly to consumers.

Act 7 of the 2016 First Extraordinary Legislative Session reduced the discount for accurately reporting and remitting to 1 ½ percent on beverages of low alcoholic content (beer) and 2 ½ percent on beverages of high alcoholic content.

Legal Citations

R.S. 26:341 through 26:423

Tax Base

Quantity of beverage handled

Tax Rate

- 1. Liquors: 80¢ per liter
- 2. Sparkling wines: 55¢ per liter
- 3. Still wines:
 - a. Alcohol content not over 14% 20¢ per liter
 - b. Alcohol content 14% to 24% 35¢ per liter
 - c. Alcohol content over 24% 55¢ per liter
- 4. Low alcohol 6% and under, malt beverages: \$12.50 per barrel

Types of Tax Exemptions

For alcoholic beverage tax purposes, tax exemptions are exemptions, refunds/credits, and discounts. Exemptions are items that were included in the tax base, but have been specifically exempted. Refunds/credits are items that taxes were paid on initially, but the taxpayer has a right to request a refund or a credit. Discounts are a proportionate deduction from the gross amount reported. The tax exemptions for beer have been separated from those for liquor and wine.

There are several statutory tax exemptions that are also prohibited from taxation by federal law. Because of these additional prohibitions, repeal of the exemption alone would not yield the fiscal effect indicated. For this reason, these exemptions have been separately grouped at the end of the section.

Significant Changes 2023 Regular Legislative Session

Act 127 provides that manufacturing distillers who meet the requirements of Act 127 may self-distribute alcoholic liquors manufactured at its distillery. The manufacturing distiller is responsible for remitting all excise taxes on all alcoholic liquors distilled at its manufacturing distillery that are self-distributed. Effective August 1, 2023.

Act 129 authorizes manufacturing distillers who are in compliance with R.S. 26:90 to sell or serve their finished products to the public at farmer's markets and similar venues. Effective August 1, 2023.

Act 297 exempts liquors, sparkling wines, still wines, beer and malt beverages from state excise tax when the products are furnished at no charge as samples in a business-to-business exchange at or in conjunction with, conferences, conventions, expositions, trade shows, and similar events. A business-to-business exchange means a distribution by a business of free samples in a limited quantity with nominal value to another business as part of a genuine effort to sell or market the product being sampled to that business. Nominal value means a value which is so small or slight that it is not considered real or substantial in comparison with what might reasonably be expected. The Act also repeals current law exempting cigars and pipe tobacco sampled during the convention of the International Premium Cigar and Pipe Retailers Association. Effective August 1, 2023 through August 1, 2033.

Index of Exemptions

{LO	OW ALCOHOL TAX DISCOUNT }
1.	Timely Filing and Payment
{LO	OW ALCOHOL, LIQUOR AND WINE TAX REFUND/CREDIT }
2.	Products Returned to Manufacturer or Destroyed by a Dealer
{ LI	QUOR AND WINE TAX EXEMPTIONS }
3.	Antiseptic, Scientific, Religious, and Chemical Uses
{LI	QUOR AND WINE TAX DISCOUNT }
4.	Timely Filing and Payment
{ FE	DERALLY IMPOSED EXEMPTIONS-LOW ALCOHOL TAX}
5.	Interstate Shipments
6.	Sales to the Federal Government and Its Agencies
7.	Sales to Ships Engaged in Interstate or Foreign Commerce
{ FE	DERALLY IMPOSED EXEMPTIONS-LIQUOR AND WINE TAX }
8.	Interstate Shipments of Alcoholic Beverages
9.	Foreign Consul and Foreign Commerce
10.	Sales to the Federal Government and Its Agencies

{ Low Alcohol Tax Discount }

1. Timely Filing and Payment

A discount of 1.5 percent of the tax due is allowed for accurately reporting and timely remitting of the taxes due. The purpose of this discount is to compensate the dealer for expenses incurred in accounting for the tax.

Legal Citation

R.S. 26:345

Origin

Acts 1972, No. 537, amended by Acts 2002, No. 14, Acts 2016, 1st Ex. Sess., No. 7

Effective Date

July 26, 1972

Beneficiaries

Registered wholesalers who accurately and timely report and remit the tax due

Estimated Fiscal Effect			
FYE 6-24 FYE 6-25			
\$535,000	\$519,000		

{ Low Alcohol, Liquor and Wine Tax Refund/Credit }

2. Products Returned to Manufacturer or Destroyed by a Dealer

A tax refund or credit is allowed for alcoholic beverages that are returned to a manufacturer or destroyed by the dealer because the product is damaged or unfit for sale. The purpose of this provision is to give dealers credit for taxes paid on products returned as unsaleable.

Legal Citation

R.S. 26:347

Origin

Acts 1934, No. 15, Acts 1987, No. 696, amended by Acts 2002, No. 14

Effective Date

August 1, 1934

Beneficiaries

Licensed dealers or manufacturers of alcoholic beverages of low and high alcohol content

Estimated Fiscal Effect			
FYE 6-24 FYE 6-25			
\$361,000	\$356,000		

{ Liquor and Wine Tax Exemptions }

3. Antiseptic, Scientific, Religious, and Chemical Uses

Liquor and wine that is not for consumption as an alcoholic beverage; sold for antiseptic preparations, scientific, chemical and industrial products; or sold to any priest, minister, rabbi, or other clergy for religious or sacramental purposes are exempt from the tax. The purpose of this exemption is to allow tax-free sales of alcoholic products used for non-beverage consumption, chemical products, scientific products, and for religious purposes.

Legal Citation

R.S. 26:421

Origin

Acts 1934, No. 15

Effective Date

August 1, 1934

Beneficiaries

Religious organizations, pharmaceutical or chemical companies, and consumers of end products

Estimated Fiscal Effect

The Department is unable to estimate the fiscal effect; there are no reporting requirements for this data.

{ Liquor and Wine Tax Discount }

4. Timely Filing and Payment

A dealer is allowed a discount of 2.5 percent of the tax due for accurately reporting and timely remitting of the taxes due. The purpose of this discount is to encourage compliance and to compensate companies for expenses related to collection and remittance of the tax.

Legal Citation

R.S. 26:354(D)

Origin

Acts 1972, No. 537, amended by Acts 2016, 1st Ex. Sess., No. 7

Effective Date

July 26, 1972

Beneficiaries

Licensed wholesalers who accurately and timely report and remit the tax due

Estimated Fiscal Effect			
FYE 6-24 FYE 6-25			
\$970,000 \$989,000			

{ Federally Imposed Exemptions-Low Alcohol Tax}

5. Interstate Shipments

Low alcohol and malt beverages that are exported beyond the borders of Louisiana are not subject to excise taxes. The purpose of this exemption is to comply with taxation prohibitions of the U.S. Constitution.

Legal Citation

R.S. 26:366(B)

Origin

Acts 1933 Ex. Sess., No. 2

Effective Date

April 13, 1933

Beneficiaries

Dealers who export products in interstate commerce

Estimated Fiscal Effect			
FYE 6-24 FYE 6-25			
\$1,372,000	\$1,523,000		

6. Sales to the Federal Government and Its Agencies

Sales of alcoholic beverages to the U.S. government or any of its agencies are exempt from the excise taxes. The purpose of this exemption is to comply with taxation prohibitions of the U.S. Constitution.

Legal Citation

R.S. 26:422

Origin

Acts 1933 Ex. Sess., No. 2

Effective Date

April 13, 1933

Beneficiaries

The U.S. Government and its agencies

Estimated Fiscal Effect			
FYE 6-24 FYE 6-25			
\$156,000	\$176,000		

{ Federally Imposed Exemptions-Low Alcohol Tax}

7. Sales to Ships Engaged in Interstate or Foreign Commerce

Sales of alcoholic beverages to ships whose destination is beyond the borders of the state are exempt from excise taxes. The purpose of this exemption is to comply with taxation prohibitions of the U.S. Constitution.

Legal Citation

R.S. 26:366(B)

Origin

Acts 1933 Ex. Sess., No. 2

Effective Date

April 13, 1933

Beneficiaries

Dealers who sell for export in interstate commerce

Estimated Fiscal Effect

A negligible amount for this exemption was reported by taxpayers on the beer tax return data available at the time of publication.

{ Federally Imposed Exemptions-Liquor and Wine Tax }

8. Interstate Shipments of Alcoholic Beverages

Alcoholic beverages exported beyond the border of Louisiana are not subject to any alcoholic beverage excise taxes. The purpose of this exemption is to comply with taxation prohibitions of the U.S. Constitution.

Legal Citation

R.S. 26:366(A)

Origin

Acts 1934, No. 15

Effective Date

August 1, 1934

Beneficiaries

Licensed dealers who export products in interstate commerce

Estimated Fiscal Effect			
FYE 6-24 FYE 6-25			
\$233,000	\$201,000		

{ Federally Imposed Exemptions-Liquor and Wine Tax }

9. Foreign Consul and Foreign Commerce

All sales of alcoholic beverages to a foreign consulate or country are exempt from alcoholic beverage excise taxes. The purpose of this exemption is to comply with taxation prohibitions of the U.S. Constitution.

Legal Citation

R.S. 26:366

Origin

Acts 1934, No. 15

Effective Date

August 1, 1934

Beneficiaries

Foreign nations and their consulates

Estimated Fiscal Effect				
FYE 6-24 FYE 6-25				
Negligible	\$15,000			

10. Sales to the Federal Government and Its Agencies

Sales of alcoholic beverages to the U.S. government or any of its agencies may be exempt from the excise taxes. The purpose of this exemption is to comply with taxation prohibitions of the U.S. Constitution.

Legal Citation

R.S. 26:422

Origin

Acts 1934, No. 15

Effective Date

August 1, 1934

Beneficiaries

The U.S. government and its agencies

Estimated Fiscal Effect			
FYE 6-24 FYE 6-25			
\$89,000	\$113,000		

Natural Resources-Severance Tax Exemptions

{ Introduction }

A severance tax is levied upon all natural resources severed from the soil or water, including all forms of timber, including pulp woods, and turpentine and other forest products; minerals such as oil, gas, natural gasoline, distillate, condensate, casinghead gasoline, sulphur, salt, coal, lignite, and ores; also marble, stone, gravel, sand, shells, and other natural deposits; and the salt content in brine.

Oil and gas collections account for almost 95 percent of all severance tax collections. Because of the significant revenues generated and the fact that only one minor exemption affects the other natural resources, the focus of this section is centered on the oil and gas taxes.

The first tax, based on the severance of oil and gas, was imposed in 1910. This tax was levied as an occupational license tax at a rate of 1/5¢ per 10,000 cubic feet or 10 MCF for gas, and 2/5¢ per barrel of oil.

Act 140 of 1922 carried into effect the 1921 constitutional authority for a severance tax. There have been many changes in the tax rates since 1910, including fluctuations from a volumetric to a percentage-of-value based tax. The changes are listed below in chronological order.

	8		
1910	Oil 2/5¢ per barrel; gas 1/5¢ per 10 MCF	7/06	Gas 37.3¢ per MCF
1912	Oil and gas; 0.5% of gross value less royalty	7/07	Gas 26.9¢ per MCF
	interest	7/08	Gas 28.8¢ per MCF
1920	Oil and gas; 2% of gross value	7/09	Gas 33.1¢ per MCF
1922	Oil and gas; 3% of gross market value	7/10	Gas 16.4¢ per MCF
1928	Oil 4-11¢ per barrel depending on gravity; gas 1/5¢ per MCF	7/11	Gas 16.4¢ per MCF
1936	Gas 3/10¢ per MCF	7/12	Gas 14.8¢ per MCF
1940	Oil 6-11¢ per barrel depending on gravity;	7/13	Gas 11.8¢ per MCF
	condensate 11¢ per barrel	7/14	Gas 16.3¢ per MCF
1948	Oil 18-26¢ per barrel depending on gravity;	7/15	Gas 15.8¢ per MCF
	condensate 20¢ per barrel	7/16	Gas 9.8¢ per MCF
1958	Gas 2.3¢ per MCF	7/17	Gas 11.1¢ per MCF
1972	Gas 3.3¢ per MCF	7/18	Gas 12.2¢ per MCF
1974	Oil and condensate 12.5% of value; gas 7¢ per	7/19	Gas 12.5¢ per MCF
	MCF	7/20	Gas 9.34¢ per MCF
7/90	Gas 10¢ per MCF, indexed annually	7/21	Gas 9.1¢ per MCF
7/91	Gas 9¢ per MCF	7/22	Gas 17.7¢ per MCF
7/92	Gas 7¢ per MCF	7/23	Gas 25.1¢ per MCF
7/93	Gas 7.5¢ per MCF		•
7/94	Gas 8.7¢ per MCF		
7/95	Gas 7¢ per MCF		
7/96	Gas 7.7¢ per MCF		
7/97	Gas 10.1¢ per MCF		
7/98	Gas 9.3¢ per MCF		
7/99	Gas 7.8¢ per MCF		
7/00	Gas 9.7¢ per MCF		
7/01	Gas 19.9¢ per MCF		
7/02	Gas 12.2¢ per MCF		
7/03	Gas 17.1¢ per MCF		
7/04	Gas 20.8¢ per MCF		

7/05

Gas 25.2¢ per MCF

{ Introduction }

Tax Base

The tax is imposed upon severance of the oil and gas from the soil or water and is paid by the natural resource owners. The state of Louisiana has over 30,000 producing oil and gas wells.

Tax Rate

The capable tax rate for oil and condensate is 12.5 percent of value and accounts for over 95 percent of the oil and condensate tax collections. There is also an incapable rate and a stripper rate for low-producing oil wells. The capable rate for gas, presently 25.1 per MCF, is responsible for over 98 percent of total gas tax collections. There are also reduced tax rates for low-pressure oil-well gas and incapable gas-well gas. The current severance tax rates are:

Туре	Rate
Oil severance tax Capable tax rate	12.5% of value
Incapable tax rate	6.25% of value
Stripper tax rate	3.125% of value
Inactive reduced tax rate R.S. 47:633(7)(c)(iv)	6.25% of value
Orphan reduced tax rate R.S. 47:633(7)(c)(iv)	3.125% of value
Condensate severance tax rate	12.5% of value
Horizontal Well tax rate R.S. 47:633(7)(d)(i)	5.0% of value
Gas severance tax Capable tax rate	25.1¢ per MCF
Low pressure oil-well gas tax rate R.S. 47:633(9)(b)	3¢ per MCF
Incapable gas-well gas tax rate R.S. 47:633(9)(c)	1.3¢ per MCF
Inactive reduced tax rate R.S. 47:633(7)(c)(iv)	12.55¢ per MCF
Orphan reduced tax rate R.S. 47:633(7)(c)(iv)	6.275¢ per MCF
Horizontal Well tax rate R.S. 47:633(7)(d)(ii)	5.02¢ per MCF

Types of Tax Exemptions

Severance tax exemptions for oil, gas, and minerals are in the form of exclusions, exemptions, special rates, deductions, and suspensions. Exclusions are by statute and refer to specific categories of natural gas upon which the tax shall not accrue. Exemptions and suspensions are also statutorily mandated and exempt or suspend the tax on oil or gas severed from wells that meet certain criteria. Special rates reduce the tax on natural resources severed from wells that qualify under specified criteria. Deductions are defined as a credit against the tax or a reduction to the taxable base.

{ Introduction }

There are two exemptions that are also prohibited from taxation by federal law. Because of these additional prohibitions, repeal of the exemption alone would not yield the fiscal effect indicated. For this reason, these exemptions have been separately grouped at the end of the section.

Significant Changes

2023 Regular Legislative Session

Act 431 clarifies that with regard to the exemption for deep wells, commercial production begins the first day the well produces into the permanent production equipment and the facilities have been constructed to process and deliver natural gas, gas condensate, or oil to a sales point. The date of a drill-stem test, production test, or any other related production shall not be considered, constured, or deemed the date commercial production begins regardless of whether such activities are classified as active production by the Office of Conservation of the Department of Natural Resources. The date commercial production begins may be a date subsequent to the well completion date. Effective August 27, 2023, and applicable to each application for Well Status determination (Deep Well) filed with the Office of Conservation of the Department of Natural Resources on or after January 1, 2023. Each applicant who filed an application on or after January 1, 2023, and prior to August 27, 2023, shall be permitted to amend its application to conform with the provisions of the Act.

Index of Exemptions

{ NA	ΓURAL GAS EXCLUSIONS }
1.	Injection
2.	Produced Outside the State of Louisiana
3.	Flared or Vented
4.	Consumed in Field Operations
5.	Consumed in the Production of Natural Resources in the State of Louisiana
6.	Used in the Manufacture of Carbon Black
{ NAT	ΓURAL GAS EXEMPTIONS }
7.	Horizontal Wells
{ NA	ΓURAL GAS SUSPENSIONS }
8.	Deep Wells
{ NA	ΓURAL GAS SPECIAL RATES }
9.	Incapable Oil-Well Gas
10.	Incapable Gas-Well Gas
11.	Orphan Wells
12.	Inactive Wells
{ NA]	ΓURAL GAS INCENTIVE }
13.	Produced Water Injection - Gas Wells. 268 R.S. 47:633.5(C)(2) 208
{OIL	DEDUCTION }
14.	Trucking, Barging, and Pipeline Fees
{OIL	EXEMPTIONS }
15.	Horizontal Wells.
16.	Orphan Well Rework Program
{OIL	SUSPENSIONS }
17.	Deep Wells
18.	Tertiary Recovery
{OIL	SPECIAL RATES }
19.	$ \begin{array}{llllllllllllllllllllllllllllllllllll$
20.	Stripper Oil Wells
21.	$ \begin{array}{llllllllllllllllllllllllllllllllllll$
22.	Orphan Wells
23.	Inactive Wells

Index of Exemptions

24.	Salvage Oil
25.	Horizontal Mining and Drilling Projects
{ OI	L INCENTIVE }
26.	Produced Water Injection - Oil Wells.
{ MI	NERAL EXEMPTION }
27.	Owned and Severed by Political Subdivisions
	DERALLY IMPOSED TAX EXEMPTIONS }
28.	U.S. Government Royalty - Gas Wells
29.	U.S. Government Royalty - Oil Wells

{ Natural Gas Exclusions }

1. Injection

An exclusion is allowed for the injection of gas into producing reservoirs. The gas injected maintains reservoir pressure and enhances the recovery of hydrocarbons. Although excluded, the gas could eventually become taxable if later reproduced and sold. The purpose of this exclusion is to promote secondary recovery and repressurization programs.

Legal Citation

R.S. 47:633(9)(e)(i)

Origin

Acts 1940, No. 145

Effective Date

1940

Beneficiaries

Anyone in industry undertaking a repressurization or secondary recovery project

Estimated Fiscal Effect		
FYE 6-24	FYE 6-25	
\$292,000	\$362,000	

2. Produced Outside the State of Louisiana

An exclusion is allowed for gas produced outside the state and transported into Louisiana to be injected. The purpose of this exclusion is to clarify that natural gas severed outside the state is not taxable.

Legal Citation

R.S. 47:633(9)(e)(ii)

Origin

Acts 1960, No. 2

Effective Date

1960

Beneficiaries

Unknown beneficiaries as the volume of gas imported is too small to benefit most companies and the only activity is around the three-mile offshore boundary separating state and federal leases

Estimated Fiscal Effect

A negligible amount for this exclusion was reported by taxpayers on the severance tax return data available at the time of publication.

{ Natural Gas Exclusions }

3. Flared or Vented

An exclusion is allowed for gas flared or vented to the atmosphere, provided such gas is not otherwise sold. Gas is normally vented or flared when testing, waiting on sales line, or when produced in noncommercial quantities. The purpose of this exclusion is to provide financial relief to producers of natural and casinghead gas.

Legal Citations

R.S. 47:633(9)(e)(iii), R.S. 47:633(9)(e)(vi)

Origin

Acts 1935, No. 24

Effective Date

1935

Beneficiaries

All of industry

Estimated Fiscal Effect		
FYE 6-24	FYE 6-25	
\$293,000	\$246,000	

4. Consumed in Field Operations

An exclusion is allowed for gas used or consumed for fuel in maintaining the operation of a field. This includes gas used for heating, separating, producing, dehydrating, compressing, and pumping oil and gas in the field where produced provided that the gas is not otherwise sold. The purpose of this exclusion is to provide financial assistance to qualifying producers.

Legal Citation

R.S. 47:633(9)(e)(iv)

Origin

Acts 1958, No. 2

Effective Date

1958

Beneficiaries

All of industry

Estimated Fiscal Effect		
FYE 6-24	FYE 6-25	
\$5,805,000	\$5,805,000	

{ Natural Gas Exclusions }

5. Consumed in the Production of Natural Resources in the State of Louisiana

An exclusion is allowed for gas consumed in the production of natural resources, other than oil and gas, in the state of Louisiana. The purpose of this exclusion is to provide financial assistance to qualifying producers.

Legal Citation

R.S. 47:633(9)(e)(v)

Origin

Acts 1974, No. 5

Effective Date

January 1, 1974

Beneficiaries

Producers who use natural gas in the production of natural resources, other than oil or gas

Estimated Fiscal Effect

\$0; no activity is anticipated.

6. Used in the Manufacture of Carbon Black

An exclusion is allowed for gas consumed in the manufacture of carbon black in plants. The producer and seller of the gas are allowed an exclusion from the severance tax that in turn lowers the sales price. The purpose of this exclusion is to provide financial assistance to carbon-black manufacturers.

Legal Citation

R.S. 47:633(9)(e)(vii)

Origin

Acts 1958 Ex. Sess., No. 2

Effective Date

1958

Beneficiaries

Carbon-black companies operating in Louisiana

Estimated Fiscal Effect		
FYE 6-24	FYE 6-25	
\$16,000	\$15,000	

{ Natural Gas Exemptions }

7. Horizontal Wells

Any well drilled or recompleted horizontally from which production commences after July 1, 2015 shall be eligible for an exemption from tax for 24 months or until payout of the well is achieved, whichever comes first. Payout of well cost shall be the cost of completing the well to the start of production. The amount of the exemption is dependent on the average gas price determined by the secretary on July 1st of each year for the ensuing 12 month period. The purpose of this tax exemption is to encourage the drilling of horizontal wells.

For eligible wells from which production commenced between July 31, 1994 to June 30, 2015, the tax was suspended for 24 months or until well payout without regard to the price of gas.

Legal Citation

R.S. 47:633(7)(c)(iii)

Origin

Acts 1994, No. 2, amended by Acts 2015, No. 120

Effective Date

August 1, 1994

Beneficiaries

Any producer who successfully completes or recompletes a well horizontally

Estimated Fiscal Effect

In accordance with R.S. 47:633(7)(d)(ii), the secretary determined the price of natural gas to be \$5.32 per million BTU for purposes of the FY 22-23 exemption amount. Therefore, since the price of gas is above \$4.50 and below \$5.50 per million BTU, the FY 22-23 exemption amount is 80%.

Estimated Fiscal Effect		
FYE 6-24	FYE 6-25	
\$366,476,000	\$355,482,000	

{ Natural Gas Suspensions }

8. Deep Wells

The severance tax on gas wells drilled to a true vertical depth of more than 15,000 feet is suspended for a period of 24 months or until payout of the well cost, whichever occurs first. Production must start after July 31, 1994. The purpose of this tax suspension is to encourage gas operators to invest in the drilling of deep wells.

Legal Citation

R.S. 47:633(9)(d)(v)

Origin

Acts 1994, No. 2

Effective Date

August 1, 1994

Beneficiaries

Gas producers that successfully drill to a depth greater than 15,000 feet

Estimated Fiscal Effect

Estimated Fiscal Effect		
FYE 6-24	FYE 6-25	
\$1,648,000	\$1,104,000	

{ Natural Gas Special Rates }

9. Incapable Oil-Well Gas

Gas produced from an oil well that has been determined by the Secretary to have 50 pounds or less of wellhead pressure per square inch or producing by artificial methods, gas lift, or pumping, is eligible for a special reduced tax rate of 3¢ per MCF. The purpose of this special rate is to encourage continued production from low-pressure oil wells.

Legal Citation

R.S. 47:633(9)(b)

Origin

Acts 1958 Ex. Sess., No. 2

Effective Date

1958

Beneficiaries

Small independent operators who continue production on low-producing wells as well as major oil companies

Estimated Fiscal Effect		
FYE 6-24	FYE 6-25	
\$633,000	\$652,000	

10. Incapable Gas-Well Gas

Gas produced from a gas well determined by the Secretary to be incapable of producing an average of 250,000 cubic feet of gas per day for the entire month is eligible for a special reduced tax rate of 1.3¢ per MCF. The purpose of this special rate is to encourage the continued production from low-producing gas wells.

Legal Citation

R.S. 47:633(9)(c)

Origin

Acts 1958 Ex. Sess., No. 2

Effective Date

1958

Beneficiaries

Small independent operators who continue production on low-producing wells as well as major oil companies

Estimated Fiscal Effect		
FYE 6-24	FYE 6-25	
\$22,552,000	\$23,905,000	

{ Natural Gas Special Rates }

11. Orphan Wells

Production from a gas well designated by the Department of Natural Resources as being an orphan well for longer than sixty months is subject to a reduced severance tax rate equal to 25 percent of the full rate for a period of ten years. The gas production must be produced from the same perforated producing interval or from one hundred feet above and one hundred feet below the perforated producing interval for lease wells, and within the correlative defined interval for unitized reservoirs, that the formerly orphaned well produced from before being designated as an orphan well. The purpose of this special rate is to encourage production from orphaned wells.

Legal Citation

R.S. 47:633(7)(c)(iv)

Origin

Acts 2017, No. 421

Effective Date

August 1, 2017

Beneficiaries

Gas producers with previously orphaned wells

Estimated Fiscal Effect

\$0; no activity is anticipated.

12. Inactive Wells

Production from a gas well designated by the Department of Natural Resources as being either inactive for two or more years or having 30 days or less production for the past two years is subject to a reduced severance tax rate equal to 50 percent of the full rate for a period of ten years. Eligible wells may apply for certification from July 1, 2018 through June 30, 2023. The gas production must be produced from the same perforated producing interval or from one hundred feet above and one hundred feet below the perforated producing interval for lease wells, and within the correlative defined interval for unitized reservoirs, that the formerly inactive well produced from before being designated as an inactive well. The purpose of this special rate is to encourage production from inactive wells.

Legal Citation

R.S. 47:633(7)(c)(iv)

Origin

Acts 2017, No. 421

Effective Date

August 1, 2017

Beneficiaries

Gas producers with older mature fields containing many inactive wells

Estimated Fiscal Effect		
FYE 6-24	FYE 6-25	
\$14,000	\$14,000	

{ Natural Gas Incentive }

13. Produced Water Injection - Gas Wells

A 20 percent severance tax reduction is allowed on gas produced from wells in which produced water is injected into the reservoir to increase recovery. This incentive was enacted to reduce produced water discharge by providing severance tax savings for producers that inject produced waters into a gas reservoir to increase recovery of gas.

Legal Citation

R.S. 47:633.5(C)(2)

Origin

Acts 1991, No.625

Effective Date

July 17, 1991

Beneficiaries

Gas producers that inject produced waters into a gas reservoir to increase the recovery of gas

Estimated Fiscal Effect

A negligible amount for this incentive was reported by taxpayers on the severance tax return data available at the time of publication. { Oil Deduction }

14. Trucking, Barging, and Pipeline Fees

Oil and condensate are taxable at the higher of 12.5 percent of the gross receipts less charges for trucking, barging, and pipeline fees or the posted field price. The Department's regulation, LAC 61:I.2903, allows producers transporting through their own facilities a 25¢ per barrel deduction; those with third-party transportation may deduct 25¢ per barrel or the actual amount charged. The purpose of the regulation is to allow a standard 25¢ per barrel deduction for all producers.

Legal Citation

R.S. 47:633(7)(a)

Origin

Acts 1973 Ex. Sess., No. 6

Effective Date

January 1, 1974

Beneficiaries

All of industry

Estimated Fiscal Effect		
FYE 6-24	FYE 6-25	
\$598,000	\$574,000	

{ Oil Exemptions }

15. Horizontal Wells

Any well drilled or recompleted horizontally from which production begins after July 1, 2015 shall be eligible for an exemption from tax for 24 months or until payout of the well is achieved, whichever occurs first. Payout of well cost is the cost of completing the well to the start of production. The amount of the exemption is dependent on the average oil price determined by the secretary on July 1st of each year for the ensuing 12 month exemption period. The purpose of this tax exemption is to encourage drilling of horizontal wells.

For eligible wells from which production commenced between August 1, 1994 to June 30, 2015, the tax was suspended for two months or until well payout without regard to the price of oil.

Legal Citation

R.S. 47:633(7)(c)(iii)

Origin

Acts 1994, No. 2, amended by Acts 2015, No. 120

Effective Date

August 1, 1994

Beneficiaries

Any producer who successfully completes or recompletes a well horizontally

Estimated Fiscal Effect

In accordance with R.S. 47:633(7)(d)(i), the secretary determined the price of oil to be \$87.66 per barrel for purposes of the FY 22-23 exemption amount. Therefore, since the price of oil is above \$80 and below \$90 per barrel, the FY 22-23 exemption amount is 60%.

Estimated Fiscal Effect		
FYE 6-24	FYE 6-25	
\$4,207,000	\$5,722,000	

16. Orphan Well Rework Program

An exemption is allowed for oil produced from an oil well that was previously designated as orphaned by the Department of Natural Resources, has had no production for at least 12 months and has undergone or is undergoing enhancements that require a Department of Natural Resources permit. To qualify for the exemption, production must comment between October 1, 2021 and June 30, 2031. Once a well is certified, no tax or other amount is due for the first 3 months of production. Thereafter, the operator must pay the amount of severance tax that would be due which is then credited to a site-specific trust account established for that well in accordance with R.S. 30:88.2.

Legal Citation

R.S. 47:633(7)(c)(iv)(cc)

Origin

Acts 2021, No. 391

Effective Date

June 16, 2021

Beneficiaries

Operators who complete permitted enhancements to oil wells which were previously designated as orphaned for at least 12 months and commence production between October 1, 2021 and June 30, 2031.

Estimated Fiscal Effect

{ Oil Suspensions }

17. Deep Wells

The severance tax on oil wells drilled to a true vertical depth of more than 15,000 feet is suspended for a period of 24 months or until payout of the well cost, whichever occurs first. Production must start after July 31, 1994. The purpose of this tax suspension is to encourage oil operators to invest in the drilling of deep wells.

Legal Citation

R.S. 47:633(9)(d)(v)

Origin

Acts 1994, No. 2

Effective Date

August 1, 1994

Beneficiaries

Oil producers that successfully drill to a depth greater than 15,000 feet

Estimated Fiscal Effect		
FYE 6-24	FYE 6-25	
\$2,870,000	\$1,923,000	

18. Tertiary Recovery

This suspension, enacted in 1983, provides that no severance tax is due on crude oil produced from a qualified tertiary project approved by the Department of Natural Resources until the project has reached payout. The purpose of this suspension is to provide financial assistance to producers undertaking large-scale carbon dioxide injection projects; however, oil prices have not been conducive to the initiation of these projects.

Legal Citation

R.S. 47:633.4(B)(2)

Origin

Acts 1983 Ex. Sess., No. 643, amended by Acts 2009, No. 450

Effective Date

July 20, 1983

Beneficiaries

Producers undertaking large-scale carbon dioxide injection projects

Estimated Fiscal Effect		
FYE 6-24	FYE 6-25	
\$11,676,000	\$11,326,000	

{ Oil Special Rates }

19. Incapable Oil Wells

An oil well incapable of producing an average of more than 25 barrels of oil per producing day, and producing at least 50 percent salt water, and having no capable well on the lease is eligible for a special reduced tax rate of 6.25 percent of value. The purpose of this special rate is to encourage the continued production from low-volume wells.

Legal Citation

R.S. 47:633(7)(b)

Origin

Acts 1948, No. 10

Effective Date

1948

Beneficiaries

Oil producers in Louisiana with wells producing in the 10-25 barrel per day range

Estimated Fiscal Effect		
FYE 6-24	FYE 6-25	
\$10,880,000	\$10,880,000	

20. Stripper Oil Wells

Oil produced from an oil well incapable of producing an average of more than ten barrels of oil per producing day for the entire taxable month is eligible for a special reduced tax rate of 3.125 percent of value. The purpose of this special rate is to encourage the continued production from stripper oil wells.

Legal Citation

R.S. 47:633(7)(c)(i)(aa)

Origin

Acts 1973 Ex. Sess., No.5

Effective Date

January 1, 1974

Beneficiaries

Oil producers in Louisiana with low-producing oil wells

Estimated Fiscal Effect		
FYE 6-24	FYE 6-25	
\$24,341,000	\$27,992,000	

{ Oil Special Rates }

21. Stripper Oil Wells - Value Less than \$20 per Barrel

Oil produced from an oil well certified as a stripper well (incapable of producing an average of more than ten barrels of oil per producing day for the entire taxable month) is exempt from severance tax in any month in which the average posted price for a 30-day period is less than \$20 per barrel. Act 43 of the 1998 Regular Legislative Session amended the law to provide that the same value used as a basis to impose the severance tax under R.S. 47:633(7)(a) be used to determine the exemption for certified stripper production. The purpose of this special rate is to encourage producers to continue the operation of low-producing oil wells. However, stripper wells already qualify for a reduced tax rate of 3.125 percent of value.

Legal Citation

R.S. 47:633(7)(c)(i)(bb)

Origin

Acts 1994, No. 2

Effective Date

June 1, 1994

Beneficiaries

Producers with oil wells certified as a stripper well

Estimated Fiscal Effect

\$0; no activity is anticipated.

22. Orphan Wells

Production from an oil well designated by the Department of Natural Resources as being an orphan well for longer than sixty months is subject to a reduced severance tax rate equal to 25 percent of the full rate for a period of ten years. The oil production must be produced from the same perforated producing interval or from one hundred feet above and one hundred feet below the perforated producing interval for lease wells, and within the correlative defined interval for unitized reservoirs, that the formerly orphaned well produced from before being designated as an orphan well. The purpose of this special rate is to encourage production from orphaned wells.

Legal Citation

R.S. 47:633(7)(c)(iv)

Origin

Acts 2017, No. 421

Effective Date

August 1, 2017

Beneficiaries

Oil producers with previously orphaned wells

Estimated Fiscal Effect

{ Oil Special Rates }

23. Inactive Wells

Production from an oil well designated by the Department of Natural Resources as being either inactive for two or more years or having 30 days or less production for the past two years is subject to a reduced severance tax rate equal to 50 percent of the full rate for a period of ten years. Eligible wells may apply for certification from July 1, 2018 through June 30, 2023. The oil production must be produced from the same perforated producing interval or from one hundred feet above and one hundred feet below the perforated producing interval for lease wells, and within the correlative defined interval for unitized reservoirs, that the formerly inactive well produced from before being designated as an inactive well. The purpose of this special rate is to encourage production from inactive wells.

Legal Citation

R.S. 47:633(7)(c)(iv)

Origin

Acts 2017, No. 421

Effective Date

August 1, 2017

Beneficiaries

Oil producers with older mature fields containing many inactive wells

Estimated Fiscal Effect		
FYE 6-24	FYE 6-25	
\$562,000	\$562,000	

24. Salvage Oil

A special reduced rate of 3.125 percent of value applies to salvage oil reclaimed by class-one reclamation facilities that are permitted by the Office of Conservation. The purpose of this special rate is to provide financial assistance to class-one salvage oil operators. There is a prohibition against any person or affiliate of a person actually engaged in severing of oil, gas, or other natural resources from participating in this reduced rate program.

Legal Citation

R.S. 47:648.21

Origin

Acts 1986, No. 673

Effective Date

July 1, 1986

Beneficiaries

Class-one salvage oil operators

Estimated Fiscal Effect

{ Oil Special Rates }

25. Horizontal Mining and Drilling Projects

The working-interest owners of horizontal- mining and drilling projects approved by the Office of Conservation are taxed at the special reduced rate of 3.125 percent of value until the cumulative value of hydrocarbon production from the project equals 2.33 times the private investment invested by the working-interest owners. The purpose of this special rate is to promote innovation in horizontal-mining and drilling technologies. One project was planned; however, it was abandoned and no projects are planned for the near future.

Legal Citation

R.S. 47:633(7)(c)(ii) (aa) and (cc)

Origin

Acts 1990, No. 551

Effective Date

August 1, 1990

Beneficiaries

Companies who undertake horizontal-mining and drilling projects

Estimated Fiscal Effect

\$0; no activity is anticipated.

{ Oil Incentive }

26. Produced Water Injection - Oil Wells

A 20 percent severance tax reduction is allowed on oil produced from wells in which produced water is injected into the reservoir to increase recovery. This incentive was enacted to reduce produced water discharge by providing severance tax savings for producers that inject produced waters into an oil reservoir to increase recovery of oil.

Legal Citation

R.S. 47:633.5(C)(1)

Origin

Acts 1991, No.625

Effective Date

July 17, 1991

Beneficiaries

Oil producers that inject produced waters into an oil reservoir to increase the recovery of oil

Estimated Fiscal Effect

{ Mineral Exemption }

27. Owned and Severed by Political Subdivisions

This exemption, enacted in 1988, applies to any political subdivision of the state that owns and severs natural resources for its own use. This exemption was enacted to provide financial assistance to police jurors severing gravel for their own use, but applies to all natural resources.

Legal Citation

R.S. 47:632(B)

Origin

Acts 1988, No. 594

Effective Date

1988

Beneficiaries

The political subdivisions that own and sever natural resources for their own use

Estimated Fiscal Effect

\$0; no activity is anticipated in the future since the tax on gravel has been repealed.

{ Federally Imposed Tax Exemptions }

28. U.S. Government Royalty - Gas Wells

An exemption is allowed for natural gas produced by privately owned wells in which the Federal Government holds interest in mineral royalties. The purpose of this exemption is to comply with taxation prohibitions of the U.S. Constitution.

Legal Citation

No specific statute

Origin

U. S. Constitution, Louisiana Administrative Code 61:I.2903.F.6

Effective Date

1995

Beneficiaries

United States Federal Government

Estimated Fiscal Effect		
FYE 6-24	FYE 6-25	
\$1,601,000	\$1,601,000	

{ Federally Imposed Tax Exemptions }

29. U.S. Government Royalty - Oil Wells

An exemption is allowed for oil produced by privately owned wells in which the Federal Government holds interest in mineral royalties. The purpose of this exemption is to comply with taxation prohibitions of the U.S. Constitution.

Legal Citation

No specific statute

Origin

Louisiana Administrative Code Title 61.I.2903

Effective Date

1995

Beneficiaries

United States Federal Government

Estimated Fiscal Effect		
FYE 6-24	FYE 6-25	
\$161,000	\$147,000	

Oil Spill Contingency Fee Exemptions

Oil Spill Contingency Fee

{ Introduction }

Act 7 of the 1991 First Extraordinary Session of the Legislature levied a fee of two cents per barrel of crude oil on every person owning crude oil in a vessel at the time such oil is transferred to or from a vessel at a marine terminal within the state of Louisiana, with the fee to be collected by the operator of the marine terminal and remitted on a quarterly basis. Initially, the two cents per barrel fee was to be levied until the state treasurer certified that the balance in the Oil Spill Contingency Fund had reached \$15 million. Thereafter, if the balance in the fund fell below \$8 million, collection of the two cents per barrel fee was to resume until the fund reached \$15 million.

Additionally, the fee was to be levied at 4¢ per barrel upon certification by the state treasurer that (1) the balance in the fund was less than \$8 million, (2) an unauthorized discharge of oil in excess of 100,000 gallons had occurred within the previous 30 days as certified by the Louisiana oil spill coordinator, and (3) expenditures from the fund for damages and removal costs were reasonably expected by the coordinator and interagency council to deplete the fund by more than 50% of the balance and this is certified to the state treasurer.

Act 740 of the 1995 Regular Legislative Session amended the thresholds to provide that the two cents per barrel fee was to be levied until the state treasurer certified that the balance in the Oil Spill Contingency Fund had reached \$10 million, and thereafter, if the balance in the fund fell below \$8 million, collection of the two cents per barrel fee was to resume until the fund reached \$10 million. The amendments further provided that if the 4¢ per barrel fee was triggered, then it must be collected until the fund reached \$10 million.

Act 1082 of the 2003 Regular Legislative Session amended the statutes to further reduce the fund balance thresholds. Following the 2003 amendments, the two cents per barrel fee was to be levied until the state treasurer certified that the balance in the Oil Spill Contingency Fund had reached \$7 million, and thereafter, if the balance in the fund fell below \$5 million, collection of the two cents per barrel fee was to resume until the fund reached \$7 million. Additionally, the fee was to be levied at 4¢ per barrel upon certification by the state treasurer that (1) the balance in the fund was less than \$5 million, (2) an unauthorized discharge of oil in excess of 100,000 gallons had occurred within the previous 30 days as certified by the Louisiana oil spill coordinator, and (3) expenditures from the fund for damages and removal costs was reasonably expected by the coordinator and interagency council to deplete the fund by more than 50% of the balance and this is certified to the state treasurer.

Act 384 of the 2013 Regular Legislative Session made significant changes to the fee structure. Act 384 reduced the fee to one-half of one cent per barrel for the period July 1, 2014 through December 31, 2015 and then to one-quarter of one cent per barrel beginning January 1, 2016. Act 384 also changed the parties responsible for paying and collecting the fee.

As of July 1, 2014, the fee is imposed on every person owning crude oil received by a refinery for storage or processing. The fee is now owed by the last owner of the crude oil prior to its transfer to the refinery or storage facility. The operator of the refinery is responsible for collecting the fee and remitting it on a quarterly basis. The fee increases to one-half cent per barrel if the Louisiana oil spill coordinator certifies, in writing, to the secretary of the Department of Revenue that (1) the Oil Spill Contingency Fund balance is less than \$5 million and (2) that an unauthorized discharge of oil in excess of 100,000 gallons has occurred in the previous twelve months. Additionally, the fee increases to one-half cent per barrel if the Louisiana oil spill coordinator certifies, in writing, to the secretary of the Department of Revenue that the fund balance is less than \$5 million due to expenditures under the authority of R.S. 30:2484(A)(1) or (2) or (3) or (4) or (7), provided that any expenditures authorized under R.S. 30:2484(A)(1) and (7) are for costs and contracts exclusive of administrative costs of the office of the coordinator. In the event the fee increases, the increased fee must be collected until the balance in the Oil Spill Contingency Fund reaches \$7 million.

Legal Citation

R.S. 30:2485

Fee Base

Barrels of crude oil received by a refinery for storage or processing.

Fee Rate

2¢ per barrel (effective July 1, 1991 through April 30, 1999)

Suspended (effective May 1, 1999 through October 31, 2001)

2¢ per barrel (effective November 1, 2001 through April 30, 2003)

Suspended (effective May 1, 2003 through April 30, 2007)

Oil Spill Contingency Fee

{ Introduction }

2¢ per barrel (effective May 1, 2007 through December 31, 2007)

Suspended (effective January 1, 2008 through June 30, 2010)

2¢ per barrel (effective July 1, 2010 through June 30, 2014)

 $\frac{1}{2}$ ¢ per barrel (effective July 1, 2014 through December 31, 2015)

1/4 ¢ per barrel (effective January 1, 2016 to present)

Type of Exemption

The Oil Spill Contingency Fee exemption is in the form of a credit. Credits are generally defined as a reduction to the amount of tax due.

Significant Changes

There were no changes to the oil spill contingency fee laws during the past year.

Oil Spill Contingency Fee

{ CRI	EDIT } Timely Payment	 	 	282

Oil Spill Contingency Fee

{ Credit }

1. Timely Payment

This credit compensates the refinery operator for collecting the fee. Each refinery operator is allowed to withhold 1.5 percent from the fees due provided the fees are paid to the Department of Revenue on a timely basis. (Prior to the 2013 amendments, the marine terminal operators who collected the fee were entitled to the vendor's compensation credit.

Legal Citation

R.S. 30:2485(B)

Origin

Acts 1991, 1st Ex. Sess., No. 7, amended by Acts 2013, No. 394

Effective Date

April 23, 1991

Beneficiaries

Refinery operators who collect the oil spill contingency fee and remit it timely

Estimated Fiscal Effect		
FYE 6-24	FYE 6-25	
\$28,000	\$28,000	

Petroleum Products Tax Exemptions

{ Introduction }

A tax on gasoline and motor fuels was first levied in the 1921 Louisiana Constitution at the rate of 1° per gallon. Special fuels were first taxed at the rate of 7° per gallon under a Use Fuel Tax as levied by Act 244 of 1940. This act also required fuel permits. Various amendments through the years set the rates as follows:

- 1921 Gasoline tax first levied at 1¢ per gallon 1924 Gasoline at 2¢ per gallon
- 1928 Gasoline at 4¢ per gallon1930 Gasoline at 5¢ per gallon
- 1936 Gasoline at 7¢ per gallon
- 1940 Special fuels tax first levied at 7¢ per gallon
- 1948 Gasoline and special fuels at 9¢ per gallon
- 1952 Gasoline and special fuels at 7¢ per gallon
- 1968 Gasoline and special fuels at 8¢ per gallon
- 1984 Gasoline and special fuels at 16¢ per gallon
- 1990 Gasoline and special fuels at combined rate of 20¢ per gallon
- 2016 Special fuels (CNG and LNG) at 20¢ per gallon, LPG at 14.6¢ per gallon

Act 16 of the First Extraordinary Session of 1989 increased the total tax on gasoline, motor fuels, and special fuels to the current 20¢ per gallon, not by increasing the 16¢ per gallon rate imposed by R.S. 47:711 and R.S. 47:802, but by levying an additional 4¢ under a new part titled Transportation Infrastructure Model for Economic Development (TIMED). The money generated by this levy, which was effective January 1, 1990, was specifically dedicated. By the same legislation, the Transportation Trust Fund was created wherein the 16¢ per gallon tax collections would eventually be deposited.

Gasoline and Diesel Fuels Tax

The gasoline tax was collected from the dealer who first handles, sells, distributes, uses, or consumes the gasoline and motor fuel in Louisiana. However, Acts 2005, No. 252 enacted R.S. 47:818.1 et seq. to move the point of collection for tax on motor fuels to the terminal rack. Clear diesel fuel, as newly defined, will be subject to tax when the product leaves the terminal via the rack so that subsequent sales of the product should be of taxed fuel and any clear diesel ultimately used for a nontaxable purpose could be eligible for the refund of the fuel tax paid.

The Act also changed the discounts allowed to dealers and marketers. Previously a discount was allowed to gasoline dealers for three percent of the first 1¢ of tax; gasoline jobbers were allowed three percent of the first 4¢ of tax; and special fuel suppliers were allowed three percent of net taxable gallons. Acts 2005, No. 252 granted suppliers (refiners) a discount of 1.5 percent of the tax if they timely filed and remitted the taxes provided they passed on a one percent discount to the distributors (marketers). Under Acts 2015, No. 147, the discount for suppliers was reduced to 0.5 percent of the tax and .003 percent for a licensed distributor or importer.

Special Fuels Tax

Special fuels are defined as any gas or liquid, other than gasoline or diesel fuel, used or suitable for use as motor fuel in an internal combustion engine or motor to propel any form of vehicle, machine, or mechanical contrivance. Special fuels include compressed natural gas, liquefied natural gas, and liquefied petroleum gas. The tax on special fuels was paid by any person who operates a motor vehicle upon the highways that uses or is capable of using LPG or CNG. From July 1, 2006 to December 31, 2015, the tax was paid on an annual return using an annual flat rate or tax based on usage depending on the weight of the vehicle and evidenced by a decal that was issued to the owner or operator of motor vehicles.

Effective January 1, 2016, Acts 2015, No. 147 repealed R.S. 47:818.101 through 104 and enacted R.S. 47:818.111 through 132 which changed the manner in which fuel tax is collected on compressed natural gas (CNG), liquefied natural gas (LNG), and liquefied petroleum gas (LPG) when used to power a motor fuel vehicle. The tax is added to the price of the fuel dispensed at the pump or from the storage container and is to be paid by the retail dealer selling the fuel as a motor fuel, or from the special fuel fleet dealer when used in fleet operations.

{ Introduction }

Fee for Inspection

To defray the expenses connected with the inspection, testing, and analyzing of petroleum products in the state, an inspection fee of 4/32 of one cent per gallon is collected on all petroleum products distributed, sold, or offered for sale or use or consumption in the state or used or consumed in the state. The fee, to be paid by the first person handling the fuel, must be paid before delivery to agents, dealers, or consumers in the state. The fee is not collected on liquefied petroleum gas, natural gas, or bulk sale or transfers and exports out of the state are not subject to the fee. In addition, no fee is due on fuels that are eligible for tax refunds under the provisions of R.S. 47:818.15(A)(5) or that are sold for use in or distributed to seagoing vessels as defined in R.S. 3:4602.

Legal Citations

R.S. 47:818.6, enacted by Acts 2005, No. 252, provides that R.S. 47:818.1 et seq. supersede the provisions of R.S. 47:711-727, 771-788, and 801-815.1 to the extent that they are inconsistent or in conflict. The provisions of R.S. 47:711-727, 771-788, and 801-815.1 that are not inconsistent or in conflict with R.S. 47:818.1 et seq. remain in effect.

Gasoline and Diesel Fuels Tax:

R.S. 47:818.1 through 818.6-General Provisions

R.S. 47:818.11 through 818.62 Gasoline and Diesel Fuel

Special Fuels Tax:

R.S. 47:818.1 through 818.6-General Provisions

R.S. 47:818.111 through 818.132 Special Fuels

Fee for Inspection:

R.S. 3:4684

Tax Base

Gasoline and diesel fuel sold, used, or consumed in the state of Louisiana for domestic consumption; all special fuels sold, used, or consumed in Louisiana for the operation of motor vehicles that are licensed or required to be licensed for highway use.

Fee Base

All petroleum products distributed, sold, or offered or exposed for sale or use or consumption in the state of Louisiana except liquefied petroleum gas and natural gas.

Tax Rate

Gasoline and diesel fuels	20¢ per gallon
Special fuels (CNG and LNG)	20¢ per gallon
Special fuels (LPG)	14.6¢ per gallon
Fee for inspection	4/32 of 1¢ per gallon

Special fuels of liquefied natural gas, liquefied petroleum gas, and compressed natural gas:

- Beginning January 1, 2016, the special fuel tax will be collected by any person or entity upon the delivery of the fuel into the fuel supply tank of a motor vehicle.
- Previously, the tax was collected by the purchase of a decal at an annual flat rate of \$150 or a variable rate of 16¢ per gallon, but not to exceed \$150, for each vehicle operating on one of these fuels.

School buses that transport Louisiana students:

• One-half of the lesser of the regular flat rate or one-half of the variable rate.

Types of Tax Exemptions

Petroleum products tax exemptions are in the form of exemptions, refunds, and discounts. Exemptions are items that were included in the tax base, but have been specifically exempted statutorily. Refunds are a restitution of taxes paid. Discounts are a proportionate deduction from the amounts reported.

{ Introduction }

There are two statutory tax exemptions that are also prohibited from taxation by federal law. Because of these additional prohibitions, repeal of the exemption alone would not yield the fiscal effect indicated. For this reason, these exemptions have been separately grouped at the end of the section.

Significant Changes

There were no changes to the petroleum products tax laws during the past year.

1.	Casinghead Gasoline
2.	Aviation Gasoline
{ GA	SOLINE TAX REFUNDS }
3.	School Bus Drivers
4.	Farmers, Fishermen, and Aircraft
{ GA	SOLINE TAX DISCOUNT }
5.	$\label{thm:continuous} \textbf{Timely Filing and Payment by Suppliers/Permissive Suppliers} \ . \ . \ . \ . \ . \ . \ . \ . \ . \ $
{ DII	ESEL FUELS TAX EXEMPTION }
6.	
{ DII	ESEL FUELS TAX REFUNDS }
7.	School Bus Drivers
8.	Diesel Fuels Used in Licensed Vehicles by Commercial Fishermen
9.	Undyed Diesel Fuels Used for Nontaxable Purposes
{ DII	ESEL FUELS TAX DISCOUNT }
10.	Timely Filing and Payment by Suppliers/Permissive Suppliers
{ SPI	ECIAL FUELS TAX REFUNDS }
11.	School Bus Owners
{ SPI	ECIAL FUELS TAX DISCOUNT }
12.	Timely Filing and Payment by Dealers
{ INS	SPECTION FEE EXEMPTIONS }
13.	Gasoline and Undyed Diesel Brought into Louisiana in Fuel Supply Tanks of Interstate Motor Fuel Users
14.	Undyed Diesel Fuel Used by Commercial Fishermen
15.	Diesel Fuels Used in or Distributed to Seagoing Vessels
16.	Exports of Gasoline or Diesel Fuels
{ FE	DERALLY IMPOSED EXEMPTIONS }
17.	Gasoline and Diesel Sales to the Federal Government and Its Agencies
18.	Interstate Gasoline and Diesel Shipments/Exports

{ Gasoline Tax Exemptions }

1. Casinghead Gasoline

Casinghead and absorption gasoline, when sold to be blended or compounded with other less volatile liquids in the manufacture of commercial gasoline or motor fuel, is exempt from gasoline tax. The purpose of this exemption is to encourage the blending of casinghead and absorption gasoline with other less volatile liquids in the production of gasoline or motor fuels.

Legal Citation

R.S. 47:713

Origin

Acts 1928 Ex. Sess., No. 6

Effective Date

January 4, 1929

Beneficiaries

None

Estimated Fiscal Effect

The Department is unable to estimate the fiscal effect; there are no reporting requirements for this data.

2. Aviation Gasoline

Aviation fuel used for propelling aircraft, including aircraft operated in interstate or foreign commerce under a certificate or permit issued by the Civil Aeronautics Board of the United States or any successor or federal governmental board or agency having similar authority, is exempt from the tax. The purpose of this provision is to exempt the sale of gasoline for aviation use from the gasoline tax.

Legal Citation

R.S. 47:716.1 superseded by R.S. 47:818.14(A)(3)

Origin

Acts 1980, No. 559, superseded by Acts 2005, No. 252; amended by Acts 2017, No.145

Effective Date

September 12, 1980

Beneficiaries

Owners/operators of aviation gasoline powered aircraft

Estimated Fiscal Effect		
FYE 6-24	FYE 6-25	
\$184,000	\$197,000	

{ Gasoline Tax Refunds }

3. School Bus Drivers

Contract drivers of all privately owned school buses transporting Louisiana students may qualify for a refund of three-fourths of the gasoline fuels tax. This refund does not apply to commercial buses that transport students only incidentally as a part of the operator's regular business. The purpose of this refund is to financially assist contract drivers of privately owned school buses.

Legal Citation

R.S. 47:715.1 superseded by R.S. 47:818.15(A)(1)

Origin

Acts 1984, No. 927, superseded by Acts 2005, No. 252

Effective Date

September 3, 1984

Beneficiaries

Contract drivers of privately owned school buses

Estimated Fiscal Effect

The report data available at the time of publication included a negligible amount for this refund.

4. Farmers, Fishermen, and Aircraft

Tax paid on gasoline fuel used for the following purposes may be refunded when the requirements of R.S. 47:1681 et seq. have been met:

- Operating or propelling aircraft;
- Operating or propelling any commercial fishing boat or any vehicle used by a licensed fisherman in the administration of business associated with commercial fishing;
- Operating any boat used to transport children to or from school; and
- Operating any farm tractor or any farm machinery, including any stationary motor, used in the actual tilling of the soil and production of crops.

The purpose of this refund is to provide financial assistance to those using gasoline for the stated purposes.

Legal Citation

R.S. 47:818.15(A)(2)

Origin

Acts 1950, No. 371 and Acts 2005, No. 252.

Effective Date

September 1, 1950

Beneficiaries

Farmers, fishermen, and operators of gasoline-powered aircraft

Estimated Fiscal Effect

The report data available at the time of publication included a negligible amount for this refund.

{ Gasoline Tax Discount }

5. Timely Filing and Payment by Suppliers/ Permissive Suppliers

Suppliers and permissive suppliers that file a timely return and remit a timely payment are allowed to deduct an administrative discount of one-half percent of the tax due on gasoline fuels. The deduction is only allowed if the supplier allows a deduction of one-third of one percent to a purchaser with a valid distributor or importer license. Prior to July 1, 2015, the discount for suppliers was one and one-half percent and the deduction for a valid distributor or importer was one percent.

Legal Citation

R.S. 47:818.22(A)

Origin

Acts 2005, No. 252, amended by Acts 2015, No. 147

Effective Date

July 1, 2006

Beneficiaries

Suppliers and permissive suppliers that comply with the discount requirements

Estimated Fiscal Effect		
FYE 6-24	FYE 6-25	
\$2,191,000	\$2,235,000	

{ Diesel Fuels Tax Exemption }

6. Dyed Diesel and Dyed Kerosene Gallons Removed for Non-Highway Purposes

Dyed diesel and dyed kerosene fuel is intended to be sold and used only for non-highway purposes and off-road vehicles. The fuel is not subject to the fuel tax but is subject to the inspection fee. The purpose of this exemption is to not impose excise taxes on certain diesel fuels and to identify fuel not used for highway purposes.

Legal Citation

R.S. 47:818.14(B)

Origin

Acts 2005, No. 252

Effective Date

July 1, 2006

Beneficiaries

End users who purchase dyed diesel and dyed kerosene fuels

Estimated Fiscal Effect		
FYE 6-24	FYE 6-25	
\$144,052,000	\$139,730,000	

{ Diesel Fuels Tax Refunds }

7. School Bus Drivers

Contract drivers of all privately-owned school buses transporting Louisiana students, whether such students are in private or public schools, are eligible for a refund of three-fourths of the diesel fuels tax. The purpose of this refund is to financially assist contract drivers of privately-owned school buses.

Legal Citation

R.S. 47:715.1 superseded by R.S. 47:818.15(A)(1)

Origin

Acts 1984, No. 927

Effective Date

September 3, 1984

Beneficiaries

Contract drivers of privately owned school buses

Estimated Fiscal Effect		
FYE 6-24	FYE 6-25	
\$115,000	\$113,000	

8. Diesel Fuels Used in Licensed Vehicles by Commercial Fishermen

Licensed commercial fishermen are eligible for a refund of the diesel fuels tax paid on the fuel used in operating licensed motor vehicles when performing commercial fishing-related business. The purpose of this refund is to allow undyed diesel fuels used by fishermen to be free of tax and to financially assist the commercial fishermen.

Legal Citation

R.S. 47:802.2 superseded by R.S. 47:818.15(A)(5)

Origin

Acts 1982, No. 820 and Acts 2005, No. 252

Effective Date

January 1, 1983

Beneficiaries

Licensed commercial fishermen

Estimated Fiscal Effect

\$0; at present, no claims are being filed for this refund.

{ Diesel Fuels Tax Refunds }

Undyed Diesel Fuels Used for Nontaxable Purposes

Tax paid for undyed diesel fuel used for nontaxable purposes when dyed diesel fuel is not available may be eligible for a refund. The purpose of this refund is to allow diesel fuel for certain uses to be free of tax and to provide financial assistance to the beneficiaries.

Legal Citation

R.S. 47:818.15 (A)(4)

Origin

Acts 1984, No. 927

Effective Date

September 3, 1984

Beneficiaries

End users who purchase tax-paid diesel fuel

Estimated Fiscal Effect		
FYE 6-24	FYE 6-25	
\$754,000	\$769,000	

Note: In FYE 6-23, undyed diesel fuels used by government entities for non-taxable purposes totaled \$182,150.

{ Diesel Fuels Tax Discount }

10. Timely Filing and Payment by Suppliers/ Permissive Suppliers

R.S. 47:818.22(A) allows suppliers and permissive suppliers that file a timely return and remit a timely payment to deduct an administrative discount of one-half percent of the tax due on diesel fuels. The deduction is only allowed if the supplier allows a deduction of one-third of one percent to a purchaser with a valid distributor or importer license. Prior to July 1, 2015, the discount for suppliers was one and one-half percent and the deduction for a valid distributor or importer was one percent.

Legal Citation

R.S. 47:818.22(A)

Origin

Acts 2005, No. 252, amended by Acts 2015, No. 147

Effective Date

July 1, 2006

Beneficiaries

Suppliers and permissive suppliers that comply with the discount requirements

Estimated Fiscal Effect		
FYE 6-24	FYE 6-25	
\$715,000	\$722,000	

{ Special Fuels Tax Refunds }

11. School Bus Owners

The owner of any school bus, including school-board owned buses, used to transport Louisiana students and propelled by an internal combustion engine or motor capable of using liquefied natural gas, liquefied petroleum gas, or compressed natural gas as fuel qualifies for a credit equal to 50% of the special fuel tax paid beginning January 1, 2016. This refund does not apply to commercial buses that transport students only incidentally as a part of the operator's regular business. The purpose of this refund is to financially assist owners of school buses that transport Louisiana students.

Legal Citation

R.S. 47:818.120 (A)

Origin

Acts 2015, No. 147

Effective Date

January 1, 2016

Beneficiaries

Owners of school buses that are capable of using liquefied natural gas, liquefied petroleum gas, or compressed natural gas

Estimated Fiscal Effect

\$0; at present, no claims are being filed for this refund.

{ Special Fuels Tax Discount }

12. Timely Filing and Payment by Dealers

R.S. 47:818.119(A) allows licensed dealers that file a timely return and remit a timely payment to deduct an administrative discount of one-third of one percent of the tax due on special fuels.

Legal Citation

R.S. 47:818.119(A)

Origin

Acts 2015, No. 147

Effective Date

January 1, 2016

Beneficiaries

Licensed dealers that comply with the discount requirements

Estimated Fiscal Effect

The report data available at the time of publication included a negligible amount for this discount.

{ Inspection Fee Exemptions }

13. Gasoline and Undyed Diesel Brought into Louisiana in Fuel Supply Tanks of Interstate Motor Fuel Users

The inspection fee does not apply to gasoline or undyed diesel fuels brought into Louisiana in the fuel supply tanks of interstate motor fuel users. The majority of these users are participants in the International Fuel Tax Agreement who file reports with their base jurisdiction to report miles traveled within this state and the related tax liability.

Legal Citation

R.S. 47:818.13(F), R.S. 3:4684

Origin

Acts 1976, No. 555

Effective Date

January 1, 1977

Beneficiaries

Interstate motor fuel users who travel into and through Louisiana

Estimated Fiscal Effect		
FYE 6-24	FYE 6-25	
\$53,000	\$53,000	

14. Undyed Diesel Fuel Used by Commercial Fishermen

The inspection fee does not apply to taxed undyed diesel fuel that is purchased and used in vehicles utilized by licensed commercial fishermen in the administration of the business associated with commercial fishing that is subject to a tax refund in accordance with R.S. 47:818.15(A)(5).

Legal Citation

R.S. 3:4684

Origin

Acts 2003, No. 139

Effective Date

September 1, 2003

Beneficiaries

Licensed commercial fishermen

Estimated Fiscal Effect

\$0; at present, no reports are being filed claiming this exemption.

{ Inspection Fee Exemptions }

15. Diesel Fuels Used in or Distributed to Seagoing Vessels

The inspection fee does not apply to fuels sold for use in or distributed to seagoing vessels as defined at R.S. 3:4602. These vessels must be in possession of an exemption certificate issued under the provisions of R.S. 47:305.1.

Legal Citation

R.S. 3:4684

Origin

Acts 2003, No. 139

Effective Date

September 1, 2003

Beneficiaries

Seagoing vessels

Estimated Fiscal Effect		
FYE 6-24	FYE 6-25	
\$600,000	\$585,000	

16. Exports of Gasoline or Diesel Fuels

The inspection fee does not apply to gasoline or diesel fuels that are exported from Louisiana.

Legal Citation

R.S. 3:4684

Origin

Acts 2003, No. 139

Effective Date

September 1, 2003

Beneficiaries

Those who export products in interstate commerce

Estimated Fiscal Effect		
FYE 6-24	FYE 6-25	
\$1,016,000	\$996,000	

{ Federally Imposed Exemptions }

17. Gasoline and Diesel Sales to the Federal Government and Its Agencies

Bulk gasoline and diesel sales of 6,000 gallons or more per transaction to the U.S. Government for its own use and gasoline sold to the U.S. armed forces for propelling ships of the Navy or Coast Guard or for aviation purposes is exempt from the gasoline taxes. The purpose of this provision is to provide an exemption for bulk sales and for fuel used for specific government purposes and not for resale at retail.

Legal Citation

R.S. 47:715 superseded by R.S. 47:818.14(A)(1) and (2)

Origin

Acts 1944, No. 131

Effective Date

July 6, 1944

Beneficiaries

The U.S. Government

Estimated Fiscal Effect		
FYE 6-24	FYE 6-25	
\$5,785,000	\$5,103,000	

18. Interstate Gasoline and Diesel Shipments/Exports

Gasoline or undyed diesel fuel exported to any other state is exempt from the tax only when the tax of the destination state is remitted to the supplier for that state. This exemption does not apply to any gasoline or undyed diesel fuel that is transported and delivered outside this state in the fuel supply tank of a highway vehicle.

In addition, gasoline or undyed diesel fuel exported to a foreign country is exempt from the tax if the bill of lading indicates the foreign destination.

The purpose of these exemptions is to comply with taxation prohibitions of the U.S. Constitution.

Legal Citations

R.S. 47:717 superseded by R.S. 47:818.14(C) and (D) and the U.S. Constitution

Origin

Acts 1928 Ex. Sess., No. 6

Effective Date

January 4, 1929

Beneficiaries

Dealers who export products in interstate commerce

Estimated Fiscal Effect		
FYE 6-24	FYE 6-25	
\$121,628,000	\$118,400,000	

Public Utilities and Carriers Taxes Exemptions

Public Utilities and Carriers Taxes Inspection and Supervision Fee

{ Introduction }

The Inspection and Supervision Fee was first imposed by Act 108 passed during the Extraordinary Session of 1921. This act established that each common carrier and public utility doing business in Louisiana and subject to the control and jurisdiction of the Public Service Commission would pay an annual fee for the inspection, control, and supervision of the business, service, and rates of such common carrier and public utility. The fee was set on a graduated scale, with a minimum annual fee established of \$10 not to exceed a maximum of \$500, to be due at the end of December. Changes to the fee and rate schedules occurred in 1928, 1935, 1962, 1970, and again in 1972 when a minimum annual fee of \$35 was established and the maximum amount eliminated.

The year 1985 brought forth two pieces of legislation. Act 182 changed the due date from December 31 to April 1; while Act 561 implemented a supplemental fee of 20 percent of the inspection and supervision fee payment on each gas, electric, and telephone public utility. Act 700 of 1986 changed the reporting period from annually to quarterly, adjusted the rates, and established the minimum amount to be paid at not less than \$12.50 quarterly, \$50 annually. The rates were adjusted again in 2007 by Act 234, which also repealed the supplemental fee and increased the minimum fee to \$20 per quarter, \$80 annually.

As a result of Section 601 of the Federal Aviation Administration Act of 1994, Act 301 of 1995 was enacted removing certain motor carriers from the jurisdiction of the Louisiana Public Service Commission thus eliminating these carriers from the imposition of the Inspection and Supervision Fee.

Legal Citations

R.S. 45:1177 through 45:1179

Tax Base

Gross receipts from Louisiana intrastate business from each common and contract carrier and public utility.

Tax Rate

- \$5.01 per \$1,000 for the first \$100,000 or less of such gross receipts;
- \$4.23 per \$1,000 of such gross receipts in excess of \$100,000 and not more than \$250,000;
- \$3.45 per \$1,000 of such gross receipts in excess of \$250,000 and not more than \$500,000;
- \$2.68 per \$1,000 of such gross receipts in excess of \$500,000 and not more than \$750,000;
- \$2.29 per \$1,000 of such gross receipts in excess of \$750,000 and not more than \$1,000,000;
- \$1.90 per \$1,000 of such gross receipts in excess of \$1,000,000 and not more than \$2,000,000;
- \$1.51 per \$1,000 of such gross receipts in excess of \$2,000,000 and not more than \$5,000,000;
- \$1.13 per \$1,000 of such gross receipts in excess of \$5,000,000 and not more than \$10,000,000;
- \$.97 per \$1,000 of such gross receipts in excess of \$10,000,000 and not more than \$25,000,000
- \$.82 per \$1,000 of such gross receipts in excess of \$25,000,000 and not more than \$100,000,000;
- \$.71 per \$1,000 of such gross receipts in excess of \$100,000,000.

In no case shall the fee be less than \$80 annually.

Types of Tax Exemptions

For the purpose of the fee, the tax exemptions are in the form of exclusions. Exclusions are items specifically not included in the tax base.

Significant Changes

There were no changes to the inspection and supervision fee laws during the past year.

Public Utilities and Carriers Taxes Transportation and Communication Utilities Tax

{ Introduction }

A tax on transportation and communication utilities was first imposed by Act 13 of the 1934 Regular Legislative Session. The tax was levied on every person owning and/or operating any public utility in this state. Public utility has been defined to include railroads and railways, sleeping cars, motor bus lines, motor freight lines, express companies, boat or packet lines, and pipe lines. The basic law has remained relatively unchanged over the years with the majority of changes occurring to the definitions of the various utilities and what constitutes gross receipts for the respective utilities.

Acts 1990, No. 388 repealed the transportation and communication tax as it applied to telephone companies and at the same time the telephone companies' services became subject to sales and use tax.

Legal Citations

R.S. 47:1001 through 47:1010

Tax Base

Gross receipts, as defined, from the utility's intrastate business.

Tax Rate

Two percent of gross receipts as defined.

Types of Tax Exemptions

The only tax exemption provided for is an exclusion. An exclusion is an item specifically not included in the tax base.

Significant Changes

There were no changes to the transportation and communication utilities tax laws during the past year.

Public Utilities and Carriers Taxes

{ EXC	CLUSIONS-INSPECTION AND SUPERVISION FEE }
	Ten-Mile Zone
	Power Cost
EX0	CLUSION-TRANSPORTATION AND COMMUNICATION UTILITIES TAX }
-	Seven-Mile Zone

Public Utilities and Carriers Taxes Inspection and Supervision Fee

{ Exclusions-Inspection and Supervision Fee }

1. Ten-Mile Zone

Common carriers operating sightseeing passenger vehicles within the limits of an incorporated municipality may exclude the gross receipts derived within the limits of the municipality and up to a ten-mile zone therefrom. The common carrier must operate the vehicles under a municipal certificate of public convenience and necessity. The purpose of this exclusion is to shelter the ten-mile zone from taxation.

Legal Citation

R.S. 45:1177(A)(5)

Origin

Acts 1980, No. 626

Effective Date

September 12, 1980

Beneficiaries

Carriers conducting business operations as provided

Estimated Fiscal Effect

The Department is unable to estimate the fiscal effect, there are no reporting requirements for this data.

2. Power Cost

A deduction from gross receipts is allowed for the cost paid for the purchase of wholesale power for resale by electric cooperatives organized pursuant to R.S. 12:401 et seq. The purpose of this exclusion is to eliminate the double taxation of power; first when it is purchased for resale and second when it is sold.

Legal Citation

R.S. 45:1177(A)(6)

Origin

Acts 1990, No. 39

Effective Date

September 7, 1990

Beneficiaries

Electric cooperatives and their customers

Estimated Fiscal Effect

The Department is unable to estimate the fiscal effect, there are no reporting requirements for this data.

Public Utilities and Carriers Taxes Transportation and Communication Utilities Tax

{ Exclusion-Transportation and Communication Utilities Tax }

3. Seven-Mile Zone

Gross receipts from the transportation of passengers, freight, or property that originates and is delivered to points within the corporate limits of the same city or town or within a seven-mile zone adjacent to the city or town and within Jefferson or Orleans parishes and a seven-mile adjacent zone, are not subject to the excise tax. The purpose of this exclusion is to shelter the seven-mile zone from taxation.

Legal Citation

R.S. 47:1001, R.S. 47:1003(5)(c)(i)

Origin

Acts 1965, No. 34, amended by Acts 1991, No. 291; Acts 2011, 1st Ex. Sess., No. 42

Effective Date

June 28, 1965

Beneficiaries

Public utilities that transport within the specified area

Estimated Fiscal Effect		
FYE 6-24 FYE 6-25		
\$9,417,000	\$9,417,000	

Sales Tax Exemptions

{ Introduction }

Louisiana sales tax was first imposed in 1936. The original sales tax was enacted as a two percent luxury sales tax. It was replaced by a one percent general sales tax that was in effect between 1938 and 1940. In 1942, a one percent war emergency tax was enacted and set to run for a two-year period. The first permanent sales tax was enacted in 1944 at a rate of one percent (R.S. 47:302); increased to two percent in 1948 (R.S. 47:302); increased to three percent in 1970 (R.S. 47:321); increased to four percent in 1984 (R.S. 47:331); and increased to a five percent rate in April 2016 (R.S. 47:321.1). During the 2018 Third Extraordinary Session the tax levied in R.S. 47:321.1 was reduced to forty-five hundredths of one percent (.45%), reducing the overall sales tax rate to four and forty-five hundredths percent (4.45%).

The general sales tax rate was four percent until June 30, 1988. In 1988, the legislature created the Louisiana Recovery District and authorized the District to issue bonds to be secured through the imposition of a sales tax. The one percent general sales tax imposed under R.S. 47:321 was repealed and was replaced by the one percent Recovery District tax. Due to bonding requirements, the taxes levied by the Recovery District are not affected by tax law changes subsequent to 1988. This combination of a three percent general sales tax, along with a one percent Recovery District tax remained in effect from July 1, 1988 to September 30, 1990.

In 1990, the legislature created the Louisiana Tourism Promotion District and granted it the authority to levy a tax. On October 1, 1990, the Tourism Promotion District levied a .03 percent sales tax and on the same date the general sales tax rate imposed under R.S. 47:331 was reduced to .97 percent totalling the same overall tax rate of one percent. The tax base is the same for the Tourism Promotion District and general sales tax. On September 30, 1996, the bonds of the Recovery District were retired and the Recovery District ceased to exist. The levy of the Recovery District was replaced with a one percent general sales tax levy under R.S. 47:321.

During the 2018 Third Extraordinary Session the tax levied in R.S. 47:321.1 was reduced to forty-five hundredths of one percent (.45%), reducing the overall sales tax rate to four and forty-five hundredths percent (4.45%). For the purposes of this report, the term "general sales tax" is used to reference the four and forty-five hundredths percent tax imposed by both the state and the Tourism Promotion District.

Exclusions and exemptions from the sales tax have existed since the first tax levy and new exclusions and exemptions have been enacted over the years. The exemptions were effective against the total sales tax base until 1986. During the 1986 Regular Legislative Session, House Concurrent Resolution 55 was enacted, which suspended the sales tax exemptions imposed under R.S. 47:331 for the period of July 1, 1986 through June 30, 1987. As a result of the suspension, traditionally exempt items were subject to a one percent sales tax. The legislature continued the one percent suspension until July 31, 1989. Effective August 1, 1989, the suspension rate was changed to three percent through December 31, 1989; two percent from January 1, 1990 through July 9, 1990; and three percent from July 10, 1990 through June 30, 1997. From July 1, 1993 to September 30, 1996, exemptions from the one percent sales tax levied by the Louisiana Recovery District were also suspended, resulting in a four percent suspension rate.

In order to extend tax relief, the Louisiana Legislature began enacting exclusions from the tax under the definitions in R.S. 47:301, rather than the exemptions under R.S. 47:305. Some of the new exclusions replaced existing exemptions that were taxable under the suspension of exemptions. This action resulted in two statutes affecting the same subject. In 1998, duplicative exemptions were repealed leaving only the exclusion as the statutory authority.

From July 1, 1997 to June 30, 2000, the suspension rate was three percent. From July 1, 2000 to June 30, 2009, the suspension rate was four percent, except for sales of nonresidential electricity, water utility service, natural gas, and steam, which was subject to a suspended tax rate of 3.8 percent through December 31, 2005. For the period January 1, 2006, to June 30, 2008, sales for nonresidential purposes of natural gas for energy and electric power were subject to a suspended rate of 3.3 percent. Sales of steam and water for nonresidential use were taxed at the suspended rate of 3.8 percent. From July 1, 2008 to June 30, 2009, sales for nonresidential purposes of natural gas for energy and electric power were subject to a suspended rate of 2.3 percent. For the period July 1, 2008 through June 30, 2009, sales of steam and water for nonresidential use were taxed at the suspended rate of 2.8 percent.

In the 2009 Legislative Session, no legislation was proposed to continue the suspension of the sales tax exemptions. As a result, the exemptions found under R.S. 47:305 were now exempt from three of the four percent general sales tax. These unprotected exemptions remain subject to the permanent suspension of the one percent tax imposed under R.S. 47:321. Effective January 1, 2009, advance sales tax was repealed. As a result, all sales for resale became excluded from sales tax. Now, only the final sale to the consumer is subject to the state sales tax.

Beginning April 1, 2016, Acts 25 and 26 of the First Extraordinary Session temporarily suspended most sales tax exemptions

{ Introduction }

and exclusions. The partial suspension of these exemptions and exclusions continued until June 30, 2018. Beginning July 1, 2018, Act 1 of the Third Extraordinary Session provided identical, exclusive lists of sales tax exclusions and exemptions for all state tax impositions, with the exception of R.S. 47:302. The list in R.S. 47:302 does not include an exclusion of the sale or use of steam, water, electric power or energy, natural gas, or other energy sources for non-residential use ("business utilities"). As a result, R.S. 47:302 levies a two percent state sales tax on the purchase of business utilities. The exclusive lists associated with all impositions will sunset on June 30, 2025.

The sales tax currently collected by the Department of Revenue is as follows:

Legal Citations

R.S. 47:301 - 47:333

R.S. 4:168

R.S. 4:227

R.S. 12:425

R.S. 22:2065

R.S. 33:4169

R.S. 38:2212.4

R.S. 39:467

R.S. 39:468

R.S. 40:582.1 - 40:582.7

R.S. 47:1515.1

R.S. 47:6001

R.S. 51:1286

R.S. 51:1301

Art. VII Sec. 27 of Louisiana Constitution Art. VII Sec. 2.2 of Louisiana Constitution

Tax Base

The tax base consists of retail sales of tangible personal property, rental or lease of movable property, and sales of selected services. The tax base also includes use tax due on the cost of tangible personal property imported into this state or purchased within this state without the proper payment of sales tax.

Tax Rate

As of July 1, 2019, the tax rate is composed of the following:

Туре	Rate	Source
General Sales Tax	2.00 %	R.S. 47:302
	1.00 %	R.S. 47:321
	0.45 %	R.S. 47:321.1
	.97 %	R.S. 47:331
Tourism Prom. Dist.	.03 %	R.S. 51:1286
Total	4.45 %	

Types of Tax Exemptions

Louisiana sales tax exemptions are in the form of exclusions, exemptions, alternate reporting methods, credits, rebates, and refunds. Exclusions are items that have been excluded from the tax base by definition. Exemptions are items that were included in the tax base, but have been specifically exempted. Alternate reporting methods allow taxpayers to report and remit taxes in a manner different from the normally required procedure. Statutorily prescribed methods of taxation are items that have statutory methods to calculate the tax. Credits are situations when the taxpayer can deduct the credit amount from the tax due and pay only the net tax due. Rebates are incentives in the form of money issued to a taxpayer to induce or after having induced

{ Introduction }

specific behavior without having to be claimed on a tax return. Refunds are the result of taxes paid initially, but for which the taxpayer may be reimbursed. All tax exemptions that are the result of Louisiana tax statutes are included in this report.

There are several statutory tax exemptions that are also prohibited from taxation by the state constitution, federal laws, or existing reciprocal agreements. Because of these additional prohibitions, repeal of the exemption alone would not yield the fiscal effect indicated. For this reason, these exemptions have been separately grouped at the end of the section.

Fiscal Effect

The fiscal effect shown in this budget reflects all current statutory language and is not broken down by the various levies.

Legislation to continue the suspension of most of the state sales tax exemptions through June 30, 2009, was enacted during the 2004 First Extraordinary Session by Act 4. The full suspension expired on July 1, 2009, and as a result, the exemptions found under R.S. 47:305 continued to be exempt from three of the four percent general sales tax until March 31, 2016.

Act 25 of the 2016 First Extraordinary Legislative Session imposed the four percent state sales tax impositions on sales, purchases, use, leases or rental exemptions and exclusions not listed in the act for the period April 1, 2016 through June 30, 2016. From July 1, 2016 through June 30, 2018, Act 25 impacted sales tax exclusions and exemptions through the imposition of a two percent state sales tax under R.S. 47:302. However, the manufacturing machinery and equipment exclusions (R.S. 47:301(3)(i) et. al.) and the business utilities exemptions (R.S. 47:305(D)(1) et. al.) were treated differently by Act 25.

In addition, Act 26 of the 2016 First Extraordinary Legislative Session imposed an additional state sales tax in the amount of one percent (1%). This new state sales tax was in addition to the sales taxes already levied pursuant to Louisiana R.S. 47:302, 321 and 331. Act 1 of the 2018 Third Extraordinary Session decreased the amount of the sales tax imposed by R.S. 47:321.1 from one percent to forty-five hundredths of one percent (.45%) until June 30, 2025.

Significant Changes 2023 Regular Legislative Session

Act 15 eliminates the 200 or more separate transactions criteria from the "Dealer" provisions in R.S. 47:301(4)(m), and "marketplace facilitator" provisions in R.S. 47:304.1(C)(2). The Act further restricts the \$100,000 threshold to only remote retail sales as defined in R.S. 47:301, instead of "all retail sales" for the marketplace facilitator provisions. The Act limits the time frame for notification of an approval or denial of a marketplace facilitator application to not later than thirty business days after receiving a completed application. Effective August 1, 2023.

Act 288 reinstates the state sales and use tax exemption for the Annual Louisiana Second Amendment Weekend Holiday. The holiday takes place on the first consecutive Friday through Sunday each September. The exemption no longer applies to off-road vehicles, ATV's, vessels, airboats, animal feed, and float tubes. The exemption will continue to apply to firearms, ammunition, and hunting supplies, including pirogues. Effective July 1, 2023.

Act 297 exempts items furnished free of charge as samples in business-to-business exchanges at or in conjunction with conventions, trade shows, conferences and similar events from state excise and sales tax from August 1, 2023 through August 1, 2033. Business-to-business exchange means a distribution by a business in a limited quantity with nominal value to another business as part of a genuine effort to sell or market the product being sampled. Nominal value means a value which is so small or slight that it is not considered real or substantial in comparison with what might reasonably be expected. Effective August 1, 2023 through August 1, 2033.

Act 391 creates the Correctional Facility Capital Outlay Fund. The fund is a special fund in the state treasury that will receive the state sales tax proceeds remitted by the Department of Corrections from the sale of arts and crafts items produced by inmates at correctional facilities owned and administered by the state. Monies in the fund shall be appropriated for capital outlay and major repairs at each correctional facility in proportion to the state sales tax proceeds remitted by each facility. Effective June 14, 2023.

Act 396 adds digital art to the works of art that qualify for the sales and use tax exemption for original, one-of-a-kind works of art purchased from established locations within a cultural product district. Defines digital art to mean created content including, but not limited to, a picture, video, or song to which ownership can be proven through use of block chain or another similar mechanism. Effective July 1, 2023. However, the exemption being expanded (R.S. 47:305.57) is currently suspended until July 1, 2026.

Act 425 establishes a state and local sales and use tax exemption for the impositions under R.S. 47:321 (1%), 47:321.1 (.45%), 47:331 (.97%) and R.S. 51:1286 (.03%) for commercial farmers for purchases of agricultural fencing materials from August 1,

{ Introduction }

2023 through June 30, 2029. Purchases of agricultural fencing by commercial farmers will still be subject to the 2% imposition under R.S. 47:302 for the period August 1, 2023 through June 30, 2029. Agricultural fencing materials means gates, hog wire fencing, barbed wire fencing, lumber or steel used as posts or rails, nails, screws, hinges, and concrete consisting of premixed dry mortar used for the purpose of fencing agricultural livestock. The term also means electric fence wire, insulated posts, power sources, grounding systems, warning signs, and other components of electric agricultural fencing. Effective August 1, 2023. Also repeals the state sales tax rebate set forth in R.S. 47:305.77 for purchases by commercial farmers of agricultural fencing materials used to replace or repair enclosures in federally declared disaster areas that were damaged or destroyed by hurricanes in 2020 or 2021. This repeal is effective August 1, 2024.

Act 427 changes the commercial farmer definition by removing the reporting requirements of Schedule F, farm income and expenses, to the Department and removes the requirement of having a particular NAICS code. The definition retains that there must be commercial production of food, agricultural commodities, or agricultural products for sale; or a joint venture contractual relationship between a lessor landowner and the one who leases land for agricultural use. The Act also requires that the farmer be engaged in the activity for profit. Effective August 1, 2023.

Act 429 adds admissions to any museum that opens to the public on or after January 1, 2026 and has a primary purpose of showcasing of Louisiana music as a taxable service.

{ EX	CLUSIONS }
1.	Purchases by Pari-Mutuel Horse Racetracks
2.	Purchases by Off-Track Wagering Facilities
3.	Purchases by Louisiana Insurance Guaranty Association
4.	Purchases, Services and Rentals by a Private Company Working for Local Authority on Construction or Operation of Sewerage or Wastewater Treatment Facilities
5.	Isolated or Occasional Sales of Tangible Personal Property
6.	Installation Charges on Tangible Personal Property
7.	Separately Stated Labor Charges on Property Repaired Out-Of-State
8.	Installation of Board Roads to Oilfield Operators
9.	$\label{lem:manufacturer} \begin{tabular}{ll} \textbf{Manufacturer Rebates on New Motor Vehicles} & . & . & . & . & . & . & . & . & . & $
10.	Manufacturer Rebates Paid Directly to a Dealer
11.	Purchases of Manufacturing Machinery and Equipment. 322 R.S. 47:301(3)(i), (13)(k) and (28)(a)
12.	Purchases of Certain Machinery and Equipment Used to Produce a News Publication
13.	Purchases of Electric Power and Natural Gas by Paper or Wood Products Manufacturing Facilities
14.	Purchases of Consumables by Paper and Wood Manufacturers and Loggers
15.	Room Rentals at Camp and Retreat Facilities
16.	Room Rentals at Certain Homeless Shelters
17.	Rentals or Leases of Certain Oilfield Property to be Re-Leased or Re-Rented
18.	$\label{eq:construction} \textbf{Certain Transactions Involving the Construction or Overhaul of U.S. Navy Vessels} \qquad . \qquad $
19.	Rental or Purchase of Airplanes or Airplane Equipment and Parts by Louisiana Domiciled Commuter Airlines 326 R.S. $47:301(7)(d)$, R.S. $47:301(10)(k)$
20.	Purchases, Leases, and Sales of Services by Free Hospitals
21.	$\label{lem:continuous} \textbf{Certain Educational Materials and Equipment Used for Classroom Instruction.} \qquad . \qquad$
22.	Sales and Rentals to Boys State of Louisiana, Inc. and Girls State of Louisiana, Inc
23.	Vehicle Rentals for Re-Rent to Warranty Customers
24.	Property Used in the Manufacture, Production, or Extraction of Unblended Diesel
25.	Leases or Rentals of Pallets Used in Packaging Products Produced by a Manufacturer
26.	Leases or Rentals by Short-Term Equipment Rental Dealers for Re-Lease or Re-Rental
27.	Purchases by Regionally Accredited Independent Educational Institutions
28.	Purchases by State and Local Governments

29.	Purchases of Certain Bibles, Songbooks, or Literature by Certain Religious Institutions for Instructional Classes 331 R.S. 47:301(8)(d)
30.	Purchases by the Society of the Little Sisters of the Poor
31.	Purchases by Nonprofit Entities That Sell Donated Goods
32.	Purchases of Automobiles for Lease or Rental
33.	Sales of Marijuana for Therapeutic Use
34.	Purchases of Tangible Personal Property for Lease or Rental
35.	Natural Gas Used in the Production of Iron
36.	Electricity for Chlor-Alkali Manufacturing Process
37.	Sales of Human-Tissue Transplants.
38.	Sales of Raw Agricultural Commodities
39.	Sales to the United States Government and Its Agencies
40.	Sales of Food Items by Youth Organizations
41.	Purchases of New or Used School Buses
42.	$\label{topological property Sold or Donated to Food Banks} \ . \ . \ . \ . \ . \ . \ . \ . \ . \ $
43.	Pollution Control Devices and Systems
44.	Certain Aircraft Assembled in Louisiana
45.	Pelletized Paper Waste Used in a Permitted Boiler
46.	Purchases of Equipment by Bona Fide Volunteer and Public Fire Departments
47.	Sales of Telephone Directories by Advertising Companies
48.	Sales of Cellular Telephones and Electronic Accessories
49.	Purchases of Butane, Propane, and Liquefied Petroleum Gas by Residential Consumers
50.	Donation of Toys
51.	Natural Gas Held, Used, or Consumed in Providing Natural Gas Storage Services or Operating Natural Gas Storage Facilities
52.	Purchases by a Private Postsecondary Academic Degree-Granting Institution
53.	Purchases of Food Items for School Lunch or Breakfast Programs by Nonpublic Elementary or Secondary Schools 343 R.S. 47:301(10)(dd)
54.	Purchases of Storm Shutter Devices
55.	R.S. 47:301(10)(ee), R.S. 47:301(18)(o) Sales of Tangible Personal Property by the Louisiana Military Department
56.	Sales of Anthropogenic Carbon Dioxide Used in Qualified Tertiary Recovery Projects

57.	Qualifying Events Providing Louisiana Heritage, Culture, Crafts, Art, Food, and Music Sponsored by a Domestic
	Nonprofit Organization
58.	Articles Traded in on Tangible Personal Property
59.	First \$50,000 of New Farm Equipment Used in Poultry Production
60.	Specialty Mardi Gras Items Purchased or Sold by Certain Organizations
61.	Admissions Charges to Athletic or Entertainment Events of Colleges and Universities
62.	Admissions Charges to Athletic or Entertainment Events of Elementary and Secondary Schools
63.	Membership Fees or Dues of Nonprofit or Civic Organizations
64.	Admissions to Museums
65.	Admissions to Places of Amusement at Camp and Retreat Facilities
66.	Repair Services Performed in Louisiana When the Repaired Property is Exported
67.	Repairs, Renovations, or Conversions of Drilling Rigs
68.	Surface Preparation, Coating, and Painting of Certain Aircraft
69.	Sales of Platinum, Gold, and Silver Bullion and Numismatic Coins at Certain Trade Shows
70.	Certain Geophysical Survey Information and Data Analyses
71.	Vehicle Repairs Subsequent to Warranty Lapse
72.	Work Products of Certain Professionals
73.	Pharmaceuticals Administered to Livestock for Agricultural Purposes
74.	Used Manufactured Homes and 54 Percent of Cost of New Manufactured Homes
75.	Purchases of Certain Custom Computer Software
76.	$\label{eq:materials} \begin{tabular}{ll} \textbf{Materials Used Directly in the Collection of Blood} & . & . & . & . & . & . & . & . & . & $
77.	Apheresis Kits and Leuko Reduction Filters
78.	Other Constructions Permanently Attached to the Ground
79.	Purchases by Motor Vehicle Manufacturers
80.	Purchases by Glass Manufacturers
81.	Purchases of Machinery and Equipment by Owners of Certain Radio Stations
82.	Purchases of Machinery and Equipment by Certain Utilities
83.	Sales of Newspapers
84.	Donations to Certain Schools.

85.	Use Tax on Residue or Byproducts Consumed by the Producer
86.	Miscellaneous Telecommunications Services
87.	$\label{thm:communications} \textbf{Telecommunications Services Through Coin-Operated Telephones} \ . \ . \ . \ . \ . \ . \ . \ . \ . \ $
88.	Interstate Telecommunications Services Purchased by Defined Call Centers
89.	Advertising Services
{ EXI	EMPTIONS }
90.	Purchases by Nonprofit Electric Cooperatives
91.	Purchases by a Public Trust.
92.	Sales by State-Owned Domed Stadiums and Baseball Facilities
93.	Sales by Certain Publicly-Owned Facilities
94.	Boats, Vessels, and Other Water Craft as Demonstrators
95.	Purchases of Off-Road Vehicles by Certain Buyers Domiciled in Another State
96.	Sales of Farm Products Direct from the Farm
97.	Livestock Sold at Market and Racehorses Claimed at Races in Louisiana
98.	Feed and Feed Additives for Animals Held for Business Purposes
99.	$\label{eq:materials} \textbf{Materials Used in the Production or Harvesting of Crawfish} \ . \ . \ . \ . \ . \ . \ . \ . \ . \ $
100.	Bait and Feed Used in the Production or Harvesting of Crawfish
101.	$\label{thm:materials} \textbf{Materials Used in the Production or Harvesting of Catfish.} \ \dots \ $
102.	Farm Products Produced and Used by the Farmer
103.	Sales of Gasoline (not subject to motor fuels tax)
104.	Sales of Steam - Nonresidential
105.	
106.	Sales of Water - Nonresidential
107.	Sales of Electric Power or Energy - Nonresidential
108.	$eq:Sale and Purchase of Electricity for Use in Production Activity of Stripper Wells \ . \ . \ . \ . \ . \ . \ . \ . \ . \ $
109.	Sales of Fertilizers and Containers to Farmers
110.	Sales of Natural Gas - Nonresidential
111.	Energy Sources Used as Boiler Fuel, Except Refinery Gas
112.	$ \begin{tabular}{lll} \textbf{Trucks, Automobiles, and New Aircraft Removed from Inventory for Use as Demonstrators.} & . & . & . & . & . & . & . & . & . &$

113.	Orthotic and Prosthetic Devices	•	•	•	•	• :	373
114.	Ostomy, Colostomy, Ileostomy, and Other Appliance Devices	•			•	. :	374
115.	Patient Aids for Home Use When Prescribed by a Physician	•		•	•	. :	374
116.	Medical Devices Used by Patients Under the Supervision of a Physician	•			•	. :	375
117.	Restorative Materials Used by Dentists	•	•	•	•	. :	375
118.	Adaptive Driving Equipment and Motor Vehicle Modification						
119.	Sales of Food by Certain Institutions						
120.	Sales of Bakery Products for Home Consumption						
121.	Fees Paid by Radio and Television Broadcasters for the Rights to Broadcast Film, Video, and Tapes R.S. $47:305(F)$						
122.	Kidney Dialysis Machines, Parts, and Supplies for Home Use When Prescribed by a Physician R.S. $47:305(G)$						378
123.	Sales of 50-Ton Vessels and New Component Parts and Sales of Certain Materials and Services to Vessels C	_			_		
	Interstate Commerce						378
124.	Sales of Insulin						379
125.	Sales of Seeds for Planting Crops						
126.	Sales of Utilities to Commercial Farmers for On-Farm Storage						
127.	Sales of Admission Tickets by Little Theater Organizations						
128.	Tickets to Musical Performances by Nonprofit Musical Organizations						381
129.	Sales of Pesticides for Agricultural Purposes						381
130.	Rentals of Motion Picture Film to Commercial Theaters					• 3	382
131.	Property Purchased for Exclusive Use Outside the State						382
	Additional Tax Levy on Contracts Entered Into Prior to and Within 90 Days of Tax Levy R.S. $47:305.11$	•	•	•	•	• 3	383
133.	Admissions to Entertainment by Domestic Nonprofit Charitable, Educational, and Religious						
	Organizations						
134.	Sales of Tangible Personal Property at or Admissions to Events Sponsored by Certain Nonprofit Groups . R.S. $47:305.14(A)(1)(a)$						
135.	Sales of Newspapers by Religious Organizations						
136.	Sales by Thrift Shops on Military Installations						
137.	Sales to Nonprofit Literacy Organizations						
138.	Sales or Purchases by Blind Persons Operating Small Businesses						
139.	Purchases by Certain Organizations that Promote Training for the Blind						
140.	Cable Television Installation and Repair Services	•	•	•	•	• 3	387

141.	Receipts from Coin-Operated Washing and Drying Machines in Commercial Laundromats
142.	Outside Gate Admissions and Parking Fees at Fairs, Festivals, and Expositions by Nonprofit Organizations 388 R.S. $47:305.18$
143.	Lease or Rental of Certain Vessels in Mineral Production
144.	Purchases of Supplies, Fuels, and Repair Services for Boats Used by Commercial Fishermen
145.	Certain Seafood-Processing Facilities
146.	Certain Purchases by Student Farmers
147.	First \$50,000 of the Sales Price of Certain Farm Equipment and Attachments
148.	New Vehicles Furnished by a Dealer for Driver-Education Programs
149.	Sales of Gasohol (not subject to motor fuels tax)
150.	Construction Materials and Operating Supplies for Certain Nonprofit Retirement Centers
151.	Purchases or Leases of Motor Vehicles for Re-Lease or Re-Rent by Qualified Lessors
152.	Sales of Certain Fuels Used for Farm Purposes
153.	Sales or Purchases by Certain Sheltered Workshops or Supported Employment Providers
154.	Purchases of Certain Fuels for Private Residential Consumption
155.	Specialty Mardi Gras Items Purchased or Sold by Certain Organizations
156.	Purchases and Sales by Ducks Unlimited and Bass Life
157.	Tickets to Dance, Drama, or Performing Arts Presentations by Certain Nonprofit Organizations
158.	Purchases by and Sales by Certain Nonprofit Organizations Dedicated to the Conservation of Fish and Migratory
	Waterfowl
159.	Raw Materials Used in the Printing Process
160.	Piggy-Back Trailers or Containers and Rolling Stock
161.	Pharmaceutical Samples Distributed in Louisiana
162.	Catalogs Distributed in Louisiana
163.	Certain Trucks and Trailers Used 80 Percent in Interstate Commerce
164.	Certain Contract Carrier Buses Used 80 Percent in Interstate Commerce
165.	Rail Rolling Stock Sold or Leased in Louisiana
166.	Rail Rolling Stock Repaired or Fabricated in Louisiana
167.	Sales of Railroad Ties to Railroads for Use in Other States
168.	Utilities Used by Steelworks and Blast Furnaces

169.	Sickle Cell Disease Organizations
170.	Annual Louisiana Sales Tax Holiday
171.	Sales of Original One-of-a-Kind Works of Art Sold in Certain Locations
172.	Hurricane Preparedness Louisiana Sales Tax Holiday
173.	Sales of Construction Materials to Habitat for Humanity, Fuller Center for Housing and Make it Right Foundation . 403 R.S. $47:305.59$ (A)
174.	Sales of Construction Materials to Animal Shelters for the Construction of New Animal Shelters in Louisiana 404 R.S. $47:305.59(B)$
175.	Purchase of Certain Water Conservation Equipment for Use in the Sparta Groundwater Conservation District 404 R.S. 47:305.61
176.	Second Amendment Sales Tax Holiday
177.	Sales of Polyroll Tubing
178.	Purchase, Lease, or Repair of Certain Capital Equipment and Computer Software by Qualifying Radiation Therapy
	Treatment Centers
179.	Purchases of Construction Materials by HandsOn New Orleans and Rebuilding Together New Orleans Covenant Partners
	406
	R.S. 47:305.65
180.	Parish Councils on Aging
181.	Purchases of Breastfeeding Items
182.	Purchases by the Fore! Kids Foundation
183.	Sales of Construction Materials to the Make it Right Foundation
184.	Sales of Construction Materials to the St. Bernard Project, Inc
185.	Hurricane Laura, Hurricane Delta, and COVID-19 Pandemic Sales Tax Holiday
186.	Purchases of Feminine Hygiene Products, Diapers, or Both for Individual Personal Use
187.	R.S. 47:6001
188.	$ \begin{array}{cccccccccccccccccccccccccccccccccccc$
189.	Business to Business Samples at Conventions, Trade Shows, Conferences, and Similar Events
190.	Sales of Agricultural Fencing Materials to Commercial Farmers
$\{AL\}$	ΓERNATE-REPORTING METHODS }
191.	Certain Interchangeable Components; Optional Method to Determine
192.	Helicopters Leased for Use in the Extraction, Production, or Exploration for Oil, Gas, or Other Minerals 413 R.S. 47:302.1
193.	Cash-Basis Sales Tax Reporting and Remitting for Health and Fitness Club Membership Contracts
194.	Cash-Basis Reporting Procedure for Rental and Lease Transactions
195.	Collection from Interstate and Foreign Transportation Dealers

TUTORILY PRESCRIBED METHODS OF TAXATION }				
R.S. 32:707(A)				
"Sales or Cost Price" of Refinery Gas	415			
TUTORILY PRESCRIBED METHODS OF TAXATION }				
News Publications Distributed at No Cost to Readers	416			
Leases or Rentals of Railroad Rolling Stock and Leases or Rentals by Railway Companies and Railroad Corporations. R.S. $47:301(4)(k)$	416			
Sales Through Coin-Operated Vending Machines	417			
{CREDITS}				
Vendor's Compensation	417			
FUNDS }				
Sales Tax Remitted on Bad Debts from Credit Sales				
State Sales Tax Paid on Property Destroyed in a Natural Disaster	418			
Materials Used in the Construction, Restoration, or Renovation of Housing in Designated Areas	419			
Sales, Leases, or Rentals of Durable Medical Equipment Paid by or Under Provisions of Medicare				
R.S. 47:315.5				
R.S. 51:1301				
R.S. 47:305.72				
R.S. 47:305.73				
R.S. 47:305.77				
Credit for Sales and Use Taxes Paid to Other States on Property Imported into Louisiana	422			
Credit for Use Tax Paid on Automobiles Imported by Certain Members of the Armed Services	423			
Purchases Made with Food Stamps and WIC Vouchers	423			
Use of Vehicles in Louisiana by Active Military Personnel	424			
Sales of Food for Preparation and Consumption in the Home	424			
Sales of Electric Power or Energy to the Consumer for Residential Use	425			
Sales of Natural Gas to the Consumer for Residential Use				
La. Const. art. VII, § 2.2				
Drugs Prescribed by Physicians or Dentists	426			
Sales of Gasoline, Gasohol, and Diesel	427			
	Extended Time to Register Mobile Homes R.S. 32:707(A) "Sales or Cost Price" of Refinery Gas. R.S. 47:301(3)(f), R.S. 47:301(13)(d) TUTORILY PRESCRIBED METHODS OF TAXATION } News Publications Distributed at No Cost to Readers R.S. 47:301(3)(h) R.S. 47:301(3)(h) R.S. 47:301(3)(h) R.S. 47:301(4)(k) Sales Through Coin-Operated Vending Machines R.S. 47:301(4)(k) Sales Tax Remitted on Bad Debts from Credit Sales R.S. 47:301(4)(a) Sullos Tax Paid on Property Destroyed in a Natural Disaster R.S. 47:315 Sates Tax Paid on Property Destroyed in a Natural Disaster R.S. 47:315. Materials Used in the Construction, Restoration, or Renovation of Housing in Designated Areas. R.S. 47:315. Materials Used in the Construction, Restoration, or Renovation of Housing in Designated Areas. R.S. 47:315. Sales, Tax Paid on Property Destroyed in a Natural Disaster R.S. 47:315. Sales, Tax Collected by Qualified Charitable Institutions R.S. 47:315. Sales, Tax Collected by Qualified Charitable Institutions R.S. 47:315. Sales Tax Collected by Qualified Charitable Institutions R.S. 47:305.72 Fiber-Optic Cable Equipment Rebate. R.S. 47:305.77 Credit for Sales and Use Taxes Paid to Other States on Property Imported into Louisiana R.S. 47:305.77 Credit for Use Tax Paid on Automobiles Imported by Certain Members of the Armed Services. R.S. 47:305.46 Use of Vehicles in Louisiana by Active Military Personnel R.S. 47:305.47 Sales of Good for Preparation and Consumption in the Home La. Const. art. VII, § 2.2 Sales of Root Water to the Consumer for Residential Use La. Const. art. VII, § 2.2 Drugs Prescribed by Physicians or Dentists La. Const. art. VII, § 2.2 Drugs Prescribed by Physicians or Dentists La. Const. art. VII, § 2.2 Drugs Prescribed by Physicians or Dentists La. Const. art. VII, § 2.2 Drugs Prescribed by Physicians or Dentists La. Const. art. VII, § 2.2			

{ Exclusions }

1. Purchases by Pari-Mutuel Horse Racetracks

This exclusion allows racetracks licensed by the Racing Commission to make purchases of tangible personal property, services, and leases and rentals without the payment of sales or use tax. The state imposes certain license fees, commissions, and taxes on racetracks and horse racing. The purpose of this exclusion is to remove the liability for sales tax in lieu of the special taxes imposed on licensed racetracks.

Legal Citation

R.S. 4:168

Origin

Acts 1968, No. 554

Effective Date

July 19, 1968

Beneficiaries

Horse racing tracks licensed by the Louisiana State Racing Commission

Estimated Fiscal Effect

Pertinent transactions are subject to the full 4.45% state sales tax rate; therefore, there is no estimated tax loss for FYE 6-24 or FYE 6-25.

2. Purchases by Off-Track Wagering Facilities

This exclusion allows off-track wagering facilities licensed by the Racing Commission to make purchases of tangible personal property, services, leases, and rentals without the payment of sales or use tax. The state imposes certain license fees, commissions, and taxes on the racetracks and horse racing. The purpose of this exclusion is to remove the liability for sales tax in lieu of the special taxes imposed on the licensed off-track wagering facilities and to extend the exclusion enjoyed by pari-mutuel racetracks to these off-track wagering facilities.

Legal Citation

R.S. 4:227

Origin

Acts 1990, No. 1013

Effective Date

July 26, 1990

Beneficiaries

Off-track wagering facilities licensed by the Louisiana State Racing Commission

Estimated Fiscal Effect

{ Exclusions }

3. Purchases by Louisiana Insurance Guaranty Association

This exclusion allows the tax-free purchase of tangible personal property and the tax-free lease/rental of tangible personal property by the Louisiana Insurance Guaranty Association. The purpose of this exemption is to provide relief from the payment of state sales tax to the Louisiana Insurance Guaranty Association.

Legal Citation

R.S. 22:2065

Origin

Acts 1970, No. 81, \$1; Redesignated from R.S. 22:1389 by Acts 2008, No. 415, \$1

Effective Date

September 1, 1970

Beneficiaries

Louisiana Insurance Guaranty Association

Estimated Fiscal Effect

Pertinent transactions are subject to the full 4.45% state sales tax rate; therefore, there is no estimated tax loss for FYE 6-24 or FYE 6-25.

4. Purchases, Services and Rentals by a Private Company Working for Local Authority on Construction or Operation of Sewerage or Wastewater Treatment Facilities

The provision allows a private company with a contract to construct or operate a sewerage or wastewater treatment facility for a local governmental authority to be entitled to the same exclusions and exemptions as the governmental authority. The governmental entity has an exclusion for the purchase of tangible personal property and services and the rental/lease of tangible personal property under R.S. 47:301(8)(c). The purpose of this exclusion is to provide financial assistance to local governments through lower contract cost.

Legal Citation

R.S. 33:4169(D)

Origin

Acts 1982, No. 795

Effective Date

September 10, 1982

Related Exclusion

R.S. 47:301(8)(c)

Beneficiaries

Private companies and local governments

Estimated Fiscal Effect

{ Exclusions }

5. Isolated or Occasional Sales of Tangible Personal Property

This exclusion allows isolated or occasional sales, other than motor vehicles, that are not sold as a part of regular business activity to be sold tax free. This exclusion can be claimed by both businesses and individuals. The purpose of this exclusion is to allow tax-free sales between individuals who are not in the retail business and by businesses for sales outside their normal course of business.

Legal Citations

R.S. 47:301(1), R.S. 47:301(10)(c)(ii)(bb)

Origin

Acts 1948, No. 9

Effective Date

June 7, 1948

Beneficiaries

Individuals not in the business of selling and businesses that sell items outside of their normal business activities

Estimated Fiscal Effect

Pertinent transactions are entirely exempt from state sales and use taxes for FYE 6-24 and FYE 6-25.

Estimated Fiscal Effect	
FYE 6-24	FYE 6-25
\$5,166,000	\$5,270,000

6. Installation Charges on Tangible Personal Property

This exclusion allows separately stated installation charges associated with the sale of tangible personal property to be tax free. The purpose of this exclusion is to eliminate the tax on installation charges.

Legal Citation

R.S. 47:301(3)(a)

Origin

Acts 1948, No. 9

Effective Date

June 7, 1948

Beneficiaries

Individuals and businesses who purchase items for which an installation charge is made

Estimated Fiscal Effect

Estimated Fiscal Effect	
FYE 6-24	FYE 6-25
\$44,353,000	\$45,240,000

{ Exclusions }

7. Separately Stated Labor Charges on Property Repaired Out-Of-State

This exclusion allows labor charges that are separately stated on invoices of repairs performed outside of Louisiana to be excluded from the cost price basis subject to sales tax. Only the cost price of any parts and/or materials used in the performance of the repair will be subject to sales tax. However, if the labor charges are not separately stated on the invoice, the entire charge for the out-of-state repair becomes subject to state sales tax. The purpose of this exclusion is to reduce the amount of out-of-state repair labor costs subject to state sales tax.

Legal Citation

R.S. 47:301(3)(b)

Origin

Acts 1977, 1st Ex. Session, No. 17

Effective Date

July 1, 1978

Beneficiaries

Individuals and businesses who have property repaired out of state

Estimated Fiscal Effect

Pertinent transactions are subject to the full 4.45% state sales tax rate; therefore, there is no estimated tax loss for FYE 6-24 or FYE 6-25.

8. Installation of Board Roads to Oilfield Operators

This exclusion allows installers of board roads, when dealing with oilfield operators, to separately itemize the installation charges associated with the board road and to exclude these charges from sales tax. The purpose of this exclusion is to eliminate the sales tax imposed on installation charges paid by oilfield contractors.

Legal Citation

R.S. 47:301(3)(c)

Origin

Acts 1983, No. 446

Effective Date

July 3, 1983

Beneficiaries

Oilfield contractors

Estimated Fiscal Effect

Estimated Fiscal Effect	
FYE 6-24	FYE 6-25
\$302,000	\$308,000

{ Exclusions }

Manufacturer Rebates on New Motor Vehicles

This exclusion allows the taxable amount of a new vehicle to be reduced by the amount of a manufacturer's rebate allocated directly to the consumer. The purpose of this exclusion is to relieve the new-car buyer of the tax on the rebate, which represents reductions in the sales price.

Legal Citations

R.S. 47:301(3)(e), R.S. 47:301(13)(b)

Origin

Acts 1991, No. 350

Effective Date

September 6, 1991

Beneficiaries

The general public purchasing new motor vehicles where manufacturers' discounts or rebates are transferred directly to the consumer

Estimated Fiscal Effect

Pertinent transactions are entirely exempt from state sales and use taxes for FYE 6-24 and FYE 6-25.

Estimated Fiscal Effect	
FYE 6-24	FYE 6-25
\$3,620,000	\$3,692,000

Manufacturer Rebates Paid Directly to a Dealer

This exclusion allows any payments made directly between the manufacturer and a third-party dealer (not the manufacturer's customer) for the manufacturer's product for the specific purpose of reducing the sales price and which actually reduces the price as stated to the consumer for the tangible personal property to be free of sales tax. The actual sales price to be paid directly by the consumer will be subject to sales tax. Manufacturer's coupons used by the consumer as part payment of the "sales price" at the time of purchase and redeemed by the dealer will remain taxable. This exclusion excludes this payment from the definition of "cost price" and "sales price." The purpose of this exclusion is to clearly identify the taxable sales price being paid for tangible personal property by the consumer at the time the property is purchased.

Legal Citations

R.S. 47:301(3)(g), R.S. 47:301(13)(e)

Origin

Acts 1996, No. 33

Effective Date

July 2, 1996

Beneficiaries

Dealers and consumers of tangible personal property with a related manufacturer rebate, especially cigarette dealers and consumers

Estimated Fiscal Effect

{ Exclusions }

11. Purchases of Manufacturing Machinery and Equipment

This exclusion allows manufacturing machinery and equipment to be purchased free from the state sales, use, lease, and rental tax by eligible manufacturers. The term "manufacturer" is defined as a person whose principal activity is manufacturing, and who is assigned by the Louisiana Workforce Commission a North American Industry Classification code within the agricultural, forestry, fishing, and hunting Sector 11 or manufacturing Sectors 31-33, as they existed in 2002. Acts 2005, No. 471 expanded the definition of manufacturer to include those who would be assigned a NAICS code within Sector 11 or 31-33 but are not required to register with the Louisiana Workforce Commission for unemployment insurance and therefore do not receive such assignment. This same act also enacted a provision that allows machinery and equipment used by an industrial manufacturing plant to generate electric power for self-consumption or cogeneration to be included in the definition of "machinery and equipment" for purposes of the sales tax exclusions for manufacturing and agricultural machinery and equipment. To qualify for the exclusion, the machinery and equipment must be used by the manufacturer in a plant facility and be used predominantly and directly in the actual manufacturing process. Acts 2007, No. 429 further expanded the definition of manufacturer to include certain recyclable material merchant wholesalers.

Legal Citation

R.S. 47:301(3)(i), (13)(k) and (28)(a)

Origin

Acts 2004, 1st Ex. Sess., No. 1

Amended by Acts 2005, No. 471; Acts 2007, No. 429

Effective Date

July 1, 2004

11. Purchases of Manufacturing Machinery and Equipment (continued)

Beneficiaries

Manufacturers that have a NAICS Sector code of 31-33 or Sector 11 and certain recyclable material merchant wholesalers

Estimated Fiscal Effect

Estimated Fiscal Effect	
FYE 6-24	FYE 6-25
\$22,247,000	\$22,692,000

{ Exclusions }

12. Purchases of Certain Machinery and Equipment Used to Produce a News Publication

This exclusion, phased in over seven years, allows certain machinery and equipment used primarily to produce a news publication to be purchased free from state sales, use and lease tax. Effective July 1, 2007, 54 percent of the price of eligible machinery and equipment was excluded from the state sales tax, increasing to 68 percent effective July 1, 2008, and then 100 percent effective July 1, 2009.

Legal Citation

R.S. 47:301(3)(i)(ii)(aa)(I)(eee), R.S. 47:301(3)(i)(ii)(bb) (III)

Origin

Acts 2007, No. 339

Effective Date

July 1, 2007

Beneficiaries

Producers of news publications

Estimated Fiscal Effect

Pertinent transactions are entirely exempt from state sales and use taxes for FYE 6-24 and FYE 6-25. The estimated fiscal effect is included in number 11, sales tax section.

13. Purchases of Electric Power and Natural Gas by Paper or Wood Products Manufacturing Facilities

This provision originally provided a state sales tax exclusion for purchases of electric power by paper or wood products manufacturing facilities for the period July 1, 2006 through December 31, 2008, and allowed these facilities to pay 3.3 percent tax on natural gas purchased for energy purposes only up to the purchase price of \$6.20 per MMBtu and fully excluded any amounts in excess of the \$6.20 per MMBtu price.

Acts 2007, No. 471 amends R.S. 47:301(3)(j) and 13(m) and repeals R.S. 47:302(T), 321(J) and 331(R) to provide a full state sales tax exclusion for purchases of electric power and natural gas by paper or wood products manufacturing facilities effective July 1, 2007.

Legal Citation

R.S. 47:301(3)(j) and 13(m)

Origin

Acts 2005, 1st Ex. Sess., No. 48, amended by Acts 2007, No. 471

Effective Date

January 1, 2006

Beneficiaries

Paper or wood products manufacturers

Estimated Fiscal Effect

Pertinent transactions are subject to 2% state sales tax for FYE 6-24 and FYE 6-25. The estimated fiscal effect is included in number 107, sales tax section.

{ Exclusions }

14. Purchases of Consumables by Paper and Wood Manufacturers and Loggers

This provision creates an exclusion for tangible personal property consumed in the manufacturing process such as fuses, belts, wires, conveyer belts, lubricants, and motor oils and repairs and maintenance of manufacturing machinery and equipment. The exemption is available to manufacturers with an industry group designation of 3211 through 3222 or 11310 pursuant to the North American Industry Classification Code of 2007.

Legal Citation

R.S. 47:301(3)(k)

Origin

Acts 2009, No. 466

Effective Date

August 15, 2009

Beneficiaries

Paper and wood manufacturers and loggers

Estimated Fiscal Effect

Pertinent transactions are entirely exempt from state sales and use taxes for FYE 6-24 and FYE 6-25.

Estimated Fiscal Effect	
FYE 6-24	FYE 6-25
\$15,656,000	\$15,969,000

15. Room Rentals at Camp and Retreat Facilities

This provision excludes from sales tax certain room rentals at camp and retreat facilities owned and operated by nonprofit organizations exempt from federal income tax under Section 501(a) of the Internal Revenue Code as an organization described in Section 501(c)(3) of the Internal Revenue Code. The qualifying room rentals must be associated with the attendance of a function devoted to the nonprofit organization's purposes. Room rentals to persons merely purchasing lodging at the facility do not qualify for the exclusion.

Qualifying nonprofit organizations have a similar exclusion for places of amusement under R.S. 47:301(14)(b)(iv).

Legal Citation

R.S. 47:301(6)(b)

Origin

Acts 1998, No. 40, amended by Acts 2005, No. 377

Effective Date

August 15, 1998

Related Exclusion

R.S. 47:301(14)(b)(iv)

Beneficiaries

Qualifying camp and retreat facilities

Estimated Fiscal Effect

Estimated Fiscal Effect	
FYE 6-24	FYE 6-25
\$41,000	\$42,000

{ Exclusions }

16. Room Rentals at Certain Homeless Shelters

This provision removes certain homeless shelters from the definition of hotel, thereby creating an exclusion from state and local sales tax on lodging charges at these facilities. Qualifying facilities must be operated by a nonprofit organization exempt under Section 501(c)(3) of the Internal Revenue Code and devoted exclusively to temporary housing of homeless transient persons, for periods no longer than 30 days duration. Lodging charges can be no greater than \$20.00 per day.

Legal Citation

R.S. 47:301(6)(c)

Origin

Acts 2009, No. 456

Effective Date

July 1, 2009

Beneficiaries

Individual taxpayers who are homeless and transient

Estimated Fiscal Effect

Pertinent transactions are entirely exempt from state sales and use taxes for FYE 6-24 and FYE 6-25. The estimated fiscal effect is negligible.

17. Rentals or Leases of Certain Oilfield Property to be Re-Leased or Re-Rented

This exclusion allows oilfield equipment rental dealers to rent/lease certain oilfield equipment from other dealers for re-rent or re-lease, without paying a tax on the rental for re-rent or lease for re-lease. The tax is collected on the rental to the final consumer. The purpose of this exclusion is to relieve dealers from having to maintain a large inventory of rental equipment.

Legal Citation

R.S. 47:301(7)(b)

Origin

Acts 1966, No. 124

Effective Date

July 27, 1966

Beneficiaries

Oilfield equipment rental dealers

Estimated Fiscal Effect

Estimated Fiscal Effect	
FYE 6-24	FYE 6-25
\$3,589,000	\$3,660,000

{ Exclusions }

18. Certain Transactions Involving the Construction or Overhaul of U.S. Navy Vessels

This exclusion allows all rentals, leases, and sales of services involved in the construction or overhaul of U.S. Navy vessels to be free of sales tax and applies to contractors involved with the construction or overhaul of the vessel. The purpose of this exclusion is to make Louisiana shipyards competitive with other states.

Legal Citations

R.S. 47:301(7)(c), R.S. 301(14)(h)

Origin

Acts 1989, No. 833

Effective Date

September 3, 1989

Beneficiaries

Shipyards and providers of repair services to U.S. Navy vessels

Estimated Fiscal Effect

Pertinent transactions are entirely exempt from state sales and use taxes for FYE 6-24 and FYE 6-25.

Estimated Fiscal Effect	
FYE 6-24	FYE 6-25
\$3,451,000	\$3,520,000

Rental or Purchase of Airplanes or Airplane Equipment and Parts by Louisiana Domiciled Commuter Airlines

This exclusion allows Louisiana domiciled commuter airlines to rent, lease, or purchase airplanes or airplane equipment free of general sales tax. The purpose of this exclusion is to remove the tax due on Louisiana domiciled commuter airlines.

Legal Citations

R.S. 47:301(7)(d), R.S. 47:301(10)(k)

Origin

Acts 1991, No. 772

Effective Date

July 1, 1991

Beneficiaries

Louisiana-based commuter airlines

Estimated Fiscal Effect

{ Exclusions }

20. Purchases, Leases, and Sales of Services by Free Hospitals

This exclusion allows hospitals that provide free care to all patients to purchase, lease, or rent tangible personal property, or receive sales of services without paying sales tax. The purpose of this exclusion is to provide financial relief to hospitals providing free services.

Legal Citations

R.S. 47:301(7)(e), R.S. 47:301(10)(p), R.S. 47:301(18)(c)

Origin

Acts 1994, No. 6, amended by Acts 1996, No. 43

Effective Date

July 1, 1994

Beneficiaries

Hospitals that provide free care to all patients

Estimated Fiscal Effect

Pertinent transactions are entirely exempt from state sales and use taxes for FYE 6-24 and FYE 6-25.

Estimated Fiscal Effect	
FYE 6-24	FYE 6-25
\$1,895,000	\$1,933,000

21. Certain Educational Materials and Equipment Used for Classroom Instruction

This exclusion allows approved parochial and private elementary and secondary schools that comply with the court order from the Dodd Brumfield decision and Section 501(c) (3) of the Internal Revenue Code to rent, lease, or purchase specific materials and equipment for classroom instruction free of sales tax. The materials and equipment are limited to books, workbooks, computers, computer software, films, videos, and audio tapes. These items must be used for classroom instruction only. This statute also excludes the sales of tangible personal property by the approved school from the sales tax, when the proceeds of such sales are used solely and exclusively to support the school. This exclusion for sales does not allow tax-free sales to students or their families by promoters or regular dealers through the use of the school name or facilities. The purpose of this exclusion is to allow financial relief to qualifying schools for classroom materials and equipment and to assist in fundraising.

Legal Citations

R.S. 47:301(7)(f), R.S. 47:301(10)(q), R.S. 47:301(18)(e)

Origin

Acts 1996, No. 15, amended by Acts 1998, No. 47; Acts 2000, No.33; Acts 2003, No.141; Acts 2005, No. 357; Acts 2009, No. 206

Effective Date

July 1, 1997

Beneficiaries

Qualifying parochial and private elementary and secondary schools

Estimated Fiscal Effect

Estimated Fiscal Effect	
FYE 6-24	FYE 6-25
\$2,125,000	\$2,167,000

{ Exclusions }

22. Sales and Rentals to Boys State of Louisiana, Inc. and Girls State of Louisiana, Inc.

This exclusion allows Boys State of Louisiana, Inc., and Girls State of Louisiana, Inc., to purchase, lease, or rent tangible personal property without the payment of sales tax when the property is used by their educational and public service programs for youth. The purpose of this exclusion is to provide financial relief to these two organizations.

Legal Citations

R.S. 47:301(7)(g), R.S. 47:301(10)(r), R.S. 47:301(18)(f)

Origin

Acts 1996, No. 20

Effective Date

July 1, 1996

Beneficiaries

Boys State of Louisiana, Inc. and Girls State of Louisiana, Inc.

Estimated Fiscal Effect

Pertinent transactions are entirely exempt from state sales and use taxes for FYE 6-24 and FYE 6-25. The estimated fiscal effect is negligible.

Estimated Fiscal Effect	
FYE 6-24	FYE 6-25
\$25,000	\$25,000

23. Vehicle Rentals for Re-Rent to Warranty Customers

This provision allows licensed motor vehicle dealers to lease or rent motor vehicles without the payment of the tax when the vehicles will be provided at no charge to their customers under the terms of the warranty agreement associated with the purchase of a motor vehicle. The provision also extends to work associated with an applicable warranty that has lapsed and the rental is provided at no charge. The purpose of this exclusion is to provide financial assistance to motor vehicle dealers.

Legal Citation

R.S. 47:301(7)(h)

Origin

Acts 1998, No. 49

Effective Date

August 1, 1998

Beneficiaries

Motor vehicle dealers

Estimated Fiscal Effect

Pertinent transactions are entirely exempt from state sales and use taxes for FYE 6-24 and FYE 6-25. The estimated fiscal effect is negligible.

{ Exclusions }

24. Property Used in the Manufacture, Production, or Extraction of Unblended Diesel

This provision excludes from the definitions of the terms "lease or rental," "sale at retail," and "use" manufacturing machinery and equipment that is used to manufacture, produce, or extract unblended biodiesel. "Unblended biodiesel" means a fuel comprised of mono-alkyl esters of long chain fatty acids derived from vegetable oils or animal fats, designated B100, and meeting the requirements of the definition provided for in D 6751 of the American Society of Testing and Materials, before such fuel is blended with a petroleum-based diesel fuel.

Legal Citation

R.S. 47:301(7)(j), R.S. 47:301(10)(y), R.S. 47:301(18)(k)

Origin

Acts 2005, No. 345, amended by Acts 2011, No. 374

Effective Date

July 1, 2005

Beneficiaries

Taxpayers that manufacture, produce or extract unblended biodiesel

Estimated Fiscal Effect

Pertinent transactions are subject to the full 4.45% state sales tax rate; therefore, there is no estimated tax loss for FYE 6-24 or FYE 6-25.

25. Leases or Rentals of Pallets Used in Packaging Products Produced by a Manufacturer

This exclusion allows a manufacturer who is assigned by the Louisiana Workforce Commission, a North American Industrial Classification System Code within the manufacturing sectors 31-33 as they existed in 2002 to lease or rent pallets used to package products produced by the manufacturer without the payment of sales or use taxes.

Legal Citation

R.S. 47:301(7)(l)

Origin

Acts 2007, No. 419

Effective Date

July 1, 2008

Beneficiaries

Manufacturers who are assigned by the Louisiana Workforce Commission, a North American Industrial Classification System Code within the manufacturing sectors 31-33 as they existed in 2002

Estimated Fiscal Effect

{ Exclusions }

26. Leases or Rentals by Short-Term Equipment Rental Dealers for Re-Lease or Re-Rental

This provision creates an exclusion for tangible personal property that is leased or rented by qualifying short-term equipment rental dealers for the purpose of re-rental or release. The exclusion is only available to short-term equipment rental dealers whose primary business is classified using the NAICS code 532412 or 532310. In addition, the primary business must be derived from the rental of property for periods of less than 365 days, an undefined period or under an open-ended agreement.

Legal Citation

R.S. 47:301(7)(m)

Origin

Acts 2021, No. 7

Effective Date

October 1, 2021

Beneficiaries

Qualifying short-term equipment rental dealers

Estimated Fiscal Effect

Beginning October 1, 2021, pertinent transactions are entirely exempt from state sales and use taxes for FYE 6-24 and FYE 6-25.

Estimated Fiscal Effect	
FYE 6-24	FYE 6-25
\$396,000	\$404,000

27. Purchases by Regionally Accredited Independent Educational Institutions

This exclusion allows qualifying educational institutions to purchase, lease, or rent tangible personal property or receive services without the payment of general sales tax. The exclusion does not extend to sales made by the institutions. The purpose of this exclusion is to provide financial assistance to qualifying institutions.

Legal Citation

R.S. 47:301(8)(b)

Origin

Acts 1990, No. 1064

Effective Date

July 1, 1990

Beneficiaries

Independent educational institutions

Estimated Fiscal Effect

Estimated Fiscal Effect	
FYE 6-24	FYE 6-25
\$925,000	\$944,000

{ Exclusions }

28. Purchases by State and Local Governments

This exclusion allows all boards, agencies, or commissions of the state of Louisiana or any local authority within Louisiana to purchase, lease, or rent tangible personal property, or receive services without being subject to general sales tax by excluding Louisiana state and local governments from the definition of "person." The purpose of this exclusion is to remove governmental authorities from taxation.

Legal Citation

R.S. 47:301(8)(c)

Origin

Acts 1991, No. 1029, amended by Acts 2007, No. 162

Effective Date

September 1, 1991

Beneficiaries

All Louisiana state and local governmental authorities

Estimated Fiscal Effect

Pertinent transactions are entirely exempt from state sales and use taxes for FYE 6-24 and FYE 6-25.

Estimated Fiscal Effect	
FYE 6-24	FYE 6-25
\$452,591,000	\$461,642,000

Note: This amount includes the total revenue loss for purchases by state and local government and sales to the U.S. Government. (See number 39, sales tax section).

29. Purchases of Certain Bibles, Songbooks, or Literature by Certain Religious Institutions for Instructional Classes

This exclusion removes "churches" and "synagogues" granted exemption by the United States Internal Revenue Service under Section 501(c)(3) of the United States Internal Revenue Code from the definition of "dealer" when they purchase bibles, songbooks, or literature used for religious instruction classes. The purpose of this exclusion is to allow financial relief to qualifying churches and synagogues.

Legal Citation

R.S. 47:301(8)(d)

Origin

Acts 1996, No. 28

Effective Date

July 1, 1996

Beneficiaries

Qualifying churches and synagogues

Estimated Fiscal Effect

Estimated Fiscal Effect	
FYE 6-24	FYE 6-25
Prohibited	Prohibited

{ Exclusions }

30. Purchases by the Society of the Little Sisters of the Poor

This provision excludes the Society of the Little Sisters of the Poor from the definition of "person." This allows the Society to purchase tangible personal property and services and lease or rent tangible personal property without paying general sales tax. This exclusion is limited to the Society as a whole and does not extend to individual members. This exclusion does not apply to sales made by the Society. The purpose of this exclusion is to provide financial assistance to the Society of the Little Sisters of the Poor.

Legal Citation

R.S. 47:301(8)(e)

Origin

Acts 1998, No. 40

Effective Date

August 15, 1998

Beneficiaries

Society of the Little Sisters of the Poor

Estimated Fiscal Effect

Pertinent transactions are subject to the full 4.45% state sales tax rate; therefore, there is no estimated tax loss for FYE 6-24 or FYE 6-25.

Estimated Fiscal Effect	
FYE 6-24	FYE 6-25
Prohibited	Prohibited

31. Purchases by Nonprofit Entities That Sell Donated Goods

This provision allows an exclusion from sales and use taxes for purchases by nonprofit entities that sell donated goods and spend 75 percent or more of revenues on directly employing or training persons with disabilities or workplace disadvantages. Nonprofit entities must apply for an exclusion certificate annually with each exclusion certificate effective for a one-year period.

Legal Citation

R.S. 47:301(8)(f)

Origin

Acts 2005, No. 393

Effective Date

July 1, 2005

Beneficiaries

Qualifying nonprofit entities

Estimated Fiscal Effect

Estimated Fiscal Effect	
FYE 6-24	FYE 6-25
\$6,818,000	\$6,955,000

{ Exclusions }

32. Purchases of Automobiles for Lease or Rental

This exclusion allows rental companies to purchase automobiles without paying the general sales tax if the property is to be used solely as rental property. The purpose of this exclusion is to give automobile dealers financial relief and to make them more competitive with dealers in neighboring states that exempt the same transactions.

Legal Citation

R.S. 47:301(10)(a)(i), R.S. 47:305.36

Origin

Acts 1990, No. 140 and No. 1030

Effective Date

July 1, 1990

Duplicate Provision

R.S. 47:305.36 (limited to motor vehicles, trailers, and semi-trailers)

Beneficiaries

Louisiana rental dealers

Estimated Fiscal Effect

Pertinent transactions are entirely exempt from state sales and use taxes for FYE 6-24 and FYE 6-25.

Estimated Fiscal Effect	
FYE 6-24	FYE 6-25
\$69,480,000	\$70,870,000

33. Sales of Marijuana for Therapeutic Use

This exclusion allows marijuana recommended for therapeutic use by patients clinically diagnosed with a certain debilitating medical condition as defined in R.S. 40:1046 to be purchased tax free. The purpose of this exclusion is to provide financial assistance to persons using marijuana to treat a certain debilitating medical condition.

Legal Citation

R.S. 40:1046, R.S. 47:301(10)(ii)

Origin

Acts 2019, No. 331

Effective Date

July 1, 2019

Beneficiaries

Persons using marijuana to treat debilitating medical conditions

Estimated Fiscal Effect

Estimated Fiscal Effect	
FYE 6-24	FYE 6-25
\$2,305,000	\$2,351,000

{ Exclusions }

34. Purchases of Tangible Personal Property for Lease or Rental

This exclusion allows rental companies to purchase tangible personal property without paying the general sales tax if the property is to be used solely as rental property. The exclusion's effective dates varies based on the type of property being purchased. The purpose of this exclusion is to give dealers financial relief and to make them more competitive with dealers in neighboring states that exempt the same transactions.

Legal Citations

R.S. 47:301(10)(a)(iii), R.S. 47:301(18)(a)(iii)

Origin

Acts 1990, No. 140 and No. 1030

Effective Date

July 1, 1990

Duplicate Provision

R.S. 47:305.36 (limited to motor vehicles, trailers, and semi-trailers)

Beneficiaries

Louisiana rental dealers

Estimated Fiscal Effect

Pertinent transactions are entirely exempt from state sales and use taxes for FYE 6-24 and FYE 6-25.

Estimated Fiscal Effect	
FYE 6-24	FYE 6-25
\$18,382,000	\$18,750,000

35. Natural Gas Used in the Production of Iron

This exclusion allows purchases of natural gas to be free of sales tax when the natural gas is used to manufacture iron using the "direct reduced iron process." The exclusion considers the natural gas to be a material for further processing into an article of tangible personal property. The purpose of this exclusion is to provide a company or an industry an incentive to locate in Louisiana.

Legal Citation

R.S. 47:301(10)(c)(i)(bb)

Origin

Acts 1995, No. 284

Effective Date

July 1, 1995

Beneficiaries

Iron manufacturers using the "direct reduced iron process"

Estimated Fiscal Effect

Pertinent transactions are subject to 2% state sales tax for FYE 6-24 and FYE 6-25. The estimated fiscal effect is included in number 107, sales tax section.

{ Exclusions }

36. Electricity for Chlor-Alkali Manufacturing Process

This exclusion allows tax-free purchases of electricity when the electricity is used in the chlor-alkali manufacturing process. The chlor-alkali manufacturers are responsible for reporting the amount of electricity used to the utility company. The purpose of this exclusion is to remove chlor-alkali manufacturers from taxation on their purchases of electricity.

Legal Citation

R.S. 47:301(10)(c)(ii)(aa)

Origin

Acts 1987, No. 199

Effective Date

July 1, 1987

Beneficiaries

Chlor-alkali manufacturers

Estimated Fiscal Effect

Pertinent transactions are entirely exempt from state sales and use taxes for FYE 6-24 and FYE 6-25.

Estimated Fiscal Effect	
FYE 6-24	FYE 6-25
\$10,788,000	\$11,003,000

37. Sales of Human-Tissue Transplants

This exclusion allows the tax-free sale of human tissue that is to be transplanted from one individual into another recipient individual. Human-tissue transplants are defined to include all human organs, bones, skin, cornea, blood, or blood products. The purpose of this exclusion is to allow human tissue used in transplants to be excluded from sales

Legal Citation

R.S. 47:301(10)(d)

Origin

Acts 1987, No. 435

Effective Date

July 9, 1987

Beneficiaries

Transplant recipients

Estimated Fiscal Effect

Estimated Fiscal Effect	
FYE 6-24	FYE 6-25
\$3,595,000	\$3,667,000

{ Exclusions }

38. Sales of Raw Agricultural Commodities

This exclusion allows the sale of raw agricultural products sold for further production of crops or animals for market to be free of general sales tax. This exclusion includes feed, seed, and fertilizer. Raw agricultural products are exempt as a resale item under R.S. 47:301(10)(e). The sales tax is collected on the sale of the finished product. The purpose of this exclusion is to clarify that raw agricultural commodities are not subject to sales tax. Effective January 1, 2018, raw agricultural commodities as provided in R.S. 47:301(10) (e) are excluded from sales tax when sold to a commercial farmer as defined in R.S. 47:301(30).

Legal Citation

R.S. 47:301(10)(e), R.S. 47:305(A)(4)(b)(i) and (iii)

Origin

Acts 1988, No. 307

Effective Date

July 7, 1988

Duplicate Provision

R.S. 47:305(A)(3)

Beneficiaries

Producers of crops and livestock

Estimated Fiscal Effect

Pertinent transactions are entirely exempt from state sales and use taxes for FYE 6-24 and FYE 6-25.

Estimated Fiscal Effect	
FYE 6-24	FYE 6-25
\$8,010,000	\$8,170,000

39. Sales to the United States Government and Its Agencies

This exclusion allows sales made directly to the government of the United States or its agencies to be excluded from tax. The Constitution of the United States forbids the same taxation. This exclusion also applies to those companies with an agency status, where title to the tangible personal property purchased transfers immediately to the government. The purpose of this exclusion is to meet the requirements of the Constitution of the United States.

Legal Citation

R.S. 47:301(10)(g)

Origin

Acts 1989, No. 833

Effective Date

September 3, 1989

Beneficiaries

United States government and its agencies

Estimated Fiscal Effect

Pertinent transactions are entirely exempt from state sales and use taxes for FYE 6-24 and FYE 6-25. The estimated fiscal effect is included in number 28, sales tax section.

{ Exclusions }

40. Sales of Food Items by Youth Organizations

This exclusion allows youth organizations chartered by Congress, such as the Boy Scouts and Girl Scouts, to sell food free of sales tax. The purpose of this exclusion was to remove these sales from taxation.

Legal Citation

R.S. 47:301(10)(h)

Origin

Acts 1989 2nd Ex. Sess., No. 10

Effective Date

September 8, 1989

Duplicate Provision

R.S. 47:305.14

Beneficiaries

Qualifying youth groups

Estimated Fiscal Effect

Pertinent transactions are entirely exempt from state sales and use taxes for FYE 6-24 and FYE 6-25. The estimated fiscal effect is negligible.

41. Purchases of New or Used School Buses

This exclusion allows for the sales tax-free purchase of a new or used school bus that is less than five years old. The bus must be used exclusively for public elementary or secondary schools, public elementary or secondary laboratory schools operated by a public college or university along with nonpublic elementary and secondary schools approved by the Louisiana Board of Elementary and Secondary Education. The bus must meet all required safety specifications, be painted national school bus chrome and be purchased from a licensed motor vehicle dealer.

Legal Citation

R.S. 47:301(10)(i)

Origin

Act 1990, No. 724, amended by Acts 2021, No. 166

Effective Date

July 1, 2021

Beneficiaries

Purchasers of school buses such as public schools and approved non-public elementary and secondary schools

Estimated Fiscal Effect

Estimated Fiscal Effect	
FYE 6-24	FYE 6-25
\$288,000	\$294,000

{ Exclusions }

42. Tangible Personal Property Sold or Donated to Food Banks

This exclusion allows food banks, as defined under R.S. 9:2799, to purchase any tangible personal property, including food, free of sales tax. The purpose of this exclusion is to give qualifying food banks greater purchasing power.

Legal Citation

R.S. 47:301(10)(j), R.S. 47:301(18)(a)(i)

Origin

Acts 1990, No. 817, amended by Acts 1992, No. 514

Effective Date

September 7, 1990

Beneficiaries

Qualifying food banks

Estimated Fiscal Effect

Pertinent transactions are entirely exempt from state sales and use taxes for FYE 6-24 and FYE 6-25.

Estimated Fiscal Effect	
FYE 6-24	FYE 6-25
\$12,000	\$12,000

43. Pollution Control Devices and Systems

This exclusion allows industry to purchase pollution-control equipment free of general sales tax. The purpose of this exclusion is to encourage companies to purchase and install necessary equipment to cut industrial air, noise, groundwater, and other pollution.

Legal Citation

R.S. 47:301(10)(l)

Origin

Acts 1991, No. 1019

Effective Date

September 6, 1991

Beneficiaries

Industrial facilities that purchase pollution-control equipment

Estimated Fiscal Effect

{ Exclusions }

44. Certain Aircraft Assembled in Louisiana

This exclusion allows aircraft manufactured or assembled in Louisiana meeting certain criteria to be sold free of general sales tax. For sales prior to June 19, 2015, the exemption applied to aircraft with a capacity in excess of fifty persons. For sales on or after June 19, 2015, the exemption applies to aircraft with a maximum capacity of eight persons. The purpose of this exclusion is to encourage aircraft companies to locate an assembly plant or manufacturing facility within this state.

Legal Citation

R.S. 47:301(10)(m)

Origin

Acts 1992, No. 226, amended by Acts 2015, No. 116

Effective Date

August 21, 1992

Beneficiaries

Aircraft manufacturing companies located in Louisiana

Estimated Fiscal Effect

Pertinent transactions are entirely exempt from state sales and use taxes for FYE 6-24 and FYE 6-25. The estimated fiscal effect is negligible.

45. Pelletized Paper Waste Used in a Permitted Boiler

This exclusion allows purchases of pelletized paper waste for the exclusive use as combustible fuel by an electric utility or in an industrial manufacturing, processing, compounding, reuse, or production process, including the generation of electricity or process steam to be made free of the general sales tax. The purpose of this exclusion is to encourage the use of pelletized paper waste in boilers.

Legal Citation

R.S. 47:301(10)(n)

Origin

Acts 1992, No. 926

Effective Date

July 1, 1993

Beneficiaries

Industries that convert boiler equipment to use pelletized paper waste as fuel

Estimated Fiscal Effect

{ Exclusions }

46. Purchases of Equipment by Bona Fide Volunteer and Public Fire Departments

This exclusion allows bona fide volunteer and public fire departments to purchase equipment used in fire fighting without the payment of general sales tax. Public fire departments are currently excluded from taxation under the governmental exclusion on all purchases, including non fire-fighting equipment. In addition, many fire departments named "volunteer" are actually fire protection districts and excluded from taxation under the governmental exclusions.

Legal Citation

R.S. 47:301(10)(o)

Origin

Acts 1992, No. 926, amended by Acts 1998, No. 37

Effective Date

July 1, 1992

Beneficiaries

Bona fide volunteer and public fire departments

Estimated Fiscal Effect

Pertinent transactions are entirely exempt from state sales and use taxes for FYE 6-24 and FYE 6-25.

Estimated Fiscal Effect	
FYE 6-24	FYE 6-25
\$110,000	\$113,000

47. Sales of Telephone Directories by Advertising Companies

This exclusion allows advertising companies that are not affiliated with telephone service providers to transfer title or possession of telephone directories free from the state sales or use tax if the telephone directories will be distributed free of charge to the recipients.

Legal Citation

R.S. 47:301(10)(t), R.S. 47:301(18)(h)

Origin

Acts 2002, No. 58

Effective Date

June 25, 2002

Beneficiaries

Advertising companies distributing telephone directories

Estimated Fiscal Effect

{ Exclusions }

48. Sales of Cellular Telephones and Electronic Accessories

This exclusion from state and local sales and use tax applies to the withdrawal, use, distribution, consumption, storage, donation, or disposition of cellular, PCS, or wireless telephones when provided in conjunction with the sale of a cellular service contract. The term "sales price" means and includes the greater of the amount of money actually received by the dealer from the purchaser for each such telephone, or 25 percent of the cost of the telephone to the dealer, but does not include any amount received by the dealer from the purchaser for providing mobile telecommunications services or any commissions, fees, rebates, or other amounts received by the dealer from any source other than the purchaser as a result of or in connection with the sale of the telephone.

Legal Citation

R.S. 47:301(10)(v), R.S. 47:301(13)(g) and (h), R.S. 47:301(18)(i)

Origin

Acts 2002, No. 85, amended by Acts 2007, No. 358

Effective Date

June 28, 2002

Beneficiaries

Cellular, PCS, or wireless telephone service providers

Estimated Fiscal Effect

Pertinent transactions are subject to the full 4.45% state sales tax rate; therefore, there is no estimated tax loss for FYE 6-24 or FYE 6-25.

49. Purchases of Butane, Propane, and Liquefied Petroleum Gas by Residential Consumers

This exclusion allows the tax-free purchase of any fuel or gas, including butane and propane, by the consumer for residential use. The purpose of this exclusion is to provide financial assistance to consumers.

Legal Citation

R.S. 47:301(10)(x)

Origin

Acts 2004, 1st Extraordinary Session, No. 8, amended by Acts 2017, No. 424

Effective Date

July 1, 2004

Beneficiaries

Residential consumers

Estimated Fiscal Effect

Pertinent transactions are entirely exempt from state sales and use taxes for FYE 6-24 and FYE 6-25. The estimated fiscal effect is included in number 216, sales tax section.

{ Exclusions }

50. Donation of Toys

This exclusion from state and local sales and use tax applies to nonprofit organizations that are exempt from federal taxation pursuant to Section 501(c)(3) of the Internal Revenue Code if the sole purpose of the purchasing organization is to donate toys to children and the toys are in fact, donated. The organizations are required to obtain exemption certificates from the Department of Revenue or the tax collector of the political subdivision.

Legal Citation

R.S. 47:301(10)(aa)(i), R.S. 47:301(18)(m)

Origin

Acts 2005, No. 293

Effective Date

July 1, 2005

Beneficiaries

Nonprofit organizations that purchase toys to donate to children

Estimated Fiscal Effect

Pertinent transactions are entirely exempt from state sales and use taxes for FYE 6-24 and FYE 6-25. The estimated fiscal effect is negligible.

51. Natural Gas Held, Used, or Consumed in Providing Natural Gas Storage Services or Operating Natural Gas Storage Facilities

This provision allows a state sales and use tax exclusion for purchases of natural gas to be held, used, or consumed in providing natural gas storage services or operating natural gas storage facilities.

Legal Citation

R.S. 47:301(10)(bb)

Origin

Acts 2005, No. 364

Effective Date

June 30, 2005

Beneficiaries

Taxpayers that provide natural gas storage services or operate natural gas storage facilities

Estimated Fiscal Effect

Pertinent transactions are subject to 2% state sales tax for FYE 6-24 and FYE 6-25. The estimated fiscal effect is included in number 107, sales tax section.

{ Exclusions }

52. Purchases by a Private Postsecondary Academic Degree-Granting Institution

This provision excludes from the terms "retail sale" or "sale at retail" and "use" the purchase, importation, storage, distribution, or exportation of, or exercise of any right or power over, textbooks and course-related software by a private postsecondary academic degree granting institution, accredited by a national or regional commission that is recognized by the United States Department of Education, is licensed by the Board of Regents, has its main location within this state, and offers only online instruction. These exclusions apply if the textbooks and course-related software are physically outside of this state when purchased from a vendor outside of this state and then imported into this state, the first student use of the textbooks and courserelated software occurs outside of this state, and the textbooks and course-related software are provided to the student free of charge.

Legal Citation

R.S. 47:301(10)(cc), R.S. 47:301(18)(n)

Origin

Acts 2005, No. 457

Effective Date

July 11, 2005

Beneficiaries

Students attending a private postsecondary academic institution which offers only online instruction

Estimated Fiscal Effect

Pertinent transactions are entirely exempt from state sales and use taxes for FYE 6-24 and FYE 6-25.

Estimated Fiscal Effect	
FYE 6-24	FYE 6-25
\$633,000	\$646,000

53. Purchases of Food Items for School Lunch or Breakfast Programs by Nonpublic Elementary or Secondary Schools

This exclusion allows nonpublic elementary or secondary schools that participate in the National School Lunch and School Breakfast Programs or nonprofit corporations that serve students and participate in the national program, to purchase food items for these programs without the payment of sales or use tax.

Legal Citation

R.S. 47:301(10)(dd)

Origin

Acts 2007, No. 430

Effective Date

October 1, 2007

Beneficiaries

Nonpublic elementary or secondary schools that participate in the National School Lunch and School Breakfast Programs and nonprofit corporations that participate in the national program

Estimated Fiscal Effect

Pertinent transactions are entirely exempt from state sales and use taxes for FYE 6-24 and FYE 6-25. The estimated fiscal effect is included in number 119, sales tax section.

{ Exclusions }

54. Purchases of Storm Shutter Devices

This provision allows for the purchase of storm shutter devices, defined as materials and products manufactured, rated, and marketed specifically for the purpose of preventing window damage from storms, without any sales or use tax.

Legal Citation

R.S. 47:301(10)(ee), R.S. 47:301(18)(o)

Origin

Acts 2007, No. 462

Effective Date

July 1, 2007

Beneficiaries

Purchasers of storm shutter devices

Estimated Fiscal Effect

Pertinent transactions are subject to the full 4.45% state sales tax rate; therefore, there is no estimated tax loss for FYE 6-24 or FYE 6-25.

55. Sales of Tangible Personal Property by the Louisiana Military Department

This provision creates an exclusion for the sales of tangible personal property by the Louisiana Military Department which occur on an installation or other property owned or operated by the Military Department.

Legal Citation

R.S. 47:301(10)(ff)

Origin

Acts 2009, No. 443

Effective Date

July 1, 2009

Beneficiaries

Taxpayers who purchase tangible personal property from the Louisiana Military Department

Estimated Fiscal Effect

Pertinent transactions are entirely exempt from state sales and use taxes for FYE 6-24 and FYE 6-25. The estimated fiscal effect is negligible.

{ Exclusions }

56. Sales of Anthropogenic Carbon Dioxide Used in Qualified Tertiary Recovery Projects

This provision creates an exclusion from sales and use tax for anthropogenic carbon dioxide used in qualified tertiary recovery projects approved by the Department of Natural Resources.

Legal Citation

R.S. 47:301(10)(gg), R.S. 47:301(18)(p)

Origin

Acts 2009, No. 450

Effective Date

July 1, 2009

Beneficiaries

Taxpayers who use anthropogenic carbon dioxide in qualified tertiary recovery projects approved by the Department of Natural Resources

Estimated Fiscal Effect

Pertinent transactions are subject to the full 4.45% state sales tax rate; therefore, there is no estimated tax loss for FYE 6-24 or FYE 6-25.

57. Qualifying Events Providing Louisiana Heritage, Culture, Crafts, Art, Food, and Music Sponsored by a Domestic Nonprofit Organization

This exclusion exempts the sales of tangible personal property at, admissions to, and parking fees for an event providing Louisiana heritage, culture, crafts, art, food, and music which is sponsored by a nonprofit organization. Qualifying events must transpire over a minimum of seven days but not more than twelve days and have a Five–Year annual average attendance of at least three hundred thousand over the duration of the event. The purpose of this exemption is to provide financial assistance to qualifying organizations.

Legal Citation

R.S. 47:301(10)(hh) and (14)(k), R.S. 47:305.14(A)(1)(b)

Origin

Acts 2011, No. 372

Effective Date

October 1, 2011

Beneficiaries

New Orleans Jazz and Heritage Festival

Estimated Fiscal Effect

Pertinent transactions are entirely exempt from state sales and use taxes for FYE 6-24 and FYE 6-25. The estimated fiscal effect is negligible.

{ Exclusions }

58. Articles Traded in on Tangible Personal Property

This exclusion allows credits for trade-ins of like property to be free of general sales tax. The trade-in credits are excluded from the definition of sales price. The purpose of this exclusion is to effect a reduction in the taxable sales price for consumers.

Legal Citation

R.S. 47:301(13)(a)

Origin

Acts 1989, 2nd Ex. Sess., No. 14

Effective Date

August 1, 1989

Beneficiaries

Any persons or businesses that purchase tangible personal property utilizing trade-ins

Estimated Fiscal Effect

Pertinent transactions are entirely exempt from state sales and use taxes for FYE 6-24 and FYE 6-25.

Estimated Fiscal Effect	
FYE 6-24	FYE 6-25
\$859,000	\$876,000

59. First \$50,000 of New Farm Equipment Used in Poultry Production

This exclusion allows farmers engaged in poultry production relief from the general sales tax on the first \$50,000 of equipment purchased for use in poultry production. The purpose of this exclusion is to extend to poultry farmers similar tax relief extended to other farmers under R.S. 47:305.25.

Legal Citation

R.S. 47:301(13)(c)

Origin

Acts 1991, No. 388

Effective Date

July 8, 1991

Beneficiaries

Poultry farmers

Estimated Fiscal Effect

Pertinent transactions are entirely exempt from state sales and use taxes for FYE 6-24 and FYE 6-25. The estimated fiscal effect is included in number 147, sales tax section.

{ Exclusions }

60. Specialty Mardi Gras Items Purchased or Sold by Certain Organizations

This exclusion allows nonprofit carnival organizations domiciled within Louisiana and participating in a parade sponsored by a carnival organization to sell specialty items to members for fund-raising purposes free from the state and local sales tax.

Legal Citation

R.S. 47:301(13)(1), R.S. 47:305.40

Origin

Acts 2005, No. 410

Effective Date

August 15, 2005

Beneficiaries

Nonprofit carnival organizations

Estimated Fiscal Effect

Pertinent transactions are subject to the full 4.45% state sales tax rate; therefore, there is no estimated tax loss for FYE 6-24 or FYE 6-25.

61. Admissions Charges to Athletic or Entertainment Events of Colleges and Universities

This exclusion allows the tax-free sale of tickets for admission to all athletic or entertainment events by colleges and universities. The purpose of this exclusion is to relieve these educational institutions from the burden of collecting and remitting state sales tax on these transactions.

Legal Citation

R.S. 47:301(14)(b)(i)(aa)

Origin

Acts 1948, No. 9, amended by Acts 1976, No. 481

Effective Date

June 7, 1948

Beneficiaries

Colleges and universities

Estimated Fiscal Effect

Estimated Fiscal Effect	
FYE 6-24	FYE 6-25
\$50,000	\$51,000

{ Exclusions }

62. Admissions Charges to Athletic or Entertainment Events of Elementary and Secondary Schools

This exclusion allows the tax-free sale of tickets for admission to all athletic or entertainment events by elementary and secondary schools. The purpose of this exclusion is to relieve these educational institutions from the burden of collecting and remitting state sales tax on these transactions.

Legal Citation

R.S. 47:301(14)(b)(i)(aa)

Origin

Acts 1948, No. 9, amended by Acts 1976, No. 481

Effective Date

June 7, 1948

Beneficiaries

Elementary and secondary schools

Estimated Fiscal Effect

Pertinent transactions are entirely exempt from state sales and use taxes for FYE 6-24 and FYE 6-25.

Estimated Fiscal Effect	
FYE 6-24	FYE 6-25
\$419,000	\$427,000

63. Membership Fees or Dues of Nonprofit or Civic Organizations

This exclusion allows the tax-free sale of membership dues for access to the facilities of nonprofit civic organizations, such as the Young Men's Christian Association (YMCA), Young Women's Christian Association (YWCA), Catholic Youth Organization (CYO), etc. The purpose of this exclusion is to provide financial assistance to qualifying organizations.

Legal Citation

R.S. 47:301(14)(b)(i)(bb)

Origin

Acts 1948, No. 9, amended by Acts 1976, No. 481

Effective Date

June 7, 1948

Beneficiaries

Certain nonprofit organizations

Estimated Fiscal Effect

Estimated Fiscal Effect	
FYE 6-24	FYE 6-25
\$89,000	\$91,000

{ Exclusions }

64. Admissions to Museums

This exclusion allows tax-free admissions to museums by defining a place of amusement to not include museums. The purpose of this exclusion is to provide financial assistance to museums.

Legal Citation

R.S. 47:301(14)(b)(ii)

Origin

Acts 1989, No. 796, amended by Acts 1991, No. 172

Effective Date

September 3, 1989

Beneficiaries

Museums, which include planetariums, aquariums, and natural history and art museums

Estimated Fiscal Effect

Pertinent transactions are subject to the full 4.45% state sales tax rate; therefore, there is no estimated tax loss for FYE 6-24 or FYE 6-25.

65. Admissions to Places of Amusement at Camp and Retreat Facilities

This provision excludes from the tax certain room rentals at camp and retreat facilities owned and operated by non-profit organizations exempt from federal income tax under Section 501(a) of the Internal Revenue Code as an organization described in Section 501(c)(3) of the Internal Revenue Code. The qualifying room rentals must be associated with the attendance of a function devoted to the nonprofit organization's purposes. Room rentals to persons merely purchasing lodging at the facility do not qualify for the exclusion.

Qualifying nonprofit organizations have a similar exclusion for places of amusement under R.S. 47:301(6)(b).

Legal Citation

R.S. 47:301(14)(b)(iv)

Origin

Acts 1998, No. 40, amended by Acts 2005, No. 377

Effective Date

August 15, 1998

Related Exclusion

R.S. 47:301(6)(b)

Beneficiaries

Qualifying camp and retreat facilities

Estimated Fiscal Effect

Estimated Fiscal Effect	
FYE 6-24	FYE 6-25
\$13,000	\$14,000

{ Exclusions }

66. Repair Services Performed in Louisiana When the Repaired Property is Exported

This exclusion allows Louisiana dealers to repair tangible personal property from other states tax-free, if the property is delivered back to the other state by the Louisiana dealer or by common carrier. The purpose of this exclusion is to allow Louisiana dealers to be competitive with dealers in neighboring states.

Legal Citation

R.S. 47:301(14)(g)(i)(bb)(I)

Origin

Acts 1977, 1st Ex. Sess., No. 17, amended by Acts 2007, No. 173

Effective Date

July 1, 1978

Beneficiaries

Louisiana repair shops located near the boundaries of the neighboring states

Estimated Fiscal Effect

Pertinent transactions are entirely exempt from state sales and use taxes for FYE 6-24 and FYE 6-25.

Estimated Fiscal Effect	
FYE 6-24	FYE 6-25
\$3,566,000	\$3,637,000

67. Repairs, Renovations, or Conversions of Drilling Rigs

This exclusion allows a drilling rig used exclusively for the exploration or development of minerals outside the territorial limits of the state in the outer continental shelf waters to be repaired, renovated or converted without the owner paying sales or use taxes.

Legal Citation

R.S.47:301(14)(g)(iii)

Origin

Acts 2007, No. 173

Effective Date

June 27, 2007

Related Exemption

R.S. 47:305(I)

Beneficiaries

Oilfield companies using drilling rigs exclusively for the exploration or development of minerals outside the territorial limits of the state in the outer continental shelf waters

Estimated Fiscal Effect

Estimated Fiscal Effect	
FYE 6-24	FYE 6-25
\$14,277,000	\$14,562,000

{ Exclusions }

68. Surface Preparation, Coating, and Painting of Certain Aircraft

This exclusion allows Louisiana dealers to perform surface preparation, coating and painting of fixed rotary wing military aircraft or certain certified transport category aircraft tax free. The Federal Aviation Administration registration address of the aircraft must not be in Louisiana. The purpose of this exclusion is to allow Louisiana dealers to be competitive with dealers in neighboring states.

Legal Citation

R.S. 47:301(14)(g)(iv)

Origin

Acts 2017, No. 279

Effective Date

July 1, 2017

Beneficiaries

Louisiana dealers who repair airplanes

Estimated Fiscal Effect

Pertinent transactions are entirely exempt from state sales and use taxes for FYE 6-24 and FYE 6-25.

Estimated Fiscal Effect	
FYE 6-24	FYE 6-25
\$546,000	\$557,000

69. Sales of Platinum, Gold, and Silver Bullion and Numismatic Coins at Certain Trade Shows

This exclusion allows the sales of platinum, gold and silver bullion that is valued solely upon its precious metal content. The exemption applies whether the metal is in coin or ingot form. In addition, the sale of numismatic coins having a sales price of less than \$1,000 or sold at national, statewide, or multi-parish coin trade shows is to be free of the general sales tax. The purpose of this exclusion is to provide for tax-free sales of monetized bullion and numismatic coins.

Legal Citation

R.S. 47:301(16)(b)(ii)

Origin

Acts 1991, No. 292, amended by Acts 2013, No. 396; Acts 2017, No. 340

Effective Date

July 1, 1991

Beneficiaries

Dealers and purchasers of numismatic coins and bullion

Estimated Fiscal Effect

Estimated Fiscal Effect	
FYE 6-24	FYE 6-25
\$4,283,000	\$4,369,000

{ Exclusions }

70. Certain Geophysical Survey Information and Data Analyses

This exclusion allows geophysical information and data provided under a restricted-use agreement to be free of sales tax. This exclusion excludes these transactions from the definition of tangible personal property. These transactions do not constitute an exchange of tangible personal property and are not subject to tax. The purpose of this exclusion is to clarify that tax is not due on geophysical surveys.

Legal Citation

R.S. 47:301(16)(b)(iii)

Origin

Acts 1988, No. 355

Effective Date

July 7, 1988

Beneficiaries

Oil exploration and geophysical survey companies

Estimated Fiscal Effect

Pertinent transactions are entirely exempt from state sales and use taxes for FYE 6-24 and FYE 6-25.

Estimated Fiscal Effect	
FYE 6-24	FYE 6-25
\$20,000	\$20,000

71. Vehicle Repairs Subsequent to Warranty Lapse

This exclusion allows the tax-free sale of a repair of a vehicle that is performed by a licensed motor vehicle dealer which is performed subsequent to the lapse of the applicable warranty on that vehicle and at no charge to the owner. The purpose of this exclusion is to provide financial relief to owners of motor vehicles.

Legal Citation

R.S. 47:301(16)(c)

Origin

Acts 1948, No. 9, amended by Acts 1992, No. 884

Effective Date

June 7, 1948

Beneficiaries

Owners of motor vehicles

Estimated Fiscal Effect

{ Exclusions }

72. Work Products of Certain Professionals

This provision excludes the work product of licensed or regulated professionals under Title 37. The work products of these professionals that are written on paper, stored on magnetic or optical media, or transmitted by electronic device, such as tax returns and wills, that is created in the normal course of business is excluded from the definition of tangible personal property. This exclusion specifically does not apply to work products that consist of the creation, modification, updating, or licensing of computer software. The purpose of this exclusion is to ensure that governmental entities do not attempt to tax the work product of Title 37 professionals.

Legal Citation

R.S. 47:301(16)(e)

Origin

Acts 1998, No. 46

Effective Date

June 24, 1998

Beneficiaries

Professionals licensed or regulated under Title 37

Estimated Fiscal Effect

Pertinent transactions are entirely exempt from state sales and use taxes for FYE 6-24 and FYE 6-25.

Estimated Fiscal Effect	
FYE 6-24	FYE 6-25
\$846,000	\$863,000

73. Pharmaceuticals Administered to Livestock for Agricultural Purposes

This exclusion allows pharmaceuticals to be sold or purchased free from sales tax when administered to livestock that are used for agricultural purposes. Pharmaceuticals must be registered with the Louisiana Department of Agriculture and Forestry to qualify. This exclusion duplicates provisions of other exclusions and exemptions.

Legal Citation

R.S. 47:301(16)(f)

Origin

Acts 2000, No. 33, amended by Acts 2006, No. 41

Effective Date

July 1, 2000

Beneficiaries

Livestock farmers

Estimated Fiscal Effect

Estimated Fiscal Effect	
FYE 6-24	FYE 6-25
\$156,000	\$159,000

{ Exclusions }

74. Used Manufactured Homes and 54 Percent of Cost of New Manufactured Homes

This exclusion provides that used manufactured homes and 54 percent of the cost of new factory built homes can be purchased free from sales tax. A factory built home includes a manufactured home, modular home, mobile home, or residential mobile home with or without a permanent foundation, which includes plumbing, heating, and electrical systems.

Legal Citation

R.S. 47:301(16)(g)

Origin

Acts 2000, No. 30, amended by Acts 2001, No. 1212; Acts 2009, No. 500

Effective Date

July 1, 2001

Beneficiaries

Individuals that purchase new and used manufactured homes

Estimated Fiscal Effect

Pertinent transactions are entirely exempt from state sales and use taxes for FYE 6-24 and FYE 6-25.

Estimated Fiscal Effect	
FYE 6-24	FYE 6-25
\$20,922,000	\$21,340,000

75. Purchases of Certain Custom Computer Software

This exclusion, phased in over four-years, excludes custom computer software from the definition of tangible personal property. The percentage excluded from the cost price of custom software is 25 percent in the first year, increasing by 25 percent each fiscal year until fully exempt on June 30, 2005. In order to be considered "custom computer software," the computer software must require preparation, creation, adaptation, or modification by the vendor in order to be used in a specific work environment or to perform a specific function for the user.

Legal Citation

R.S. 47:301(16)(h), (22) and (23)

Origin

Acts 2002, 1st Ex. Sess., No. 7

Effective Date

July 1, 2002

Beneficiaries

Dealers and consumers of custom computer software

Estimated Fiscal Effect

{ Exclusions }

76. Materials Used Directly in the Collection of Blood

This exclusion allows nonprofit blood banks and blood collection centers to purchase materials used directly in the collection, separation, treatment, testing, and storage of blood free from the general sales tax.

Legal Citation

R.S. 47:301(16)(j)

Origin

Acts 2002, No. 70

Effective Date

July 1, 2002

Beneficiaries

Nonprofit blood banks and blood collection centers

Estimated Fiscal Effect

Pertinent transactions are entirely exempt from state sales and use taxes for FYE 6-24 and FYE 6-25.

Estimated Fiscal Effect	
FYE 6-24	FYE 6-25
\$21,000	\$21,000

77. Apheresis Kits and Leuko Reduction Filters

This exclusion allows nonprofit blood banks and blood collection centers to purchase apheresis kits and leuko reduction filters free from the general sales tax.

Legal Citation

R.S. 47:301(16)(k)

Origin

Acts 2002, No. 71

Effective Date

July 1, 2002

Beneficiaries

Nonprofit blood banks and blood collection centers

Estimated Fiscal Effect

Pertinent transactions are entirely exempt from state sales and use taxes for FYE 6-24 and FYE 6-25. The estimated fiscal effect is negligible.

{ Exclusions }

78. Other Constructions Permanently Attached to the Ground

This exclusion alters for state and local sales and use tax administration purposes only, the Louisiana Civil Code classification of "other constructions" as movable property when there is no unity of ownership between the other constructions and the lands on which they are located. Effective March 25, 2004, "other constructions" will be treated as immovable property when permanently attached to the land, regardless of the ownership of the land for sales and use tax administration purposes only. Persons constructing, selling, leasing, renting, or repairing "other constructions" that are permanently attached to the ground must treat those constructions as any other immovable property. Sales or use tax will be owed on their acquisition prices of materials that they acquire for the construction of or for providing repairs to property.

Legal Citation

R.S. 47:301(16)(l)

Origin

Acts 2004, 1st Ex. Sess., No. 6

Effective Date

March 25, 2004

Beneficiaries

Persons owning other constructions and not the land on which they are located

Estimated Fiscal Effect

Pertinent transactions are entirely exempt from state sales and use taxes for FYE 6-24 and FYE 6-25.

Estimated Fiscal Effect	
FYE 6-24	FYE 6-25
\$34,181,000	\$34,864,000

79. Purchases by Motor Vehicle Manufacturers

This exclusion allows motor vehicles manufacturers to make purchases of machinery and equipment without the payment of sales or use taxes.

Legal Citation

R.S.47:301(16)(m)

Origin

Acts 2007, No. 1

Effective Date

May 31, 2007

Beneficiaries

Motor vehicle manufacturers with a North American Industry Classification System (NAICS) code beginning with 3361

Estimated Fiscal Effect

Pertinent transactions are entirely exempt from state sales and use taxes for FYE 6-24 and FYE 6-25. The estimated fiscal effect is included in number 11, sales tax section.

{ Exclusions }

80. Purchases by Glass Manufacturers

This exclusion allows glass manufacturers to make purchases of qualifying machinery and equipment without the payment of sales or use taxes.

Legal Citation

R.S. 47:301(16)(m)(i)

Origin

Acts 2009, No. 459

Effective Date

July 1, 2009

Beneficiaries

Glass manufacturers with a North American Industry Classification System (NAICS) code of 327213

Estimated Fiscal Effect

Pertinent transactions are entirely exempt from state sales and use taxes for FYE 6-24 and FYE 6-25. The estimated fiscal effect is included in number 11, sales tax section.

81. Purchases of Machinery and Equipment by Owners of Certain Radio Stations

This exclusion allows the owners of certain radio stations to make purchases of machinery and equipment without the payment of sales or use taxes.

Legal Citation

R.S. 47:301(16)(n)

Origin

Acts 2007, No. 339

Effective Date

July 1, 2007

Beneficiaries

Owners of certain radio stations

Estimated Fiscal Effect

{ Exclusions }

82. Purchases of Machinery and Equipment by Certain Utilities

This exclusion allows certain utilities assigned North American Industry Classification Systems (NAICS) Sector 22111, electric power generation, to purchase machinery and equipment without the payment of sales or use tax.

Legal Citation

R.S. 47:301(16)(o)(i) and (ii)

Origin

Acts 2007, No. 427

Effective Date

July 1, 2008

Beneficiaries

Certain utilities assigned NAICS Sector 22111

Estimated Fiscal Effect

Pertinent transactions are entirely exempt from state sales and use taxes for FYE 6-24 and FYE 6-25.

Estimated Fiscal Effect	
FYE 6-24	FYE 6-25
\$493,000	\$502,000

83. Sales of Newspapers

This exclusion allows the tax-free sale of newspapers. As a result of the court case *Arkansas Writers' Project, Inc., v. Charles D. Ragland,* 481 U.S. 221 (1987). The definition of newspapers has been expanded to include general information publications with second-class mailing privileges, which includes various magazines.

Legal Citation

R.S. 47:301(16)(p)

Origin

Acts 2007, No. 480

Effective Date

July 1, 2008

Related Provision

R.S. 47:305(D)(1)(e) provided a related exemption. That exemption was repealed effective July 1, 2008.

Beneficiaries

Consumers who purchase newspapers and magazines

Estimated Fiscal Effect

{ Exclusions }

84. Donations to Certain Schools

This exclusion allows a retailer to donate resale inventory to certain schools without having to pay use tax on the donated property. The school must be a school of higher education. The purpose of this exclusion is to encourage the donation of resale inventory to certain schools.

Legal Citation

R.S. 47:301(18)(a)(i)

Origin

Acts 1987, No. 326, amended by Acts 1998, No. 22; Acts 2000, No. 44

Effective Date

July 1, 1987

Beneficiaries

Retailers that donate to schools and the schools that receive the donations

Estimated Fiscal Effect

Pertinent transactions are entirely exempt from state sales and use taxes for FYE 6-24 and FYE 6-25.

Estimated Fiscal Effect	
FYE 6-24	FYE 6-25
\$511,000	\$521,000

85. Use Tax on Residue or Byproducts Consumed by the Producer

This exclusion excludes from the definition of "use" any residue or by-product created as part of a manufacturing/refining process, except refinery gas, which is used by the producer of the property. Sales of refinery gas are subject to tax under R.S. 47:301(13)(d).

Legal Citation

R.S. 47:301(18)(d)(ii)

Origin

Acts 1996, No. 29, amended Acts 2005, No. 458

Effective Date

July 2, 1996

Beneficiaries

Manufacturers or refineries of residue and byproducts that are produced as part of their process

Estimated Fiscal Effect

{ Exclusions }

86. Miscellaneous Telecommunications Services

This exclusion provides that services for resale, ancillary charges separately stated, taxes collected by the seller from the purchaser, telecommunication services among an affiliated group as provided by 26 U.S.C. 1504 and non-telecommunication property or services separately stated are not subject to the sales tax imposed upon telecommunications under R.S. 47:301.1.

Legal Citation

R.S. 47:301.1(B)(2)(a), (b), (c), (e) and (f)

Origin

Acts 1990, No. 388, amended by Acts 1998, No. 58; Acts 2001, No. 1175

Effective Date

August 1, 1990

Beneficiaries

All persons or companies using telecommunication services

Estimated Fiscal Effect

Pertinent transactions are entirely exempt from state sales and use taxes for FYE 6-24 and FYE 6-25. The Department is unable to estimate the fiscal effect; there is no reporting requirement for the data.

87. Telecommunications Services Through Coin-Operated Telephones

This exclusion allows communication through coin-operated telephones to be excluded from the telecommunication tax under general sales tax. The charges for the use of coin-operated telephones are excluded from the definition of telecommunication services. The purpose of this exclusion is to prohibit the taxation of coin-operated telephone calls.

Legal Citation

R.S. 47:301.1(B)(2)(d)

Origin

Acts 1990, No. 388

Effective Date

August 1, 1990

Beneficiaries

People who use coin-operated telephones

Estimated Fiscal Effect

Pertinent transactions are entirely exempt from state sales and use taxes for FYE 6-24 and FYE 6-25. The Department is unable to estimate the fiscal effect; there is no reporting requirement for the data.

{ Exclusions }

88. Interstate Telecommunications Services Purchased by Defined Call Centers

This exemption allows defined call centers to purchase interstate telecommunications services free from the general sales tax for the period April 1, 2001, through June 30, 2003. Effective July 1, 2003, call centers will be subject to the telecommunications tax for interstate communication services, with a limitation of \$25,000 per year for "direct pay" holders. This exemption will not apply to call centers purchasing mobile telecommunication services.

The purpose of this exclusion is to prohibit the taxation of interstate telecommunications services when purchased by a defined call center.

Legal Citation

R.S. 47:301.1(D)

Origin

Acts 2000, No. 22, amended by Acts 2001, No. 1175

Effective Date

April 1, 2001

Beneficiaries

Defined call centers

Estimated Fiscal Effect

Pertinent transactions are subject to 2.45%, the full state sales tax rate for telecommunications; therefore, there is no estimated tax loss for FYE 6-24 or FYE 6-25.

89. Advertising Services

This exclusion allows advertising services by an advertising agency to be free from state and local sales or use tax. This exclusion applies to advertising services and to tangible personal property sold if advertising services constitute a major part of the tangible personal property produced. It does not apply to the transfer of mass-produced advertising items by an advertising business that involves furnishing minimal services by the advertising business. Pure advertising services were never considered to be taxable. The purpose of this exclusion was to clarify the taxability of advertising services and the property transferred to clients.

Legal Citation

R.S. 47:302(D)

Origin

Acts 1987, No. 869

Effective Date

January 1, 1982

Beneficiaries

Advertising agencies and their customers

Estimated Fiscal Effect

Estimated Fiscal Effect	
FYE 6-24	FYE 6-25
\$1,829,000	\$1,866,000

{ Exemptions }

90. Purchases by Nonprofit Electric Cooperatives

This exemption allows nonprofit electric cooperatives to purchase tangible property without the payment of sales tax. The purpose of this exemption is to assist in providing electrical-utility service to rural areas, since investor-owned utility companies are not allowed a comparable exemption.

Legal Citation

R.S. 12:425

Origin

Acts 1940, No. 266, amended by Acts 1968, No. 105

Effective Date

July 21, 1940

Beneficiaries

Rural electric cooperatives

Estimated Fiscal Effect

Pertinent transactions are entirely exempt from state sales and use taxes for FYE 6-24 and FYE 6-25.

Estimated Fiscal Effect	
FYE 6-24	FYE 6-25
\$1,115,000	\$1,137,000

91. Purchases by a Public Trust

This exemption allows bulk purchases of materials, supplies, vehicles, and equipment by a public trust free of general sales tax. The purchases must be made on behalf of the public trust. The purpose of this exemption is to provide assistance to public entities.

Legal Citations

R.S. 38:2212.4

Origin

Acts 1989, No. 780 (Redesignated from R.S. 38:2212.3 to R.S. 38:2212.4 pursuant to Acts 1999 No. 768.)

Effective Date

July 9, 1989

Beneficiaries

Public trusts

Estimated Fiscal Effect

{ Exemptions }

92. Sales by State-Owned Domed Stadiums and Baseball Facilities

This exemption allows tax-free sales to be made within state-owned domed stadiums with a seating capacity of at least 70,000 or has a seating capacity of at least 12,500 located in a parish with population of between 185,000 and 250,000, or any open baseball site that has a seating capacity of at least 10,000 and has a professional sports franchise that participates in Class Triple-A professional baseball. This exemption covers sales of souvenirs and refreshments, parking fees, and guided tours. This exemption does not extend to sales of tangible personal property through trade shows or similar events. The purpose of this exemption is to provide financial assistance to qualifying stadiums.

Legal Citations

R.S. 39:467

Origin

Acts 1985, No. 2, amended by Acts 2005, No. 391; Acts 2009, No. 464 amended by Acts 2016, 2nd Ex. Session, No. 13

Effective Date

May 23, 1985

Beneficiaries

Certain state-owned domed stadiums and baseball sites and the vendors operating within them

Estimated Fiscal Effect

Pertinent transactions are entirely exempt from state sales and use taxes for FYE 6-24 and FYE 6-25.

Estimated Fiscal Effect	
FYE 6-24	FYE 6-25
\$151,000	\$154,000

93. Sales by Certain Publicly-Owned Facilities

This exemption allows tax-free sales by certain publicly-owned facilities. This exemption applies to any qualified facility owned by any state or local political subdivision. In order to qualify, the local taxing authorities must provide a similar exemption from all local sales taxes. The exemption covers sales of souvenirs and refreshments, parking fees, and guided tours. The exemption does not extend to sales of tangible personal property through trade shows or similar events. The purpose of this exemption is to provide financial assistance to qualifying facilities.

Legal Citations

R.S. 39:468

Origin

Acts 1985, No. 2, amended by Acts 2016, 2nd Ex. Session, No. 13

Effective Date

May 23, 1985

Beneficiaries

Certain publicly-owned facilities and the vendors operating within them

Estimated Fiscal Effect

Estimated Fiscal Effect	
FYE 6-24	FYE 6-25
\$914,000	\$933,000

{ Exemptions }

94. Boats, Vessels, and Other Water Craft as Demonstrators

This exemption adds new boats, vessels, and other water craft to the sales tax exemption for demonstrators. It allows new and used boat dealers to remove boats, vessels, and other water craft from inventory for demonstration purposes without being subject to the general sales tax. To qualify for the exemption, the boat, vessel, or watercraft must be registered in the dealer's name and must not be used on more than six consecutive days or more than 12 days in any calendar month.

Legal Citation

R.S. 47:303(D)(1), R.S. 47:305(D)(1)(i) & (H)

Origin

Acts 2009, No. 442, amended by Acts 2019, No. 102

Effective Date

July 1, 2009

Beneficiaries

Boat and other water craft dealers

Estimated Fiscal Effect

Pertinent transactions are entirely exempt from state sales and use taxes for FYE 6-24 and FYE 6-25. The estimate fiscal effect is negligible.

95. Purchases of Off-Road Vehicles by Certain Buyers Domiciled in Another State

This exemption allows purchasers to purchase off-road vehicles without paying sales or use tax. The purchaser must submit proof that they are domiciled in another state and provide a signed affidavit that tax has been paid or will be paid on the off-road vehicle in the state in which they are domiciled within 60 days after the date of purchase or delivery, whichever is later. This exemption only applies if the state in which the buyer is domiciled also provides a similar exemption.

Legal Citation

R.S.47:303(E)(1), R.S. 47:304(A), R.S. 47:305.56

Origin

Acts 2007, No. 291

Effective Date

October 7, 2007

Beneficiaries

Purchasers of off-road vehicles who are domiciled in another state that provides a similar exemption

Estimated Fiscal Effect

{ Exemptions }

96. Sales of Farm Products Direct from the Farm

This exemption allows the tax-free sale of livestock, poultry, and other farm products if sold directly by the producer. This exemption includes sales by farmers, livestock producers, nurserymen, and other producers of farm products. Most sales by qualified producers are to wholesalers, but some producers sell their products directly to the consumer. The purpose of this exemption is to relieve the producer of the burden for charging and remitting sales tax.

Legal Citation

R.S. 47:305(A)(1)

Origin

Acts 1948, No. 9

Effective Date

June 7, 1948

Beneficiaries

Producers of farm products

Estimated Fiscal Effect

Pertinent transactions are entirely exempt from state sales and use taxes for FYE 6-24 and FYE 6-25.

Estimated Fiscal Effect	
FYE 6-24	FYE 6-25
\$5,890,000	\$6,008,000

97. Livestock Sold at Market and Racehorses Claimed at Races in Louisiana

This exemption allows for the tax-free purchase of livestock sold at public sales sponsored by breeders' or registry associations or livestock auction markets. This exemption also applies to racehorses entered in races and claimed (sold) at any meet held in Louisiana. The purpose of this exemption is to provide financial assistance to the breeders' association, registry associations, racetracks, and public sales of livestock.

Legal Citation

R.S. 47:305(A)(2)

Origin

Acts 1979, No. 796

Effective Date

September 7, 1979

Beneficiaries

Racetracks and breeding and registry associations

Estimated Fiscal Effect

Estimated Fiscal Effect	
FYE 6-24	FYE 6-25
\$1,629,000	\$1,662,000

{ Exemptions }

98. Feed and Feed Additives for Animals Held for Business Purposes

This exemption allows tax-free sales of feed and feed additives for the purpose of sustaining animals primarily for business use. The exemption does not apply to food for pets or hunting dogs. The purpose of this exemption is to provide financial relief from the use tax imposed on feed for animals held for business purposes.

Legal Citation

R.S. 47:305(A)(4)(a)

Origin

Acts 1986, No. 677

Effective Date

August 30, 1986

Beneficiaries

Persons or companies that feed animals for business use

Estimated Fiscal Effect

Pertinent transactions are entirely exempt from state sales and use taxes for FYE 6-24 and FYE 6-25.

Estimated Fiscal Effect	
FYE 6-24	FYE 6-25
\$1,388,000	\$1,416,000

99. Materials Used in the Production or Harvesting of Crawfish

This exemption allows tax-free sales of materials, supplies, equipment, fuel, and related items, other than vessels, when used in the production or harvesting of crawfish. This exemption is not limited to commercial farmers. The exemption includes a good faith clause that requires the vendor to use due care when accepting this exemption certificate. The purpose of this exemption is to provide financial assistance to crawfish farmers.

Legal Citation

R.S. 47:305(A)(5)(a)

Origin

Acts 1987, No. 364; Acts 2009, No. 455

Effective Date

September 1, 1987

Beneficiaries

Producers and harvesters of crawfish

Estimated Fiscal Effect

Estimated Fiscal Effect	
FYE 6-24	FYE 6-25
\$232,000	\$236,000

{ Exemptions }

100. Bait and Feed Used in the Production or Harvesting of Crawfish

This exemption allows tax-free sales of bait and feed when used in the production or harvesting of crawfish. This exemption is not limited to commercial farmers. The exemption includes a good faith clause that requires the vendor to use due care when accepting this exemption certificate. The purpose of this exemption is to provide financial assistance to crawfish farmers.

Legal Citation

R.S. 47:305(A)(5)(b)

Origin

Acts 1987, No. 364; Acts 2009, No. 455

Effective Date

September 1, 1987

Beneficiaries

Producers and harvesters of crawfish

Estimated Fiscal Effect

Pertinent transactions are entirely exempt from state sales and use taxes for FYE 6-24 and FYE 6-25.

Estimated Fiscal Effect	
FYE 6-24	FYE 6-25
\$846,000	\$863,000

101. Materials Used in the Production or Harvesting of Catfish

This exemption allows tax-free sales of materials, supplies, equipment, fuel, bait, and related items, other than vessels, when used in the production or harvesting of catfish. This exemption is not limited to commercial farmers. The exemption includes a good faith clause that requires the vendor to use due care when accepting this exemption certificate. The purpose of this exemption is to provide financial assistance to catfish farmers.

Legal Citation

R.S. 47:305(A)(6)

Origin

Acts 1988, No. 948

Effective Date

September 1, 1988

Beneficiaries

Producers and harvesters of catfish

Estimated Fiscal Effect

Estimated Fiscal Effect	
FYE 6-24	FYE 6-25
\$64,000	\$65,000

{ Exemptions }

102. Farm Products Produced and Used by the Farmer

This exemption allows farmers and their families to consume the products, grown primarily to be sold, without paying a use tax. The exemption applies to livestock, poultry, and agricultural products. The purpose of this exemption is to provide financial assistance to farmers.

Legal Citation

R.S. 47:305(B)

Origin

Acts 1948, No. 9

Effective Date

June 7, 1948

Beneficiaries

Farmers and their families

Estimated Fiscal Effect

Pertinent transactions are entirely exempt from state sales and use taxes for FYE 6-24 and FYE 6-25.

Estimated Fiscal Effect	
FYE 6-24	FYE 6-25
\$15,605,000	\$15,917,000

103. Sales of Gasoline (not subject to motor fuels tax)

This exemption allows the sale of gasoline to be exempt when sold in Louisiana. La. Const. Art. VII §27 extends an exclusion for gasoline sold that has been subject to a Louisiana road use tax [See number 217, Sales Tax Section.] This exemption exempts gasoline sold when the road use tax has not been levied. The purpose of this exemption is to reduce the tax due by consumers.

Legal Citation

R.S. 47:305(D)(1)(a)

Origin

Acts 1948, No. 9

Effective Date

June 7, 1948

Beneficiaries

Consumers of gasoline for off-road use

Estimated Fiscal Effect

{ Exemptions }

104. Sales of Steam - Nonresidential

This exemption allows the tax-free sale of steam. The purpose of this exemption is to provide tax relief to industrial users of steam.

Legal Citation

R.S. 47:305(D)(1)(b)

Origin

Acts 1948, No. 9

Effective Date

June 7, 1948

Beneficiaries

Industrial users of steam

Estimated Fiscal Effect

Pertinent transactions are subject to a 2% state sales tax rate for FYE 6-24 and FYE 6-25. The estimated fiscal effect is included in number 106, sales tax section.

105. Steam Used in Processing of Raw Agricultural Product

This exemption allows the tax free purchase of steam produced through the processing of a raw agricultural product used in a facility predominately and directly engaged in the processing of an agricultural product, by a manufacturer as defined in R.S. 47:301(3)(i)(ii)(bb) based on being assigned a North American Industry Classification System Code within the agricultural, forestry, fishing, and hunting Sector 11.

Legal Citation

R.S. 47:305(D)(1)(b)

Origin

Act 2018, 3rd Ex. Session, No. 1

Effective Date

July 1, 2018

Beneficiaries

Manufacturers assigned a NAICS Sector code of 11

Estimated Fiscal Effect

Pertinent transactions are entirely exempt from state sales and use taxes for FYE 6-24 and FYE 6-25. The estimated fiscal effect is negligible.

{ Exemptions }

106. Sales of Water - Nonresidential

This exemption allows the tax-free sale of water sold other than in containers. The purpose of this exemption is to benefit the nonresidential users of water utility services.

Legal Citation

R.S. 47:305(D)(1)(c)

Origin

Acts 1948, No. 9

Effective Date

June 7, 1948

Beneficiaries

Nonresidential users of water utility services

Estimated Fiscal Effect

Pertinent transactions are subject to a 2% state sales tax rate for FYE 6-24 and FYE 6-25.

Estimated Fiscal Effect	
FYE 6-24	FYE 6-25
\$10,555,000	\$10,766,000

107. Sales of Electric Power or Energy - Nonresidential

This exemption allows the tax free sale of electric power or energy and any materials or energy sources used to fuel the generation of electric power for resale or used by an industrial manufacturing plant for self-consumption or cogeneration. As the sale of electricity for residential use is constitutionally protected, this exemption benefits the nonresidential users of electrical utility services.

Legal Citation

R.S. 47:305(D)(1)(d)

Origin

Acts 1948, No. 9, amended by Acts 1980, No. 159; Acts 1984, No. 183

Effective Date

June 7, 1948

Beneficiaries

Industrial users of electric power or energy

Estimated Fiscal Effect

Pertinent transactions are subject to a 2% state sales tax rate for FYE 6-24 and FYE 6-25.

Estimated Fiscal Effect	
FYE 6-24	FYE 6-25
\$263,801,000	\$269,077,000

{ Exemptions }

108. Sale and Purchase of Electricity for Use in Production Activity of Stripper Wells

This exemption allows the tax-free sale and purchase of electricity as provided in R.S. 47:305(D)(1)(d) for use in production activity subject to the payment of state severance tax on production from a stripper well pursuant to R.S. 47:633(7)(c)(i) and (ii)(aa) and (bb).

Legal Citation

R.S. 47:305(D)(1)(d)

Origin

Act 2018, 3rd Ex. Session, No. 1

Effective Date

July 1, 2018

Beneficiaries

Producers with wells certified as stripper wells used in the production of oil

Estimated Fiscal Effect

Pertinent transactions are entirely exempt from state sales and use taxes for FYE 6-24 and FYE 6-25. The estimated fiscal effect is negligible.

109. Sales of Fertilizers and Containers to Farmers

This exemption allows tax-free sales of fertilizers and containers for farm products if sold directly to the commercial farmer. Fertilizers and containers are exempt as a resale item under R.S. 47:301(10)(a). The purpose of this exemption is to clarify that fertilizers and containers are not taxable as a raw material.

Legal Citation

R.S. 47:305(D)(1)(f)

Origin

Acts 1948, No. 9

Effective Date

June 7, 1948

Beneficiaries

Commercial farmers

Estimated Fiscal Effect

Pertinent transactions are entirely exempt from state sales and use taxes for FYE 6-24 and FYE 6-25. The estimated fiscal effect is included in number 125, sales tax section.

{ Exemptions }

110. Sales of Natural Gas - Nonresidential

This exemption allows tax-free sales of natural gas. The purpose of this exemption is to provide financial assistance to nonresidential consumers of natural gas.

Legal Citation

R.S. 47:305(D)(1)(g)

Origin

Acts 1948, No. 9, amended by Acts 1985, No. 258; Acts 1990, Act 476

Effective Date

June 7, 1948

Beneficiaries

Nonresidential consumers of natural gas

Estimated Fiscal Effect

Pertinent transactions are subject to a 2% state sales tax rate for FYE 6-24 and FYE 6-25. The estimated fiscal effect is included in number 107, sales tax section.

111. Energy Sources Used as Boiler Fuel, Except Refinery Gas

This provision allows an exemption for all energy sources to be used as boiler fuel, except refinery gas. The use of residual or byproducts created or derived from the processing of a raw material would be excluded from the sales tax only when used by the producer. The purpose of this exemption is to provide a benefit to industries utilizing boilers in their operations.

Legal Citation

R.S. 47:305(D)(1)(h)

Origin

Acts 1973, Ex. Sess., No. 13, amended by Acts 1996, No. 29; Acts 1998, No. 21; Acts 2000, No. 28; Acts 2002, No. 4

Effective Date

January 1, 1974

Comparable Provision

R.S.47:301(18)(d)(ii)

Beneficiaries

Any business that uses an energy source as a boiler fuel, except residual or byproducts or refinery gas

Estimated Fiscal Effect

Pertinent transactions are subject to a 2% state sales tax rate for FYE 6-24 and FYE 6-25. The estimated fiscal effect is included in number 107, sales tax section.

{ Exemptions }

112. Trucks, Automobiles, and New Aircraft Removed from Inventory for Use as Demonstrators

This exemption allows dealers of new trucks, new automobiles, new aircraft, and new motorcycles withdrawn from stock or kept in a dealer's inventory by a factory authorized dealer to be used as a demonstrator. This exemption also allows new or used motor vehicle dealers of used trucks and used automobiles withdrawn from stock or kept in dealer's inventory to be used as a demonstrator. Demonstrator units are required to be on the dealers' premises during regular business hours to qualify for the exemption. The purpose of this exemption is to provide financial assistance to truck, automobile, motorcycle and aircraft dealers.

Legal Citation

R.S. 47:305(D)(1)(i)

Origin

Acts 1962, No. 182, amended by Acts 1974, No. 186; Acts 1987, No. 847; Acts 2019, No. 102

Effective Date

August 1, 1962

Beneficiaries

Truck, automobile, and aircraft dealers

Estimated Fiscal Effect

Pertinent transactions are entirely exempt from state sales and use taxes for FYE 6-24 and FYE 6-25. The estimated fiscal effect is negligible.

113. Orthotic and Prosthetic Devices

This exemption allows tax-free sales of orthotic devices, including prescription eyeglasses, contact lenses, hearing aids, prosthetics, wheelchairs and wheelchair lifts when prescribed by physicians, optometrists or licensed chiropractors for personal consumption or use. The purpose of this exemption is to provide financial assistance to persons requiring these types of devices.

Legal Citation

R.S. 47:305(D)(1)(k)(i)

Origin

Acts 1973, Ex. Sess. No. 13, amended by Acts 1974, No. 186 and 627; Acts 2007, No. 463; Acts 2015, No. 468

Effective Date

January 1, 1974

Beneficiaries

Persons requiring orthotic and prosthetic devices, eyeglasses, contact lenses and wheelchairs

Estimated Fiscal Effect

Estimated Fiscal Effect	
FYE 6-24	FYE 6-25
\$7,878,000	\$8,035,000

{ Exemptions }

114. Ostomy, Colostomy, Ileostomy, and Other Appliance Devices

This exemption allows tax-free sales of ostomy, ileostomy, colostomy devices and any other appliance including catheters or any related items which is required as the result of any surgical procedure by which an artificial opening is created in the human body for the elimination of natural waste. The purpose of this exemption is to provide financial assistance to persons requiring these types of devices.

Legal Citation

R.S. 47:305(D)(1)(l)

Origin

Acts 1979, No. 145

Effective Date

January 1, 1986

Beneficiaries

Persons requiring ostomy, colostomy, ileostomy, and other such devices

Estimated Fiscal Effect

Pertinent transactions are entirely exempt from state sales and use taxes for FYE 6-24 and FYE 6-25.

Estimated Fiscal Effect	
FYE 6-24	FYE 6-25
\$151,000	\$154,000

115. Patient Aids for Home Use When Prescribed by a Physician

This exemption allows tax-free sales of patient aids prescribed by a physician or a licensed chiropractor for home use. The purpose of this exemption is to provide financial assistance to persons requiring these types of devices.

Legal Citation

R.S. 47:305(D)(1)(m)

Origin

Acts 1974, No. 186, amended by Acts 1985, No. 901

Effective Date

January 1, 1975

Beneficiaries

Persons requiring patient aids that are prescribed by a physician or licensed chiropractor

Estimated Fiscal Effect

{ Exemptions }

116. Medical Devices Used by Patients Under the Supervision of a Physician

This exemption allows tax-free sales of medical devices used exclusively by the patient in the medical treatment of various diseases. It also includes medical devices administered exclusively to the patient by a physician, nurse, or other health care professional or health care facility in the medical treatment of various diseases under the supervision of and prescribed by a licensed physician. The purpose of this exemption is to provide financial relief to persons requiring medical treatment of various diseases.

Legal Citation

R.S. 47:305(D)(1)(s)

Origin

Acts 1998, No. 38

Effective Date

June 24, 1998

Beneficiaries

Persons requiring medical treatment of various diseases

Estimated Fiscal Effect

Pertinent transactions are entirely exempt from state sales and use taxes for FYE 6-24 and FYE 6-25.

Estimated Fiscal Effect	
FYE 6-24	FYE 6-25
\$46,439,000	\$47,368,000

117. Restorative Materials Used by Dentists

This exemption allows tax-free sales of restorative materials utilized by or prescribed by dentists in the treatment of dental or health care diseases. It includes all orthotic devices, prosthetic devices, prostheses and all dental devices used exclusively by the patient or administered exclusively to the patient by a dentist or dental hygienist in connection with dental or health care treatment. The purpose of this exemption is to provide financial relief to persons requiring dental treatment of various diseases.

Legal Citation

R.S. 47:305(D)(1)(t)

Origin

Acts 1991, No. 1065, amended by Acts 2002, No. 72

Effective Date

January 1, 1992

Beneficiaries

Persons requiring dental treatment

Estimated Fiscal Effect

Estimated Fiscal Effect	
FYE 6-24	FYE 6-25
\$676,000	\$690,000

{ Exemptions }

118. Adaptive Driving Equipment and Motor Vehicle Modification

This provision allows for the tax-free purchase of adaptive driving equipment and modifications to motor vehicles when prescribed by a physician, a licensed chiropractor, or a driver rehabilitation specialist licensed by the state. The purpose of this exemption is to provide financial assistance to persons requiring special driving equipment.

Legal Citation

R.S. 47:305(D)(1)(u)

Origin

Acts 1998, No. 37

Effective Date

June 24, 1998

Beneficiaries

Persons requiring specialized driving equipment

Estimated Fiscal Effect

Pertinent transactions are entirely exempt from state sales and use taxes for FYE 6-24 and FYE 6-25. The estimated fiscal effect is negligible.

119. Sales of Food by Certain Institutions

This exemption allows tax-free sales of food to staff and students of educational institutions, the staff and patients of hospitals and mental institutions and boarders in rooming houses, and similar institutions if the facility does not serve food to the general public and the meals are consumed on the premises. The purpose of this exemption is to provide financial relief to the staff and patients/boarders of certain institutions. In 2013, the statute was amended to exempt the sales of meals to the staff and residents of nursing homes, adult residential care providers, and continuing care retirement communities.

Legal Citations

R.S. 47:305(D)(2)

Origin

Acts 1973 Ex. Sess., No. 13, amended by Acts 2009, No. 473; Acts 2013, No. 271

Effective Date

January 1, 1974

Beneficiaries

Certain institutions

Estimated Fiscal Effect

Estimated Fiscal Effect	
FYE 6-24	FYE 6-25
\$538,000	\$549,000

{ Exemptions }

120. Sales of Bakery Products for Home Consumption

This exemption allows the sale of bakery products sold for consumption in the home to be tax free. The exemption applies whether the sale of the bakery product occurs in grocery stores, bakeries or donut shops that have facilities for consumption of food on the premises. The purpose of this exemption is to allow Louisiana donut shops to be competitive with other food for home consumption dealers.

Legal Citations

R.S. 47:305(D)(3)(b)

Origin

Acts 2015, No. 102

Effective Date

July 1, 2015

Beneficiaries

Louisiana donut shops

Estimated Fiscal Effect

Pertinent transactions are subject to the full 4.45% state sales tax rate; therefore, there is no estimated tax loss for FYE 6-24 or FYE 6-25.

121. Fees Paid by Radio and Television Broadcasters for the Rights to Broadcast Film, Video, and Tapes

This exemption allows the tax-free sale of the rights to broadcast copyrighted material. The purpose of this exemption is to provide financial assistance to broadcasters.

Legal Citation

R.S. 47:305(F)

Origin

Acts 1972, No. 234

Effective Date

July 26, 1972

Beneficiaries

Radio and television broadcasters

Estimated Fiscal Effect

{ Exemptions }

122. Kidney Dialysis Machines, Parts, and Supplies for Home Use When Prescribed by a Physician

This exemption allows the tax-free purchase or rental of kidney dialysis machines, parts, and supplies prescribed by a physician for home use. The purpose of this exemption is to provide financial assistance to persons requiring the use of a kidney dialysis machine

Legal Citation

R.S. 47:305(G)

Origin

Act 1975, No. 200

Effective Date

September 12, 1975

Beneficiaries

Persons requiring kidney dialysis machines, parts, and supplies that are prescribed by a physician

Estimated Fiscal Effect

Pertinent transactions are entirely exempt from state sales and use taxes for FYE 6-24 and FYE 6-25.

Estimated Fiscal Effect	
FYE 6-24	FYE 6-25
\$102,000	\$104,000

123. Sales of 50-Ton Vessels and New Component Parts and Sales of Certain Materials and Services to Vessels Operating in Interstate Commerce

This exemption allows the purchase of materials, equipment, and machinery that become component parts of ships, vessels, and barges with a 50-ton and over load displacement and the sale of qualifying ships, vessels, and barges to be exempt from sales tax. Drilling ships and barges are also exempt. This exemption also allows ships or vessels operating exclusively in foreign or interstate coastwise commerce to purchase materials and supplies, repair services, and laundry services tax free. The purpose of this exemption is to make Louisiana boat builders and boat-service businesses competitive with similar companies in other states.

Legal Citation

R.S. 47:305.1

Origin

Acts 1959, No. 51, amended by Acts 2002, No. 40 and 41; Acts 2006 1st ext. sess., No. 34

Effective Date

June 29, 1959

Beneficiaries

Builders of 50-ton and over ships, vessels, and barges and owners of ships, vessels and barges that operate in foreign or interstate commerce

Estimated Fiscal Effect

Estimated Fiscal Effect	
FYE 6-24	FYE 6-25
\$13,833,000	\$14,110,000

{ Exemptions }

124. Sales of Insulin

This exemption allows tax-free sales of nonprescription insulin when used by consumers. Insulin when prescribed by a physician is excluded from tax under the Art. VII, Sec. 2.2 of the Louisiana Constitution. The purpose of this exemption is to provide financial assistance to persons requiring insulin.

Legal Citation

R.S. 47:305.2

Origin

Acts 1974, No. 183

Effective Date

January 1, 1975

Beneficiaries

Persons requiring insulin

Estimated Fiscal Effect

Pertinent transactions are subject to the full 4.45% state sales tax rate; therefore, there is no estimated tax loss for FYE 6-24 and FYE 6-25.

125. Sales of Seeds for Planting Crops

This exemption allows the tax-free sales of seeds to commercial farmers. Commercial farmers include those who grow crops for sale, as well as those who grow crops for live-stock, poultry, fish, and dairy animals. Seeds purchased by commercial farmers were already exempt as a raw material under R.S.47:301(10)(e). The purpose of this exemption is to clarify that seeds are not taxable.

Legal Citation

R.S. 47:305.3

Origin

Acts 1960, No. 427

Effective Date

July 27, 1960

Duplicate Provision

R.S. 47:301(10)(e)

Beneficiaries

Commercial farmers

Estimated Fiscal Effect

Estimated Fiscal Effect	
FYE 6-24	FYE 6-25
\$28,625,000	\$29,197,000

{ Exemptions }

126. Sales of Utilities to Commercial Farmers for On-Farm Storage

This exemption allows a commercial farmer to purchase utilities such as water, electricity and steam, free of state sales tax, when used for on-farm storage. The storage must be separately metered and contain raw agricultural commodities for the production of crops or animals prior to the first point of sale.

Legal Citation

R.S. 47:305.4

Origin

Acts 2021, No. 53

Effective Date

June 4, 2021

Beneficiaries

Commercial Farmers

Estimated Fiscal Effect

Pertinent transactions are entirely exempt from state sales and use taxes for FYE 6-24 and FYE 6-25. The estimated fiscal effect is negligible.

127. Sales of Admission Tickets by Little Theater Organizations

This exemption allows the tax-free sale of Little Theater organization tickets. The purpose of this exemption is to provide financial assistance to qualifying theater organizations.

Legal Citation

R.S. 47:305.6

Origin

Acts 1962, No. 226

Effective Date

August 1, 1962

Beneficiaries

Little Theater organizations

Estimated Fiscal Effect

Estimated Fiscal Effect	
FYE 6-24	FYE 6-25
\$28,000	\$28,000

{ Exemptions }

128. Tickets to Musical Performances by Nonprofit Musical Organizations

This exemption allows the tax-free sales of tickets from Louisiana-domiciled symphony organizations for the presentation of a musical performance. This exemption does not include performances given by symphony organizations domiciled in any other state or any performance intended to yield a profit to the promoter. The purpose of this exemption is to provide financial assistance to nonprofit symphony organizations.

Legal Citation

R.S. 47:305.7

Origin

Acts 1963, No. 124

Effective Date

July 1, 1963

Beneficiaries

Louisiana nonprofit symphony organizations

Estimated Fiscal Effect

Pertinent transactions are entirely exempt from state sales and use taxes for FYE 6-24 and FYE 6-25. The estimated fiscal effect is negligible.

Estimated Fiscal Effect	
FYE 6-24	FYE 6-25
\$13,000	\$13,000

129. Sales of Pesticides for Agricultural Purposes

This exemption allows the tax-free sale to a commercial farmer of pesticides for agricultural purposes. This exemption covers any preparation used in the control of insects, plant life, fungus, or any pest detrimental to agricultural crops, including the control of animal pests or diseases. The purpose of this exemption is to provide financial assistance to producers of agricultural products.

Legal Citation

R.S. 47:305.8

Origin

Acts 1964, No. 79

Effective Date

July 29, 1964

Beneficiaries

Producers of agricultural products

Estimated Fiscal Effect

Estimated Fiscal Effect	
FYE 6-24	FYE 6-25
\$2,912,000	\$2,970,000

{ Exemptions }

130. Rentals of Motion Picture Film to Commercial Theaters

This exemption allows commercial theaters to rent motion picture films exempt from sales tax. Most commercial theaters have changed their operations by obtaining films through joint ventures, which would not qualify for this exemption. The purpose of this exemption is to provide financial assistance to commercial theaters.

Legal Citation

R.S. 47:305.9

Origin

Acts 1964, No. 27

Effective Date

July 29, 1964

Beneficiaries

Commercial theaters

Estimated Fiscal Effect

Pertinent transactions are subject to the full 4.45% state sales tax rate; therefore, there is no estimated tax loss for FYE 6-24 or FYE 6-25.

131. Property Purchased for Exclusive Use Outside the State

This exemption allows tangible personal property purchased within or imported into Louisiana for first use exclusively beyond the territorial limits of Louisiana to be free from the sales tax. Tangible personal property that is purchased or imported tax-free and later returned to Louisiana for use for a taxable purpose will be subject to the Louisiana use tax at the time it is returned. "Use for a taxable purpose" with regards to this exemption, does not include transportation beyond the territorial limit or back, repairs, modifications or fabrications and storing for first use offshore beyond the territorial limits of any state. Charges for repairs in Louisiana to tangible personal property for use in offshore areas are taxable except those described in R.S. 47:305(I).

Legal Citation

R.S. 47:305.10

Origin

Acts 1964, No. 172, amended by Acts 2005, No. 457

Effective Date

July 29, 1964

Beneficiaries

Businesses that purchase tangible personal property within Louisiana and use the property in the offshore area

Estimated Fiscal Effect

Estimated Fiscal Effect	
FYE 6-24	FYE 6-25
\$58,028,000	\$59,188,000

{ Exemptions }

132. Additional Tax Levy on Contracts Entered Into Prior to and Within 90 Days of Tax Levy

This exemption allows lump-sum contracts entered into within 90 days prior to a new tax levy to be exempt from the new tax levy. This exemption also allows contracts entered into within 90 days after a new tax levy is in effect to be exempt from that tax levy if the contracts involve contractual obligations undertaken prior to the effective date. The purpose of this exemption is to offer financial protection to contractors who enter into contracts based upon existing tax levies. Effective June 14, 2017, the statute was amended to include unit price, fixed fee and guaranteed maximum price contracts.

Legal Citation

R.S. 47:305.11

Origin

Acts 1970, No. 7, amended by Acts 2017, No. 209

Effective Date

July 29, 1970

Beneficiaries

Lump-sum, unit price, fixed fee, and guaranteed maximum price contractors

Estimated Fiscal Effect

Pertinent transactions are subject to a 4% state sales tax rate for FYE 6-24 and FYE 6-25. The estimated fiscal effect is \$0

133. Admissions to Entertainment by Domestic Nonprofit Charitable, Educational, and Religious Organizations

This exemption allows admissions to events sponsored by domestic nonprofit charitable, educational, and religious organizations to be exempt from sales tax. The funds raised, except for necessary expenses, must be used for the purposes for which the event was organized. The purpose of this exemption is to provide financial assistance to qualifying organizations.

Legal Citation

R.S. 47:305.13

Origin

Acts 1971, No. 125

Effective Date

June 28, 1971

Beneficiaries

Domestic nonprofit groups

Estimated Fiscal Effect

Estimated Fiscal Effect	
FYE 6-24	FYE 6-25
\$101,000	\$103,000

{ Exemptions }

134. Sales of Tangible Personal Property at or Admissions to Events Sponsored by Certain Nonprofit Groups

This exemption allows sales of tangible personal property at or admissions, and parking fees to certain events sponsored by nonprofit domestic, civic, educational, charitable, fraternal, or religious organizations, to be exempt from sales tax. All funds from the event, except necessary expenses, must be used for educational, charitable, religious, or historical restoration purposes. The purpose of this exemption is to provide financial assistance to qualifying organizations.

Legal Citation

R.S. 47:305.14(A)(1)(a)

Origin

Acts 1973, No. 89, amended by Acts 1991, No. 533 and 930

Effective Date

July 2, 1973

Beneficiaries

Qualifying nonprofit organizations

Estimated Fiscal Effect

Pertinent transactions are entirely exempt from state sales and use taxes for FYE 6-24 and FYE 6-25.

Estimated Fiscal Effect	
FYE 6-24	FYE 6-25
\$2,277,000	\$2,323,000

135. Sales of Newspapers by Religious Organizations

This exemption allows religious organizations to sell newspapers without the collection of the general sales tax provided the charge for the newspaper does not exceed publication costs. The purpose of this exemption is to provide financial assistance to religious organizations. These newspapers would be eligible for the exclusion under R.S. 47:301(16)(p).

Legal Citation

R.S. 47:305.14(A)(1)(a)

Origin

Acts 1994, No. 39

Effective Date

June 7, 1994.

Beneficiaries

Qualifying religious organizations

Estimated Fiscal Effect

{ Exemptions }

136. Sales by Thrift Shops on Military Installations

This exemption allows sales by thrift shops located on military installations to be eligible for the exemption provided for sales at events sponsored by nonprofit domestic charitable organizations. For purposes of this exemption, the sales by the thrift shops constitute an event. The beneficiaries of this exemption are the customers of the thrift shops. The purpose of this exemption is to provide financial assistance to customers who shop at thrift shops on military bases.

Legal Citation

R.S. 47:305.14(A)(4)

Origin

Acts 1994, No. 22

Effective Date

June 7, 1994

Beneficiaries

Customers of thrift shops located on military installations

Estimated Fiscal Effect

Pertinent transactions are entirely exempt from state sales and use taxes for FYE 6-24 and FYE 6-25. The estimated fiscal effect is included in number 55, sales tax section.

137. Sales to Nonprofit Literacy Organizations

This exemption allows nonprofit literacy organizations that comply with the court order from the Dodd Brumfield decision and Section 501(c)(3) of the Internal Revenue Code to purchase tangible personal property and taxable services free of the general sales tax. The exemption is limited to purchases of books, workbooks, computer software, films, videos, and audio tapes. The purpose of this exemption is to provide financial assistance to qualifying organizations.

Legal Citation

R.S. 47:305.14(A)(5)

Origin

Acts 2002, No. 27

Effective Date

July 1, 2002

Beneficiaries

Qualifying nonprofit literacy organizations

Estimated Fiscal Effect

{ Exemptions }

138. Sales or Purchases by Blind Persons Operating Small Businesses

This exemption allows blind persons who sell or purchase tangible personal property in the operation of a small business to be exempt from sales tax. The purpose of this exemption is to relieve blind persons of the burden of collecting and reporting sales tax collections.

Legal Citation

R.S. 47:305.15(A)

Origin

Acts 1973, No. 61

Effective Date

July 2, 1973

Beneficiaries

Blind persons operating a business

Estimated Fiscal Effect

Pertinent transactions are entirely exempt from state sales and use taxes for FYE 6-24 and FYE 6-25. The estimated fiscal effect is included in number 139, sales tax section.

139. Purchases by Certain Organizations that Promote Training for the Blind

This exemption allows organizations that provide training for the blind and receive at least 75 percent of the organizations' funding from public funds to purchase goods and services free of the general sales tax. The purpose of this exemption is to provide financial assistance to organizations assisting the blind.

Legal Citation

R.S. 47:305.15(B)

Origin

Acts 1994, No. 26

Effective Date

August 15, 1994

Beneficiaries

Qualifying organizations for the blind

Estimated Fiscal Effect

Pertinent transactions are entirely exempt from state sales and use taxes for FYE 6-24 and FYE 6-25. The estimated fiscal effect is negligible.

{ Exemptions }

140. Cable Television Installation and Repair Services

This exemption allows installation charges and repairs to hardware to be exempt from sales tax. This exemption was not necessary, as cable installation charges are a nontaxable service and repair services are performed on immovable equipment and are not subject to taxation. The purpose of this exemption is to clarify that cable television installation and repair services are not subject to the tax.

Legal Citation

R.S. 47:305.16

Origin

Acts 1974, No. 593

Effective Date

July 31, 1974

Beneficiaries

Television cable companies and their subscribers, if these charges were subject to tax

Estimated Fiscal Effect

Pertinent transactions are entirely exempt from state sales and use taxes for FYE 6-24 and FYE 6-25.

Installation charges and charges for repairs to immovable property are not taxable.

Estimated Fiscal Effect	
FYE 6-24	FYE 6-25
\$245,000	\$250,000

141. Receipts from Coin-Operated Washing and Drying Machines in Commercial Laundromats

This exemption allows receipts from coin-operated washing and drying machines to be exempt from sales tax if the machines are located in a commercial laundromat. The purpose of this exemption was to provide financial relief to commercial laundromats who were unable to collect sales tax rate increases from their customers. In 1996, the courts ruled that the revenue from coin-operated washing and drying machines were not subject to sales tax as a taxable service of cleaning.

Legal Citation

R.S. 47:305.17

Origin

Acts 1975, No. 423

Effective Date

September 12, 1975

Beneficiaries

Commercial coin-operated laundromats

Estimated Fiscal Effect

Courts have ruled that these receipts are not taxable. Pertinent transactions are entirely exempt from state sales and use taxes for FYE 6-24 or FYE 6-25.

Estimated Fiscal Effect	
FYE 6-24	FYE 6-25
\$748,000	\$763,000

{ Exemptions }

142. Outside Gate Admissions and Parking Fees at Fairs, Festivals, and Expositions by Nonprofit Organizations

This exemption allows certain gate admissions and parking fees to fairs, festivals, and expositions sponsored by Louisiana chartered nonprofit organizations to be exempt from sales tax. This exemption does not apply to any event intended to yield a profit to the promoter or any individual contracted to provide services or equipment for the event. The purpose of this exemption is to provide financial assistance to qualifying nonprofit organizations.

Legal Citation

R.S. 47:305.18

Origin

Acts 1975, No. 824

Effective Date

September 12, 1975

Beneficiaries

Nonprofit organizations

Estimated Fiscal Effect

Pertinent transactions are entirely exempt from state sales and use taxes for FYE 6-24 and FYE 6-25. The estimated fiscal effect is negligible.

143. Lease or Rental of Certain Vessels in Mineral Production

This exemption allows the vessels leased or rented for use offshore beyond the territorial limits of Louisiana for the production of oil, gas, sulphur, and other minerals to be exempt from sales tax. This exemption applies to production companies and their service companies. The purpose of this exemption is to provide financial assistance to the mineral-production industry.

Legal Citation

R.S. 47:305.19

Origin

Acts 1975, No. 818

Effective Date

September 12, 1975

Beneficiaries

Production companies and the company providing services to them

Estimated Fiscal Effect

Estimated Fiscal Effect	
FYE 6-24	FYE 6-25
\$2,343,000	\$2,390,000

{ Exemptions }

144. Purchases of Supplies, Fuels, and Repair Services for Boats Used by Commercial Fishermen

This exemption allows commercial fishermen to purchase tax-free materials, supplies, repair services, and fuel for the maintenance or operation of boats. Fishermen must apply for a license with the Department of Revenue. The purpose of this exemption is to provide financial assistance to commercial fishermen.

Legal Citation

R.S. 47:305.20(A)

Origin

Acts 1975, No. 811; Acts 2009, No. 446

Effective Date

September 12, 1975

Beneficiaries

Licensed commercial fishermen

Estimated Fiscal Effect

Pertinent transactions are entirely exempt from state sales and use taxes for FYE 6-24 and FYE 6-25.

Estimated Fiscal Effect	
FYE 6-24	FYE 6-25
\$689,000	\$703,000

145. Certain Seafood-Processing Facilities

This exemption allows qualifying processors to purchase materials, supplies, and repair services exempt from the general sales tax. This exemption applies only to processing facilities that process seafood from vessels owned, leased, or contracted exclusively to the facility. The purpose of this exemption is to provide financial assistance to qualifying facilities.

Legal Citation

R.S. 47:305.20(C)

Origin

Acts 1991, No. 896

Effective Date

September 6, 1991

Beneficiaries

Qualifying seafood processing facilities

Estimated Fiscal Effect

{ Exemptions }

146. Certain Purchases by Student Farmers

This exemption allows student farmers to purchase feed and feed additives for the purpose of sustaining livestock, along with seeds or plants to produce food used for human or livestock consumption. Student farmers may also purchase fertilizer to be used to produce food for consumption by humans or livestock without payment of the sales tax. A student farmer is an individual under age 23 who is enrolled in a Future Farmers of America chapter or program established by the National Future Farmers of America organization, or a 4-H Club or program established by 4-H, or any student agriculture program similar to the previously listed organizations and under the direction of an agricultural educator, advisor, or club leader. The purpose of this exemption is to encourage student farming and agricultural education.

Legal Citation

R.S. 47:305.24

Origin

Acts 2019, No. 199

Effective Date

January 1, 2020

Beneficiaries

Student farmers

Estimated Fiscal Effect

Pertinent transactions are entirely exempt from state sales and use tax for FYE 6-24 and FYE 6-25. The estimated fiscal effect is negligible.

147. First \$50,000 of the Sales Price of Certain Farm Equipment and Attachments

This provision exempts the first \$50,000 of the sales price on qualifying farm equipment. Such items include rubbertired farm tractors, cane harvesters, combines and cane loaders. Effective October 1, 2017, polyroll tubing for commercial farm irrigation was added to the statute. The purpose of this exemption is to provide financial assistance to agricultural producers.

Legal Citation

R.S. 47:305.25

Origin

Acts 1978, No. 638, amended by Acts 1979, No. 787; Acts 1982, No. 167; Acts 1985, No. 836; Acts 2017, No. 424

Effective Date

September 8, 1978

Beneficiaries

Producers of agricultural products

Estimated Fiscal Effect

Pertinent transactions are entirely exempt from state sales and use taxes for FYE 6-24 and FYE 6-25.

Estimated Fiscal Effect	
FYE 6-24	FYE 6-25
\$9,711,000	\$9,905,000

{ Exemptions }

148. New Vehicles Furnished by a Dealer for Driver-Education Programs

This exemption allows new-car dealers to withdraw new vehicles from inventory for use by secondary schools, colleges, or public school boards in accredited driver-education programs without payment of the sales tax. The purpose of this exemption is to encourage new-car dealers to donate the use of vehicles to schools for driver-education programs.

Legal Citation

R.S. 47:305.26

Origin

Acts 1978, No. 507

Effective Date

January 1, 1979

Beneficiaries

Schools using the vehicles and the new-car dealers

Estimated Fiscal Effect

Pertinent transactions are subject to the full 4.45% state sales tax rate; therefore, there is no estimated tax loss for FYE 6-24 and FYE 6-25.

149. Sales of Gasohol (not subject to motor fuels tax)

This exemption allows the sale of gasohol to be exempt when sold in Louisiana. The alcohol used in the gasohol must be produced, fermented, and distilled in Louisiana. La. Const. art. VII, §27 provides a sales tax exclusion for gasoline sold that has been subject to a Louisiana road use tax (See number 218, Sales Tax Section). This exemption exempts only gasohol sold where the road use tax has not been levied. The purpose of this exemption is to reduce the tax paid by consumers.

Legal Citation

R.S. 47:305.28

Origin

Acts 1979, No. 793

Effective Date

September 7, 1979

Beneficiaries

Consumers of gasohol for off-road use

Estimated Fiscal Effect

Pertinent transactions are entirely exempt from state sales and use taxes for FYE 6-24 and FYE 6-25. The estimated fiscal effect is included in number 103, sales tax section.

{ Exemptions }

150. Construction Materials and Operating Supplies for Certain Nonprofit Retirement Centers

This exemption allows for the tax-free purchase of construction materials and operating supplies for certain non-profit retirement centers owned or operated by any public trust authority or incorporated not-for-profit organization. The retirement center must serve as a multipurpose facility that offers unsupervised living units, supervised nursing-home facilities, and intermediate health care. The purpose of this exemption is to encourage a new concept in the care of the elderly.

Legal Citation

R.S. 47:305.33

Origin

Acts 1981, No. 876

Effective Date

September 11, 1981

Beneficiaries

Nonprofit multipurpose retirement centers

Estimated Fiscal Effect

Pertinent transactions are subject to the full 4.45% state sales tax rate; therefore, there is no estimated tax loss for FYE 6-24 and FYE 6-25.

151. Purchases or Leases of Motor Vehicles for Re-Lease or Re-Rent by Qualified Lessors

This exemption allows the tax-free purchase of motor vehicles, trailers, and semi-trailers used exclusively for leases or rentals.

Legal Citation

R.S. 47:305.36

Origin

Acts 1982, No. 415, amended by Acts 1984, No. 539; Acts 1985, No. 847; Acts 1991, No. 495

Effective Date

September 10, 1982

Beneficiaries

Louisiana rental dealers

Estimated Fiscal Effect

{ Exemptions }

152. Sales of Certain Fuels Used for Farm Purposes

This exemption allows the tax-free purchase of diesel fuel, butane, propane, and other liquefied petroleum gases for farm use. The purpose of this exemption is to provide financial assistance to commercial farmers.

Legal Citation

R.S. 47:305.37

Origin

Acts 1982, No. 820, amended by Acts 1985, No. 511 and No. 621

Effective Date

January 1, 1983

Beneficiaries

Commercial farmers

Estimated Fiscal Effect

Pertinent transactions are entirely exempt from state sales and use taxes for FYE 6-24 and FYE 6-25.

Estimated Fiscal Effect	
FYE 6-24	FYE 6-25
\$3,681,000	\$3,755,000

153. Sales or Purchases by Certain Sheltered Workshops or Supported Employment Providers

This exemption allows certain sheltered workshops for persons with intellectual disabilities and supported employment providers to sell and purchase tax free. The sheltered workshop must be used as a day developmental training center and licensed by the Department of Children and Family Services. A supported employment provider is a nonprofit organization providing gainful, competitive, integrated employment, training, and rehabilitation services for individuals with disabilities in compliance with a central nonprofit agency for disabled individuals. In Fiscal Years 2019-2020 and 2020-2021, any sheltered workshop transitioning to a model of gainful, competitive, integrated employment, training and rehabilitation services of disabled individuals will be considered a supported employment provider.

Legal Citation

R.S. 47:305.38, R.S. 39:1604.4

Origin

Acts 1982, No. 242, Amended by Acts 2019, No. 312

Effective Date

September 10, 1982

Beneficiaries

Qualifying sheltered workshops and supported employment providers

Estimated Fiscal Effect

Pertinent transactions are entirely exempt from state sales and use taxes for FYE 6-24 and FYE 6-25.

Estimated Fiscal Effect	
FYE 6-24	FYE 6-25
\$39,000	\$40,000

{ Exemptions }

154. Purchases of Certain Fuels for Private Residential Consumption

This exemption allows the tax-free purchase of butane, propane, and other liquefied petroleum goods used for private residential cooking and cleaning purposes. The purpose of this exemption is to provide financial assistance to consumers.

Legal Citation

R.S. 47:305.39

Origin

Acts 1983, No. 654, amended by Acts 1985, No. 622

Effective Date

July 1, 1984

Beneficiaries

Residential consumers

Estimated Fiscal Effect

Pertinent transactions are entirely exempt from state sales and use taxes for FYE 6-24 and FYE 6-25.

Estimated Fiscal Effect	
FYE 6-24	FYE 6-25
\$508,000	\$518,000

155. Specialty Mardi Gras Items Purchased or Sold by Certain Organizations

This exemption originally allowed tax-free purchases of specialty items by carnival organizations and Louisiana domiciled nonprofit organizations. The purpose of this exemption is to provide financial assistance to carnival and nonprofit organizations that sponsor Mardi Gras activities. This exemption was not protected by Act 1 of the 2018 Third Extraordinary Session and will be taxable at 4.45 percent until June 30, 2025.

Legal Citation

R.S. 47:305.40

Origin

Acts 1985, No. 439, amended by Acts 2005, No. 410

Effective Date

September 6, 1985

Duplicate Provision

R.S. 37:301(13)(1)

Beneficiaries

Carnival and nonprofit organizations

Estimated Fiscal Effect

{ Exemptions }

156. Purchases and Sales by Ducks Unlimited and Bass Life

This exemption allows Ducks Unlimited or Bass Life and their chapters to sell, purchase or rent items free from state and local sales tax. The purpose of this exemption is to provide financial assistance to these organizations. This provision has a related exemption under R.S. 47:305.43 which exempts certain transactions with nonprofit groups whose purpose is to conserve migratory waterfowl and fish.

Legal Citation

R.S. 47:305.41

Origin

Acts 1985, No. 512, amended by Acts 1998, No. 28

Effective Date

July 12, 1985

Beneficiaries

Ducks Unlimited and Bass Life

Estimated Fiscal Effect

Pertinent transactions are subject to the full 4.45% state sales tax rate; therefore, there is no estimated tax loss for FYE 6-24 or FYE 6-25.

157. Tickets to Dance, Drama, or Performing Arts Presentations by Certain Nonprofit Organizations

This exemption allows domestic nonprofit organizations that present dance, drama, or performing arts to sell tickets to performances exempt from sales tax. The purpose of this exemption is to provide financial assistance to these non-profit organizations.

Legal Citation

R.S. 47:305.42

Origin

Acts 1985, No. 513

Effective Date

July 12, 1985

Beneficiaries

Nonprofit organizations engaged in promoting dance, drama, or performing arts

Estimated Fiscal Effect

{ Exemptions }

158. Purchases by and Sales by Certain Nonprofit Organizations Dedicated to the Conservation of Fish and Migratory Waterfowl

This exemption allows nonprofit organizations dedicated exclusively to the conservation of fish or the migratory waterfowl of the North American Continent and to the preservation and conservation of wetland habitat of such waterfowl to sell items free from the state and local sales tax if the proceeds are used in furtherance of the organization's exempt purpose. Qualifying organizations will also be allowed to purchase items free from the state and local sales tax. The exemption will not apply to any event intended to yield a profit to the promoter or to any individual contracted to provide services or equipment for the event. The purpose of this exemption is to provide financial assistance to qualifying conservation groups. This provision has a related exemption under R.S. 47:305.41 which exempts certain transactions with Ducks Unlimited and Bass Life.

Legal Citation

R.S. 47:305.43

Origin

Acts 1985, No. 835, amended by Acts 1998, No. 28

Effective Date

September 6, 1985

Beneficiaries

Qualifying organizations dedicated to fish and migratory North American waterfowl

Estimated Fiscal Effect

Pertinent transactions are subject to the full 4.45% state sales tax rate; therefore, there is no estimated tax loss for FYE 6-24 or FYE 6-25.

159. Raw Materials Used in the Printing Process

This exemption allows the tax-free purchase or sale of raw materials and certain other tangible personal property used to produce printed matter. This exemption applies to qualifying items manufactured by the printer or purchased from a contractor. The purpose of this exemption is to offer financial assistance to commercial printers.

Legal Citation

R.S. 47:305.44

Origin

Acts 1985, No. 847

Effective Date

July 23, 1985

Beneficiaries

Commercial printers

Estimated Fiscal Effect

{ Exemptions }

160. Piggy-Back Trailers or Containers and Rolling Stock

This exemption allows the tax-free sale or lease of piggyback trailers or containers and rolling stock. Per diem or car-hire charges are also exempted. Railroad companies and other operators of qualifying equipment are eligible for the exemption. Rail car leases are subject to the statutorily prescribed methods of taxation found in R.S. 47:301(4) (k) (See number 189, sales tax section). The purpose of this exemption is to provide financial assistance to railroads and other rail-car operators and piggy-back trailers. A similar exemption for rail rolling stock appears under R.S. 47:305.50(B).

Legal Citation

R.S. 47:305.45

Origin

Acts 1986, No. 476

Effective Date

July 1, 1986

Beneficiaries

Railroad companies and other operators of railroad transportation equipment

Estimated Fiscal Effect

Pertinent transactions are entirely exempt from state sales and use taxes for FYE 6-24 and FYE 6-25. The estimated fiscal effect is included in number 165, sales tax section.

161. Pharmaceutical Samples Distributed in Louisiana

This exemption allows pharmaceutical samples to be exempt from sales and use tax when they are distributed without charge to physicians, dentists, clinics, and hospitals. The purpose of this exemption is to provide financial assistance to drug manufacturers.

Legal Citation

R.S. 47:305.47

Origin

Acts 1989, No. 383

Effective Date

June 30, 1989

Beneficiaries

Drug manufacturers

Estimated Fiscal Effect

Pertinent transactions are entirely exempt from state sales and use taxes for FYE 6-24 and FYE 6-25.

Estimated Fiscal Effect	
FYE 6-24	FYE 6-25
\$587,000	\$598,000

{ Exemptions }

162. Catalogs Distributed in Louisiana

This exemption allows free catalogs distributed in Louisiana to be exempt from sales and use tax. Prior to the exemption, the tax was due on mail-order catalogs, but only enforceable on companies with a business situs in Louisiana. This exemption puts in-state and out-of-state companies on the same basis. The purpose of this exemption was to provide financial assistance to mail-order companies, especially those with a Louisiana presence.

Legal Citation

R.S. 47:305.49

Origin

Acts 1989, No. 796

Effective Date

September 3, 1989

Beneficiaries

Mail-order companies

Estimated Fiscal Effect

Pertinent transactions are subject to the full 4.45% state sales tax rate; therefore, there is no estimated tax loss for FYE 6-24 or FYE 6-25.

163. Certain Trucks and Trailers Used 80 Percent in Interstate Commerce

This exemption allows the tax-free purchase of trucks with a gross weight of 26,000 pounds or more and trailers, if the truck and trailer are to be used at least 80 percent of the time in interstate commerce and whose activities are subject to the jurisdiction of the United States Department of Transportation. For purposes of this exemption the terms "trucks" and "trailers" shall have the meanings ascribed to the terms truck, trailer, road tractor, semi-trailer, tandem truck, tractor, and truck-tractor in R.S. 47:451. The purpose of this exemption is to provide financial assistance to the owners of trucks operating in interstate commerce.

Legal Citation

R.S. 47:305.50(A)(1)

Origin

Acts 1996, No. 8, amended by Acts 1998, No. 41; Acts 2000, No. 27; Acts 2002, No. 2; Acts 2007, No. 209

Effective Date

July 1, 1996

Beneficiaries

Purchasers of large trucks and trailers used 80 percent in interstate commerce

Estimated Fiscal Effect

Pertinent transactions are entirely exempt from state sales and use taxes for FYE 6-24 or FYE 6-25.

Estimated Fiscal Effect	
FYE 6-24	FYE 6-25
\$26,594,000	\$27,126,000

{ Exemptions }

164. Certain Contract Carrier Buses Used 80 Percent in Interstate Commerce

This provision allows certain contract carrier buses used 80 percent of the time in interstate commerce to be exempt from sales and use tax. The bus must meet the definition in the exemption, which requires the bus to be a commercial vehicle with a minimum capacity of 35 passengers and have a minimum gross weight of 26,000 lbs. The purpose of this exclusion is to provide financial assistance to large contract carrier buses operating in interstate commerce.

Legal Citation

R.S. 47:305.50(B)

Origin

Acts 1998, No. 41, amended by Acts 2000, No. 27; Acts 2002, No. 2

Effective Date

June 30, 1998

Beneficiaries

Purchasers of large contract carrier buses used 80 percent in interstate commerce

Estimated Fiscal Effect

Pertinent transactions are subject to the full 4.45% state sales tax rate; therefore, there is no estimated tax loss for FYE 6-24 or FYE 6-25.

Rail Rolling Stock Sold or Leased in Louisiana

This provision allows a state and local sales and use tax exemption for rail rolling stock sold or leased in Louisiana. A similar exemption for rail rolling stock appears under R.S. 305.45.

Legal Citation

R.S. 47:305.50(E)(1)

Origin

Acts 1996, No. 36, amended by Acts 1998, No. 41; Acts 2005, No. 397

Effective Date

July 1, 1996

Sunset Date

June 30, 1998

Reestablished

July 1, 2005

Beneficiaries

Taxpayers who sell or lease rail rolling stock in Louisiana and their customers

Estimated Fiscal Effect

Pertinent transactions are entirely exempt from state sales and use taxes for FYE 6-24 and FYE 6-25.

Estimated Fiscal Effect	
FYE 6-24	FYE 6-25
\$28,000	\$29,000

{ Exemptions }

166. Rail Rolling Stock Repaired or Fabricated in Louisiana

This provision allows a state sales and use tax exemption for parts or services used in the fabrication, modification, or repair of rail rolling stock. A political subdivision may, by ordinance, provide that sales and use taxes imposed by the political subdivision shall not apply to the parts or service used in the fabrication, modification, or repair of rail rolling stock.

Legal Citation

R.S. 47:305.50(E)(2)

Origin

Acts 1996, No. 36, amended by Acts 1998, No. 41; Acts 2005, No. 397

Effective Date

July 1, 1996

Sunset Date

June 30, 1998

Reestablished

July 1, 2005

Beneficiaries

Taxpayers who sell or lease rail rolling stock in Louisiana and their customers

Estimated Fiscal Effect

Pertinent transactions are entirely exempt from state sales and use taxes for FYE 6-24 and FYE 6-25.

Estimated Fiscal Effect	
FYE 6-24	FYE 6-25
\$388,000	\$396,000

167. Sales of Railroad Ties to Railroads for Use in Other States

This provision creates a sales tax exemption for railroad ties purchased by a railroad prior to long-term preservative treatment and installed into the railroad's track system outside the jurisdiction.

Legal Citation

R.S. 47:305.50(F)

Origin

Acts 2009, No. 442

Effective Date

July 1, 2009

Beneficiaries

Railroads

Estimated Fiscal Effect

Pertinent transactions are entirely exempt from state sales and use taxes for FYE 6-24 and FYE 6-25. The estimated fiscal effect is negligible.

{ Exemptions }

168. Utilities Used by Steelworks and Blast Furnaces

This provision allows utilities, including electricity, used by steelworks and blast furnaces to be exempt from sales tax. The facility must employ more than 125 full-time workers and be classified as code 331111 of the North American Industry Classification System to qualify. The purpose of this exemption is to provide an economic incentive for a steel mill to locate in Louisiana.

Legal Citation

R.S. 47:305.51

Origin

Acts 1998, No. 28, amended by Acts 2001, 1st Ex. Sess., No. 5; Acts 2002, No. 49; Acts 2004, 1st Ex. Sess., No. 5; Acts 2009, No. 443

Effective Date

March 27, 2001

Beneficiaries

Any steel mill meeting the minimum requirements

Estimated Fiscal Effect

Pertinent transactions are subject to a 2% state sales tax rate for FYE 6-24 and FYE 6-25. The estimated fiscal effect is included in number 107, sales tax section.

169. Sickle Cell Disease Organizations

This exclusion provides a state and local sales tax exemption for nonprofit organizations that were established prior to 1975 conducting comprehensive programs on sickle cell disease which includes but is not limited to free education, free testing, free counseling, free prescriptions, transportation, and food packages for sickle cell patients. The organizations are required to obtain exemption certificates from the Department of Revenue.

Legal Citation

R.S. 47:305.53

Origin

Acts 2005, No. 278

Effective Date

July 1, 2005

Beneficiaries

Sickle cell disease organizations and their customers

Estimated Fiscal Effect

{ Exemptions }

170. Annual Louisiana Sales Tax Holiday

This exclusion provides for an exemption from the state sales tax on the first consecutive Friday and Saturday of August each year, on the first \$2,500 of the purchase price of most individual items of tangible personal property. The exemption applies statewide to all consumer purchases of tangible personal property, other than vehicles subject to license and title and meals furnished for consumption on the premises, provided that the property is not for use in a business, trade, or profession.

Legal Citation

R.S. 47:305.54

Origin

Acts 2005, 1st Ex. Session No. 9, amended by Acts 2007, No. 244

Effective Date

November 28, 2005

Beneficiaries

Individual consumers

Estimated Fiscal Effect

Pertinent transactions are subject to the full 4.45% state sales tax rate; therefore, there is no estimated tax loss for FYE 6-24 or FYE 6-25.

171. Sales of Original One-of-a-Kind Works of Art Sold in Certain Locations

This exemption allows the sale of original one-of-a-kind works of art from an established location within the boundaries of a cultural product district without any sales tax.

Effective July 1, 2023 this exemption also includes digital art.

Legal Citation

R.S. 47:305.57

Origin

Acts 2007, No. 298, Acts 2023, No. 396

Effective Date

January 1, 2008; July 1, 2023 for digital art

Beneficiaries

Purchasers of original one-of-a-kind works of art

Estimated Fiscal Effect

{ Exemptions }

172. Hurricane Preparedness Louisiana Sales Tax Holiday

This provision allows an exemption from the state sales and use tax from 12:01 a.m. on Saturday until 11:59 p.m. on Sunday during the last weekend in May of each year, on the first \$1500 of the purchase price of certain hurricane preparedness items or supplies.

Legal Citation

R.S. 47:305.58

Origin

Acts 2007, No. 429

Effective Date

June 30, 2007

Beneficiaries

Individuals purchasing hurricane preparedness items or supplies

Estimated Fiscal Effect

Pertinent transactions are subject to the full 4.45% state sales tax rate; therefore, there is no estimated tax loss for FYE 6-24 or FYE 6-25.

173. Sales of Construction Materials to Habitat for Humanity, Fuller Center for Housing and Make it Right Foundation

This exemption allows Habitat for Humanity affiliates, Fuller Center for Housing covenant partners and the Make it Right Foundation to purchase construction supplies without the payment of sales or use tax when the materials are intended for use in constructing new residential dwellings in this state.

Legal Citation

R.S. 47:305.59 (A)

Origin

Acts 2007, No. 430, amended by Acts 2009, No. 464; Acts 2011, No. 385; amended and reenacted by Acts 2021, No. 299

Effective Date

October 1, 2007 on purchases by Habitat for Humanity; July 1, 2009 on purchases by Fuller Center for Housing; and July 1, 2012 for purchases by Make it Right Foundation

Beneficiaries

Habitat for Humanity, Fuller Center for Housing and Make it Right Foundation

Estimated Fiscal Effect

Pertinent transactions are entirely exempt from state sales and use taxes for FYE 6-24 and FYE 6-25. The estimated fiscal effect is negligible.

{ Exemptions }

174. Sales of Construction Materials to Animal Shelters for the Construction of New Animal Shelters in Louisiana

This provision allows animal shelters to purchase construction materials without the payment of sales tax when such materials are intended for use in construction of new animal shelters in Louisiana. The construction must begin between July 1, 2021 and June 30, 2025.

Legal Citation

R.S. 47: 305.59(B)

Origin

Acts 2021, No. 299

Effective Date

July 1, 2021

Beneficiaries

Animal shelters constructing new animal shelters in Louisiana

Estimated Fiscal Effect

Pertinent transactions are entirely exempt from state sales and use taxes for FYE 6-24 and FYE 6-25. The estimated fiscal effect is negligible.

175. Purchase of Certain Water Conservation Equipment for Use in the Sparta Groundwater Conservation District

This provision allows for the purchase of certain water conservation equipment for use within the Sparta Groundwater Conservation District without the payment of sales or use tax. Prior to application for an exemption certificate, the applicant must receive certification from the Commissioner of Conservation that the equipment qualifies as water conservation equipment.

Legal Citation

R.S. 47:305.61

Origin

Acts 2007, No. 471

Effective Date

July 1, 2007

Beneficiaries

Purchasers of equipment, certified by the Commissioner of Conservation as water conservation equipment and used in the Sparta Groundwater District

Estimated Fiscal Effect

{ Exemptions }

176. Second Amendment Sales Tax Holiday

This provision creates a three-day sales tax holiday on consumer purchases of firearms, ammunition and hunting supplies for the first consecutive Friday through Sunday of September. The sales tax holiday is applicable to both state and local sales tax. This exemption was suspended from July 1, 2018 through June 30, 2023.

Legal Citation

R.S. 47:305.62

Origin

Acts 2009, No. 453, amended by Acts 2023, No.288.

Effective Date

July 9, 2009

Beneficiaries

Individuals purchasing firearms, ammunition and hunting supplies

Estimated Fiscal Effect

Pertinent transactions are subject to the full 4.45% state sales tax rate; therefore, there is no estimated tax loss for FYE 6-24 or FYE 6-25.

Estimated Fiscal Effect	
FYE 6-24	FYE 6-25
\$388,000	\$395,000

177. Sales of Polyroll Tubing

This provision creates a state sales tax exemption for polyroll tubing used for commercial farm irrigation.

Legal Citation

R.S. 47:305.63, R.S. 47:305.25(A)(6)

Origin

Acts 2009, No. 450, amended by Acts 2017, No. 378.

Effective Date

July 8, 2009

Duplicate Provision

R.S. 47:305.25(A)(6)

Beneficiaries

Commercial farmers

Estimated Fiscal Effect

Pertinent transactions are entirely exempt from state sales and use taxes for FYE 6-24 and FYE 6-25.

Estimated Fiscal Effect	
FYE 6-24	FYE 6-25
\$259,000	\$264,000

{ Exemptions }

178. Purchase, Lease, or Repair of Certain Capital Equipment and Computer Software by Qualifying Radiation Therapy Treatment Centers

This provision creates a state sales tax exemption for the purchase, lease or repair of capital equipment or software used to operate capital equipment at qualifying radiation therapy centers. Local taxing authorities may elect to grant this exemption.

Legal Citation

R.S. 47:305.64

Origin

Acts 2009, No. 450, amended by Acts 2011, No. 296; Acts 2017, No. 424.

Effective Date

July 1, 2009

Beneficiaries

Mary Bird Perkins Cancer Center, Biomedical Research Foundation, OncoLogics, Inc., Willis-Knighton Health Systems

Estimated Fiscal Effect

Pertinent transactions are entirely exempt from state sales and use taxes for FYE 6-24 and FYE 6-25. The estimated fiscal effect is negligible.

179. Purchases of Construction Materials by HandsOn New Orleans and Rebuilding Together New Orleans Covenant Partners

This provision creates a state and local sales tax exemption for the purchase of construction materials by HandsOn New Orleans and Rebuilding Together New Orleans covenant partners. The materials purchased must be used for constructing, rehabilitating, or renovating residential dwellings in this state which were destroyed or damaged by Hurricane Katrina or Hurricane Rita. The exemption is limited to no more than \$500,000 in any calendar year.

Legal Citation

R.S. 47:305.65

Origin

Acts 2009, No. 450

Effective Date

July 1, 2009

Beneficiaries

HandsOn New Orleans and Rebuilding Together New Orleans Covenant Partners

Estimated Fiscal Effect

{ Exemptions }

180. Parish Councils on Aging

This provision creates a state sales and use tax exemption for the sixty-four nonprofit parish Councils on Aging located in the state which are supervised by the Office of Elderly Affairs of the Governor's Office. These organizations are dedicated to delivering state-approved services directly to senior citizens.

Legal Citation

R.S. 47:305.66

Origin

Acts 2011, No. 53

Effective Date

October 1, 2011

Beneficiaries

Parish Councils on Aging

Estimated Fiscal Effect

Pertinent transactions are entirely exempt from state sales and use taxes for FYE 6-24 and FYE 6-25.

Estimated Fiscal Effect	
FYE 6-24	FYE 6-25
\$65,000	\$66,000

181. Purchases of Breastfeeding Items

This provision creates a state sales and use tax exemption for purchases of breast pumps and accessories, replacement parts, storage bags and accessories, and nursing bras.

Legal Citation

R.S. 47:305.67

Origin

Acts 2011, No. 331

Effective Date

October 1, 2011

Beneficiaries

Purchasers of breastfeeding items

Estimated Fiscal Effect

{ Exemptions }

182. Purchases by the Fore!Kids Foundation

This provision creates a state sales and use tax exemption for the purchase, use, or rental of materials, services, property, and supplies by the Fore!Kids Foundation whose primary purpose is to fund children's service organizations from monies raised from golfing events.

Legal Citation

R.S. 47:305.68

Origin

Acts 2011, No. 374

Effective Date

June 30, 2011

Beneficiaries

Fore!Kids Foundation

Estimated Fiscal Effect

Pertinent transactions are subject to the full 4.45% state sales tax rate; therefore, there is no estimated tax loss for FYE 6-24 and FYE 6-25.

183. Sales of Construction Materials to the Make it Right Foundation

This exemption allows the Make it Right Foundation to purchase construction supplies without the payment of sales or use tax when the materials are intended for use in constructing new residential dwellings in this state.

Legal Citation

R.S. 47:305.70

Origin

Acts 2011, No. 387

Effective Date

July 1, 2012

Beneficiaries

Make it Right Foundation

Estimated Fiscal Effect

{ Exemptions }

184. Sales of Construction Materials to the St. Bernard Project, Inc.

This provision allows the St. Bernard Project, Inc. to purchase construction supplies without the payment of sales or use tax when the materials are intended for use in rehabilitating existing residential dwellings or constructing new residential dwellings in this state.

Legal Citation

R.S. 47:305.71

Origin

Acts 2012, No. 266

Effective Date

July 1, 2012

Beneficiaries

The St. Bernard Project, Inc.

Estimated Fiscal Effect

Pertinent transactions are subject to the full 4.45% state sales tax rate; therefore, there is no estimated tax loss for FYE 6-24 or FYE 6-25.

185. Hurricane Laura, Hurricane Delta, and COVID-19 Pandemic Sales Tax Holiday

This provision creates a one-time State sales tax holiday on the first \$2,500 of the sales price of any consumer purchase of tangible personal property that occur on Friday, November 20, 2020, and Saturday, November 21, 2020, in order to provide tax relief for citizens recovering from Hurricane Laura, Hurricane Delta, and the COVID-19 pandemic. This provision excludes motor vehicle purchases, purchases of meals eaten where purchased or to-go, rental or lease of tangible personal property or the taxable sales of services enumerated in LA R.S. 47:301(14). The sales tax holiday does not apply to local sales and use taxes or to business or commercial purchases of tangible personal property.

Legal Citation

R.S. 47:305.74

Origin

Acts 2020, 2nd Ex. Session, No. 16

Effective Date

October 28, 2020

Beneficiaries

Consumer purchasers of tangible personal property on November 20, 2020, and November 21, 2020

Estimated Fiscal Effect

{ Exemptions }

186. Purchases of Feminine Hygiene Products, Diapers, or Both for Individual Personal Use

This state sales tax exemption applies to the purchase of feminine hygiene products as well as adult and child diapers when purchased for individual use. This sales tax exemption is applicable to taxable periods beginning on or after July 1, 2022.

Legal Citation

R.S. 47:305.75

Origin

Acts 2021, No. 449

Effective Date

June 23, 2021

Beneficiaries

Purchasers of feminine products and diapers

Estimated Fiscal Effect

Pertinent transactions are entirely exempt from state sales and use taxes for FYE 6-24 and FYE 6-25.

Estimated Fiscal Effect		
FYE 6-24	FYE 6-25	
\$1,001,000	\$1,021,000	

187. Antique Airplanes Held by Private Collectors and Not Used for Commercial Purposes

This exemption allows the tax-free purchase of antique aircraft by collectors. Many of these sales are also exempted under the isolated or occasional sale provision of R.S. 47:301(10)(c) (See number 5, Sales Tax Section). The aircraft must be manufactured at least 25 years prior to the date of purchase. The purpose of this exemption is to provide financial assistance to antique aircraft collectors.

Legal Citation

R.S. 47:6001

Origin

Acts 1980, No. 567

Effective Date

September 12, 1980

Beneficiaries

Collectors of antique aircraft

Estimated Fiscal Effect

{ Exemptions }

188. Sale of Certain Antique Motor Vehicles

This exemption allows antique motor vehicles to be purchased without the payment of state and local sales and use tax. The antique motor vehicles must have been manufactured at least twenty-five years ago, not used for commercial purposes and valued in excess of \$10,000 dollars. Qualifying antique motor vehicles are still subject to the \$1,000 fee for the issuance of an antique license plate as provided in R.S. 47:463.8(B). The purpose of this exemption is to provide financial assistance to those who purchase antique motor vehicles.

Legal Citation

R.S. 47:6040, R.S. 47:463.8(B)(1)(b)(ii)

Origin

Acts 2019, No. 364

Effective Date

July 1, 2019

Beneficiaries

Collectors of antique motor vehicles

Estimated Fiscal Effect

Pertinent transactions are entirely exempt from state sales and use tax for FYE 6-24 and FYE 6-25. The Department is unable to estimate the fiscal effect as no data on these transactions could be provided by the Office of Motor Vehicles.

189. Business to Business Samples at Conventions, Trade Shows, Conferences, and Similar Events

This exemption allows items furnished free of charge as samples in business-to-business exchanges at or in conjunction with conventions, trade shows, conferences and similar events to be exempt from state excise and sales tax from August 1, 2023 through August 1, 2033.

Legal Citation

R.S. 47: 305.79

Origin

Acts 2023, No. 297

Effective Date

August 1, 2023 through August 1, 2033

Beneficiaries

Businesses receiving samples from other businesses at conventions, trade shows, conferences and similar events

Estimated Fiscal Effect

Pertinent transactions are entirely exempt from state sales and use tax for FYE 6-24 and FYE 6-25. Samples given free of charge are currently not subject to sales tax. The person providing the sample is subject to use tax. The estimated fiscal effect of this statute is \$0.

{ Exemptions }

190. Sales of Agricultural Fencing Materials to Commercial Farmers

This exemption allows commercial farmers to purchase agricultural fencing subject only to the 2% imposition under R.S. 47:302 for the period August 1, 2023 through June 30, 2029.

Legal Citation

R.S. 47:305.79

Origin

Acts 2023, No. 425

Effective Date

August 1, 2023 through June 30, 2029.

Beneficiaries

Commercial Farmers.

Estimated Fiscal Effect

Pertinent transactions are subject to a 2% state sales tax rate for FYE 6-24 and FYE 6-25.

Estimated Fiscal Effect	
FYE 6-24	FYE 6-25
\$700,000	\$714,000

{ Alternate-Reporting Methods }

191. Certain Interchangeable Components; Optional Method to Determine

This alternate-reporting method allows importers or users of certain measurement-while-drilling equipment to store equipment in the state without paying the use tax due upon importation. Instead, taxes would be paid on 1/60 of the total material cost of all equipment stored within Louisiana each month. The purpose of this method is to offer relief from use tax on equipment stored in Louisiana but seldom used in this state.

Legal Citation

R.S. 47:301(3)(d)

Origin

Acts 1990, No. 719

Effective Date

July 1, 1990

Beneficiaries

Companies that use certain measurement-while-drilling equipment

Estimated Fiscal Effect

This is an alternate reporting method, not an exemption, and will likely result in timing differences on taxes remitted. The estimated fiscal effect of this statute is \$0.

{ Alternate-Reporting Methods }

192. Helicopters Leased for Use in the Extraction, Production, or Exploration for Oil, Gas, or Other Minerals

This alternate-reporting method allows the lease or rental of certain helicopters used in the extraction, production, and exploration of oil, gas, and other minerals to be considered a sale of tangible personal property with an extended period of time allowed to remit any taxes due.

Helicopters acquired through a lease, rental, lease-purchase, or similar transaction by a company involved in the extraction, production, or exploration for oil, gas, or other mineral qualify for this method. Helicopters used by companies providing service to qualifying companies also qualify for this alternate-reporting method. Qualifying companies do not pay sales tax on lease or rental payments, but remit the tax on the sales price in equal installments over the terms of the lease, rental, or lease-purchase contract.

Legal Citation

R.S. 47:302.1

Origin

Acts 1984, No. 353

Effective Date

July 2, 1984

Beneficiaries

Companies involved in the extraction, production, or exploration for oil, gas, or other minerals

Estimated Fiscal Effect

This is an alternate reporting method, not an exemption, and will likely result in timing differences on taxes remitted. The estimated fiscal effect of this statute is \$0.

193. Cash-Basis Sales Tax Reporting and Remitting for Health and Fitness Club Membership Contracts

This alternate-reporting method allows health clubs to report and remit sales taxes on a cash basis and to report the receipts net of any imputed interest or collection fees. The purpose of this alternate-reporting method is to relieve clubs from the taxes on unpaid membership contracts.

Legal Citation

R.S. 47:303(F)

Origin

Acts 1985, No. 661, amended by Acts 1987, No. 379

Effective Date

September 30, 1985

Beneficiaries

Health and fitness clubs

Estimated Fiscal Effect

This is an alternate reporting method, not an exemption, and will likely result in timing differences on taxes remitted. The estimated fiscal effect of this statute is \$0.

{ Alternate-Reporting Methods }

194. Cash-Basis Reporting Procedure for Rental and Lease Transactions

This alternative method of tax payment allows lessors of tangible personal property to report and remit sales tax due after payment is collected rather than in the period that the rental or lease occurred. The purpose of this alternate-reporting method is to relieve lessors from the taxes on unpaid rental fees. This method of tax payment allows the lessors to avoid the loss of sales taxes remitted on transactions that ultimately become bad debts.

Legal Citation

R.S. 47:306(A)(2)

Origin

Acts 1985, No. 867

Effective Date

July 23, 1985

Beneficiaries

Lessors of property

Estimated Fiscal Effect

This is an alternate reporting method, not an exemption, and will likely result in timing differences on taxes remitted. The estimated fiscal effect of this statute is \$0.

195. Collection from Interstate and Foreign Transportation Dealers

This alternative method of tax payment allows transportation companies operating in interstate and foreign transportation of passengers or property to remit taxes based upon the percentage of Louisiana miles to total miles. Pursuant to R.S. 47:306.2(B)(2) "Louisiana mileage" shall not include mileage in Louisiana that is a segment or part of a stream of trade, traffic, transportation, or movement of passengers or property between a point in this state and a point located offshore beyond the territorial limits of any state. R.S. 47:306.2(B) (1) also provides that a unit of transportation measurement other than mileage may be used if appropriate based on industry custom and type of transportation. Those transportation dealers registered under R.S. 47:306.1 on June 22, 2005, and who provide transportation between points in Louisiana and points offshore outside the territorial limits of any state during the sales and use tax period immediately preceding June 22, 2005, are deemed to have elected to report under these statutes and shall begin reporting in accordance with them in lieu of R.S. 47:306.1 unless the taxpayer notifies the secretary to the contrary.

Legal Citation

R.S. 47:306.1, R.S. 47:306.2

Origin

Acts 1956, No. 438, amended by Acts 2005, No. 126

Effective Date

August 1, 1956

Beneficiaries

Interstate and foreign transportation dealers

Estimated Fiscal Effect

This is an alternate reporting method, not an exemption, and will likely result in timing differences on taxes remitted. The estimated fiscal effect of this statute is \$0.

{ Statutorily Prescribed Methods of Taxation }

196. Extended Time to Register Mobile Homes

This provision allows purchasers of mobile homes, as defined by R.S. 9:1149.2(3), to extend the time to apply for a certificate of title from five days after delivery to the 20th day of the month following the month of delivery of the home. This allows between 20 to 50 days to apply for a title. If a mobile home is immobilized prior to registration, the mobile home is not subject to sales tax. The purpose of this provision is to allow purchasers of mobile homes more time to immobilize the mobile home. However, beginning January 1, 2010, legislation eliminated the ability of manufactured home purchasers to avoid paying tax through an act of immobilization.

Legal Citation

R.S. 32:707(A)

Origin

Acts 1997, No. 272, amended by Acts 2009, No. 500

Effective Date

July 1, 1997

Beneficiaries

Purchasers of mobile homes that immobilize them at the time of purchase

Estimated Fiscal Effect

This statute was amended to eliminate the ability of manufactured home purchasers to avoid paying tax through an act of immobilization. This is a statutorily prescribed method of taxation, not an exemption, and will likely result in timing differences on taxes remitted. The estimated fiscal effect of this statute is \$0.

197. "Sales or Cost Price" of Refinery Gas

These exclusions define the valuation of refinery gas, except feedstock, either sold or produced. This value is determined for each calendar year. Sales of such property are subject to tax under R.S. 47:301(13)(d) and the use of such property by the producer is subject to the tax under R.S. 47:301(3) (f). The price of refinery gas shall be the maximum of 52¢ per MCF multiplied by a fraction the numerator of which shall be the posted price for a barrel of West Texas Intermediate Crude Oil on December 1 of the preceding calendar year and the denominator of which shall be \$29. This valuation applies to both state and local governments. The valuation for calendar year 2023 is \$1.453 and for calendar year 2024 is \$1.453. This valuation is identical to the valuation originally set under R.S. 47:305(D)(1)(h). (See number 111, Sales Tax Section.)

Legal Citation

R.S. 47:301(3)(f), R.S. 47:301(13)(d)

Origin

Acts 1996, No. 29, amended by Acts 2004, No. 49; Acts 2005, No. 458

Effective Date

July 2, 1996

Beneficiaries

Refineries producing refinery gas

Estimated Fiscal Effect

This is a valuation formula only. The estimated fiscal effect of this statute is \$0.

{ Statutorily Prescribed Methods of Taxation }

198. News Publications Distributed at No Cost to Readers

This provision sets the cost price of news publications that are distributed at no cost to their readers. In order for the method to apply, the publisher of the news publication must pay unrelated third parties to print the news publication. The cost price is the lesser of the following costs: (1) the printing costs paid to unrelated third parties to print such news publications, less any itemized freight charges for shipping the publication to the publisher and any itemized charges for paper and ink, or (2) payments to a dealer or distributor as consideration for distribution of the news publication

Legal Citation

R.S. 47:301(3)(h)

Beneficiaries

Publishers of news publications that are distributed at no cost to their readers

Estimated Fiscal Effect

This is a valuation formula only. The estimated fiscal effect of this statute is \$0.

199. Leases or Rentals of Railroad Rolling Stock and Leases or Rentals by Railway Companies and Railroad Corporations

This alternate-reporting method removes lessors of railroad rolling stock from the requirement to charge the lease or rental tax to their lessees. This alternate-reporting method still requires lessees or rentees, with the exception of railway companies or railroad corporations, to self-assess the lease or rental tax and remit the tax directly to the state. The purpose of this method is to relieve the lessors of railroad rolling stock from the burden of collecting the rental tax on rolling stock and to provide relief to railway companies and railroad corporations from the lease or rental tax.

Legal Citation

R.S. 47:301(4)(k)

Origin

Acts 1990, No. 444

Effective Date

September 7, 1990

Beneficiaries

Louisiana lessors of rail rolling stock and railway companies

Estimated Fiscal Effect

This is a statutorily prescribed method of taxation, not an exemption, and will likely result in timing differences on taxes remitted. The estimated fiscal effect of this statute is \$0.

{ Statutorily Prescribed Methods

of Taxation }

200. Sales Through Coin-Operated Vending Machines

This exclusion allows sales of tangible personal property through vending machines to be free of sales tax. This exclusion defines the sale to the dealer for resale in a vending machine to be a retail sale. The vending machine company is subject to tax on the purchase price of the property. No additional sales tax is due on the subsequent sale through the vending machine. The purpose of this exclusion is to define the taxable point of sale and to simplify the collection and reporting of the tax.

Legal Citation

R.S. 47:301(10)(b)(i)

Origin

Acts 1978, No. 756

Effective Date

September 8, 1978

Beneficiaries

Dealers who sell their product through vending machines

Estimated Fiscal Effect

This is a statutorily prescribed method of taxation, not an exemption. It will likely result in timing differences on taxes remitted. There is no reporting requirement for these transactions.

{Credits}

201. Vendor's Compensation

This credit compensates the dealer in accounting for and remitting the sales tax. Each dealer is allowed to deduct 1.05 percent from the tax due provided the reports are submitted and paid to the Department of Revenue on a timely basis. The purpose of this credit is to compensate the dealer in accounting for and remitting the sales taxes.

Effective July 1, 2018, the vendor's compensation rate was reduced to .84 percent. Act 1 of the Third Extraordinary Session imposed a 0.45% sales tax on all taxable transactions via R.S. 321.1; however, sales tax imposed pursuant to R.S. 321.1 is not eligible for vendor's compensation. The 0.84% is the mathematical equivalent of 4 cents out of 4.45 cents (4/4.45) of the .935% vendor's compensation.

Effective August 1, 2020, Act 27 of the 2020 First Extraordinary Session increased the rate of vendor's compensation from .935% to 1.05%.

Legal Citation

R.S. 47:306(A)(3)(a)

Origin

Acts 1948, No. 9, amended by Acts 1986, No. 916; Acts 1991, No. 709; Acts 1995, No. 1186; Acts 1996, 1st Ex. Sess., No. 32; Acts 1998, 1st Ex. Sess., No. 50; Acts 2001, No. 7; Acts 2013, No. 425; Acts 2016, 1st Ex. Sess., No. 15 Acts 2018, 3rd Ex. Sess., No. 1; Acts 2020, 1st Ex. Sess., No. 27

Effective Date

June 7, 1948

Effective August 1, 2020, Act 27 of the 2020 First Extraordinary Session increased the rate of vendor's compensation from .935% to 1.05%.

Beneficiaries

Dealers who report and remit taxes on a timely basis

Estimated Fiscal Effect

Pertinent transactions are allowed a credit in the amount of 1.05 percent on 4 cents out of 4.45 cents of state sales tax collected and remitted to the Department of Revenue on a timely basis.

Estimated Fiscal Effect		
FYE 6-24	FYE 6-25	
\$29,866,000	\$30,463,000	

{ Refunds }

202. Sales Tax Remitted on Bad Debts from Credit Sales

This refund provision grants financial relief to vendors who remit sales taxes to the state that they are subsequently unable to collect from their customers. The sales tax bad-debt recovery provision does not include rentals and leases. The purpose of this refund was to allow taxpayers a refund of sales taxes remitted to the Department, but not collected from their customers.

Legal Citation

R.S. 47:315

Origin

Acts 1976, No. 153, amended by Acts 1985, No. 516

Effective Date

July 20, 1976

Beneficiaries

Vendors who have remitted the tax on credit sales of tangible personal property that ultimately was uncollectible from their customers

Estimated Fiscal Effect

During fiscal year 2022-2023, \$1,437,352 in sales tax refunds were issued for bad debts on credit sales. The Department is unable to estimate the future fiscal effect of this refund since it fluctuates from year to year.

203. State Sales Tax Paid on Property Destroyed in a Natural Disaster

This refund provision gives financial assistance to persons who have suffered uninsured losses in natural disasters. The sales tax paid on destroyed property can be refunded upon the filing of a proper claim. The refund is based upon taxes paid by the owner on the destroyed property. The purpose of this refund is to provide financial relief to persons who have suffered uninsured losses in natural disasters.

Legal Citation

R.S. 47:315.1

Origin

Acts 1970, No. 592, amended by Acts 1972, No. 592; Acts 1973, No. 60; Acts 2001, No. 1032

Effective Date

August 17, 1969

Beneficiaries

Owners of property destroyed by a natural disaster in an area determined by the President of the United States to need federal assistance

Estimated Fiscal Effect

During fiscal year 2022-2023, a negligible amount in sales tax refunds tax refunds were issued for state sales tax paid on property destroyed in a natural disaster. The Department is unable to estimate the magnitude of natural disasters occurring in Louisiana in the future; therefore, the Department is unable to estimate the future fiscal effects.

{ Refunds }

204. Materials Used in the Construction, Restoration, or Renovation of Housing in Designated Areas

This refund provision offers a financial incentive to persons who renovate, restore, or rehabilitate existing structures or who construct new housing in certain blighted areas of the state. These areas are determined by local governing authorities. The purpose of this refund provision is to encourage people to improve the conditions of the blighted areas.

Legal Citations

R.S. 47:315.2, R.S. 40:582.1-582.7, R.S. 47:1515.1

Origin

Acts 1984, No. 292

Effective Date

September 3, 1984

Beneficiaries

People engaged in construction or renovation of real property in certain blighted areas of the state

Estimated Fiscal Effect

Pertinent transactions are subject to the full 4.45% state sales tax rate; therefore, there is no estimated tax loss for FYE 6-24 or FYE 6-25.

205. Sales, Leases, or Rentals of Durable Medical Equipment Paid by or Under Provisions of Medicare

This refund provision allows a person paying tax on the purchase or rental of durable medical equipment that is paid by or under the provisions of Medicare to request a refund of the state taxes paid. Most qualifying purchases are already exempted from the state sales tax under pertinent provisions of R.S. 47:305(D). However, leases are not exempted from sales tax under the provisions of R.S. 47:305(D).

Legal Citation

R.S. 47:315.3

Origin

Acts 1994, No. 25

Effective Date

August 15, 1994

Beneficiaries

Purchasers and lessees of qualifying durable medical equipment

Estimated Fiscal Effect

The Department is unable to estimate the future fiscal effect of this refund since it fluctuates from year to year.

{ Refunds }

206. Sales Tax Collected by Qualified Charitable Institutions

This provision allows a restricted refund of sales tax collected by a qualified charitable institution on the sale of donated tangible personal property or items made from donated property. The refund must be used exclusively in Louisiana for land acquisition, capital construction, or equipment, or related debt service or job training, job placement, employment, or other related community services and support program costs.

Legal Citation

R.S. 47:315.5

Origin

Acts 2007, No. 464

Effective Date

January 1, 2008

Beneficiaries

Qualified charitable institutions that sell donated tangible personal property or items made from donated property

Estimated Fiscal Effect

Pertinent transactions are subject to the full 4.45% state sales tax rate; therefore, there is no estimated tax loss for FYE 6-24 or FYE 6-25.

207. Louisiana Tax-Free Shopping Program

This provision offers refunds of state and local sales taxes on certain purchases made by international tourists to encourage increased tourism in Louisiana. By paying an annual \$100 fee, merchants will be included in a listing of tax-free stores which is distributed to international tourists. The purpose of the refund provision is to encourage tourists to purchase goods in Louisiana, which in turn benefits the retail dealers.

Legal Citation

R.S. 51:1301

Origin

Acts 1988, No. 535, amended by Acts 2001, 1st Ex. Sess. No. 7; Acts 2004 1st Ex. Sess., No. 14; Acts 2006, No. 76; Acts 2008, No. 232, Acts 2012, No. 435

Effective Date

July 8, 1988

Sunset Date

July 1, 2023

Beneficiaries

International tourists who travel and make purchases in Louisiana and the merchants who participate in the program

Estimated Fiscal Effect

During fiscal year 2022-2023, \$238,100 in sales tax refunds were issued for purchases qualifying under the Louisiana Tax-Free Shopping Program. Pertinent transactions are entirely exempt from state sales and use taxes for FYE 6-24 and FYE 6-25. The Department is unable to estimate the future fiscal effect of this refund since it fluctuates from year to year.

{ Rebate }

208. Motor Vehicles Used by Those with Orthopedic Disabilities

This rebate provision provides financial relief to individuals or entity on behalf of an individual purchasing vehicles to be used by persons with orthopedic disabilities. The modifications shall be made in accordance with a prescription or letter issued for the person by a physician, a licensed chiropractor, or a driver rehabilitation specialist. Orthopedically disabled means a person who has permanent, limited movement of body extremities and loss of physical functions, resulting in the need for a specially modified vehicle for transport. The purchaser may apply for a rebate of the state sales tax paid after necessary vehicle modifications have been made to transport the disabled person. The purpose of this rebate is to allow taxpayers a refund of the state sales tax paid to purchase vehicles for the disabled.

Legal Citation

R.S. 47:305.72

Origin

Acts 2019, No. 419

Effective Date

July 1, 2019

Beneficiaries

Purchasers of vehicles for those with orthopedic disabilities

Estimated Fiscal Effect

Pertinent transactions are entirely exempt from state sales and use taxes for FYE 6-24 and FYE 6-25.

Estimated Fiscal Effect		
FYE 6-24	FYE 6-25	
\$45,000	\$46,000	

209. Fiber-Optic Cable Equipment Rebate

This rebate authorizes a winning bidder that is awarded a census block in the Rural Digital Opportunity Fund Auction to claim a rebate of state and local sales and use taxes paid by the winning bidder on fiber-optic cable equipment used for broadband networks in unserved areas in Louisiana. The rebates amount to 50% of the sales and use tax paid by the winning bidder on fiber-optic cable equipment. Qualifying "Fiber-Optic Equipment" includes: (1) Telecommunications fiber; (2) Wires; (3) Poles; (4) Supports; (5) Lashing Cable; (6) Conduit; (7) Communication Handholes; and (8) Customer Premise Equipment.

Legal Citation

R.S. 47:305.73

Origin

Acts 2020, 1st Ex. Session, No. 35

Effective Date

July 1, 2020

Beneficiaries

Purchasers of Fiber-Optic Cable Equipment used for broadband networks in unserved areas in Louisiana

Estimated Fiscal Effect

Pertinent transactions are entirely exempt from state sales and use taxes for FYE 6-24 and FYE 6-25. No taxpayers claimed this rebate in FYE 6-23. Due to the unknown number of participants that will operate in the state and receive awards from the FCC, in addition to the wide variety of equipment eligible for the rebate, a reliable estimate of the magnitude of the revenue impact is not possible.

{ Rebate }

210. Hurricane Impacted Agricultural Fencing Materials Rebate

The rebate is available to commercial farmers for the repair or replacement of agricultural fencing materials. The damage to the fencing must have been caused by Hurricanes Laura, Delta, Zeta or Ida and occurred in a federally declared disaster area. The amount of the rebate is equal to the state sales and use tax amount paid. The rebate is not available for fence repair or replacement that has been paid for by insurance proceeds or state or federal funds unless those funds are taxable income or a repayable loan. The purchaser must have been a commercial farmer on or before January 1, 2022. The rebate may only be claimed once per calendar year. No rebates will be issued for purchases made after December 31, 2022, or for applications submitted after December 31, 2023. This exemption is repealed effective August 1, 2024.

Legal Citation

R.S. 47:305.77

Origin

Acts 2022, No. 88, Acts 2023, No. 425

Effective Date

May 24, 2022 through August 1, 2024

Beneficiaries

Commercial farmers who replaced or repaired fencing in federally declared disaster area substantially damaged by the 2020 and 2021 hurricanes

Estimated Fiscal Effect

Pertinent transactions are entirely exempt from state sales and use taxes for FYE 6-24 and FYE 6-25. The Department is unable to estimate the fiscal effect of this rebate because data on eligible purchases is not available.

{ State Exemptions with Prohibitions on Taxation }

211. Credit for Sales and Use Taxes Paid to Other States on Property Imported into Louisiana

This credit allows a person or company to reduce any use tax due by the equivalent sales tax lawfully paid to another qualified state. In order to qualify, the other state must allow a similar credit for Louisiana taxes and the tax charged must be similar in nature. The state of Louisiana has entered into agreements with other states to allow similar credits for Louisiana residents. The purpose of this provision is to reciprocate for the credit allowed by other states.

Legal Citation

R.S. 47:303(A)(3)(a)

Origin

Acts 1964, No. 171, amended by Acts 2005, No. 394

Effective Date

July 29, 1964

Beneficiaries

Persons and companies importing property into this state

Estimated Fiscal Effect

The Department is unable to estimate the fiscal effect; there is no reporting requirement for the data.

{ State Exemptions with Prohibitions on Taxation }

212. Credit for Use Tax Paid on Automobiles Imported by Certain Members of the Armed Services

This provision allows a credit to Louisiana residents, who have served in the armed services for two years or more for sales taxes paid on automobiles. This credit will be honored for state and local taxes paid to any other state. The purpose of this credit is to provide financial assistance to members of the armed services.

Legal Citation

R.S. 47:303(A)(3)(a)

Origin

Acts 1965, No. 122, amended by Acts 2005, No. 394

Effective Date

July 28, 1965

Beneficiaries

Louisiana residents who serve in the armed services

Estimated Fiscal Effect

The Department is unable to estimate the fiscal effect as no data on these transactions could be provided by the Office of Motor Vehicles.

213. Purchases Made with Food Stamps and WIC Vouchers

This exemption allows tax-free purchases of eligible food items if purchased with USDA food stamps or Women, Infants, and Children's (WIC) vouchers. The federal government issues food stamps and WIC vouchers to qualified participants to purchase eligible food items. States are not allowed to tax these purchases as a requirement for receiving federal funding for the food stamp and WIC programs. Repeal of this exemption would cost the state federal food stamp funding. The purpose of this exemption is to comply with the federal government's restrictions.

Legal Citation

R.S. 47:305.46

Origin

Acts 1986, No. 1028

Effective Date

October 1, 1987

Beneficiaries

Purchasers using food stamps and WIC vouchers

Estimated Fiscal Effect

Food items eligible to be purchased with food stamps or WIC vouchers would also fall under the constitutional exclusion as food for home consumption.

Pertinent transactions are entirely exempt from state sales and use taxes for FYE 6-24 and FYE 6-25.

Estimated Fiscal Effect	
FYE 6-24	FYE 6-25
\$79,036,000	\$80,617,000

{ State Exemptions with Prohibitions on Taxation }

214. Use of Vehicles in Louisiana by Active Military Personnel

This exemption allows active military personnel to transfer motor vehicles into Louisiana exempt from sales tax under the following conditions:

- the personnel is on active duty in Louisiana;
- sales tax was collected in the state in which the vehicle was purchased; and,
- the purchaser was a resident or stationed on military duty in the state in which the vehicle was purchased.

The vehicle becomes subject to Louisiana sales tax when the person leaves active military service. A credit is allowed for taxes paid to other states under R.S. 47:303(A). This statute is similar to provisions of the Federal Soldiers and Sailors Civil Relief Act of 1940 (50 U.S.C. 574). Because of the provisions of the federal act, the credit allowed for taxes paid other states is not expected to create an additional loss of tax revenues. The purpose of this provision is to reciprocate for the credit allowed by other states.

Legal Citation

R.S. 47:305.48

Origin

Acts 1989, No. 435

Effective Date

September 3, 1989

Beneficiaries

Active military personnel

Estimated Fiscal Effect

The Department is unable to estimate the fiscal effect as no data on these transactions could be provided by the Office of Motor Vehicles.

215. Sales of Food for Preparation and Consumption in the Home

The Louisiana Constitution prohibits the taxation of food sold for preparation and consumption in the home. The constitutional amendment was approved by voters on November 5, 2002, with the full exclusion effective July 1, 2003. Sales of prepared foods by grocery stores, department stores, variety stores, drug stores, delicatessens, convenience stores, meat markets, seafood markets, and similar businesses do not qualify for the exclusion and are subject to the state sales tax. The purpose of this prohibition is to provide financial relief to the general public on food purchases.

Legal Citation

La. Const. art. VII, § 2.2

Origin

Constitutional Amendment

Effective Date

January 1, 2003

Beneficiaries

The general public

Estimated Fiscal Effect

Pertinent transactions are entirely exempt from state sales and use taxes for FYE 6-24 and FYE 6-25.

Estimated Fiscal Effect	
FYE 6-24	FYE 6-25
\$596,178,000	\$608,102,000

Sales Tax

{ State Exemptions with Prohibitions on Taxation }

216. Sales of Electric Power or Energy to the Consumer for Residential Use

The Louisiana Constitution prohibits the taxation of natural gas, electricity, and water sold directly to the consumer for residential use. The constitutional amendment was approved by voters on November 5, 2002, with the full exclusion effective July 1, 2003. The purpose of the exclusion is to benefit the residential consumers of electrical utility services.

Legal Citation

La. Const. art. VII, § 2.2

Origin

Constitutional Amendment

Effective Date

January 1, 2003

Beneficiaries

Residential consumers of electrical utility services

Estimated Fiscal Effect

Pertinent transactions are entirely exempt from state sales and use taxes for FYE 6-24 and FYE 6-25.

Estimated Fiscal Effect			
FYE 6-24 FYE 6-25			
\$256,362,000	\$261,489,000		

217. Sales of Natural Gas to the Consumer for Residential Use

The Louisiana Constitution prohibits the taxation of natural gas, electricity, and water sold directly to the consumer for residential use. The constitutional amendment was approved by voters on November 5, 2002, with the full exclusion effective July 1, 2003. The purpose of the exclusion is to benefit the residential consumers of natural gas.

Legal Citation

La. Const. art. VII, § 2.2

Origin

Constitutional Amendment

Effective Date

January 1, 2003

Beneficiaries

Residential consumers of natural gas

Estimated Fiscal Effect

Pertinent transactions are entirely exempt from state sales and use taxes for FYE 6-24 and FYE 6-25. The estimated fiscal effect is included in number 216, sales tax section.

Sales Tax

{ State Exemptions with Prohibitions on Taxation }

218. Sales of Water to the Consumer for Residential Use

The Louisiana Constitution prohibits the taxation of natural gas, electricity, and water sold directly to the consumer for residential use. The constitutional amendment was approved by voters on November 5, 2002, with the full exclusion effective July 1, 2003. The purpose of the exclusion is to benefit the residential consumers of water utility services.

Legal Citation

La. Const. art. VII, § 2.2

Origin

Constitutional Amendment

Effective Date

January 1, 2003

Beneficiaries

Residential consumers of water utility services

Estimated Fiscal Effect

Pertinent transactions are entirely exempt from state sales and use taxes for FYE 6-24 or FYE 6-25. The estimated fiscal effect is included in number 216, sales tax section.

219. Drugs Prescribed by Physicians or Dentists

This exemption allows drugs prescribed by a physician or dentist and drugs that are dispensed to patients by hospitals under orders of a physician to be purchased free from sales tax. Drugs as defined in R.S. 47:301(20) include all pharmaceuticals and medical devices which are prescribed for use in the treatment of any medical disease. On November 5, 2002, voters approved a constitutional amendment that prohibits the taxation of prescription drugs. The purpose of this prohibition is to provide financial assistance to consumers.

Legal Citation

La. Const. art. VII, § 2.2

Origin

Constitutional Amendment

Effective Date

January 1, 2003

Beneficiaries

Hospitals and individuals who purchase prescription drugs

Estimated Fiscal Effect

Pertinent transactions are entirely exempt from state sales and use taxes for FYE 6-24 and FYE 6-25.

Estimated Fiscal Effect			
FYE 6-24 FYE 6-25			
\$588,680,000	\$600,453,000		

Sales Tax

{ State Exemptions with Prohibitions on Taxation }

220. Sales of Gasoline, Gasohol, and Diesel

The Louisiana Constitution prohibits the taxation of fuel that is subject to the road-use excise tax. This excludes most fuel sales, as most gasoline, gasohol, and diesel will be subject to road use tax. Gasoline, not subject to road use excise tax, is exempt from taxation of sales tax under R.S. 47:305(D) (1)(a). Gasohol, not subject to road use excise tax, is exempt from taxation under R.S.47:305.28 for gasohol produced, fermented, and distilled in Louisiana. The fiscal effect of the constitutional exclusion is shown in this section. The purpose of this prohibition is to give a tax break to consumers.

Legal Citation

La. Const. art. VII, § 27

Origin

Constitutional Amendment

Effective Date

January 1, 1990

Beneficiaries

Consumers of road use gasoline and gasohol

Estimated Fiscal Effect

Pertinent transactions are entirely exempt from state sales and use taxes for FYE 6-24 and FYE 6-25.

Estimated Fiscal Effect			
FYE 6-24 FYE 6-25			
\$562,810,000	,000 \$574,066,000		

{ Introduction }

The Department of Economic Development (LED) administers various tax exemptions and incentive programs for the benefit of qualifying businesses. The State Board of Commerce and Industry is responsible for reviewing and approving or disapproving applications for many of the tax incentive programs administered by the LED.

Depending on the legislative intent, businesses must meet specific criteria to be eligible for the various tax exemptions and incentives and once approved, must continue to comply with the program guidelines to maintain eligibility. The purpose of these tax exemption and incentive contracts is to encourage specific economic development.

Types of Tax Exemptions

Tax exemptions can be in the form of sales and use tax rebates and exemptions, rebates and credits for income taxes, corporation franchise tax, and other taxes imposed by the state.

Significant Changes 2023 Regular Legislative Session

Act 251 recognizes the reauthorization of the federal Small Business Research and Development Act and extends the sunset on the Louisiana Research and Development Tax Credit from December 31, 2025 to December 31, 2029. Effective June 12, 2023.

Act 253 extends the sunset of the Angel Investor Tax Credit Program to July 1, 2030, and removes the provisions referencing requirements under the federal opportunity zones. Effective June 12, 2023 for taxable periods beginning on or after January 1, 2024.

Act 350 updates the Research and Development tax credit to recognize the reauthorization of the federal Small Business Research and Development Act. The Act also defines the term "incentive" as a credit, rebate or exemption administered by the Department of Economic Development and creates an exception to the current anti-stacking provision for taxpayers receiving a state grant through the Small Business Innovation Retention Fund or Small Business Innovation Recruitment Fund. Applicable to taxable periods on or after January 1, 2023. Effective June 12, 2023.

Act 411 provides that productions for which a motion picture production tax credit is sought must include a promotional graphic acknowledging financial assistance of the state, and eliminates the current alternative marketing option. Act 411 eliminates loan guarantees and deal closing funds as eligible expenses for purposes of the 75% distribution of funds received by the Department of Economic Development (LED) from the application fee. However, workforce development programs and other motion pictures programs, as defined by LED regulation are added as eligible expenses. In addition, the Act prohibits taxpayers who fail to file or pay local, state, or federal tax returns or taxes, respectively, from earning or utilizing the credit until all obligations have been satisfied and a notice of cancellation or equivalent is filed. Finally, the Act eliminates the current 20% reservation on the front-end \$150 million cap imposed on amounts certified, and extends the current July 1, 2025 sunset date to July 1, 2031. Effective August 1, 2023.

Index of Exemptions

R.S. 25:1226 et seq.
Brownfields Investor Tax Credit
Cane River Heritage Tax Credit
Ports of Louisiana Tax Credits
Motion Picture Investor Tax Credit
Research and Development Tax Credit
Digital Interactive Media and Software Tax Credit
Louisiana Motion Picture Incentive Program
Louisiana Capital Companies Tax Credit Program
New Markets Tax Credit
University Research and Development Parks
Industrial Tax Equalization Program
Exemptions for Manufacturing Establishments
Enterprise Zones.
Sound Recording Investor Tax Credit
Urban Revitalization Tax Incentive Program
Mentor-Protégé Tax Credit.
Technology Commercialization Credit and Jobs Program
Angel Investor Tax Credit Program
Musical & Theatrical Productions Tax Credit
Retention and Modernization Credit
Green Job Industries Credit
Louisiana Quality Jobs Program
Corporate Tax Apportionment Program
Corporate Headquarters Relocation Program
Competitive Projects Payroll Incentive Program
Procurement Processing Company Rebate Program
Louisiana Import Tax Credit

Atchafalaya Trace Heritage Area Development Zone Tax Exemption

This program is directed at small businesses that make use of the natural, cultural and historic assets of the Heritage Area.

The Board of Commerce and Industry, after receiving approval from the review board consisting of the secretary of the Department of Revenue, secretary of Culture, Recreation and Tourism, chairman of the Atchafalaya Trace Heritage Area Commission, chairman of the House Committee on Ways and Means, chairman of the Senate Revenue and Fiscal Affairs Committee, the executive director of the Atchafalaya Trace Commission, and with the approval of the governor, may enter into contracts with heritage-based cottage industry concerns located in the development zone to grant tax credits to promote economic development and the creation of new jobs.

Qualifications

- The business must be located in the Heritage Area that covers the 13 parishes of Assumption, Avoyelles, Concordia, East Baton Rouge, Iberia, Iberville, Lafayette, Pointe Coupee, St. Landry, St. Martin, St. Mary, Terrebonne, and West Baton Rouge.
- The owner of the business must be a resident of the Heritage Area development zone.
- The business must make sustainable use of the cultural or natural heritage of the Heritage Area for purposes which include interpreting, accessing, developing, promoting, or reinforcing the unique character and characteristics of the heritage area.

Tax Credit

The tax credits that may be granted are:

- a \$1,500 credit for the business; and
- a \$1,500 credit for each net new hire of one full-time or two part-time employees for a position that did not previously exist, and new employees must have been a resident of the Heritage Area for at least 30 days prior to employment.
- Both credits were reduced by Act 125 of the 2015 Legislative Session to \$1,200.

The credits can be claimed against individual income tax or corporation income or franchise taxes, and the tax credit contracts are for five years.

1. Atchafalaya Trace Heritage Area Development Zone Tax Exemption (continued)

Legal Citation

R.S. 25:1226 et seq.

Regulations

LAC 25:XI.101 et seq.

Origin

Acts 2002 1st Ex. Sess., No. 112, amended by Acts 2007, No. 299; Acts 2008, No. 743; Acts 2014, No. 832; Acts 2015, No. 125; Acts 2017, No. 400 and 403

Effective Date

January 1, 2003

Sunset Date

No new applications to receive tax exemptions or credits will be approved on or after January 1, 2020.

Beneficiaries

Heritage-based cottage industry located in the development zone

Estimated Fiscal Effect

This program has sunsetted. No activity is anticipated because at the time of publication, we have no data on the carry forward credits available for use.

2. Brownfields Investor Tax Credit

The purpose of the brownfields investor tax credit is to stimulate environmental economic development in Louisiana by encouraging the cleanup, redevelopment, and productive reuse of brownfields sites in the state. A brownfields site is an identified area in the state for which the expansion, redevelopment, or reuse may be complicated by the presence or potential presence of a hazardous substance, pollutant, or contaminant.

Application and Approval

- Applications for the brownfields investor tax credits for remedial investigations and remediation actions must be jointly submitted to LED and the Department of Environmental Quality (DEQ).
- Upon receipt of the application, DEQ will issue a site specific identification number, which will be forwarded to LED and the Board of Commerce and Industry.
- Within 30 days of receipt of the application, DEQ will file any objections with the LED.
- The Board of Commerce and Industry will then make its recommendations to the governor for a final determination of the request for the tax credit.
- After approval by the governor, the applicant may proceed with the voluntary remedial investigation with DEQ's oversight.
- After a satisfactory demonstration that the voluntary remedial investigation is complete, DEQ will approve the remedial investigation report and issue a certificate of completion to the taxpayer-applicant and forward it to the LED secretary, the Board of Commerce and Industry, and the secretary of the Department of Revenue.
- The certificate of completion will entitle the taxpayer to the 15 percent investigation tax credit.
- After approval by the governor of a voluntary remediation tax credit application, the applicant may proceed with his voluntary remediation action.
- After satisfactory demonstration that the voluntary remedial action has been accomplished and DEQ approves the voluntary remediation action report, DEQ will issue a certificate of completion to the taxpayerapplicant and shall forward a copy to the LED secretary and the secretary of the Department of Revenue.

2. Brownfields Investor Tax Credit (continued)

Investor Tax Credit

Taxpayers are allowed a credit against state income tax for the investment in a voluntary remediation action or a voluntary remedial investigation as follows:

- 15 percent of the total investment on the certified completion date of a voluntary remedial investigation at a state-certified site.
- 25 percent of the total investment on the certified completion date of a voluntary remediation action at a state-certified site.
- Tax credits may never exceed the total investment in the site

Provisions effective for all taxable periods beginning on or after January 1, 2008

Acts 2007, No. 392 amends 47:6021 as follows:

- 15 percent of the total investment made in a voluntary remedial investigation at a state-certified site.
- 50 percent of the total investment made in a voluntary remediation action at a state-certified site.

The Act also makes the brownfields tax credit transferable and provides that no credit will be allowed for any expenditures for which a taxpayer receives a credit, rebate, or other tax incentive granted by the state under any other provision of law.

Application of Tax Credits

- All entities taxed as corporations for state tax purposes must claim credit on their corporation income and franchise tax return.
- Individuals must claim credit on their individual income
 tax return
- Estates or trusts must claim credit on their fiduciary income tax returns.
- Entities not taxed as corporations must claim credit on the partner's tax returns

Credit may be taken against the income tax for the taxable period in which the credit is earned and if the tax credit exceeds the amount of taxes due, any unused credit may be carried forward for ten years.

2. Brownfields Investor Tax Credit (continued)

Recapture of Credits

- If the secretary of DEQ or the Department of Revenue finds that funds for which a taxpayer received credits are not invested in and expended with respect to a statecertified assessment or remediation then the investor's state income tax for the taxable period will be increased by the amount necessary for the recapture of credit.
- Taxpayer applying for the credit will be required to reimburse DEQ for audits or recapture of credits.
- Credits previously granted to a taxpayer may be recovered by the secretary of the Department of Revenue through any collection remedy authorized by R.S. 47:1561.
- The only interest that may be assessed and collected on recovered credits is interest at a rate three percentage points above the rate provided in R.S. 9:3500(B)(1), which shall be computed from the original due date of the return on which the credit was taken.

Ineligible Participants

No corporation or partnership including any company owned, affiliated, or controlled, in whole or in part, by any company or person that is a responsible person or is in default on a loan made by the state or a loan guaranteed by the state, or any company or person who has ever declared bankruptcy under which an obligation of the company or person to pay or repay public funds or monies was discharged as a part of such bankruptcy will be eligible to receive this tax incentive.

Legal Citation

R.S. 47:6021

Origin

Acts 2005, No. 156, amended by Acts 2007, No. 392; Acts 2013, No. 418

Effective Date

July 1, 2005

Sunset Date

No new credits can be granted after December 31, 2009

2. Brownfields Investor Tax Credit (continued)

Beneficiaries

Taxpayers that invest in a qualifying voluntary remediation action or a voluntary remedial investigation as well as citizens of the state who benefit from the cleanup, re-development and re-use of these sites

Estimated Fiscal Effect

This program has sunsetted. No activity is anticipated because at the time of publication, we have no data on the carry forward credits available for use.

3. Cane River Heritage Tax Credit

This program is directed at small businesses that make use of the natural, cultural and historic assets of the Cane River Heritage Area.

The Department of Culture, Recreation and Tourism may enter into contracts for periods not exceeding five years with a heritage-based cottage industry in order to facilitate the tax credits authorized by this Section. No contract shall be granted for any exemptions or credits which are not directly related to the concern located within the development zone, and no tax exemption or credit shall be granted for any tax or portion of a tax applicable to operations or activities of a concern located outside of the development zone.

Qualifications

- The business must be located in a Heritage Area development zone.
- The business must make sustainable use of the cultural or natural heritage of the Heritage Area for purposes which include interpreting, accessing, developing, promoting, or reinforcing the unique character and characteristics of the Heritage Area.

Tax Credit

The credits that may be granted are:

- a \$1,500 credit for the business, and
- a \$1,500 credit for each net new hire of one full-time or two part-time employees for a position that did not previously exist, and new employees must have been a resident of the Heritage Area for at least 30 days prior to employment.
- Both credits were reduced by Act 125 of the 2015 Legislative Session to \$1,080.

Legal Citation

R.S. 47:6026

Origin

Acts 2007, No. 299, amended by Acts 2008, No. 743; Acts 2011, No. 56; Acts 2013, No. 304; Acts 2015, No. 125; Acts 2015, No. 357; Acts 2016, 1st Ex. Sess., No. 29; Acts 2017, No. 400

Effective Date

August 15, 2007

Sunset Date

No new applications to receive tax exemptions or credits will be accepted on or after January 1, 2018.

Beneficiaries

Individuals and businesses engaged in heritage-based commercial activities in the Cane River Heritage Area

3. Cane River Heritage Tax Credit (continued)

Estimated Fiscal Effect

This program has sunsetted. No activity is anticipated because at the time of publication, we have no data on the carry forward credits available for use.

4. Ports of Louisiana Tax Credits

The purpose of these credits is to encourage private investment in and the use of state port facilities in Louisiana. Because public funding sources for ports and port infrastructure facilities have not kept pace with the need to expand our ports and port facilities, it is determined that private investment and public-private partnerships should be encouraged as a means to assist the state in financing improvements to our state ports and port infrastructure facilities. The credits are as follows:

- 1. Ports of Louisiana Investor tax credit for the total capital costs of a qualifying project
 - LED will issue a credit for a qualifying project if the commissioner of administration, after approval of the Joint Legislative Committee on the Budget, certifies to LED securing the project will result in a significant positive economic benefit to the state.
 - After certification from the commission, LED may grant a tax credit up to 72% of the total capital costs of a qualifying project to be taken at up to five percent per tax year or shall grant such other amount of tax credit to be taken at such other percentage which is warranted by the significant positive economic benefit determined by the commissioner, but no tax credit granted for a qualifying project shall exceed \$1.8 million per tax year; however, the total amount of credits granted on a qualifying project cannot exceed the total cost of the project. In addition, the Investor Tax Credits granted by the department to any recipient pursuant to this Section shall be limited to an amount which shall not result in a reduction of tax liability by all recipients of such credits to exceed \$4.5 million in any fiscal year.
 - Investors earn the credit at the time expenditures are made, but no credits can be applied against a tax liability until July 1, 2014 and not until the project is approved by and LED certifies cost expenditures. LED will certify capital cost expenditures no less than twice during the duration of the qualifying project unless the investing company agrees, in writing, to reimburse the LED for the costs of any additional certifications.
 - Prior to issuance of any tax credit, a cooperative endeavor agreement shall be fully executed between the investing company or entity proposing the qualifying project and the public port in whose geographic jurisdiction the proposed qualifying project is to be located indicating cooperation and support among all of the parties.

4. Ports of Louisiana Tax Credits (continued)

- Unused credits may be carried forward as a credit against subsequent tax liability for a period not to exceed ten years.
- 2. Ports of Louisiana Import Export Cargo credit
 - Taxpayers must apply to and receive certification from LED.
 - Taxpayers eligible for certification include those international business entities which provide to the department a verified statement of cargo volume data for the calendar year prior to the year of the application, specifically including the total annual volume and tons of breakbulk or containerized cargo imported and exported from or to, manufacturing, fabrication, assembly, distribution, processing, or warehousing facilities located in Louisiana.
 - An applicant whose exports and imports are limited to bulk commodities does not qualify.
 - LED will provide a statement of certification to each taxpayer that is certified for the credit after approval of the Joint Legislative Committee on the Budget. The certification, which is also sent to LDR, will contain the taxable year or years for which the taxpayer is allowed the credit and the amount of tax credit allocated for such taxable year or years.
 - The credit is equal to the product of multiplying five dollars by the taxpayer's number of tons of qualified cargo for the taxable year which exceeds the precertification tonnage or the product of multiplying the number of dollars by the taxpayer's number of tons of qualified cargo for the taxable year or portion of a taxable year which exceeds the pre-certification tonnage which is warranted by the significant positive economic benefit determined by the commissioner, whichever is less. In addition, the Import-Export Cargo credits granted by the department to any recipient shall be limited to an amount which shall not result in a reduction of tax liability by all recipients of such credits to exceed six million two hundred fifty thousand dollars in any fiscal year.
 - Credits will be allowed if the commissioner of administration certifies to LED that the increased utilization of public port facilities and other activity in Louisiana associated with the import or export of the international business entities qualified cargo will result in a positive economic benefit to the

4. Ports of Louisiana Tax Credits (continued)

state and such certification is approved by the Joint Legislative Committee on the Budget, which approval shall not be granted earlier than July 1, 2014.

Application of Credits

- Individuals must claim credit on their individual income
 tax return
- Estates or trusts must claim credit on their fiduciary income tax returns.
- Entities taxed as corporations will claim credit on their corporation income and franchise tax return.
- Entities not taxed as corporations will claim the credit on the returns of the partners or members.

Legal Citation

R.S. 47:6036

Origin

Acts 2009, No. 474, amended by Acts 2011, No. 146; Acts 2013, No. 431; Acts 2015, No. 125; Acts 2015, No. 357; Acts 2017, No. 245; Acts 2021, No. 81

Effective Date

August 15, 2009, for taxable periods beginning on or after January 1, 2009

Sunset Date

July 1, 2025

Beneficiaries

Port facilities in the state

Estimated Fiscal Effect

The Department is unable to estimate the future fiscal effect because the Department does not have data on approved or pending contracts. During Fiscal Year 2022-23, no tax credits were claimed.

5. Motion Picture Investor Tax Credit

The purpose of the tax credit is to encourage development in Louisiana of a strong capital base for motion picture production in order to achieve an independent, self- supporting industry.

- For state certified productions meeting certain criteria, the program provides a tax credit of up to 40% for qualified expenditures.
- For Qualified Entertainment Companies (QEC) meeting certain criteria, the program provides a payroll tax credit of up to 20%.

Limitation of the Credit

- LED program issuance cap for applications received on or after July 1, 2017, LED shall issue no more than \$150 million per fiscal year.
- LDR taxpayer claim cap beginning July 1, 2017, tax credit claims and transfers to the state shall not exceed \$180 million per fiscal year.
- For applications received on or after July 1, 2017, credits may not be transferred or sold to another taxpayer.
- Effective August 1, 2023, taxpayers are prohibited from earning, transferring, or using a credit if he owes a delinquent federal, state, or local tax obligation. The taxpayer must certify that there is no delinquent federal, state, or local tax obligation.

Application of Credits

- Individuals must claim credit on their individual income
 tax return
- Estates or trusts must claim credit on their fiduciary income tax returns.
- Entities taxed as corporations will claim credit on their corporation income and franchise tax return.
- Entities not taxed as corporations will claim the credit on the returns of the partners or members

Transferability of the Credit

For applications submitted prior to July 1, 2017, any tax credits allocated to a person may be transferred back to the state for eighty-five cents per dollar or any tax credits allocated to a person and not previously claimed by any tax-payer against his income tax may be transferred or sold to another person for a \$200 transfer fee per transferee subject to the following conditions:

• A single transfer or sale may involve one or more transferees.

5. Motion Picture Investor Tax Credit (continued)

- Transferors and transferees must submit notification of any transfer or sale of tax credits to LED and LDR within 30 days after the transfer or sale of the tax credits.
- Failure to comply with the transfer requirements will result in the disallowance of the tax credit until the taxpayers are in full compliance.
- The credit transfer or sale does not extend the time in which the credit can be used.
- The transferee must apply the credits in the same manner and against the same taxes as the taxpayer originally awarded the credit.

For applications submitted on or after July 1, 2017, tax credits may be transferred back to the state for ninety cents per dollar, subject to a 2% transfer fee.

Legal Citation

R.S. 47:6007

Origin

Acts 1992, No. 894, amended by Acts 1997, No. 658; Acts 2002, 1st Ex. Sess., No. 6; Acts 2003, No. 551; Acts 2003, No. 1240; Acts 2004, 1st Ex. Sess., No. 7; Acts 2005, No. 456; Acts 2007, No. 456; Acts 2009, No. 530 and 478; Acts 2013, No. 178; Acts 2014, No. 646; Acts 2015, No. 129; Acts 2015, No. 134; Acts 2015, No. 141; Acts 2015, No. 142; Acts 2015, No. 143; Acts 2015, No. 144; Acts 2015, No. 357; Acts 2015, No. 361; Acts 2015, No. 412; Acts 2015, No. 417; Acts 2015, No. 425; Acts 2015, No. 451; Acts 2015, No. 452; Acts 2016, 1st Ex. Sess., No. 29; Acts 2017, No. 223, 309 and 384; Acts 2023, No. 411

Effective Date

Taxable periods beginning on or after January 1, 1993

Sunset Date

July 1, 2031

Beneficiaries

Investors in state-certified motion picture productions

Fiscal Effect

An analysis of the type of credits and buybacks for Fiscal Year 2022-23 is as follows:

Fiscal Effect				
FYE 6-23 % of Tota				
Individual Income Tax	\$1,285,225	0.95%		
Corp. Income Tax	\$130,846,673	97.30%		
Fiduciary Income Tax	\$2,350,312	1.75%		
Total	\$134,482,210	100.00%		

5. Motion Picture Investor Tax Credit (continued)

Revenue loss in the amount of \$130,681,062 for buybacks were issued under the cap on the credit for FYE 6-23.

Estimated Fiscal Effect			
FYE 6-24 FYE 6-25			
\$180,000,000	\$180,000,000		

The estimated fiscal effect of this credit is limited by the cap placed on the credit by Acts 2015, No. 134.

The estimated revenue loss for FYE 6-24 and FYE 6-25 does not reflect the lower tax rate as provided by Acts 2021, Nos. 395 and 396.

6. Research and Development Tax Credit

The purpose of the research and development tax credit is to encourage new and continuing efforts to conduct research and development activities within this state.

The Louisiana Research and Development Program provides up to a 30% tax credit on qualified research expenditures incurred in Louisiana. The program is open to companies that have incurred research and development expenditures in Louisiana and meet certain requirements.

Louisiana has three different types of research and development applicants who earn credits at different rates and have different filing requirements:

- Increase in Louisiana Research and Development (50+ employees)
- Small Business Innovation Research Grant (SBIR/STTR)
- Less than 50 Employees

The following types of businesses that do not have a pending or issued United States patent directly related to the qualified research expenditures for which a credit is being claimed pursuant to La. R.S. 47:6015 are ineligible to apply for or receive benefits unless specifically invited by the LED to do so:

- a. professional services firms as defined by departmental rule,
- b. businesses primarily engaged in custom manufacturing and custom fabricating as defined by departmental rule.

Sale of Unused Tax Credits

For expenditures made in 2003 through 2008, taxpayers who are awarded tax credits in excess of their tax liabilities for a given year may elect to sell their unused tax credits to taxpayers with a Louisiana tax liability provided all of the following criteria are met:

- 1. The unused credits are sold for a minimum of 75 percent of the value of the tax benefits.
- The taxpayer seeking to sell the unused credits belongs to one of the traditional or seed clusters as defined by LED.
- 3. The taxpayer seeking to sell the unused credit employs no more than 225 employees, of which 75 percent must be Louisiana citizens.
- 4. The sale of the tax credit must be approved by LED.

6. Research and Development Tax Credit (continued)

5. The purchaser of unused credits must apply the credits in the same manner and against the same taxes as the taxpayer originally awarded the credit.

Application of Credits

- Individuals must claim credit on their individual income tax return.
- Estates or trusts must claim credit on their fiduciary income tax returns.
- Entities taxed as corporations will claim credit on their corporation income and franchise tax return.
- Entities not taxed as corporations will claim the credit on the returns of the partners or members

Transferability of the Credit

Credits certified for tax years 2018 and forward which are based upon participation in either the Small Business Technology Transfer Program or the Small Business Innovation Research Grant program that were not previously claimed by any taxpayer against his income or corporation franchise tax may be transferred or sold to another Louisiana taxpayer with a \$200 transfer fee per transferee subject to the following conditions:

- A single transfer or sale may involve one or more transferees.
- Transferors and transferees must submit notification of any transfer or sale of tax credits to LED and LDR within 30 days after the transfer or sale of the tax credits.
- Failure to comply with the transfer requirements will result in the disallowance of the tax credit until the taxpayers are in full compliance.
- The credit transfer or sale does not extend the time in which the credit can be used.
- The transferee must apply the credits in the same manner and against the same taxes as the taxpayer originally awarded the credit.

Legal Citation

R.S. 47:6015

Regulations

LAC 13:I.2901 et seq.

Origin

Acts 2002 1st Ex. Sess., No. 9, amended by Acts 2005, No. 402; Acts 2009, No. 477; Acts 2011, No. 407; Acts 2013, No. 257; Acts 2015, No. 133, 357, 361, and 412; Acts 2017, No. 336; Acts 2020 1st Ex. Sess., No. 13; Acts 2023, No. 251 and 350

6. Research and Development Tax Credit (continued)

Effective Date

For income tax years beginning after December 31, 2002 and franchise tax years beginning after December 31, 2003

Sunset Date

No credit shall be allowed for research expenditures, Small Business Technology Transfer Program funds received, or Small Business Innovation Research Grant funds received after December 31, 2029.

Beneficiaries

Qualifying taxpayers increasing research activities in Louisiana or taxpayers participating in the Small Business Technology Transfer Program or the Small Business Innovation Research Grant Program.

Fiscal Effect

An analysis of the income and corporation franchise tax credits for Fiscal Year 2022-23 is as follows:

Fiscal Effect			
FYE 6-23		% of Total	
Corporate Income Tax	\$1,229,292	10.70%	
Individual Income Tax	\$8,681,804	75.57%	
Fiduciary Income Tax	\$32,733	0.29%	
Corp. Franchise Tax	\$1,544,255	13.44%	
Total	\$11,488,084	100.00%	

Estimated Fiscal Effect			
FYE 6-24 FYE 6-25			
\$7,400,000	\$8,000,000		

The estimated revenue loss for FYE 6-24 and FYE 6-25 does not reflect the lower tax rate as provided by Acts 2021, Nos. 389, 395, and 396.

7. Digital Interactive Media and Software Tax Credit

The purpose of the tax credit is to encourage development of a strong capital base for the production of digital interactive media in order to achieve a more independent, selfsupporting industry.

Louisiana's Digital Media and Software Tax Credit provides up to a 25 percent refundable tax credit for in-state labor, coupled with up to an 18 percent refundable credit for eligible production expenses.

- No cap and no minimum requirement.
- The tax credit is available for a refund of 100% of its value claimed on Louisiana state tax return OR certified applicants can receive 85% of the value earned as a rebate any time during the year.

Application of Tax Credits

- All entities taxed as corporations for state tax purposes must claim credit on their corporation income and franchise tax return.
- Individuals must claim credit on their individual income tax return.
- Entities not taxed as corporations must claim credit on the partner's tax returns.

The tax credit will be allowed against the taxpayer's income tax due for the taxable period in which the credit is earned and the immediately preceding period.

If the tax credit exceeds the amount of taxes due, any unused credit may be carried forward as a credit against subsequent tax liability for a period not to exceed ten years.

The amount of the tax credit may not exceed the amount of taxes due for the taxable period.

Transferability of the Credit

For tax credits earned for expenditures made on or before December 31, 2011, any tax credits allocated to a person and not previously claimed by any taxpayer against his income tax may be transferred or sold to another person, subject to the following conditions:

- A single transfer or sale may involve one or more transferees.
- Transferors and transferees must submit notification of any transfer or sale of tax credits to LED and LDR within 30 days after the transfer or sale of the tax credits.
- Failure to comply with the transfer requirements will result in the disallowance of the tax credit until the taxpayers are in full compliance.

Digital Interactive Media and Software Tax Credit (continued)

- The credit transfer or sale does not extend the time in which the credit can be used.
- The transferee must apply the credits in the same manner and against the same taxes as the taxpayer originally awarded the credit.

Legal Citation

R.S. 47:6022

Origin

Acts 2005, No. 346, amended by Acts 2009, No. 454; Acts 2011, No. 415; Acts 2013, No. 418; Acts 2015, No. 125; Acts 2015, No. 357; Acts 2015, No. 412; Acts 2017, No. 400

Effective Date

June 30, 2005

Beneficiaries

Taxpayers that invest in a state-certified digital interactive media production in Louisiana as well as citizens who benefit from a more independent, self-supporting digital interactive media industry

Fiscal Effect

An analysis of the income and corporation franchise tax credits and rebates for Fiscal Year 2022-23 is as follows:

Fiscal Effect			
	FYE 6-23		
Corporate Income Tax	\$11,066,100	65.42%	
Corporate Income Rebates	\$5,805,197	34.32%	
Fiduciary Income Tax	\$0	0.00%	
Individual Income Tax	\$43,580	0.26%	
Corp. Franchise Tax	\$0	0.00%	
Total	\$16,914,877	100.00%	

Estimated Fiscal Effect		
FYE 6-24 FYE 6-25		
\$86,343,000	\$20,000,000	

The estimated revenue loss for FYE 6-24 and FYE 6-25 does not reflect the lower tax rate as provided by Acts 2021, Nos. 389, 395, and 396.

8. Louisiana Motion Picture Incentive Program

The purpose of the tax credit is to encourage development in Louisiana of a strong capital base for motion picture production in order to achieve an independent, self- supporting industry.

State certified motion picture production companies meeting certain criteria and certified prior to December 31, 2005 may be exempt from payment of sale and use tax and eligible for an employment tax credit in an amount issued by the Department of Economic Development.

This program sunset January 1, 2006, and is distinct from the Louisiana Motion Picture Production Tax Credit Program provided for under La. R.S. 47:6007. (See #6 above.)

Legal Citation

R.S. 47:1121 et seq., R.S. 47:301(10)(a)(vi)

Origin

Acts 1990, No. 480, amended by Acts 1998, No. 55; Acts 2001, No. 9; Acts 2002, 1st Ex. Sess., No. 1; Acts 2002, 1st Ex. Sess., No. 5; Acts 2003, No. 551; Acts 2005, No. 456

Effective date

July 18, 1990

Sunset date

Sales tax exclusion expires January 1, 2006. Productions must be certified before December 31, 2005, to be eligible for the employment tax credit.

Repealed

Acts 2017, No. 323, effective June 22, 2017

Beneficiaries

Qualified production companies and Louisiana residents employed by such companies as well as state and local economies

Estimated Fiscal Effect

This credit is repealed as of June 22, 2017.

Louisiana Capital Companies Tax Credit Program

The purpose of the Louisiana Capital Companies Tax Credit Program is to provide assistance in the formation and expansion of new businesses that create jobs in the state by providing for the availability of venture capital financing to entrepreneurs, managers, inventors, and other individuals for the development and operation of qualified Louisiana businesses.

Program Administration

- LED is responsible for maintaining and interpreting program policy.
- The Office of Financial Institutions (OFI) is responsible for performing the program's regulatory and examination functions.

Certification of a Capital Company

- Companies desiring certification as a Louisiana Capital Company must apply to the OFI Commissioner.
- The capitalization must be at least \$200,000.
- Within 60 days of application, the OFI commissioner will issue the certification and notify the Department of Revenue and the commissioner of insurance of the certification or refuse the certification and notify the applicant the grounds for the refusal.
- The OFI commissioner must furnish a list of persons or businesses who may claim the tax credit to the Department of Revenue and the commissioner of insurance quarterly.

Income Tax Credit or Premium Tax Reduction

- Any person who invests in the certified capital of a certified Louisiana capital company may claim either an insurance premium tax reduction or an income tax credit in the taxable year in which the investment is made.
- The income tax credit is 35 percent of the capital investment.
 - 1. The total income tax credits granted to all taxpayers are limited to \$2 million per calendar year.
- 2. If the total credits requested exceed \$2 million during any calendar year, the tax credits will be allocated among certified Louisiana capital company groups.

9. Louisiana Capital Companies Tax Credit Program (continued)

- Insurance premium tax reductions are allowed as follows:
 - For tax reduction credits granted to investors prior to January 1, 2001, the tax reduction will be applied to the premium tax liability not to exceed ten percent of the premium tax reduction in any one year until one hundred percent of the premium tax reduction has been claimed by the insurer; or
- 2. For tax reduction credits granted to investors after January 1, 2001, the tax reduction will not be applied to any premium tax liability generated within two years from the date of investment and will be applied to the premium tax liability not to exceed 12 percent of the premium tax reduction in any one year until one hundred percent of the premium tax reduction has been claimed by the insurer;
- 3. The tax reduction credits may not exceed the premium tax liability in any taxable year.
- 4. If a holder of premium tax reduction credits does not use credits that are generated after December 31, 1999, and which are eligible to be used in a given calendar year, those premium tax reduction credits may be carried forward and used in any subsequent year until such credits are exhausted; provided, the reduction in any taxable year shall not exceed the premium tax liability for the taxable year.
- 5. Tax reduction credits are not allowed for investments made after December 31, 2003.
- 6. The total insurance premium tax credits granted in any calendar year may not result in an additional reduction of total premium tax revenues greater than \$5 million.
- 7. If the total requests for premium tax credits exceed the \$5 million maximum amount, the premium tax credits will be allocated to the certified Louisiana capital company groups.

9. Louisiana Capital Companies Tax Credit Program (continued)

Transfer of Tax Credits

- LED will provide for the transfer or sale of premium and income tax credits.
- The transfer or sale of income or premium tax credits will be restricted to transfers or sales between affiliates and sophisticated investors.
- No acquirer of tax credits will be able to use any premium tax credit earned after July 1, 2002, until at least the second anniversary of the investment date of the investment pool from which the premium tax credits were earned.
- Even though a transfer or sale of credits may involve several entities, only one election may be made during any calendar quarter.
- An investor in a certified Louisiana capital company may only transfer or sell credits once during a calendar quarter and the entity that purchases the credit may not transfer credits obtained during the quarter in which the credits are transferred or purchased.
- In any subsequent calendar year, the purchaser of the credits may make one transfer election per calendar quarter.

Corporation Income and Franchise Tax Exemption

- Any corporation that is a certified Louisiana capital company will be exempt from the corporation income tax and the corporation franchise tax for five consecutive taxable periods.
- The corporation income tax exemption begins with the taxable period in which the capital company is certified.
 If the corporation is certified before the beginning of its first taxable period, the exemption will begin with the corporation's first taxable period.
- The corporation franchise tax exemption begins with the next taxable period following the taxable period in which capital company is certified. If the corporation is certified before the beginning of its first taxable period, the exemptions will begin with the corporation's second taxable period.

Legal Citation

R.S. 51:1921 et seq.

Regulations

LAC 10:XV.301 et seq.

9. Louisiana Capital Companies Tax Credit Program (continued)

Origin

Acts 1983, No. 642, amended by Acts 1984, No. 891; Acts 1986, No. 695 and 915; Acts 1987, No. 703; Acts 1989, No. 496; Acts 1992, No. 849; Acts 1993, No. 279; Acts 1994, 3rd Ex. Sess., No. 9; Acts 1996, No. 21; Acts 1997, No. 58 and 366; Acts 1998, No. 70; Acts 2001, No. 8, 9, and 1122; Acts 2002, No. 84

Effective Date

Taxable periods beginning after December 31, 1985

Program Termination

No capital companies may be certified to begin the program after June 30, 2003, and no capital investments may be certified after December 31, 2003.

Beneficiaries

Individuals who need venture capital to develop and operate a qualified Louisiana business

Estimated Fiscal Effect

This credit has sunsetted and no activity is anticipated.

10. New Markets Tax Credit

The purpose of the new markets tax credit is to encourage and attract private sector qualified equity investment in a qualified community development entity in the state.

- A tax credit is allowed for investments in qualified low-income community development entities (CDEs).
- Before claiming the tax credit, investors must make application to the Department of Revenue and the credits will be allocated on a first-come, first-served basis.
 All requests received on the same business day will be treated as received at the same time, and if the aggregate amount of the tax credit requests received on a single business day exceeds the total amount of available tax credits, tax credits will be approved on a pro rata basis.
- Investors are eligible for the tax credit if the Community Development Entity (CDE) has made qualified lowincome community investments and no more than 25 percent of their investments in low-income communities are in the form of loans.
- Qualified low-income community investments cannot consist of investments secured by any state or federal governmental entity.
- Unused credits can be carried over to succeeding years until used.

Limitations on Tax Credit

- The \$50 million cap on the credit for initial investments made after July 1, 2007 has been reached.
- The \$25 million cap for investments made in 2008 authorized by Act 4 of the 2008 Second Extraordinary Session has been reached.
- The \$12.5 million cap for investments made in 2009 authorized by Act 4 of the 2008 Second Extraordinary Session has been reached.
- The \$12.5 million cap for investments made in 2010 authorized by Act 463 of the 2009 Regular Legislative Session has been reached.

Legal Citation

R.S. 47:6016

Origin

Acts 2002, No. 66, amended by Acts 2005, No. 424; Acts 2007, No. 379; Acts 2009, No. 463; Acts 2013, No. 265

Effective Date

Tax years beginning on or after September 1, 2002

10. New Markets Tax Credit (continued)

Sunset Date

No tax credits will be allowed for qualified equity investments made after August 31, 2013.

Related Provision

R.S. 47:6016.1

Beneficiaries

Private sector capital investors investing in certain low-income community investments

Fiscal Effect

During Fiscal Year 2022-23, no credits were claimed.

Estimated Fiscal Effect

The estimated fiscal effect for this program is based on no new credits being issued and the use of credits being carried forward. At the time of publication, we have no data on the carry forward credits and the Department is unable to estimate the fiscal effect for FYE 6-24.

11. University Research and Development Parks

The purpose of these tax exemption contracts is to encourage the development of university biomedical research and development parks. The Board of Commerce and Industry, with the approval of the governor and the Joint Legislative Committee on the Budget, can grant tax exemption contracts for university research and development parks as follows:

- Corporation franchise tax exemptions;
- Corporation income tax exemptions;
- Exemptions from any other taxes imposed by the state;
- Rebates of sales and use taxes on machinery, equipment, materials, and building supplies; and
- Rebates of sales and use taxes on any other goods and services.

The total annual amount of the state exemptions may not exceed 30 percent of the liability for corporate franchise, income, and state sales and use taxes of the business for the previous fiscal year. The total annual sales tax rebate amount for any fiscal year may not exceed the sales tax liability for the previous fiscal year.

This exemption contract may be granted for a period not to exceed five years and renewed for periods of up to five additional years, provided that the total number of years of the exemption does not exceed ten years.

Legal Citation

R.S. 17:3389

Regulations

LAC 13:I.1501 et seq.

Origin

Acts 1991, No. 1023, amended by Acts 2017, No. 386

Effective Date

September 6, 1991

Sunset Date

July 1, 2017

Beneficiaries

University-related research and development parks that qualify as well as Louisiana citizens who benefit from improved health care, job creation and improved economic conditions

Estimated Fiscal Effect

This credit has sunsetted and no activity is anticipated.

12. Industrial Tax Equalization Program

This program's purpose is to encourage the establishment and retention of manufacturing establishments, headquarters, or warehousing and distribution establishments in Louisiana by providing a procedure whereby the total state and local taxes imposed upon these establishments may be reduced, after all other tax incentives for specific sites are applied, to the levels imposed by other competing states.

Requirements for Exemption

The Board of Commerce and Industry may enter into a tax equalization contract only if each of the following requirements are met by the manufacturing establishment, headquarters, or warehousing and distribution establishments:

- The establishment must either be located in another state or be located in Louisiana and contemplating locating in another state that has equivalent or comparable advantages as the area in Louisiana in which the establishment is or seeks to be located.
- The state in which the establishment is located or is contemplating locating must have a total state, parish, and local tax structure that offers a greater tax advantage to the establishment than does the taxing structure of Louisiana.
- The applicant for tax equalization may be any form of business entity.
- The sites under consideration in Louisiana and the competing state must be valid and viable for the proposed operations.
- The secretary of the Department of Economic Development must make a recommendation to the governor to extend an invitation to apply for tax equalization.
- The applicant must receive an invitation to apply from the governor.

Tax Exemptions

Tax exemptions will be granted to entities in the following priority:

- New or retained manufacturing establishment
 - 1. Corporation franchise tax.
 - 2. Corporation income tax.

12. Industrial Tax Equalization Program (continued)

- 3. Sales and use tax on machinery and equipment to be used in manufacturing.
- 4. Sales and use taxes on materials and supplies necessary for the manufacture or production of the product of the new manufacturing establishment.
- 5. Any other taxes imposed by the state to which like businesses are subject.
- New or retained headquarters
 - 1. Corporation franchise tax.
 - 2. Corporation income tax.
 - Sales and use tax on purchases and leases of, and repairs to, machinery and equipment that is used in the on-site operation of the new headquarters facility.
 - 4. Sales and use tax on purchases of tangible personal property used in the construction of the new headquarters facility.
 - 5. Any other taxes imposed by the state to which like businesses are subject.
- New or retained warehousing and distribution establishment
 - 1. Corporation franchise tax.
 - 2. Corporation income tax.
 - Sales and use tax on purchases and leases of, and repairs to, machinery and equipment that is used in the on-site operation of the warehousing and distribution establishment.
 - 4. Sales and use tax on purchases of materials and supplies necessary for the on-site operation of the warehousing and distribution establishment.
 - 5. Sales and use tax on purchases of tangible personal property used in the construction of the warehousing and distribution establishment.
- 6. Any other taxes imposed by the state to which like businesses are subject.

Commuter Airline Sales Tax Exclusion

R.S. 47:3204(L) provides a state sales tax exclusion for purchases or leases of airplane equipment, airplane parts, and airplanes by any commuter airline domiciled in the state as defined in R.S. 47:305.21.

12. Industrial Tax Equalization Program (continued)

Legal Citation

R.S. 47:3201-3205

Regulations

LAC 13:I.1901 et seq.; LAC 13:I.2101 et seq.; LAC 13:I.2301 et seq.; LAC 13:I.2501 et seq.

Origin

Acts 1966 Ex. Sess., No. 12, amended by Acts 1976, No. 381; Acts 1985, No. 3; Acts 1987, No. 307; Acts 1989, No. 491; Acts 1993, No. 400; Acts 2005, No. 403; Acts 2007, No. 389

Effective Date

September 3, 1989

Beneficiaries

Companies that locate new manufacturing establishments, new headquarters, and new warehouse and distribution establishments in the state, as well as Louisiana citizens who benefit from new employment, production and income opportunities

Fiscal Effect

An analysis of the types of exemptions for Fiscal Year 2022-23 is as follows:

Fiscal Effect			
	FYE 6-23	% of Total	
Sales Tax Exemptions	\$0	0.00%	
Corp. Income Tax Exemptions	\$1,309,022	59.37%	
Individual Income Tax Exemptions	\$434,839	19.72%	
Corp. Franchise Tax Exemptions	\$461,097	20.91%	
Fiduciary Income Tax Exemptions	\$0	0.00%	
Total	\$2,204,958	100.00%	

Estimated Fiscal Effect	
FYE 6-24	FYE 6-25
\$2,161,000	\$2,118,000

The estimated revenue loss for FYE 6-24 and FYE 6-25 does not reflect the lower tax rate as provided by Acts 2021, Nos. 389, 395, and 396.

13. Exemptions for Manufacturing Establishments

The purpose of the exemption for manufacturing establishments program is to induce industrial development in the state, encourage the establishment of new business enterprises and the retention and expansion of existing businesses that fit the Vision 2020 profile.

Applications must be submitted to LED and, at the same time, notices of the application and amount and type of exemption must be sent to each member of the legislature and to the assessor and governing authority of each political subdivision where the manufacturing establishment is located or is to be located.

LED will review the application to determine whether the requirements for an exemption contract have been satisfied and will determine whether exemptions should be provided in a contract to be recommended to the Board of Commerce and Industry.

The Board of Commerce and Industry will review any recommendations for exemptions made by the governor and LED and conduct public hearings on any application for exemption. The board will forward its recommendations and the proposed tax exemption contract and all other supporting documents to LED, the governor, the Legislative Budget Committee, the assessor, each member of the legislature, and the governing authority of the political subdivision before the governor takes action. Upon receipt of the recommendations and proposed contract the governor and the Legislative Budget Committee will each have 30 days to approve or reject the contract and, if approved, to return the contract to the board, LED and Revenue for implementation.

The Board of Commerce and Industry with approval of the governor may enter into contracts for periods not exceeding five years and the contracts may be renewed for periods of up to five years, provided that the total number of years of exemption shall not exceed 15 years unless provided in R.S. 47:3204(B)(1)(b).

Requirements for Exemption

The secretary of economic development and the Board of Commerce and Industry may consider any of the following factors in determining whether to award manufacturing establishment exemptions:

 The benefits to the state in terms of continued employment opportunities, investments in, and modernization of, facilities, expenditures for goods and services, and contributions to the revenue base of the state and local governments and the creation of new and additional permanent jobs.

13. Exemptions for Manufacturing Establishments (continued)

- 2. Competitive conditions existing in other states or in foreign nations.
- 3. The economic viability of the applicant, and the effect of any tax exemptions on economic viability.
- 4. The effect on applicant of temporary supply and demand conditions.
- 5. The effect of casualties and natural disasters.
- 6. The effect of United States and foreign trade policies.
- 7. The effect of federal laws and regulations bearing on the economic viability within the state of the applicant.
- 8. The competitive effect of like or similar exemptions granted to other applicants.
- 9. Those terms and conditions of the contract that provide for guarantees of employment and for clawbacks in the event of nonperformance of such guarantees and other terms and conditions favorable to the continued operation and staffing of the business.

Tax Exemptions that May be Granted:

- 1. Corporation franchise tax.
- 2. Corporation income tax.
- 3. State sales and use taxes on machinery and equipment to be used by the applicant, on materials and building supplies, whether purchased directly or through a contractor, to be used in repair, reconstruction, modification, or construction of plant and facilities, and on materials and supplies used in the manufacture or production of the applicant's product.
- 4. State sales and use taxes on any other goods and services used or consumed by the applicant.
- 5. Any other state taxes imposed directly on the applicant.

Legal Citation

R.S. 47:4301-4306

Regulations

LAC 13:I.1701 et seq.

Origin

Acts 1982, No. 773, amended by Acts 1987, Nos. 356, 535, and 921; Acts 1998, No. 32; Acts 1993, No. 400; Acts 1998, No. 32; Acts 2005, No. 403; Acts 2007, No. 389

Effective Date

September 10, 1982

13. Exemptions for Manufacturing Establishments (continued)

Beneficiaries

Companies that establish or expand manufacturing operations in the state, as well as Louisiana citizens who benefit from new employment, production and income opportunities

Fiscal Effect

During Fiscal Year 2021-22, \$1,250,291 in sales tax rebates were issued.

Estimated Fiscal Effect		
FYE 6-24	FYE 6-25	
\$750,000	\$735,000	

The estimated revenue loss for FYE 6-24 and FYE 6-25 does not reflect the lower tax rate as provided by Acts 2021, Nos. 389, 395, and 396.

14. Enterprise Zones

Enterprise zones are areas with high unemployment, low income, or a high percentage of residents receiving public assistance.

The Enterprise Zone, or EZ program is a jobs incentive program that provides Louisiana income and franchise tax credits to a new or existing business located in Louisiana creating permanent net new full-time jobs, and hiring at least 50% of those net new jobs from one of four targeted groups. The benefit provides:

- Either a one-time \$3,500 or \$1,000 job tax credit for each net new job created.
- A rebate of state sales and use taxes paid at the prevailing rate on qualifying materials, machinery, furniture, and/ or equipment purchased or a 1.5% refundable investment tax credit on the total capital investment, excluding tax exempted items. The state sales and use tax rebate or 1.5% rebate shall not exceed \$100,000 per net new job created under the contract.

Eligibility

This program is open to any Louisiana business (new or existing) not engaged in gaming, residential development, a church, retail business or restaurant with NAICS of either 44, 45, or 722, and that will:

- Create a minimum of 5 permanent net new full-time jobs within 24 months of their project start date or increase their current nationwide employment by 10% within the first 12 months.
- Hire 50% or more of the net new jobs created from one or more of the certification requirements from these targeted groups:
 - 1. Residency-someone living within an enterprise zone within the state;
 - People receiving an approved form of public assistance;
 - 3. People lacking basic skills. A person performing below a ninth grade proficiency in reading, writing or mathematics; or
 - 4. People unemployable by traditional standards.
- Businesses with NAICS codes beginning with 44, 45, 721 and 722 can participate in the program if the advance notification is filed on or after July 1, 2020, and before December 31, 2021. Retail businesses eligible to participate in the program because of Acts 2020 1st Ex. Sess., No. 28 are not eligible to earn benefits after June 30, 2023.

14. Enterprise Zones (continued)

Jobs Tax Credit

- Either a one-time \$3,500 or \$1,000 jobs tax credit for each certified net new job created.
- Effective July 6, 2007, an employee must be a U.S. citizen and domiciled in Louisiana or establish domicile in Louisiana within 60 days of their employment.
- The jobs tax credit can be claimed against the taxpayer's state income or franchise tax liabilities and Limited Liability Companies and Subchapter S corporations may pass the job tax credit to the owners listed on the enterprise zone contract.
- The tax credits may be carried forward up to 10 years from the year earned.

Sales Tax Rebate

- State sales and use tax rebates are paid on materials, furniture, fixtures, machinery and equipment purchased and used on the enterprise zone site.
- Items must be delivered during the project or construction period.
- The rebate period cannot exceed 30 months. For projects with advance notifications filed on or after April 1, 2016, the amount of the rebate of sales and use taxes is limited to one hundred thousand dollars per net new job created.

Investment Tax Credit

- Effective July 10, 2007, taxpayers are given the option between the state sales and use tax rebate and a refundable investment income tax credit equal to 1.5 percent of qualified expenditures.
- Qualified expenditures are defined as amounts classified as capital expenditures for federal income tax purposes plus exclusions from capitalization provided for in Internal Revenue Code Section 263(a)(1)(A) through (L), minus the capitalized cost of land, capitalized leases of land, capitalized interest, capitalized costs of manufacturing machinery and equipment to the extent the capitalized manufacturing machinery and equipment costs are excluded from sales and use tax pursuant to R.S. 47:301(3), and the capitalized cost for the purchase of an existing building. For projects with advance notifications filed on or after April 1, 2016, the amount of the investment income tax credit is limited to one hundred thousand dollars per net new job created.

14. Enterprise Zones (continued)

Application of Jobs Tax Credits

- Individuals must claim credit on their individual income
 tax return
- Estates or trusts must claim credit on their fiduciary income tax returns.
- Entities taxed as corporations will claim credit on their corporation income and franchise tax return.
- Entities not taxed as corporations will claim the credit on the returns of the partners or members

Legal Citation

R.S. 51:1781 et seq.

Regulations

LAC 13:I.701 et seq.

Origin

Acts 1981, No. 901, amended by Acts 1982, No. 120; Acts 1992, No. 1024; 1993 R.S., H.C.R. No. 71; Acts 1995, No. 194 and 581; Acts 1997, No. 624, 647, 1155, and 1172; Acts 1999, No. 386 and 977; Acts 2000, No. 46; Acts 2001, No. 9; Acts 2002, 1st Ex. Sess., No. 4; Acts 2002, No. 36; Acts 2003, No. 1203 and 1240; Acts 2005, No. 388, 339, and 443; Acts 2007, No. 271 and 279; Acts 2011, No. 359; Acts 2012, No. 45; Acts 2013 No. 141 and 423; Acts 2015, No. 114, 126, and 426; Acts 2016, 1st Ex. Sess., No. 18 and 28; Acts 2017, No. 206 and 386; Acts 2018, No. 11; Acts 2020, 1st Ex. Sess., No. 12 and 28

Effective Date

September 11, 1981

Sunset Date

LED shall not accept any advance notification on or after July 1, 2026.

Beneficiaries

Companies who meet the statutory criteria and that locate new business establishments in designated enterprise zones, as well as Louisiana citizens who benefit from new employment, production and income opportunities

14. Enterprise Zones (continued)

Fiscal Effect

An analysis of the types of exemptions for Fiscal Year 2022-23 is as follows:

Fiscal Effect		
	FYE 6-23	% of Total
Sales Tax Rebate	\$2,624,404	11.38%
Corp. Income Tax Jobs Credit	\$67,948	0.29%
Investment Credit	\$17,132,656	74.26%
Individual Income Tax Jobs Credit	\$2,748,993	11.92%
Fiduciary Income Tax Jobs Credit	\$60,626	0.26%
Corp. Franchise Tax Jobs Credit	\$435,511	1.89%
Total	\$23,070,138	100.00%

Estimated Fiscal Effect		
FYE 6-24	FYE 6-25	
\$35,800,000	\$35,084,000	

The estimated revenue loss for FYE 6-24 and FYE 6-25 does not reflect the lower tax rate as provided by Acts 2021, Nos. 389, 395, and 396.

15. Sound Recording Investor Tax Credit

The purpose of the tax credit is to encourage development in Louisiana of a strong capital and infrastructure base for sound recording productions in order to achieve a more independent, self-supporting music and sound recording industry.

- For state certified productions meeting certain criteria, the program provides a tax credit of up to 18% for qualified expenditures.
- For Qualified Music Companies (QMC) meeting certain criteria, the program provides a payroll tax credit of up to 15%.
- There is an additional ten percent credit to the base investment credit if the base investment is expended by a Qualified Music Company (QMC) on a sound recording production of a resident copyright.
- After certification of credits, LED submits the tax credit certification letter to LDR. Upon receipt of the tax credit certification letter and any necessary additional information, LDR makes payment to the investor from the current collections of the taxes collected pursuant to Chapter 1 of Subtitle II of this Title, as amended.

Limitation on Tax Credit

- The total amount of credits certified during any calendar year is limited to \$2.16 million, with 50% of the program cap reserved for QMC's.
- The QMC per project cap is \$100,000 per year, and for applications received prior to July 1, 2021, the credit shall never reduce an investor's income tax liability below 50% of the amount of the liability prior to the application of the credit. For applications received on or after July 1, 2021, the credit is refundable.
- Credits will be granted on a first-come, first-served basis.
- If the total amount of credits applied for exceeds \$2.16 million, the excess will be treated as having been applied for on the first day of the subsequent year.

Legal Citation

R.S. 47:6023

Origin

Acts 2005, No. 485, amended by Acts 2007, No. 368; Acts 2009, No. 475; Acts 2013, No. 385; Acts 2015, No. 125; Acts 2015, No. 357; Acts 2015, No. 412; Acts 2017, No. 275, 323 and 400; Acts 2019, No. 363; Acts 2021, No. 401

Effective Date

For tax years beginning on or after January 1, 2006

Sunset Date

July 1, 2026

15. Sound Recording Investor Tax Credit (continued)

Beneficiaries

Investors in state-certified sound recordings projects

Fiscal Effect

During Fiscal Year 2022-23, \$47,229 in rebates were issued.

Estimated Fiscal Effect		
FYE 6-24	FYE 6-25	
\$50,000	\$49,000	

The estimated revenue loss for FYE 6-24 and FYE 6-25 does not reflect the lower tax rate as provided by Acts 2021, Nos. 395, and 396.

Urban Revitalization Tax Incentive Program

The purpose of the Urban Revitalization Tax Incentive Program is to stimulate business and industrial growth in the depressed areas of the state by providing assistance to businesses and industries and by providing tax incentives in these areas.

Administration of Program

- LED is responsible for administering the program.
- LED will establish criteria for qualifications of urban revitalization zones based on unemployment, youth unemployment, per capita income, migration, and the number of residents receiving public assistance.
- LED will only designate urban revitalization zones after receiving notice from the appropriate governing authority that the governing authority agrees to the following:
- 1. Devise and implement a program to improve police protection within the zone.
- 2. Give priority to the use in the zone of any applicable funds received from the federal government.
- 3. Assist LED in certifying employers to be eligible for the benefits of this program.
- Authorize LED to supersede certain specified local regulations and ordinances that may serve to discourage economic development within the revitalization zone.
- 5. Assist LED in evaluating progress made in any revitalization zone within its jurisdiction.

Requirements

- The business enterprise and its contractors give preference and priority to Louisiana business enterprises and to Louisiana suppliers, contractors, and labor, except where not reasonably possible to do so without added expense, substantial inconvenience, or sacrifice in operational efficiency.
- Requests for exemptions must be accompanied by an endorsement resolution approved by the governing body of the appropriate municipality, parish, port district, or industrial development board in whose jurisdiction the establishment is to be located.
- The business is or shall be located within the boundaries of an urban revitalization zone.

16. Urban Revitalization Tax Incentive Program (continued)

- The business located in an urban revitalization zone and receiving benefits certifies that at least 35 percent of its employees:
 - 1. Are residents of the same or a contiguous revitalization zone as the location of the business.
 - Were receiving some form of public assistance prior to employment.
 - Were considered unemployable by traditional standards or lacking in basic skills.
 - 4. Any combination of the above.
- Employee certifications must be updated annually if the business is to continue receiving benefits.

Incentives

The Board of Commerce and Industry after consultation with the secretaries of LED and LDR, and with the approval of the governor, may enter into contracts to provide for the following tax incentives:

- Exemption from all or a portion of the state income taxes for five years and renewable once for five years.
- Exemption from all or a portion of the state corporate franchise taxes for five years and renewable once for five years.
- \$5,000 tax credit per net new employee as determined by the company's average annual employment reported under the Louisiana Employment Security Law.
 - This tax credit may be applied to any state income or franchise tax liability during the taxable year in which the increase in average annual employment occurred.
 - If the entire credit cannot be used in the year earned, the excess of the credit can be refunded.
- These incentives are in lieu of any incentives under the Enterprise Zone Program.

Legal Citation

R.S. 51:1801 et seq.

Origin

Acts 2005, No. 466, amended by Acts 2017, No. 323 and 400

Effective Date

July 1, 2005

Sunset Date

July 1, 2017

16. Urban Revitalization Tax Incentive Program (continued)

Beneficiaries

Businesses and industries that locate in urban revitalization zones, as well as Louisiana citizens who benefit from new employment, production and income opportunities

Estimated Fiscal Effect

This program has sunsetted. No activity is anticipated because at the time of publication, we have no data on the carry forward credits available for use.

17. Mentor-Protégé Tax Credit

The Mentor-Protégé tax credit program allows qualifying entities that fulfill the terms of a Mentor-Protégé Agreement to earn a refundable tax credit. Qualifying mentors must possess a favorable financial health, including profitability for at least two years; demonstrate its capability to provide managerial or technical skills transfer or capacity building; and meet the goals and objectives of the Mentor-Protégé Agreement. Qualifying protégés must be certified active in the Small And Emerging Business Development Program or registered and approved in the Small Entrepreneurship Program by LED and be willing to participate with a mentoring firm. The program is limited to issue \$1,000,000 in credits per year and each Mentor-Protégé agreement is limited to \$50,000 of credits.

Legal Citation

R.S. 47:6027

Origin

Acts 2007, No. 356

Effective Date

Effective for all income tax years beginning on or after January 1, 2007, and franchise tax years beginning on or after January 1, 2008.

Sunset Date

December 31, 2011

However, taxpayers have twenty years to utilize the credit.

Beneficiaries

Established companies acting as a mentor and smaller, emerging Louisiana-based businesses who are the protégé

Estimated Fiscal Effect

This program has sunsetted. No activity is anticipated because at the time of publication, we have no data on the carry forward credits available for use.

18. Technology Commercialization Credit and Jobs Program

The purpose of the technology commercialization credit program is to induce companies to invest in the commercialization of Louisiana technology in Louisiana. The technology must be created by a Louisiana business and researched by a Louisiana university or college. The program provides a 40 percent refundable tax credit for companies that invest in the commercialization of Louisiana technology and a six percent payroll rebate for the creation of new, direct jobs.

Tax Credits

- Qualifying individuals or businesses that invest in the commercialization of Louisiana technology in the state may apply for a tax credit on any income or corporation franchise tax liability and earn a refundable tax credit based on new jobs created.
- Qualifying research centers that develop Louisiana technology to be commercialized may apply for a refundable tax credit based on new jobs created.
- Income or corporation franchise tax credit is equal to 28.8 percent of the amount of money invested in commercialization costs for one business location meeting the requirements of R.S. 51:2353(C).
- Credits will be granted for a period of not less than five tax years and can be renewed for an additional five tax years if further qualifications are meet.
- Neither credit can be applied for and granted for more than ten consecutive tax years for the same location.

Application of Tax Credits

- Entities taxed as corporations for state tax purposes must claim credit on their corporation income and franchise tax return.
- Individuals, estates, and trusts must claim credit on their income tax return.
- Entities not taxed as corporations must claim credit on the partner's tax returns.

Legal Citation

R.S. 51:2351 et seq.

Regulations

LAC 13:I.2701 et seq.

Origin

Acts 2002 1st Ex. Sess., No. 8, amended by Acts 2007, No. 41; Acts 2011, No. 416; Acts 2015, No. 125; Acts 2017, No. 400

18. Technology Commercialization Credit and Jobs Program (continued)

Effective Date

Income tax years beginning after December 31, 2002, and franchise tax years beginning after December 31, 2003

Sunset Date

No tax credits shall be granted or earned after July 1, 2017. However, taxpayers have 20 years to claim credits previously earned.

Beneficiaries

Qualifying individuals or businesses that invest in the commercialization of Louisiana technology

Estimated Fiscal Effect

This program has sunsetted. No activity is anticipated because at the time of publication, we have no data on the carry forward credits available for use.

19. Angel Investor Tax Credit Program

The purpose of the Angel Investor Tax Credit Program is to encourage third parties to invest in early stage wealth-creating businesses in the state, expand the state's economy by enlarging its base of wealth creating businesses, and to enlarge the number of quality jobs available to retain the presence of young people educated in the state.

Qualifications

The Angel Investor Tax Credit Program is administered by LED. Individuals or entities that invest in a Louisiana Entrepreneurial Business that is domiciled in the state, employs 50 or fewer full-time employees, and has gross annual sales of less than \$10 million or has a business net worth of less than \$2 million may apply for income or corporation franchise tax credits for a period of five tax years.

Applicants must meet the following qualifications:

- The investment in the Louisiana Entrepreneurial Business must be an investment that is at risk and not secured or guaranteed. "At risk" means that the repayment of the investment is entirely dependent on the success of the business.
- The funds invested by the applicant cannot have been raised as a result of other Louisiana tax incentive programs, funds pooled or organized through capital placement agreements for the purpose of equity and venture capital investing unless approved by LED, or as the result of illegal activity.
- Angel investors cannot be the principal owners of the business who are involved in the operation of the business as a full-time professional activity nor can their spouses and relatives within the third degree of consanguinity or affinity. A principal owner means one or more persons who own an aggregate of 50 percent or more of the Louisiana Entrepreneurial Business.
- The use of proceeds from the investment must be used for capital improvements, plant equipment, research and development, working capital for the business, or other business activity as may be approved by LED. The proceeds cannot be used to pay dividends, repay shareholder's loans, redeem shares, or repay debt unless approved by LED.
- The applicant must meet the definition of accredited investor established by LED.
- The investment in the Louisiana Entrepreneurial Business by the applicant must be maintained for three years unless otherwise approved by LED.

19. Angel Investor Tax Credit Program (continued)

Louisiana Entrepreneurial Business must meet the following requirements:

- The principal business operations of the business are located in Louisiana.
- Before the investment by the taxpayer, the business has received approval as qualified to receive angel investor tax credits by LED.
- The Louisiana Entrepreneurial Business must demonstrate that it will be a wealth-creating business for Louisiana by demonstrating in its business plan that it will have more than 50 percent of its sales from outside Louisiana
- The business is not a business engaged primarily in retail sales, real estate, professional services, gaming or gambling, natural resource extraction or exploration, or financial services including venture capital funds.

Tax credit qualifications:

- Credits are issued on a first-come, first-served system.
- Credit is equal to up to 25% of investment and the credit is divided equally over two or three years.
- Credit is useable in the income tax year that occurs 24 months from certification.
- The investment in the Louisiana Entrepreneurial Business may not exceed \$720,000 per year per business and \$1.44 million total per business.
- The credit will be allowed against the income tax for the taxable period in which the credit is earned and the franchise tax for the taxable period following the period in which the credit is earned.
- The total angel investor tax credits granted by LED in any calendar year may not exceed \$3.6 million.
- There is an enhanced credit equal to 35% of the investment amount made in a Louisiana Entrepreneurial Business located in federal opportunity zones and an additional \$3.6 million in cap for the enhanced credit applicants only.

Transferability of the Credit

Any credits allocated to a taxpayer and not previously claimed by any taxpayer against its tax may be transferred or sold to another taxpayer, subject to the following conditions:

 A single transfer or sale may involve one or more transferees.

19. Angel Investor Tax Credit Program (continued)

- Transferors and transferees must submit notification of any transfer or sale of tax credits to LED and LDR within 30 days after the transfer or sale of the tax credits.
- Failure to comply with the transfer requirements will result in the disallowance of the tax credit until the taxpayers are in full compliance.
- The credit transfer or sale does not extend the time in which the credit can be used.

Application of Tax Credits

- All entities taxed as corporations for state tax purposes must claim credit on their corporation income and franchise tax return.
- Individuals must claim credit on their individual income tax return.
- Estates or trusts must claim credit on their fiduciary income tax returns.
- Entities not taxed as corporations must claim credit on the partner's tax returns.
- Tax credits will expire beginning with the 11th tax year after the tax year in which the credit was originally granted.

Legal Citation

R.S. 47:6020

Origin

Acts 2005, No. 400, amended by Acts 2007, No. 445; Acts 2011, No. 414; Acts 2015, No. 125; Acts 2016, 1st Ex. Sess., No. 29; Acts 2017, No. 323, 345, and 400; Acts 2020 1st Ex. Sess., No. 22; Acts 2023, No. 253

Effective Date

For income tax and franchise tax years beginning on or after January 1, 2005

Sunset Date

Null and void on July 1, 2030

Beneficiaries

Qualifying third-party investors in early stage wealth-creating businesses in the state and the people of the state because of the additional quality jobs available

19. Angel Investor Tax Credit Program (continued)

Fiscal Effect

An analysis of the types of credits for Fiscal Year 2022-23 is as follows:

Fiscal Effect		
	FYE 6-23	% of Total
Individual Income Tax	\$1,684,698	94.54%
Fiduciary Income Tax	\$16,697	0.94%
Corp. Income Tax	\$25,965	1.46%
Corp. Franchise Tax	\$54,654	3.06%
Total	\$1,782,014	100.00%

Estimated Fiscal Effect		
FYE 6-24	FYE 6-25	
\$2,000,000	\$1,960,000	

The estimated revenue loss for FYE 6-24 and FYE 6-25 does not reflect the lower tax rate as provided by Acts 2021, Nos. 389, 395, and 396.

20. Musical & Theatrical Productions Tax Credit

The purpose of the tax credit is to establish and promote Louisiana as one of the primary places in the United States in which live performances, from creation to presentation, are present and thriving.

For state certified productions meeting certain criteria, the program provides a tax credit for qualified production expenditures with additional tax credits available for payroll.

Limitation on Tax Credit:

- Tax credit cannot exceed the total base investment in that production.
- The total amount of tax credits granted by LED in any fiscal year shall not exceed \$10 million, with 50% reserved for productions by nonprofit organizations.
- Credits will be granted on a first-come, first-served basis.
- If the total amount of credits applied for exceeds the \$10 million availability, the excess will be treated as having been applied for on the first day of the subsequent year.

Application of Jobs Tax Credits

- Individuals must claim credit on their individual income tax return.
- Estates or trusts must claim credit on their fiduciary income tax returns.
- Entities taxed as corporations will claim credit on their corporation income and franchise tax return.
- Entities not taxed as corporations will claim the credit on the returns of the partners or members

Transferability of the Credit

• A company or financier may, on a one-time basis, transfer the credit or any refund of an overpayment to an individual or other entity including without limitation a bank or other lender, provided that the transfer shall not be effective until receipt by the Department of Revenue of written notice of such transfer. Transferors and transferees shall submit to the Department of Revenue, in writing, a notification of any transfer of the tax credit within ten business days after the transfer. The credit shall be allowed for the taxable period in which expenditures eligible for a credit are expended.

Legal Citation

R.S. 47:6034

Origin

Acts 2007, No. 482, amended by Acts 2009, No. 448 and 465; Acts 2013, No. 197 and 418; Acts 2015, No. 125, 357, 361, and 412; Acts 2017, No. 396 and 400

20. Musical & Theatrical Productions Tax Credit (continued)

Effective Date

The credit is available for qualifying expenditures made on or after July 19, 2007.

Sunset Date

July 1, 2025

Beneficiaries

Musical or theatrical productions or musical or theatrical facility infrastructure projects

Fiscal Effect

During Fiscal Year 2022-23, \$758,797 in corporation income tax credits were claimed.

Estimated Fiscal Effect		
FYE 6-24	FYE 6-25	
\$1,500,000	\$1,470,000	

21. Retention and Modernization Credit

The purpose of the retention and modernization credit is to provide an inducement for businesses to remain in the state and not relocate outside the state and to modernize their existing operations in Louisiana.

Tax Credit

The credit is granted at the rate of up to five percent of the amount of qualified expenditures incurred by the employer for modernization with the credit divided in equal portions for five years. The credit can be claimed against individual income tax or corporation income or franchise taxes.

A retention and modernization tax credit shall expire and have no value or effect on tax liability beginning with the eleventh tax year after the tax year in which it was originally granted.

Qualifications

Employers must be a manufacturer, as defined by NAICS codes 113310, 211, 213111, 541360, 311-339, 511-512, and 54171, as the employer's primary function.

"Modernization" means capitalized investment by an employer in technology, machinery, building and/or equipment that meets one of the following provisions:

- (1) an increase in the maximum capacity or efficiency of the facility of greater than ten percent or
- (2) an approved investment from a company with multistate operations with an established competitive capital project program. "Project" includes the design, development, installation and construction of a technology, machinery, building and equipment that results in a modernization of an employer's product line, unit, or entire operations that requires at least five million dollars of investment. No project placed in service before July 1, 2011 shall be eligible for the credit.

Application of Credits

- Individuals must claim credit on their individual income tax return.
- Estates or trusts must claim credit on their fiduciary income tax returns.
- Entities taxed as corporations will claim credit on their corporation income and franchise tax return.
- Entities not taxed as corporations will claim the credit on the returns of the partners or members.

Ineligible Participants

- Retail employers as identified by the NAICS code sections 44 and 45.
- Business associations and professional organizations as defined in NAICS code 8139.
- State and local government enterprises.
- Real estate agents, operators, and lessors.

21. Retention and Modernization Credit (continued)

- Automotive rental and leasing.
- Local solid waste disposal, local sewage systems, and local water systems businesses.
- Nonprofit organizations.
- Employers engaged in the gaming industry as identified by the NAICS code sections 713210 and 721120.
- Attorneys.
- An employer who has defaulted on or not repaid any loan
 or other obligation involving public funds or an employer
 who has declared bankruptcy under which an obligation
 of the employer to pay or repay public funds or monies
 was discharged as part of such bankruptcy.
- An employer who is in default on any filing or payment with or to the state or any of its agencies or political subdivisions and in which an assessment or judgment that is final and non-appealable has been rendered, and remains outstanding, in favor of the state, or any of its agencies, or political subdivisions.

Credit Limitations

The total amount of modernization tax credits granted by the LED in any calendar year cannot exceed \$7.2 million.

Legal Citation

R.S. 51:2399.1 through 51:2399.6

Origin

Acts 2009, No. 447, amended by Acts 2015, No. 125; Acts 2017, No. 400

Effective Date

August 15, 2009

Beneficiaries

Owners and employees of businesses needing modernization

Fiscal Effect

An analysis of the types of credits for Fiscal Year 2022-23 is as follows:

Fiscal Effect		
	FYE 6-23	% of Total
Corp. Income Tax	\$2,040,000	88.62%
Corp. Franchise Tax	\$262,000	11.38%
Total	\$2,302,000	100.00%

Estimated Fiscal Effect		
FYE 6-24	FYE 6-25	
\$2,348,000	\$2,395,000	

22. Green Job Industries Credit

The purpose of this credit is to promote "green job industries". Green job industries include energy efficiency and renewable energy industries, energy-efficient building, construction, and retrofit industries, the renewable electric power industry, the energy efficient and advanced drive train vehicle industry, the biofuels industry, the deconstruction and materials use industries, the energy efficiency assessment industry serving the residential, commercial, or industrial sectors, and manufacturers that produce sustainable products using environmentally sustainable processes and materials approved by a nationally recognized high performance environmental building rating system, or that have the ENERGY STAR designation from the United States Environmental Protection Agency.

Application and Approval

Taxpayers must submit an application for initial certification to LED that includes the following information:

- A preliminary budget including estimated Louisiana payroll, estimated base investment, including the manner in which available federal and state incentives will be utilized in the financing or operation of the project.
- 2. A general description of the project.
- 3. Estimated dates for start and completion of the construction of the project.
- 4. The names of the companies and financiers to whom the credits shall be allocated and the estimated amounts of the credits to be allocated to each.

Upon approval by the secretary of LED, the commissioner of administration, and the office of the governor, LED shall initially certify a project as a state-certified green project and send notice of such certification to the applicant and to the secretary of the Department of Revenue.

Qualifications

When determining which projects qualify for certification, the LED, the commissioner of administration, and the office of the governor shall take the following factors into consideration:

 The impact of the state-certified green project on the employment of Louisiana residents.

22. Green Job Industries Credit (continued)

- The extent to which students in Louisiana colleges, universities, and vocational-technical schools will have an opportunity to work in a facility which manufactures green products.
- The impact of the project on the overall economy of the state including the manner in which available federal and state incentives will be utilized in the financing or operation of the project.

No tax credits can be earned on multiple-use facilities until the facility directly used in the green job industries is complete.

Tax Credit

- The tax credit shall be calculated as a percentage of the total base investment dollars certified per project as follows:
- Total base investment greater than \$100,000 and less than or equal to \$300,000—10 percent tax credit.
- Total base investment greater than \$300,000 and less than or equal to \$1 million—20 percent tax credit.
- Total base investment greater than \$1 million—25 percent tax credit.
- 2. Payroll Credit.
- To the extent that base investment is expended on payroll for Louisiana residents employed in connection with the construction of a state-certified green project additional tax credit of 10 percent of the payroll. However, if the payroll to any one person exceeds \$1 million, this additional credit excludes any salary for that person.
- If the payroll is for Louisiana residents employed in connection with a state-certified green project, who are graduates of an institution within the Louisiana Community and Technical College System or graduates of an apprenticeship program registered with the Louisiana Workforce Commission, —additional tax credit of one percent of the payroll.

Application of Credits

- Individuals must claim credit on their individual income tax return.
- Estates or trusts must claim credit on their fiduciary income tax returns.

22. Green Job Industries Credit (continued)

- Entities taxed as corporations will claim credit on their corporation income tax return.
- Entities not taxed as corporations will claim the credit on the returns of the partners or members.

Ineligible Participants

State certification will not be granted to a project by any person or company, or financed by any person or company, or any company or financier owned, affiliated, or controlled, in whole or in part, by any company or person, which is in default on a loan made by the state or a loan guaranteed by the state, or which has ever declared bankruptcy under which an obligation of the company or person to pay or repay public funds or monies was discharged as a part of such bankruptcy.

Credit Limitations

The total amount of green job industries credits granted by the LED in any calendar year cannot exceed \$5 million.

Legal Citation

R.S. 47:6037

Origin

Acts 2009, No. 520, amended by Acts 2015, No. 125 and 357; Acts 2017, No. 323 and 400

Effective Date

August 15, 2009

Provisions of the Act shall become effective if the Dept. of Natural Resources receives a letter of award from the U.S. Dept. of Energy evidencing the obligation of funding in the amount of at least \$5,000,000 per year, for a minimum of three years.

Sunset Date

No credit shall be allowed for applications received on or after July 1, 2017.

Beneficiaries

Investors in green job industries

Estimated Fiscal Effect

This credit has sunsetted and was never in effect because Department of Natural Resources has not received the letter of award.

23. Louisiana Quality Jobs Program

The Quality Jobs Program is an incentive to encourage businesses to locate or expand existing operations in Louisiana and create quality jobs focusing on Louisiana Vision 2020 traditional and seed clusters industries.

Eligibility

- To qualify a business must be in one of the following six industries:
 - Biotechnology, Biomedical, and Medical Industries serving rural hospitals
 - 2. Micro-manufacturing
 - 3. Software, Internet, and Telecommunications
 - 4. Clean Energy Technology
 - 5. Food Technology
 - 6. Advanced Materials;
 - 7. Or be any of the following:
 - a. A manufacturer with certain NAICS Codes;
 - An oil and gas field service business and pay at least \$30,000 annually for each new direct job created and business located in Louisiana is the national or regional headquarters of a multi-state business including Louisiana and the Gulf of Mexico;
 - c. A business that must or will have sales of at least 50 percent of its total annual sales to out-of-state customers or buyers, and/or to in-state customers or buyers if the product or service is resold by the purchaser to an out-of-state customer or buyer for ultimate use, or to the federal government.
 - d. The employer is located in a parish which is within the lowest twenty-five percent of parishes based on per capita income.
 - e. The employer is the corporate headquarters of a multi-state business.
 - f. The employer is a business that spends fifty percent or more of its time performing services for its out-of-state parent company.
 - g. The employer is in the business of maintenance, repair, and overhaul operations for commercial transport aircraft.
 - h. A COVID-19 impacted retail business with a NAICS code beginning with 44, 45, 721 and 722 and has 50 or fewer employees nationwide including affiliates. The advance notification must be filed on or after July 1, 2020, and on or before December 31, 2021. These businesses are not eligible to earn benefits after June 30, 2023.

23. Louisiana Quality Jobs Program (continued)

Job Requirements

Create a minimum of five new direct jobs if the employer has 50 or less employees or must create a minimum of 15 new direct jobs if the employer has more than 50 employers.

These jobs must be full time, (full-time employees, working 30 hours or greater per week).

Provide a basic health benefit plan/health insurance coverage, including coverage for basic hospital care, coverage for physician care and coverage for health care which shall be the same as that provided to executive, administrative or professional employees.

Coverage must become effective no later than the first day of the month 90 days after the date of hire.

The employer's contribution must be in compliance with federally mandated healthcare requirements, or if no federally mandated healthcare requirements exist, the employer's contribution must have a value of at least one dollar and twenty-five cents per hour. For a non self-insured company, the value of the plan is the actual cost for the individual coverage. For a self-insured company, LED will determine the value. Basic health care benefits do not include dental, vision or life.

Minimum Wage and Health Care Requirements

The minimum wage requirement for new direct jobs is \$18.00 per hour in wages.

Minimum Annual Gross Payroll Requirements:

If an employer employs:

- 50 or fewer employees state-wide prior to the start date of the contract, the minimum annual payroll threshold for at least 5 new direct jobs is \$225,000.
- More than 50 employees statewide prior to the start date of the contract, the minimum annual payroll threshold for at least 15 new direct jobs is \$675,000.

If the actual verified annual gross payroll for the employer's third fiscal year does not show a minimum of five new direct jobs and does not equal or exceed a total annual payroll for new direct jobs of either \$675,000 or \$225,000, whichever is applicable, the employer will be determined to be ineligible.

Payroll Benefit

 The benefit rate shall be 4 percent for new direct jobs which pay at least \$18.00 per hour in wages and health care benefits;

23. Louisiana Quality Jobs Program (continued)

- The benefit rate shall be 6 percent for new direct jobs which pay at least \$21.66 per hour in wages and health care benefits;
- Health care benefits paid shall be the value of the health care benefits plan elected by an employee, as determined by LED.

Sales Tax Rebate

- State sales/use tax rebate on materials for new infrastructure, machinery, and equipment purchased during the construction period and used exclusively on site.
- A portion of the local sales/use tax may be rebated with an Endorsement Resolution from the local governing authority received before the application is approved.
- Local sales tax dedicated to schools or bond indebtedness is not eligible for rebate.

Project Facility Expense Rebate

- Effective July 10, 2007, taxpayers are given the option between the sales and use tax rebate and a project facility expense rebate equal to 1.5 percent of qualified expenditures.
- Qualified expenditures are defined as amounts classified as capital expenditures for federal income tax purposes plus exclusions from capitalization provided for in Internal Revenue Code Section 263(a)(1)(A) through (L), minus the capitalized cost of land, capitalized leases of land, capitalized interest, capitalized costs of manufacturing machinery and equipment to the extent the capitalized manufacturing machinery and equipment costs are excluded from sales and use tax pursuant to R.S. 47:301(3), and the capitalized cost for the purchase of an existing building.

For contracts entered into on or after June 30, 2007, Acts 387 of the 2007 Regular Legislative Session changed the requirements for an employer to qualify for the rebate.

Legal Citation

R.S. 51:2451 et seq.

Regulations

LAC 13:I.1101 et seq.

Origin

Acts 1995, No. 1238, amended by Acts 1996, 1st Ex. Sess., No. 39; Acts 2000, No. 46; Acts 2002, 1st Ex. Sess., No. 110 and 153; Acts 2003, No. 47, 847, and 1240; Acts 2004, No. 13, 699, and 899; Acts 2005, No. 326; Acts 2007, No. 387 and 400; Acts 2011, No. 353 and 410; Acts 2012, No. 219;

23. Louisiana Quality Jobs Program (continued)

Acts 2015, No. 126; Acts 2016, 1st Ex. Sess., No. 28; Acts 2016, No. 663; Acts 2017, No. 386; Acts 2018, 2nd Ex. Sess., No. 11; Acts 2020 1st Ex. Sess., No. 29; Acts 2022, No. 254

Effective Date

July 1, 1995

Sunset Date

No new advance notifications to receive tax exemptions or credits will be accepted by LED after June 30, 2026.

Beneficiaries

Those establishments that meet the statutory requirements and that create new direct jobs in the state as well as Louisiana citizens who benefit from new employment, production and income opportunities

Fiscal Effect

An analysis of the type of rebates and credits for Fiscal Year 2022-23 is as follows:

Fiscal Effect			
	FYE 6-23	% of Total	
Sales Tax Rebates	\$8,631,312	5.75%	
Jobs Credit	\$39,495,188	26.32%	
Project Facility Expense Rebate	\$101,935,155	67.93%	
Total	\$150,061,656	100.00%	

Estimated Fiscal Effect			
FYE 6-24 FYE 6-25			
\$170,000,000	\$173,400,000		

24. Corporate Tax Apportionment Program

The Corporate Tax Apportionment Program extends the single sales factor computation for corporate income and franchise tax purposes utilized by manufacturers and merchandisers to other qualified business sectors. The secretary of LED may invite businesses who meet the eligibility requirements to participate in the program.

"Single sales factor" shall mean the single sales factor apportionment percent for manufacturing, merchandising, and other businesses as provided for in R.S. 47:287.95(F)(2)(b) and 606(A)(3)(b).

Qualifications

- At least 50 percent of the total annual sales of the business from its Louisiana site or sites is to out-ofstate customers or buyers, or to in-state customers or buyers who resell the product or service to an outof-state customer or buyer for ultimate use, or to the federal government, or any combination thereof.
- The activities of the business in Louisiana must include corporate headquarters, logistics, warehousing, data center, clean technology, destination health care, research and development, renewable energy, digital media and software development, or other business sector targeted by the business attraction and retention efforts of LED.
- 3. Except when the business will provide at least 25 new headquarter jobs or shared service center jobs, and the business is not primarily engaged in retail sales, real estate, professional services, natural resource extraction or exploration, financial services, or venture capital funds.

Application and Approval

A business must apply and be certified as eligible by LED, and the contract must be approved by the Joint Legislative Committee on the Budget. LED is required to send a copy of the approved certification to the Department of Revenue. Eligibility will be certified annually and LED will notify the Department of Revenue if the business' participation in the program is suspended or terminated. Contracts can be renewed for an additional period of up to 20 years.

Ineligible Participants

No business engaged in gaming or gambling shall be eligible for this program.

Legal Citation

R.S. 47:4331

Regulations

LAC 13:I.4101 et seq.

24. Corporate Tax Apportionment Program *(continued)*

Origin

Acts 2012, No. 415, amended by Acts 2013, No. 220; Acts 2017, No. 323

Effective Date

Income tax periods beginning on or after January 1, 2013, and corporation franchise tax periods beginning on or after January 1, 2014.

Sunset Date

No new contracts may be approved on or after July 1, 2017, but contracts existing on that date may continue and be renewed. Contracts may be for an initial term of up to 20 years, renewable for another 20 years at the discretion of the Secretary of LED.

Estimated Fiscal Effect

This credit has sunsetted and no contracts have been entered into.

25. Corporate Headquarters Relocation Program

The Corporate Headquarters Relocation Program provides a rebate equal to 25 percent of a participating company's relocation costs when they relocate or expand their headquarters within Louisiana. The secretary of LED may invite businesses who meet the eligibility requirements to participate in the program.

Program Administration

The secretary of LED may invite a business to participate in the program, upon determining the business meets all of the following criteria:

- 1. the business is relocating a headquarters to Louisiana or is expanding headquarters in Louisiana;
- the secretary determines that participation in the program will be a significant factor in a highly competitive site selection situation to encourage the business to relocate or expand the headquarters in Louisiana.
- the secretary determines that securing the project will result in a significant positive economic benefit to the state; and
- 4. relocation or expansion of the headquarters will create at minimum of 25 headquarters jobs.

Application and Approval

LED shall determine the terms and conditions of the contract, including but not limited to, scope of the project, performance obligations, determination of qualifying relocation costs, and the maximum amount of qualifying relocation costs eligible for the rebate.

The secretary may request approval of the contract by the Joint Legislative Committee on the Budget upon determining the company meets the eligibility requirements of the program. The Joint Legislative Committee on the Budget may approve the contract for the business' participation in the program.

Certification of Qualifying Costs

The qualified business must provide LED with a cost report detailing all relocation costs upon completion of the relocation or expansion. LED will review the cost report and certify a dollar value of relocation expenditures eligible for the rebate. LED may require an audit of the relocation costs at the expense of the qualified business.

25. Corporate Headquarters Relocation Program (continued)

Rebate

The rebate is equal to 25 percent of a participating company's relocation costs as approved by LED. The rebate is claimed by the business in equal installments over a five-year period of time.

The rebate cannot be paid in the same fiscal year in which the contract is approved by the Joint Legislative Committee on the Budget.

Ineligible Participants

No business engaged in gaming or gambling shall be eligible for this program.

Legal Citation

R.S. 51:3111-3115

Regulations

LAC 13:I.4501 - 4509

Origin

Acts 2012, No. 503, amended by Acts 2013, No. 220; Acts 2015, No. 126; Acts 2016, 1st Ex. Sess., No. 29

Effective Date

July 1, 2012

Sunset Date

No new contracts may be approved after June 30, 2017

Estimated Fiscal Effect

This credit has sunsetted and no contracts have been entered into.

26. Competitive Projects Payroll Incentive Program

The Competitive Projects Payroll Incentive Program provides an incentive rebate of up to 15 percent of a participating company's new payroll. The secretary of LED may invite businesses who meet the eligibility requirements to participate in the program. Contracts may be for an initial term of up to 5 years, renewable for another 5 years at the discretion of LED.

Qualifications

The secretary may invite a business to participate in the program, upon determining the business meets all of the following criteria:

- at least 50 percent of the total annual sales of the business from its Louisiana site or sites is to out-ofstate customers or buyers, or to in-state customers or buyers who resell the product or service to an outof-state customer or buyer for ultimate use, or to the federal government, or any combination thereof;
- 2. the business will primarily engage in one of the following activities at the project site:
 - a. manufacturing of the certain listed types of durable goods:
 - b. manufacturing of pharmaceutical products;
 - c. conversion of natural gas to diesel, jet fuel, or other refined fuels;
 - d. data storage or data services, provided that at least 75 percent of sales meet the out-of-state sales requirements of (1) above; or
 - e. other activities as recommended by the secretary and approved by the Joint Legislative Committee on the Budget; and
 - f. the business offers or will offer a basic health benefits plan to individuals it employs within 90 days of the effective date of qualifying for the incentive rebates pursuant to R.S. 51:3111.

Application and Approval

LED will determine the eligibility of a business based on the determination that program participation will be a significant factor in a highly competitive site selection situation, and that securing the project will provide a significant positive economic benefit to the state. The contract must be approved by the Joint Legislative Committee on the Budget. If approved, LED will then execute the contract with the business and provide a copy thereof to the Department of Revenue. The contract provisions must include the percentage of new payroll eligible for rebate, the maximum amount of new payroll eligible for rebate, the number of new jobs and amount of new payroll required to be created and maintained, and any other performance obligations required.

26. Competitive Projects Payroll Incentive Program (continued)

Certification of Eligible Projects

LED will annually verify the company's continued eligibility for the rebate and send a certification letter to the Department of Revenue stating the amount of rebate to be issued.

Ineligible Participants

Businesses engaged in gambling or gaming, natural resource extraction, retail sales, real estate, professional services, venture capital funds, shipbuilding, wood products, agriculture, or manufacturing of machinery primarily intended to serve the energy industry.

Legal Citation

R.S. 51:3121

Regulations

LAC 13:I.4301-4311

Origin

Acts 2012, No. 507, amended by Acts 2013, No. 220; Acts 2014, No. 421; Acts 2015, No. 126; Acts 2016, 1st Ex. Sess., No. 28; Acts 2016, No. 664; Acts 2017, No. 386 Acts 2022, No. 249

Effective Date

July 1, 2012

Sunset Date

No new contracts may be approved on or after July 1, 2026, but contracts existing on that date may continue and be renewed.

Estimated Fiscal Effect

\$0; no activity is anticipated. During Fiscal Year 2022-23, no rebates were issued.

27. Procurement Processing Company Rebate Program

The secretary of LED is authorized to enter into contracts with procurement processing companies to recruit to Louisiana, purchasing companies that generate sales of items subject to states sales/use taxes. These contracts provide a rebate to these procurement processing companies which are derived from a portion of the state sales and use taxes collected on new taxable sales by the purchasing company which is managed by the procurement processing company under contract with LED. The initial term of the contract cannot exceed twenty years and can be renewed for up to an additional twenty years.

The state sales tax revenues generated as a result of the activities of these purchasing companies are to be disbursed in the following order of priority:

- The payment of rebates to procurement processing companies in accordance with the provisions of their contract;
- Reimbursement of administrative expenses to LDR; and
- The remaining balance, up to thirty million dollars, to the Unfunded Accrued Liability and Specialized Educational Institutions Support Fund-Specialized Educational Institutions Account, as established under R.S. 39:100.126.

Legal Citation

R.S. 47:6351

Origin

Acts 2012, No. 800; Acts 2018, No. 612

Effective Date

July 1, 2012

Beneficiaries

Procurement processing companies

Fiscal Effect

During Fiscal Year 2022-23, \$73,100,278 in sales tax rebates were issued.

Estimated Fiscal Effect		
FYE 6-24 FYE 6-25		
\$81,519,000	\$83,149,000	

28. Louisiana Import Tax Credit

The Louisiana Import tax credit is a one-time non-refundable income tax credit for imported cargo received by a port facility within its port credit incentive period. Eligible applicants must be a port facility user that imports more than 50 TEUs of cargo through Louisiana ports, increase its imported cargo volumes by at least 150% during its port credit incentive period as compared to imported cargo volumes during its base cargo volume period, and apply for certification with the Louisiana Department of Economic Development.

Application of Credits

- Individuals must claim credit on their individual income tax return.
- Estates or trusts must claim credit on their fiduciary income tax returns.
- Entities taxed as corporations will claim credit on their corporation income tax return.
- Entities not taxed as corporations will claim the credit on the returns of the partners or members.

Legal Citation

R.S. 47:6036.1

Origin

Acts 2021, No. 292

Effective Date

June 14, 2021

Sunset Date

No credits shall be awarded pursuant to this Section for applications received after July 1, 2025.

Fiscal Effect

The Department is unable to estimate the fiscal effect; during Fiscal Year 2022-23, no credits were claimed.

Telecommunication Tax for the Deaf Exemptions

{ Introduction }

Act 660 of the 1988 Regular Legislative Session levied a tax of five cents per month on each residential and business telephone access line of local exchange companies operating in Louisiana. The purpose of the tax is to provide access to all public telecommunication services to persons who are deaf, deaf and blind, hard of hearing, speech impaired, or who have similar disabilities or impairments. The taxes are collected from the customers monthly and remitted quarterly by each telecommunication service company. The proceeds from this tax are placed in a special fund designated as the Telecommunications for the Deaf Fund.

Act 273 of 2017 decreased the tax to four and one-half cents per month and expanded the tax base to include each telephone number for each wireless handset device on each residential and business customer of a wireless telecommunication service company operating in Louisiana, effective October 1, 2017. The Act also increased the credit telecommunication service companies receive for filing returns and remitting payments timely from two percent to three percent.

Legal Citation

R.S. 47:1061

Tax Base

Use of each residential and business customer telephone access line and the telephone number for each wireless handset device on each residential and business customer.

Tax Rate

5¢ per month per line (effective through September 30, 2017)

4.5¢ per month per line (effective October 1, 2017 through March 25, 2018)

5¢ per month per line (effective March 26, 2018 to present)

Type of Tax Exemption

Telecommunication tax for the deaf exemptions are in the form of a credit and an exemption. Credits are generally defined as an amount that is subtracted from a tax liability. Exemptions are included in the tax base, but are specifically exempted by statute. There is also an exemption based on federal prohibitions.

Significant Changes

There were no changes to the telecommunication tax for the deaf laws during the past year.

Index of Exemptions

{ CF	REDIT }	
1.	Timely Payment	i69
{EX	EMPTIONS }	
2.	Prepaid Wireless Devices and Wireless Devices Used for Data Only	i69
3.	Sales to the Federal Government and Its Agencies	í7(

{ Credit }

1. Timely Payment

A credit of three percent of the tax collected is allowed for the timely remittance of the taxes due. The purpose of this credit is to encourage compliance and to compensate companies for expenses related to the collection and remittance of this tax. Prior to October 1, 2017, the credit was two percent.

Legal Citation

R.S. 47:1061(A)(2)

Origin

Acts 1988, No. 660, amended by Acts 2017, No. 273

Effective Date

September 1, 1988

Beneficiaries

The local or wireless telecommunication service companies operating in Louisiana that accurately and timely report and remit the tax due.

Estimated Fiscal Effect		
FYE 6-24 FYE 6-25		
\$75,000	\$76,000	

{ Exemptions }

2. Prepaid Wireless Devices and Wireless Devices Used for Data Only

Telephone numbers provided for prepaid wireless devices and for wireless devices used for data purposes only are exempt from this tax.

Legal Citation

R.S. 47:1061(A)(1)

Origin

Acts 2017, No. 273

Effective Date

October 1, 2017

Beneficiaries

Wireless telecommunications service companies who provide telephone numbers for prepaid wireless devices and wireless devices used for data purposes only

Estimated Fiscal Effect

The report data available at the time of publication included a negligible amount for this exemption.

{ Exemptions }

3. Sales to the Federal Government and Its Agencies

Sales of telephone access lines to the U.S. Government or any of its agencies are exempt from the tax. The purpose of this exemption is to comply with the taxation prohibitions of the U.S. Constitution.

Legal Citation

No specific statute

Origin

U.S. Constitution

Effective Date

September 1, 1988

Beneficiaries

U.S. government and its agencies

Estimated Fiscal Effect

The report data available at the time of publication included a negligible amount for this exemption.

Tobacco Tax Exemptions

{ Introduction }

A tobacco tax was first levied in 1926, by Act 197 for the benefit of public schools. Retail dealers were taxed at the rate of 1¢ per 10¢ of the retail selling price of cigarettes, smoking and chewing tobacco, cigars, cheroots, and snuff. The tax was effective October 1, 1926, for a period of four years.

Act 4 of 1932 levied a new tax on sales of cigars, cigarettes and smoking tobacco effective September 1, 1932. The cigarette rate was based on each cigarette sold. Cigars were taxed on weight and price per 1,000 and the tax ranged from 75¢ to \$13.50 per 1,000. Smoking tobacco was taxed at 1¢ for each 5¢ of retail selling price. The tax was evidenced by tax stamps supplied by the state and applied by the tobacco dealers who were allowed a discount when purchasing stamps in quantities not less than \$100 face value.

The tax rates on cigarettes increased over the years as follows:

Levied at 1/5¢ per cigarette to 4¢ per 20 pack 1942 Increased by 1/20¢ per cigarette to 5¢ per 20 pack 1948 Increased to 2/5¢ per cigarette or 8¢ per 20 pack 1970 Increased to 11/20¢ per cigarette or 11¢ per 20 pack 1984 Increased to 16/20¢ per cigarette or 16¢ per 20 pack 1990 Increased to 1¢ per cigarette or 20¢ per 20 pack 2000 Increased by 4/20¢ per cigarette to 24¢ per 20 pack 2002 Increased by 12/20¢ per cigarette to 36¢ per 20 pack 2015 Increased by 50/20¢ per cigarette to 86¢ per 20 pack 2016 Increased by 22/20¢ per cigarette to \$1.08 per 20 pack

The tax increase of 4/20 of 1 cent per cigarette enacted in 2000 expired June 30, 2012. However, an amendment to the Constitution, approved by voters on October 22, 2011, effectively restored the expiring tax and placed a tax of 4/20 of 1 cent per cigarette in the Louisiana Constitution.

The tax rates on cigars and smoking tobacco changed in 1942 and 1948, and were eventually set at the current rates in 1974 by Act 413, effective January 1, 1975. A tax on smokeless tobacco was levied effective July 1, 2000.

The discount from the face value of the tax stamp also changed from the original ten percent in 1932 to six percent in 1942; seven percent in 1944; nine percent in 1948; six percent in 1972; to the current five percent in 2016.

The tobacco tax is currently levied on tobacco and vapor products, and collected from the dealer who first sells, uses, consumes, handles, or distributes the products within the state. Tax stamps indicate the payment of tax on cigarettes and can only be purchased from the Department by wholesale tobacco dealers who are required to post a bond.

Legal Citations

R.S. 47:841 through 47:869

Tax Base

Cigarettes - per cigarette

Vapor Products - per milliliter

Cigars and other tobacco products - manufacturer's invoice price

Tax Rate

- Cigarettes 5.4¢ per cigarette (\$1.08 per standard package of 20).
- Cigars 8 percent if manufacturer's invoice price is \$120 per 1,000 or less; 20 percent if manufacturer's invoice price is more than \$120 per 1,000.
- Smoking tobacco 33 percent of the manufacturer's invoice price.

{ Introduction }

- Smokeless tobacco 20 percent of the manufacturer's invoice price.
- Vapor Products 5 cents per milliliter of consumable nicotine liquid solution; effective July 1, 2023, 15 cents per milliliter
 of consumable nicotine liquid solution.

Types of Tax Exemptions

Tobacco tax exemptions are in the form of discounts, exemptions, and refunds. Discounts are a proportionate deduction from the gross amount reported. Exemptions are items included in the tax base, but specifically exempted by statute. Refunds are restitution of taxes paid.

There are three tax exemptions that are also prohibited from taxation by federal laws. Because of these additional prohibitions, repeal of the exemption alone would not yield the fiscal effect indicated. For this reason, these exemptions have been separately grouped at the end of the section.

Significant Changes 2023 Regular Legislative Session

Act 297 exempts cigars, smoking tobacco, smokeless tobacco, vapor products and electronic cigarettes from state excise tax when the products are furnished at no charge as samples in a business-to-business exchange at or in conjunction with, conferences, conventions, expositions, trade shows, and similar events. A business-to-business exchange means a distribution by a business of free samples in a limited quantity with nominal value to another business as part of a genuine effort to sell or market the product being sampled to that business. Nominal value means a value which is so small or slight that it is not considered real or substantial in comparison with what might reasonably be expected. The Act also repeals current law exempting cigars and pipe tobacco sampled on the premises of convention facilities during the convention of the International Premium Cigar and Pipe Retailers Association from the state tobacco tax through December 31, 2025. Effective August 1, 2023 through August 1, 2033.

Act 414 increases the excise tax rate on vapor products and electronic cigarettes to \$0.15 per milliliter of nicotine solution. The Act also requires retail dealers to purchase vapor products and electronic cigarettes from a wholesale dealer with a valid stamping agent designation. The Act requires a vapor product and alternative nicotine product directory to be created and maintained by the Louisiana Office of Alcohol and Tobacco Control. Only those products on the directory can be sold in Louisiana.

Index of Exemptions

{ D]	SCOUNTS }	
1.	Tobacco Stamps	476
2.	Timely Filing and Payment.	476
{ EX	XEMPTION }	
3.	Sales to State Institutions	4 77
{ RI	EFUNDS }	
4.	Return of Taxable Cigarettes to the Manufacturer	4 77
5.	Return of Taxable Product to the Manufacturer	478
6.	Return of Taxable Vapor Product by Retail Dealer to the Manufacturer	478
{ FF	DERALLY IMPOSED EXEMPTIONS }	
7.	Sales to the Federal Government and Its Agencies	479
8.	R.S. 47:849	
9.	Interstate Shipments of Tobacco Products	480

{ Discounts }

1. Tobacco Stamps

A 5 percent discount from the face value of the cigarette tax stamps is granted to registered tobacco dealers when the gross stamp purchases exceed \$100. The purpose of the discount is to provide a volume discount and to compensate dealers for expenses related to tax collection.

Legal Citation

R.S. 47:843(C)(3)

Origin

Acts 1932, No. 4, amended by Acts 2016, 1st Ex. Sess., No. 5

Effective Date

September 1, 1932

Beneficiaries

Bonded Louisiana tobacco dealers that have direct purchasing contracts with manufacturers and purchase stamps in quantities of \$100 or more

Estimated Fiscal Effect			
FYE 6-24 FYE 6-25			
\$9,581,000	\$9,006,000		

2. Timely Filing and Payment

A 5 percent discount is allowed for timely and accurately filing reports only on those purchases made by registered tobacco dealers in Louisiana who have a direct purchasing contract with a manufacturer. The reports must be accompanied by payment for any taxes due on cigars, vapor products, and other tobacco products. The purpose of the discount is to encourage compliance and to compensate dealers for expenses related to the collection and reporting of the tax.

Legal Citation

R.S. 47:851(B)(4)(b)

Origin

Acts 1974, No. 415, amended by Acts 2016, 1st Ex. Sess., No. 5

Effective Date

January 1, 1975

Beneficiaries

Registered Louisiana tobacco dealers that have direct purchasing contracts with manufacturers who timely and accurately file their tax reports

Estimated Fiscal Effect		
FYE 6-24 FYE 6-25		
\$2,874,000	\$3,133,000	

{ Exemption }

3. Sales to State Institutions

Smoking and chewing tobacco purchased by state institutions for distribution to inmates are exempt from the tobacco tax. The purpose of this exemption is to allow tax-free purchases by state institutions for issue to inmates.

Legal Citation

R.S. 47:855

Origin

Acts 1944, No. 150

Effective Date

July 26, 1944

Beneficiaries

Inmates of Louisiana state institutions

Estimated Fiscal Effect

The Department is unable to estimate the fiscal effect, there are no reporting requirements for this data.

{ Refunds }

4. Return of Taxable Cigarettes to the Manufacturer

A refund or credit is allowed for the amount of tax paid on cigarettes destroyed or returned to a manufacturer either as damaged or unfit for sale. The purpose of this provision is to allow the refund of taxes paid on damaged products which are either destroyed or returned to the manufacturer.

Legal Citation

R.S. 47:857

Origin

Acts 1932, No. 4

Effective Date

September 1, 1932

Beneficiaries

Licensed tobacco dealers

Estimated Fiscal Effect			
FYE 6-24 FYE 6-25			
\$608,000	\$705,000		

{ Refunds }

5. Return of Taxable Product to the Manufacturer

A refund or credit is allowed for the amount of tax paid on cigars and other tobacco products destroyed or returned to a manufacturer either as damaged or unfit for sale. The purpose of this provision is to allow the refund of taxes paid on damaged products which are either destroyed or returned to the manufacturer.

Legal Citation

R.S. 47:857

Origin

Acts 1932, No. 4

Effective Date

September 1, 1932

Beneficiaries

Licensed tobacco dealers

Estimated Fiscal Effect

The estimated fiscal effect of this refund is included in the Five-Year Revenue Loss chart in the row labeled" Other Exemptions".

6. Return of Taxable Vapor Product by Retail Dealer to the Manufacturer

A refund or credit is allowed for the amount of the tax paid on consumable vapor products destroyed or returned to the manufacturer either as damaged or unfit for sale. The purpose of this provision is to allow the refund of taxes paid on damaged products destroyed or returned to the manufacturer.

Legal Citation

R.S. 47:857

Origin

Acts 2015, No. 94

Effective Date

August 1, 2015

Beneficiaries

Licensed tobacco retail dealers

Estimated Fiscal Effect

The report data available at the time of publication included a negligible amount for this refund.

{ Federally Imposed Exemptions }

Sales to the Federal Government and Its Agencies

Sales of tobacco products to the U.S. Government or any of its agencies direct from the manufacturer are exempt from tobacco taxes. The purpose of this exemption is to comply with taxation prohibitions of the U.S. Constitution.

Legal Citation

No specific statute

Origin

U.S. Constitution

Effective Date

September 1, 1932

Beneficiaries

U.S. government agencies

Estimated Fiscal Effect

The estimated fiscal effect of this exemption is included in the Five-Year Revenue Loss chart in the row labeled" Other Exemptions".

8. Interstate Shipments of Cigarettes

Cigarettes exported beyond the borders of Louisiana are not subject to tobacco taxes. The purpose of this exemption is to comply with taxation prohibitions of the U.S. Constitution.

Legal Citation

R.S. 47:849

Origin

Acts 1932, No. 4

Effective Date

September 1, 1932

Beneficiaries

Licensed tobacco dealers engaged in interstate commerce

Estimated Fiscal Effect		
FYE 6-24 FYE 6-25		
\$42,494,000	\$34,845,000	

{ Federally Imposed Exemptions }

9. Interstate Shipments of Tobacco Products

Cigars and other tobacco products exported beyond the borders of Louisiana are not subject to tobacco taxes. The purpose of this exemption is to comply with taxation prohibitions of the U.S. Constitution.

Legal Citation

R.S. 47:849

Origin

Acts 1932, No. 4

Effective Date


September 1, 1932

Beneficiaries

Licensed tobacco dealers engaged in interstate commerce


Estimated Fiscal Effect

The estimated fiscal effect of this exemption is included in the Five-Year Revenue Loss chart in the row labeled Other Exemptions.



Tax Exemptions by Parish

Part 7



Exemptions	Number of Taxpayers	Tax Before Exemption	FYE 6-23 Revenue Loss	Tax After Exemption
14. FRANCHISE TAX SUSPE		_		Exemption
Acadia	163	\$55,550	\$31,483	\$24,067
Allen	33	\$11,670	\$7,506	\$4,164
Ascension	263	\$100,951	\$52,977	\$47,974
Assumption	30	\$10,839	\$7,514	\$3,325
Avoyelles	73	\$20,425	\$13,802	\$6,623
Beauregard	74	\$28,384	\$16,008	\$12,376
Bienville	18	\$8,667	\$3,513	\$5,154
Bossier	347	\$101,656	\$64,407	\$37,249
Caddo	841	\$294,563	\$165,459	\$129,104
Calcasieu	625	\$296,222	\$145,899	\$150,323
Caldwell	26	\$6,984	\$4,770	\$2,214
Cameron	18	\$10,921	\$5,356	\$5,565
Catahoula	25	\$6,661	\$3,810	\$2,851
Claiborne	29	\$9,680	\$4,145	\$5,535
Concordia	33	\$14,391	\$7,403	\$6,988
DeSoto	41	\$18,290	\$10,094	\$8,196
East Baton Rouge	2,024	\$681,490	\$377,912	\$303,578
East Carroll	19	\$5,970	\$3,882	\$2,088
East Feliciana	36	\$14,948	\$7,622	\$7,326
Evangeline	74	\$29,673	\$15,690	\$13,983
Franklin	32	\$10,401	\$5,703	\$4,698
Grant	17	\$2,641	\$2,599	\$42
Iberia	217	\$82,006	\$44,950	\$37,056
Iberville	50	\$24,413	\$12,875	\$11,538
Jackson	18	\$10,997	\$4,628	\$6,369
Jefferson	1,867	\$665,077	\$369,894	\$295,183
Jefferson Davis	92	\$33,003	\$19,661	\$13,342
Lafayette	1,467	\$447,829	\$260,106	\$187,723
Lafourche	210	\$81,734	\$43,130	\$38,604
LaSalle	48	\$14,984	\$8,387	\$6,597
Lincoln	96	\$43,088	\$19,579	\$23,509
Livingston	195	\$58,671	\$33,097	\$25,574
Madison	35	\$15,340	\$6,457	\$8,883

	Number of	Tax Before	FYE 6-23	Tax After			
Exemptions	Taxpayers	Exemption	Revenue Loss	Exemption			
14. FRANCHISE TAX SUSPE	14. FRANCHISE TAX SUSPENSION FOR CERTAIN BUSINESSES Continued						
Morehouse	60	\$19,023	\$11,673	\$7,350			
Natchitoches	77	\$23,502	\$14,793	\$8,709			
Orleans	1,429	\$484,714	\$265,973	\$218,741			
Ouachita	547	\$150,185	\$97,438	\$52,747			
Plaquemines	114	\$55,740	\$26,819	\$28,921			
Pointe Coupee	17	\$5,984	\$3,452	\$2,532			
Rapides	382	\$134,457	\$78,453	\$56,004			
Richland	59	\$22,476	\$10,830	\$11,646			
Sabine	39	\$10,019	\$6,116	\$3,903			
St. Bernard	104	\$30,465	\$17,366	\$13,099			
St. Charles	124	\$57,383	\$28,990	\$28,393			
St. Helena	12	\$6,871	\$3,430	\$3,441			
St. James	35	\$17,260	\$7,765	\$9,495			
St. John the Baptist	81	\$35,613	\$16,572	\$19,041			
St. Landry	224	\$79,693	\$45,458	\$34,235			
St. Martin	146	\$57,401	\$30,142	\$27,259			
St. Mary	183	\$69,275	\$37,288	\$31,987			
St. Tammany	948	\$272,768	\$153,021	\$119,747			
Tangipahoa	307	\$121,274	\$66,438	\$54,836			
Terrebonne	435	\$162,399	\$91,576	\$70,823			
Union	31	\$9,224	\$5,342	\$3,882			
Vermilion	161	\$71,246	\$35,525	\$35,721			
Vernon	70	\$30,108	\$14,660	\$15,448			
Washington	62	\$22,202	\$13,798	\$8,404			
Webster	101	\$36,529	\$22,135	\$14,394			
West Baton Rouge	50	\$21,482	\$10,732	\$10,750			
West Carroll	29	\$9,669	\$5,868	\$3,801			
West Feliciana	20	\$9,133	\$5,181	\$3,952			
Winn	27	\$10,721	\$6,071	\$4,650			
Out of State	11,396	\$4,137,385	\$2,123,100	\$2,014,285			
Unknown	174	\$60,443	\$32,567	\$27,876			
All Other	19	\$9,815	\$4,748	\$5,067			
Total	26,599	\$9,462,578	\$5,073,638	\$4,388,940			

Footnotes for Corporation Franchise Tax:

^{1.} The data for parishes with less than 10 taxpayers are grouped together in order to protect the confidentiality of each taxpayer's information per R.S. 47:1517(B)(1)(d)(ii). The parishes that are grouped together are: Red River and Tensas.

FYE 6-23 Tax Exemptions by Parish

Corporation Franchise Tax

Exe	mptions	Number of Taxpayers	Tax Before Exemption	FYE 6-23 Revenue Loss	Tax After Exemption
24.	REHABILITATION OF HIS	STORIC STRUCT	URES		
	East Baton Rouge	12	\$936,886	\$663,311	\$273,575
	All Other ¹	24	\$4,848,489	\$3,613,405	\$1,290,830
	Total	36	\$5,785,375	\$4,276,716	\$1,564,405
30.	INVENTORY TAX/AD VAL	OREM TAX			
	Acadia	13	\$36,016	\$29,287	\$14,993
	Ascension	21	\$914,198	\$1,969,903	\$0
	Bossier	32	\$42,382	\$123,047	\$13,174
	Caddo	82	\$5,527,351	\$2,570,555	\$4,108,170
	Calcasieu	45	\$2,159,977	\$2,267,915	\$276,875
	East Baton Rouge	121	\$9,051,058	\$7,591,679	\$5,805,081
	Iberia	25	\$68,049	\$236,352	\$22,187
	Iberville	10	\$2,567,463	\$2,571,975	\$14,070
	Jefferson	147	\$1,144,021	\$3,094,893	\$96,662
	Lafayette	134	\$1,876,612	\$3,236,830	\$180,574
	Lafourche	16	\$118,711	\$121,585	\$69,591
	LaSalle	13	\$118,354	\$55,126	\$97,031
	Livingston	11	\$171,548	\$637,201	\$21,903
	Orleans	99	\$967,163	\$833,119	\$586,798
	Ouachita	40	\$283,975	\$400,436	\$41,859
	Plaquemines	16	\$188,287	\$212,089	\$37,228
	Rapides	37	\$735,368	\$951,623	\$1,283

Exemptions	Number of Taxpayers	Tax Before Exemption	FYE 6-23 Revenue Loss	Tax After Exemption
30. INVENTORY TAX/AD VAL	OREM TAX Co	ontinued		
St. Landry	27	\$59,388	\$183,722	\$34,322
St. Martin	16	\$18,059	\$305,136	\$13,132
St. Mary	18	\$560,766	\$466,531	\$370,401
St. Tammany	56	\$744,437	\$1,374,736	\$323,437
Tangipahoa	15	\$623,089	\$850,999	\$337,976
Terrebonne	51	\$355,086	\$595,288	\$49,868
Vermilion	10	\$26,701	\$68,485	\$3,266
Webster	27	\$95,563	\$805,351	\$8,441
West Baton Rouge	10	\$2,120,127	\$1,531,247	\$629,748
Out of State	288	\$94,467,587	\$66,862,519	\$38,658,601
All Other ²	117	\$6,945,917	\$7,064,650	\$1,484,565
Total	1,497	\$131,987,253	\$107,012,279	\$53,301,236

31. AD VALOREM TAX ON NATURAL GAS

This exemption was claimed by less than 10 taxpayers. Therefore, it is included in the Combined listing at the end of the tax with other exemptions per R.S. 47:1517(B)(1)(d)(ii) to protect the confidentiality of each taxpayer's information.

AD VALOREM TAX ON OFFSHORE VESSELS				
All Other ³	32	\$745,036	\$4,027,467	\$161,329
Total	32	\$745,036	\$4,027,467	\$161,329
AD VALOREM TAX PAID	3Y CERTAIN TEL	EPHONE COMPAN	IIES	
All Other ⁴	22	\$2,893,980	\$1,547,415	\$1,488,656
Total	22	\$2,893,980	\$1,547,415	\$1,488,656
	All Other ³ Total AD VALOREM TAX PAID E All Other ⁴	All Other ³ 32 Total 32 AD VALOREM TAX PAID BY CERTAIN TEL All Other ⁴ 22	All Other³ 32 \$745,036 Total 32 \$745,036 AD VALOREM TAX PAID BY CERTAIN TELEPHONE COMPANAL All Other⁴ 22 \$2,893,980	All Other³ 32 \$745,036 \$4,027,467 Total 32 \$745,036 \$4,027,467 AD VALOREM TAX PAID BY CERTAIN TELEPHONE COMPANIES All Other⁴ 22 \$2,893,980 \$1,547,415

Footnotes for Corporation Franchise Tax

- 1. The data for parishes with less than 10 taxpayers are grouped together in order to protect the confidentiality of each taxpayer's information per R.S. 47:1517(B)(1)(d)(ii). The parishes that are grouped together are: Acadia, Ascension, Bossier, Caddo, Cameron, Jefferson, Lafayette, Orleans, St. Tammany, Tangipahoa, West Baton Rouge, and Out of State.
- 2. The data for parishes with less than 10 taxpayers are grouped together in order to protect the confidentiality of each taxpayer's information per R.S. 47:1517(B)(1)(d)(ii). The parishes that are grouped together are:
 Assumption, Avoyelles, Beauregard, Bienville, Catahoula, Claiborne, Concordia, DeSoto, East Carroll, East Feliciana, Evangeline, Grant, Jackson, Jefferson Davis, Lincoln, Morehouse, Natchitoches, Pointe Coupee, Red
 River, Richland, Sabine, St. Bernard, St. Charles, St. Helena, St. James, St. John the Baptist, Vernon, Washington, West Feliciana, and Winn.
- 3. The data for parishes with less than 10 taxpayers are grouped together in order to protect the confidentiality of each taxpayer's information per R.S. 47:1517(B)(1)(d)(ii). The parishes that are grouped together are: Calcasieu, Jefferson, Lafayette, Lafourche, Livingston, Orleans, Plaquemines, St. Mary, St. Tammany, Terrebonne, Vermilion, and Out of State.
- 4. The data for parishes with less than 10 taxpayers are grouped together in order to protect the confidentiality of each taxpayer's information per R.S. 47:1517(B)(1)(d)(ii). The parishes that are grouped together are: Iberville, Morehouse. Ouachita. Vermilion. and Out of State.

Corporation Franchise Tax

Exe	mptions	Number of Taxpayers	Tax Before Exemption	FYE 6-23 Revenue Loss	Tax After Exemption
36.	SCHOOL READINESS CH	HILD CARE PRO	VIDER		
	All Other ¹	25	\$137,649	\$1,206,014	\$106,327
	Total	25	\$137,649	\$1,206,014	\$106,327

37. SCHOOL READINESS BUSINESS-SUPPORTED CHILD CARE

This exemption was claimed by less than 10 taxpayers. Therefore, it is included in the Combined listing at the end of the tax with other exemptions per R.S. 47:1517(B)(1)(d)(ii) to protect the confidentiality of each taxpayer's information.

Exe	mptions	Number of Taxpayers	Tax Before Exemption	FYE 6-23 Revenue Loss	Tax After Exemption
38.	3. SCHOOL READINESS FEES AND GRANTS TO RESOURCE AND REFERRAL AGENCIES				
	All Other ²	21	\$466,470	\$121,328	\$411,731
	Total	21	\$466,470	\$121,328	\$411,731
	COMBINED ³				
	All Other4	21	\$18,148,183	\$4,405,642	\$14,134,046
	Total	21	\$18,148,183	\$4,405,642	\$14,134,046

Footnotes for Corporation Franchise Tax

- 1. The data for parishes with less than 10 taxpayers are grouped together in order to protect the confidentiality of each taxpayer's information per R.S. 47:1517(B)(1)(d)(ii). The parishes that are grouped together are: Caddo, East Baton Rouge, Jefferson, Lafayette, Orleans, Ouachita, Rapides, St. John the Baptist, St. Martin, St. Tammany, Terrebonne, and West Baton Rouge.
- 2. The data for parishes with less than 10 taxpayers are grouped together in order to protect the confidentiality of each taxpayer's information per R.S. 47:1517(B)(1)(d)(ii). The parishes that are grouped together are: Caddo, East Baton Rouge, Lafayette, Lincoln, Natchitoches, Orleans, Ouachita, Pointe Coupee, St. Martin, Vernon, and West Baton Rouge.
- 3. The following exemptions are included in this Combined section: Ad Valorem Tax on Natural Gas and School Readiness Business-Supported Child Care.
- 4. The data for parishes with less than 10 taxpayers are grouped together in order to protect the confidentiality of each taxpayer's information per R.S. 47:1517(B)(1)(d)(ii). The parishes that are grouped together are: Bossier, Caddo, Lafayette, Orleans, Quachita, and Out of State.

Exemptions	Number of Taxpayers	Tax Before Exemption	FYE 6-23 Revenue Loss	Tax After Exemption
9. SUBCHAPTER S CORP	ORATION		•	
Acadia	459	\$5,822,686	\$5,820,979	\$1,707
Allen	73	\$745,424	\$744,116	\$1,308
Ascension	829	\$16,182,794	\$16,206,856	(\$24,062)
Assumption	102	\$2,238,933	\$2,234,980	\$3,953
Avoyelles	162	\$2,087,581	\$2,086,695	\$886
Beauregard	155	\$1,112,463	\$1,098,951	\$13,512
Bienville	39	\$670,271	\$670,271	\$0
Bossier	792	\$18,057,991	\$18,053,102	\$4,889
Caddo	1,727	\$38,926,355	\$38,903,017	\$23,338
Calcasieu	1,277	\$38,886,407	\$38,821,843	\$64,564
Caldwell	66	\$503,299	\$503,299	\$0
Cameron	21	\$342,729	\$342,729	\$0
Catahoula	76	\$450,121	\$450,100	\$21
Claiborne	57	\$1,249,206	\$1,247,978	\$1,228
Concordia	81	\$1,023,732	\$1,023,551	\$181
DeSoto	108	\$3,088,911	\$3,087,824	\$1,087
East Baton Rouge	3,606	\$96,554,819	\$96,602,407	(\$47,588)
East Carroll	67	\$1,588,965	\$1,585,781	\$3,184
East Feliciana	64	\$1,048,068	\$1,047,617	\$451
Evangeline	125	\$1,367,054	\$1,366,972	\$82
Franklin	111	\$1,154,267	\$1,199,595	(\$45,328)
Grant	66	\$270,642	\$270,642	\$0
Iberia	472	\$8,256,804	\$8,246,852	\$9,952
Iberville	148	\$2,326,811	\$2,325,245	\$1,566
Jackson	47	\$517,384	\$517,367	\$17
Jefferson	4,055	\$93,156,369	\$92,993,101	\$163,268
Jefferson Davis	266	\$3,105,605	\$3,104,942	\$663
Lafayette	3,795	\$84,398,933	\$84,144,899	\$254,034
Lafourche	542	\$11,925,938	\$11,923,212	\$2,726
LaSalle	157	\$944,810	\$944,472	\$338
Lincoln	312	\$6,629,355	\$6,588,610	\$40,745
Livingston	683	\$14,167,281	\$13,954,693	\$212,588
Madison	79	\$540,485	\$540,485	\$0

	Number of	Tax Before	FYE 6-23	Tax After		
Exemptions	Taxpayers	Exemption	Revenue Loss	Exemption		
9. SUBCHAPTER S CORPORATION Continued						
Morehouse	128	\$1,752,452	\$1,749,686	\$2,766		
Natchitoches	303	\$7,153,548	\$7,150,071	\$3,477		
Orleans	2,861	\$61,950,813	\$61,915,133	\$35,680		
Ouachita	1,351	\$19,806,306	\$19,740,252	\$66,054		
Plaquemines	232	\$7,340,862	\$7,231,749	\$109,113		
Pointe Coupee	72	\$2,628,186	\$2,627,194	\$992		
Rapides	952	\$39,438,962	\$39,386,203	\$52,759		
Red River	28	\$724,506	\$719,242	\$5,264		
Richland	149	\$2,583,180	\$2,583,180	\$0		
Sabine	167	\$3,883,448	\$3,876,191	\$7,257		
St. Bernard	262	\$4,122,526	\$4,122,514	\$12		
St. Charles	286	\$4,816,547	\$4,815,336	\$1,211		
St. Helena	38	\$878,746	\$878,746	\$0		
St. James	73	\$1,040,518	\$1,039,928	\$590		
St. John the Baptist	165	\$4,527,096	\$4,526,896	\$200		
St. Landry	488	\$7,979,708	\$7,977,962	\$1,746		
St. Martin	399	\$7,971,872	\$7,851,578	\$120,294		
St. Mary	341	\$7,286,101	\$7,253,709	\$32,392		
St. Tammany	2,879	\$56,159,965	\$56,108,162	\$51,803		
Tangipahoa	794	\$14,049,382	\$14,058,991	(\$9,609)		
Tensas	34	\$541,047	\$541,047	\$0		
Terrebonne	895	\$23,593,939	\$23,566,654	\$27,285		
Union	92	\$735,486	\$735,201	\$285		
Vermilion	419	\$5,789,257	\$5,779,283	\$9,974		
Vernon	162	\$3,075,026	\$3,073,450	\$1,576		
Washington	133	\$1,984,523	\$2,001,247	(\$16,724)		
Webster	182	\$2,302,717	\$2,301,308	\$1,409		
West Baton Rouge	108	\$3,997,502	\$3,997,989	(\$487)		
West Carroll	45	\$570,019	\$570,019	\$0		
West Feliciana	71	\$712,713	\$713,769	(\$1,056)		
Winn	65	\$1,162,710	\$1,162,710	\$0		
Unknown	77	\$251,554	\$250,519	\$1,035		
Out of State	1,842	\$65,984,366	\$65,290,789	\$693,577		
Total	36,712	\$826,138,076	\$824,249,891	\$1,888,185		

Exe	mptions	Number of Taxpayers	Tax Before Exemption	FYE 6-23 Revenue Loss	Tax After Exemption
13.	NET LOUISIANA OPERA	TING LOSS			
	Acadia	52	\$504,891	\$223,972	\$280,919
	Allen	13	\$97,509	\$31,247	\$66,262
	Ascension	97	\$5,273,673	\$2,350,084	\$2,923,589
	Assumption	16	\$60,919	\$11,987	\$48,932
	Avoyelles	30	\$168,555	\$45,208	\$123,347
	Beauregard	20	\$97,254	\$57,239	\$40,015
	Bossier	104	\$1,830,102	\$712,388	\$1,117,714
	Caddo	278	\$4,916,431	\$1,354,648	\$3,561,783
	Calcasieu	167	\$4,643,134	\$1,508,655	\$3,134,479
	Cameron	10	\$282,542	\$48,090	\$234,452
	Claiborne	10	\$445,217	\$331,712	\$113,505
	Concordia	18	\$377,645	\$160,401	\$217,244
	DeSoto	13	\$41,567	\$25,527	\$16,040
	East Baton Rouge	651	\$35,606,976	\$9,246,890	\$26,360,086
	East Carroll	11	\$27,127	\$11,050	\$16,077
	Evangeline	31	\$1,312,253	\$888,575	\$423,678
	Franklin	17	\$133,582	\$54,140	\$79,442
	Iberia	88	\$1,325,061	\$300,267	\$1,024,794
	Iberville	28	\$3,544,715	\$2,068,784	\$1,475,931
	Jefferson	623	\$15,409,733	\$6,132,010	\$9,277,723
	Jefferson Davis	24	\$1,886,025	\$308,839	\$1,577,186
	Lafayette	382	\$9,464,142	\$2,225,328	\$7,238,814
	Lafourche	74	\$1,676,875	\$455,290	\$1,221,585
	Lincoln	39	\$386,025	\$185,426	\$200,599
	Livingston	47	\$1,992,277	\$1,311,903	\$680,374
	Madison	15	\$95,534	\$40,519	\$55,015
	Morehouse	23	\$602,028	\$386,843	\$215,185

Exemptions	Number of Taxpayers	Tax Before Exemption	FYE 6-23 Revenue Loss	Tax After Exemption		
13. NET LOUISIANA OPERATING LOSS Continued						
Natchitoches	18	\$114,357	\$76,315	\$38,042		
Orleans	486	\$27,871,228	\$8,528,462	\$19,342,766		
Ouachita	133	\$1,567,502	\$619,724	\$947,778		
Plaquemines	47	\$1,605,128	\$441,256	\$1,163,872		
Pointe Coupee	14	\$49,810	\$36,463	\$13,347		
Rapides	118	\$7,114,440	\$801,106	\$6,313,334		
Richland	13	\$11,944	\$6,281	\$5,663		
Sabine	11	\$104,481	\$3,040	\$101,441		
St. Bernard	22	\$418,441	\$220,720	\$197,721		
St. Charles	36	\$2,508,900	\$493,948	\$2,014,952		
St. James	15	\$59,713	\$26,379	\$33,334		
St. John the Baptist	36	\$424,940	\$139,693	\$285,247		
St. Landry	87	\$367,154	\$89,186	\$277,968		
St. Martin	43	\$394,088	\$192,772	\$201,316		
St. Mary	76	\$1,530,721	\$431,690	\$1,099,031		
St. Tammany	218	\$3,805,819	\$1,112,618	\$2,693,201		
Tangipahoa	61	\$485,524	\$149,865	\$335,659		
Terrebonne	152	\$1,887,745	\$731,275	\$1,156,470		
Union	15	\$224,618	\$26,937	\$197,681		
Vermilion	52	\$438,594	\$256,106	\$182,488		
Vernon	19	\$368,488	\$45,385	\$323,103		
Washington	24	\$298,951	\$182,264	\$116,687		
Webster	18	\$665,726	\$213,516	\$452,210		
West Baton Rouge	24	\$1,678,012	\$1,164,014	\$513,998		
West Carroll	19	\$57,247	\$10,260	\$46,987		
Out of State	5,728	\$533,017,055	\$209,418,145	\$323,598,910		
Unknown	10	\$6,231	\$1,882	\$4,349		
All Other ¹	70	\$1,460,008	\$520,420	\$939,588		
Total	10,446	\$680,738,657	\$256,416,744	\$424,321,913		

Footnotes for Corporation Income Tax

1. The data for parishes with less than 10 taxpayers are grouped together in order to protect the confidentiality of each taxpayer's information per R.S. 47:1517(B)(1)(d)(ii). The parishes that are grouped together are: Bienville, Caldwell, Catahoula, East Feliciana, Grant Jackson, LaSalle, Red River, St. Helena, Tensas, West Feliciana, and Winn.

Exemptions	Number of Taxpayers	Tax Before Exemption	FYE 6-23 Revenue Loss	Tax After Exemption
19. PASS-THROUGH ENTITY	TAX ELECTION			
Bossier	10	\$3,639,361	\$954,499	\$2,684,862
Caddo	29	\$9,926,139	\$2,542,191	\$7,383,948
Calcasieu	10	\$359,077	\$116,517	\$242,560
East Baton Rouge	58	\$4,912,637	\$1,382,083	\$3,530,554
Jefferson	46	\$5,636,309	\$1,636,245	\$4,000,064
Lafayette	10	\$949,442	\$294,016	\$655,426
Livingston	10	\$138,470	\$42,415	\$96,055
Orleans	36	\$2,717,117	\$966,040	\$1,751,077
Rapides	21	\$2,001,651	\$607,527	\$1,394,124
St. Tammany	34	\$3,182,744	\$952,873	\$2,229,871
Tangipahoa	19	\$2,184,543	\$618,395	\$1,566,148
Out of State	99	\$13,858,920	\$3,736,704	\$10,122,216
All Other ¹	74	\$10,039,692	\$2,736,475	\$7,303,217
Total	456	\$59,546,102	\$16,585,980	\$42,960,122

Exer	mptions	Number of Taxpayers	Tax Before Exemption	FYE 6-23 Revenue Loss	Tax After Exemption
20.	INSURANCE COMPANY I	PREMIUM TAX			
	East Baton Rouge	16	\$14,672,839	\$8,419,920	\$6,252,919
	Out of State	398	\$53,188,362	\$42,231,484	\$12,719,701
	All Other ²	23	\$15,548,205	\$3,073,473	\$12,483,643
	Total	437	\$83,409,406	\$53,724,877	\$31,456,263
39.	REHABILITATION OF HIS	TORIC STRUCT	URES		
	East Baton Rouge	29	\$2,953,598	\$2,199,401	\$754,197
	Orleans	13	\$2,083,356	\$1,983,655	\$182,391
	All Other ³	57	\$42,448,632	\$22,927,450	\$19,521,182
	Total	99	\$47,485,586	\$27,110,506	\$20,457,770

46. DONATIONS TO SCHOOL TUITION ORGANIZATION (Credit)

This exemption was claimed by less than 10 taxpayers. Therefore, it is included in the Combined listing at the end of the tax with other exemptions per R.S. 47:1517(B)(1)(d)(ii) to protect the confidentiality of each taxpayer's information.

- 1. The data for parishes with less than 10 taxpayers are grouped together in order to protect the confidentiality of each taxpayer's information per R.S. 47:1517(B)(1)(d)(ii). The parishes that are grouped together are: Acadia, Ascension, Avoyelles, Beauregard, DeSoto, East Feliciana, Iberia, Iberville, Jackson, Jefferson Davis, Lafourche, Natchitoches, Ouachita, Richland, St. Bernard, St. Charles, St. James, St. John the Baptist, St. Landry, St. Martin, St. Mary, Terrebonne, Vermilion, Washington, Webster, West Baton Rouge, and West Feliciana.
- 2. The data for parishes with less than 10 taxpayers are grouped together in order to protect the confidentiality of each taxpayer's information per R.S. 47:1517(B)(1)(d)(ii). The parishes that are grouped together are: Allen, Jefferson, Lafayette, Orleans, Quachita, Rapides, St. Landry, and St. Tammany.
- 3. The data for parishes with less than 10 taxpayers are grouped together in order to protect the confidentiality of each taxpayer's information per R.S. 47:1517(B)(1)(d)(ii). The parishes that are grouped together are:

 Ascension, Bossier, Caddo, East Feliciana, Iberia, Jefferson, Lafayette, Lafourche, Livingston, St. Bernard, St. Charles, St. John the Baptist, St. Tammany, Tangipahoa, Terrebonne, Washington, West Baton Rouge, West Feliciana, and Out of State.

Exemptions	Number of Taxpayers	Tax Before Exemption	FYE 6-23 Revenue Loss	Tax After Exemption
47. INVENTORY TAX/AD VA	LOREM TAX			
Acadia	52	\$122,729	\$449,478	\$87,491
Allen	14	\$63,289	\$157,365	\$17,164
Ascension	81	\$5,160,400	\$2,515,704	\$3,553,328
Assumption	19	\$1,137	\$130,507	\$860
Avoyelles	33	\$43,410	\$199,379	\$25,537
Beauregard	17	\$112,849	\$209,367	\$45,977
Bossier	69	\$1,607,756	\$2,606,568	\$1,032,999
Caddo	193	\$9,952,346	\$5,417,672	\$7,761,159
Calcasieu	182	\$1,755,833	\$3,226,431	\$1,158,854
Caldwell	10	\$5,575	\$59,851	\$2,361
Concordia	19	\$106,487	\$81,657	\$61,772
DeSoto	14	\$39,564	\$267,584	\$815
East Baton Rouge	321	\$16,299,545	\$9,718,184	\$10,616,269
Evangeline	25	\$411,401	\$404,054	\$49,171
Franklin	16	\$133,467	\$151,650	\$112,268
Iberia	84	\$491,417	\$932,840	\$184,084
Iberville	12	\$301,517	\$397,798	\$1,445
Jefferson	280	\$7,361,882	\$7,677,903	\$3,839,074
Jefferson Davis	35	\$477,766	\$110,370	\$446,768
Lafayette	375	\$6,669,505	\$6,427,201	\$4,605,921
Lafourche	47	\$1,335,122	\$452,131	\$1,076,743
LaSalle	10	\$236,362	\$114,620	\$210,468
Lincoln	27	\$30,094	\$236,538	\$19,537
Livingston	35	\$1,010,101	\$540,043	\$738,925
Morehouse	19	\$154,827	\$347,937	\$90,970
Natchitoches	27	\$20,082	\$92,137	\$8,771

		Number of	Tax Before	FYE 6-23	Tax After
Exemp	tions	Taxpayers	Exemption	Revenue Loss	Exemption
47. IN	NVENTORY TAX/AD VAL	OREM TAX C	ontinued	•	•
С	Orleans	202	\$17,754,519	\$4,173,906	\$16,191,463
C	Duachita	182	\$1,907,451	\$2,453,744	\$1,246,678
Р	Plaquemines	21	\$816,825	\$348,557	\$522,065
Р	ointe Coupee	15	\$58,890	\$174,311	\$42,750
F	Rapides	112	\$6,159,510	\$2,466,756	\$5,612,341
F	Richland	10	\$13,774	\$87,254	\$11,739
S	Sabine	19	\$89,708	\$105,003	\$84,118
S	t. Bernard	10	\$2,015,324	\$155,490	\$1,874,784
S	t. Charles	13	\$61,286	\$141,428	\$26,621
S	t. James	15	\$42,519	\$78,569	\$793
S	t. John the Baptist	10	\$123,804	\$346,417	\$7,997
S	t. Landry	91	\$1,130,595	\$1,928,815	\$776,827
S	St. Martin	64	\$808,376	\$1,828,165	\$398,683
S	st. Mary	92	\$1,175,352	\$937,569	\$605,986
S	st. Tammany	161	\$2,230,244	\$4,159,199	\$1,276,210
T	angipahoa	100	\$1,564,465	\$1,755,567	\$821,843
T	errebonne	127	\$1,171,462	\$1,231,090	\$857,380
U	Jnion	17	\$36,705	\$132,763	\$8,109
V	ermilion	52	\$178,811	\$331,758	\$137,720
V	ernon ernon	18	\$59,386	\$366,846	\$7,901
٧	Vashington	23	\$89,662	\$219,910	\$81,947
٧	Vebster	28	\$182,046	\$233,068	\$137,385
٧	Vest Baton Rouge	22	\$668,223	\$281,931	\$474,638
C	Out of State	438	\$187,652,071	\$78,443,706	\$129,826,163
Α	III Other ¹	82	\$3,359,224	\$765,736	\$3,200,490
Т	otal	3,940	\$283,254,695	\$146,072,527	\$199,981,362

Footnotes for Corporation Income Tax

1. The data for parishes with less than 10 taxpayers are grouped together in order to protect the confidentiality of each taxpayer's information per R.S. 47:1517(B)(1)(d)(ii). The parishes that are grouped together are: Bienville, Cameron, Catahoula, Claiborne, East Carroll, East Feliciana, Grant, Jackson, Madison, Red River, St. Helena, Tensas, West Carroll, West Feliciana, and Winn.

Exe	mptions	Number of Taxpayers	Tax Before Exemption	FYE 6-23 Revenue Loss	Tax After Exemption
48.	AD VALOREM TAX ON NA	ATURAL GAS			
	All Other ¹	15	\$16,561,652	\$2,206,965	\$14,657,092
	Total	15	\$16,561,652	\$2,206,965	\$14,657,092
49.	AD VALOREM TAX ON OR	FSHORE VESS	ELS		
	Out of State	10	\$245,236	\$2,776,933	\$0
	All Other ²	25	\$106,807	\$1,752,193	\$10,585
	Total	35	\$352,043	\$4,529,126	\$10,585
50.	AD VALOREM TAX PAID I	BY CERTAIN TEI	LEPHONE COMPAN	NIES	
	Out of State	23	\$8,534,202	\$7,077,597	\$1,672,080
	All Other ³	11	\$928,491	\$1,772,428	\$107,524
	Total	34	\$9,462,693	\$8,850,025	\$1,779,604

Exe	mptions	Number of Taxpayers	Tax Before Exemption	FYE 6-23 Revenue Loss	Tax After Exemption
52.	LA CITIZENS PROPERTY	INSURANCE C	ORPORATION ASS	ESSMENT	
	All Other⁴	13	\$0	(\$7,857)	\$8,905
	Total	13	\$0	(\$7,857)	\$8,905

54. MILK PRODUCERS

This exemption was claimed by less than 10 taxpayers. Therefore, it is included in the Combined listing at the end of the tax with other exemptions per R.S. 47:1517(B)(1)(d)(ii) to protect the confidentiality of each taxpayer's information.

- 1. The data for parishes with less than 10 taxpayers are grouped together in order to protect the confidentiality of each taxpayer's information per R.S. 47:1517(B)(1)(d)(ii). The parishes that are grouped together are: Orleans and Out of State.
- 2. The data for parishes with less than 10 taxpayers are grouped together in order to protect the confidentiality of each taxpayer's information per R.S. 47:1517(B)(1)(d)(ii). The parishes that are grouped together are: Assumption, Calcasieu, Cameron, Iberia, Lafourche, Livingston, Orleans, Plaquemines, St. Charles, St. Mary, and Terrebonne.
- 3. The data for parishes with less than 10 taxpayers are grouped together in order to protect the confidentiality of each taxpayer's information per R.S. 47:1517(B)(1)(d)(ii). The parishes that are grouped together are: Ascension, Natchitoches, Ouachita, Sabine, St. John the Baptist, Union, and Vermilion.
- 4. The data for parishes with less than 10 taxpayers are grouped together in order to protect the confidentiality of each taxpayer's information per R.S. 47:1517(B)(1)(d)(ii). The parishes that are grouped together are: Acadia, Caddo, East Baton Rouge, Jefferson, Lafayette, Livingston, Orleans, and Tangipahoa.

Exe	mptions	Number of Taxpayers	Tax Before Exemption	FYE 6-23 Revenue Loss	Tax After Exemption		
55.	CONVERSION OF VEHIC	LES TO ALTERN	NATIVE FUEL				
	This exemption was claimed by less than 10 taxpayers. Therefore, it is included in the Combined listing at the end of the tax with other exemptions per R.S. 47:1517(B)(1)(d)(ii) to protect the confidentiality of each taxpayer's information.						
57.	SCHOOL READINESS CH	HILD CARE PRO	VIDER				
	East Baton Rouge	18	\$11,403	\$691,000	\$0		
	Lafayette	10	\$5,138	\$487,750	\$0		
	All Other ¹	81	\$96,313	\$2,928,000	\$7,117		
	Total	109	\$112,854	\$4,106,750	\$7,117		

Exer	nptions	Number of Taxpayers	Tax Before Exemption	FYE 6-23 Revenue Loss	Tax After Exemption
58.	SCHOOL READINESS BU	JSINESS-SUPP	ORTED CHILD CAR	E	
	All Other ²	21	\$203,576	\$443,901	\$137,876
	Total	21	\$203,576	\$443,901	\$137,876
59.	SCHOOL READINESS FE	ES AND GRAN	TS TO RESOURCE	AND REFERRAL AC	GENCIES
	Caddo	10	\$365	\$47,251	\$0
	Ouachita	15	\$180,082	\$95,000	\$169,310
	All Other ³	44	\$509,688	\$223,750	\$469,248
	Total	69	\$690,135	\$366,001	\$638,558

- 1. The data for parishes with less than 10 taxpayers are grouped together in order to protect the confidentiality of each taxpayer's information per R.S. 47:1517(B)(1)(d)(ii). The parishes that are grouped together are:
 Acadia, Ascension, Bossier, Caddo, Calcasieu, Franklin, Iberia, Jefferson, Lafourche, Lincoln, Livingston, Morehouse, Orleans, Ouachita, Rapides, St. Bernard, St. Charles, St. James, St. Landry, St. Martin, St. Tammany,
 Tangipahoa, Terrebonne, Vermilion, Webster, West Baton Rouge, Winn, and Out of State.
- 2. The data for parishes with less than 10 taxpayers are grouped together in order to protect the confidentiality of each taxpayer's information per R.S. 47:1517(B)(1)(d)(ii). The parishes that are grouped together are: Beauregard, Caddo, East Baton Rouge, Iberia, Jefferson, Lafayette, Ouachita, Sabine, Washington, and Out of State.
- 3. The data for parishes with less than 10 taxpayers are grouped together in order to protect the confidentiality of each taxpayer's information per R.S. 47:1517(B)(1)(d)(ii). The parishes that are grouped together are: Bossier, East Baton Rouge, Iberia, Jefferson, Lafayette, Lincoln, Orleans, Plaquemines, Pointe Coupee, Rapides, St. Martin, Vermilion, Washington, Webster, and Winn.

	Number of	Tax Before	FYE 6-23	Tax After
Exemptions	Taxpayers	Exemption	Revenue Loss	Exemption
62. FEDERAL INCOMETA	X DEDUCTION			
Acadia	52	\$417,473	\$85,229	\$332,244
Allen	12	\$147,330	\$31,651	\$115,679
Ascension	115	\$6,764,627	\$1,077,261	\$5,687,366
Avoyelles	36	\$417,436	\$90,307	\$327,129
Beauregard	21	\$334,876	\$73,708	\$261,168
Bossier	93	\$2,944,984	\$582,012	\$2,362,972
Caddo	247	\$15,823,848	\$3,132,917	\$12,690,931
Calcasieu	187	\$8,637,283	\$1,417,628	\$7,219,655
Concordia	18	\$232,919	\$41,341	\$191,578
DeSoto	11	\$101,927	\$25,142	\$76,785
East Baton Rouge	753	\$62,628,591	\$11,504,327	\$51,124,264
East Feliciana	11	\$3,853,287	\$775,111	\$3,078,176
Evangeline	25	\$310,695	\$68,856	\$241,839
Franklin	13	\$147,709	\$24,238	\$123,471
Iberia	76	\$1,921,203	\$274,671	\$1,646,532
Iberville	32	\$3,822,764	\$514,783	\$3,307,981
Jefferson	579	\$41,974,804	\$6,979,285	\$34,995,519
Jefferson Davis	22	\$2,893,778	\$264,520	\$2,629,258
Lafayette	287	\$10,259,298	\$1,844,471	\$8,414,827
Lafourche	69	\$2,007,357	\$366,149	\$1,641,208
Lincoln	28	\$352,632	\$70,997	\$281,635
Livingston	58	\$5,642,569	\$701,314	\$4,941,255
Morehouse	21	\$193,935	\$43,777	\$150,158
Natchitoches	17	\$189,415	\$40,972	\$148,443
Orleans	401	\$30,041,059	\$3,929,337	\$26,111,722
Ouachita	107	\$3,151,222	\$618,442	\$2,532,780
Plaquemines	29	\$1,111,475	\$121,984	\$989,491

Exemptions	Number of Taxpayers	Tax Before Exemption	FYE 6-23 Revenue Loss	Tax After Exemption
62. FEDERAL INCOME TAX	DEDUCTION	Continued		
Rapides	148	\$10,030,009	\$1,920,359	\$8,109,650
Richland	12	\$324,025	\$15,989	\$308,036
Sabine	14	\$877,389	\$186,371	\$691,018
St. Bernard	24	\$279,283	\$55,235	\$224,048
St. Charles	39	\$2,626,167	\$417,259	\$2,208,908
St. James	17	\$154,598	\$32,210	\$122,388
St. John the Baptist	29	\$1,727,222	\$255,276	\$1,471,946
St. Landry	58	\$1,732,096	\$321,286	\$1,410,810
St. Martin	32	\$747,718	\$133,072	\$614,646
St. Mary	59	\$1,761,249	\$308,811	\$1,452,438
St. Tammany	206	\$9,280,291	\$1,733,284	\$7,547,007
Tangipahoa	72	\$2,058,878	\$418,723	\$1,640,155
Terrebonne	114	\$2,132,486	\$478,878	\$1,653,608
Vermilion	40	\$661,912	\$109,740	\$552,172
Vernon	21	\$995,525	\$206,820	\$788,705
Washington	21	\$250,554	\$53,682	\$196,872
Webster	31	\$812,118	\$171,249	\$640,869
West Baton Rouge	25	\$1,430,201	\$272,755	\$1,157,446
West Feliciana	11	\$125,418	\$29,166	\$96,252
Winn	10	\$699,391	\$129,462	\$569,929
Out of State	5,427	\$707,975,380	\$96,186,799	\$611,788,581
Unknown	14	\$248,765	\$55,125	\$193,640
All Other ¹	106	\$2,359,945	\$432,914	\$1,927,031
Total	9,850	\$955,615,116	\$138,624,895	\$816,990,221
COMBINED ²				
All Other ³	17	\$7,699,980	\$3,505,718	\$5,541,400
Total	17	\$7,699,980	\$3,505,718	\$5,541,400

- 1. The data for parishes with less than 10 taxpayers are grouped together in order to protect the confidentiality of each taxpayer's information per R.S. 47:1517(B)(1)(d)(ii). The parishes that are grouped together are: Assumption, Bienville, Caldwell, Cameron, Catahoula, Claiborne, East Carroll, Grant, Jackson, LaSalle, Madison, Pointe Coupee, Red River, St. Helena, Tensas, Union, and West Carroll.
- 2. The following exemptions are included in this Combined section: Donations to School Tuition Organization (Credit), Milk Producers, and Conversion of Vehicles to Alternative Fuel.
- 3. The data for parishes with less than 10 taxpayers are grouped together in order to protect the confidentiality of each taxpayer's information per R.S. 47:1517(B)(1)(d)(ii). The parishes that are grouped together are: Avoyelles, Beauregard, East Baton Rouge, Lafayette, Orleans, Ouachita, St. Helena, St. Tammany, Tangipahoa, Washington, and Out of State.

		Number of	Tax Before	FYE 6-23	Tax After
	nptions	Taxpayers	Exemption	Revenue Loss	Exemption
2.	RESIDENT ESTATES AN				
	Acadia	70	\$33,090	\$3,313	\$29,777
	Ascension	153	\$540,293	\$8,974	\$531,319
	Assumption	18	\$3,777	\$556	\$3,221
	Avoyelles	23	\$61,046	\$996	\$60,050
	Beauregard	12	\$585	\$436	\$149
	Bienville	12	\$134,226	\$1,103	\$133,123
	Bossier	147	\$182,372	\$7,929	\$174,443
	Caddo	925	\$4,034,310	\$63,064	\$3,971,246
	Calcasieu	422	\$1,593,104	\$31,099	\$1,562,005
	Cameron	12	\$17,184	\$716	\$16,468
	Claiborne	16	\$20,012	\$813	\$19,199
	Concordia	50	\$8,631	\$3,243	\$5,388
	DeSoto	48	\$47,932	\$2,719	\$45,213
	East Baton Rouge	1,277	\$8,114,925	\$85,998	\$8,028,927
	East Carroll	24	\$8,017	\$1,482	\$6,535
	East Feliciana	20	\$13,326	\$1,527	\$11,799
	Evangeline	14	\$5,638	\$714	\$4,924
	Franklin	12	\$1,256	\$546	\$710
	Iberia	86	\$77,204	\$5,015	\$72,189
	Iberville	71	\$8,897	\$3,017	\$5,880
	Jefferson	1,281	\$3,557,596	\$76,294	\$3,481,302
	Jefferson Davis	53	\$16,998	\$3,573	\$13,425
	Lafayette	773	\$889,862	\$41,974	\$847,888
	Lafourche	194	\$233,900	\$12,469	\$221,431
	LaSalle	14	\$13,039	\$986	\$12,053
	Lincoln	181	\$3,072,728	\$11,386	\$3,061,342
	Livingston	90	\$560,274	\$4,166	\$556,108

Exemptions	Number of Taxpayers	Tax Before Exemption	FYE 6-23 Revenue Loss	Tax After Exemption				
2. RESIDENT ESTATES AND TRUSTS EXEMPTION Continued								
Madison	10	\$4,811	\$673	\$4,138				
Morehouse	28	\$63,131	\$1,686	\$61,445				
Natchitoches	33	\$396,614	\$2,952	\$393,662				
Orleans	1,651	\$7,936,399	\$119,829	\$7,816,570				
Ouachita	297	\$686,976	\$17,809	\$669,167				
Plaguemines	36	\$14,719	\$1,764	\$12,955				
Pointe Coupee	34	\$29,394	\$1,666	\$27,728				
Rapides	223	\$1,614,841	\$17,666	\$1,597,175				
Richland	24	\$8,464	\$1,171	\$7,293				
Sabine	13	\$285,591	\$1,050	\$284,541				
St. Bernard	27	\$37,340	\$2,017	\$35,323				
St. Charles	94	\$123,970	\$6,301	\$117,669				
St. John the Baptist	23	\$62,021	\$1,528	\$60,493				
St. Landry	119	\$83,421	\$5,660	\$77,761				
St. Landry St. Martin	35	\$5,504	\$1,516	\$3,988				
St. Mary	106	\$82,318	\$5,374	\$76,944				
St. Tammany	720	\$1,771,847	\$44,544	\$1,727,303				
Tangipahoa	136	\$1,771,647	\$8,030	\$1,727,303				
Tensas	10	\$136,734	\$5,030	\$130,704				
Terrebonne	173		,	, ,				
Vermilion	86	\$355,303	\$12,233	\$343,070				
		\$171,583	\$5,346	\$166,237				
Washington	33	\$54,230	\$2,019	\$52,211				
Webster	51	\$56,565	\$3,165	\$53,400				
West Baton Rouge	21	\$7,578	\$1,104	\$6,474				
West Feliciana	31	\$350,070	\$1,990	\$348,080				
Out of State	1,296	\$4,629,437	\$84,824	\$4,544,613				
All Other ¹	67	\$204,787	\$4,033	\$200,754				
Total	11,375	\$42,426,644	\$730,601	\$41,696,043				

Footnotes for Fiduciary Income Tax

1. The data for parishes with less than 10 taxpayers are grouped together in order to protect the confidentiality of each taxpayer's information per R.S. 47:1517(B)(1)(d)(ii). The parishes that are grouped together are: Allen, Caldwell, Catahoula, Grant, Jackson, Red River, St. Helena, St. James, Union, Vernon, West Carroll, and Winn.

				i	
Exe	mptions	Number of Taxpayers	Tax Before Exemption	FYE 6-23 Revenue Loss	Tax After Exemption
3.	S BANK INCOME				
	Lafayette	10	\$13,862	\$13,862	\$0
	All Other ¹	37	\$1,680,522	\$796,136	\$884,386
	Total	47	\$1,694,384	\$809,998	\$884,386
6.	PERCENTAGE DEPLETION	ON			
	Acadia	13	\$8,784	\$206	\$8,578
	Bossier	18	\$12,937	\$947	\$11,990
	Caddo	166	\$935,889	\$80,607	\$855,282
	Calcasieu	81	\$522,741	\$7,944	\$514,797
	DeSoto	18	\$8,186	\$2,586	\$5,600
	East Baton Rouge	55	\$504,831	\$6,800	\$498,031
	Jefferson	23	\$8,556	\$692	\$7,864
	Jefferson Davis	11	\$6,750	\$171	\$6,579
	Lafayette	53	\$23,105	\$1,791	\$21,314
	Lincoln	19	\$41,869	\$530	\$41,339
	Orleans	57	\$461,058	\$31,117	\$429,941
	Ouachita	19	\$69,567	\$14,856	\$54,711
	Rapides	24	\$633,591	\$1,785	\$631,806
	St. Landry	20	\$551	\$142	\$409
	St. Tammany	14	\$43,026	\$28,094	\$14,932
	Out of State	128	\$786,862	\$18,516	\$768,346
	All Other ²	85	\$612,230	\$70,298	\$541,932
_	Total	804	\$4,680,533	\$267,082	\$4,413,451

Exe	mptions	Number of Taxpayers	Tax Before Exemption	FYE 6-23 Revenue Loss	Tax After Exemption	
8.	NET INCOME TAXES PAID TO OTHER STATES					
	Caddo	27	\$943,473	\$390,962	\$761,640	
	East Baton Rouge	40	\$1,552,800	\$885,034	\$739,128	
	Jefferson	24	\$1,944,967	\$618,727	\$1,329,955	
	Orleans	58	\$2,513,737	\$980,489	\$1,605,882	
	Ouachita	12	\$405,415	\$1,910	\$403,505	
	St. Tammany	23	\$1,146,968	\$249,648	\$897,320	
	Out of State	35	\$1,446,735	\$246,458	\$1,200,277	
	All Other ³	37	\$2,909,273	\$148,320	\$2,761,069	
	Total	256	\$12,863,368	\$3,521,548	\$9,698,776	
21.	REHABILITATION OF HISTORIC STRUCTURES					
	All Other⁴	22	\$1,603,095	\$994,234	\$776,247	
	Total	22	\$1,603,095	\$994,234	\$776,247	

27. DONATIONS TO SCHOOL TUITION ORGANIZATION (Credit)

This exemption was claimed by less than 10 taxpayers. Therefore, it is included in the Combined listing at the end of the tax with other exemptions per R.S. 47:1517(B)(1)(d)(ii) to protect the confidentiality of each taxpayer's information.

Footnotes for Fiduciary Income Tax

- 1. The data for parishes with less than 10 taxpayers are grouped together in order to protect the confidentiality of each taxpayer's information per R.S. 47:1517(B)(1)(d)(ii). The parishes that are grouped together are: Acadia, Ascension, Caddo, Catahoula, Concordia, East Baton Rouge, East Carroll, Iberia, Jefferson Davis, Lafourche, Natchitoches, Orleans, Ouachita, Plaquemines, Rapides, Sabine, St. Martin, St. Mary, St. Tammany, Tensas, West Feliciana, and Out of State.
- 2. The data for parishes with less than 10 taxpayers are grouped together in order to protect the confidentiality of each taxpayer's information per R.S. 47:1517(B)(1)(d)(ii). The parishes that are grouped together are: Allen, Ascension, Assumption, Avoyelles, Beauregard, Bienville, Cameron, Catahoula, Claiborne, Concordia, East Carroll, East Feliciana, Evangeline, Iberia, Iberville, Lafourche, Livingston, Madison, Pointe Coupee, Red River, Sabine, St. Charles, St. John the Baptist, St. Martin, St. Martin, St. Mary, Tangipahoa, Tensas, Union, Vermillion, Webster, and Winn.
- 3. The data for parishes with less than 10 taxpayers are grouped together in order to protect the confidentiality of each taxpayer's information per R.S. 47:1517(B)(1)(d)(ii). The parishes that are grouped together are: Bossier, Calcasieu, East Feliciana, Lafayette, Lafourche, Lincoln, Livingston, Morehouse, Natchitoches, Rapides, St. Charles, Tangipahoa, Terrebonne, and Washington.
- 4. The data for parishes with less than 10 taxpayers are grouped together in order to protect the confidentiality of each taxpayer's information per R.S. 47:1517(B)(1)(d)(ii). The parishes that are grouped together are: Ascension, Caddo, East Baton Rouge, Jefferson, Orleans, and St. Tammany.

Exemptions		Number of Taxpayers	Tax Before Exemption	FYE 6-23 Revenue Loss	Tax After Exemption
28. INVENTO	INVENTORY TAX/AD VALOREM TAX				
Jefferso	n	12	\$1,804,417	\$234,224	\$1,604,634
Orleans		28	\$1,262,771	\$268,868	\$994,026
Out of S	tate	101	\$2,447,965	\$969,716	\$2,001,174
All Othe	r¹	30	\$2,348,435	\$771,891	\$2,161,213
Total		171	\$7,863,588	\$2,244,699	\$6,761,047

30. AD VALOREM TAX ON OFFSHORE VESSELS

This exemption was claimed by less than 10 taxpayers. Therefore, it is included in the Combined listing at the end of the tax with other exemptions per R.S. 47:1517(B)(1)(d)(ii) to protect the confidentiality of each taxpayer's information.

35. MILK PRODUCERS

This exemption was claimed by less than 10 taxpayers. Therefore, it is included in the Combined listing at the end of the tax with other exemptions per R.S. 47:1517(B)(1)(d)(ii) to protect the confidentiality of each taxpayer's information.

cemptions	Number of Taxpayers	Tax Before Exemption	FYE 6-23 Revenue Loss	Tax After Exemption		
0. FEDERAL INCOMETAX DEDUCTION						
Acadia	14	\$18,938	\$5,254	\$13,684		
Ascension	28	\$764,094	\$243,373	\$520,721		
Bossier	30	\$68,095	\$20,310	\$47,785		
Caddo	240	\$4,834,326	\$1,589,526	\$3,244,800		
Calcasieu	154	\$2,001,367	\$532,150	\$1,469,217		
Concordia	11	\$6,513	\$1,664	\$4,849		
East Baton Rouge	328	\$11,014,385	\$3,558,644	\$7,455,741		
Iberia	24	\$105,752	\$26,460	\$79,292		
Jefferson	291	\$4,762,866	\$1,503,289	\$3,259,577		
Jefferson Davis	13	\$15,717	\$5,069	\$10,648		
Lafayette	149	\$963,369	\$263,023	\$700,346		
Lafourche	47	\$229,342	\$57,227	\$172,11		
LaSalle	10	\$11,595	\$3,337	\$8,258		
Lincoln	48	\$4,795,064	\$1,773,074	\$3,021,990		
Livingston	19	\$839,140	\$312,501	\$526,639		
Natchitoches	13	\$271,652	\$101,512	\$170,140		
Orleans	472	\$8,278,001	\$2,352,238	\$5,925,76		
Ouachita	56	\$805,431	\$235,460	\$569,97		
Rapides	65	\$2,074,051	\$709,934	\$1,364,117		
St. Charles	29	\$111,600	\$31,644	\$79,950		
St. John the Baptist	10	\$45,292	\$15,470	\$29,82		
St. Landry	13	\$97,240	\$31,225	\$66,01		
St. Mary	25	\$176,652	\$52,160	\$124,492		
St. Tammany	174	\$2,143,174	\$637,574	\$1,505,60		
Tangipahoa	33	\$142,576	\$37,121	\$105,45		
Terrebonne	43	\$434,598	\$138,142	\$296,45		
Vermilion	20	\$215,021	\$56,833	\$158,18		
Webster	11	\$59,820	\$15,997	\$43,82		
Out of State	1,754	\$21,068,322	\$6,640,224	\$14,428,09		
All Other ²	106	\$1,518,191	\$564,726	\$953,46		
Total	4,230	\$67,872,184	\$21,515,161	\$46,357,023		

Footnotes for Fiduciary Income Tax

- 1. The data for parishes with less than 10 taxpayers are grouped together in order to protect the confidentiality of each taxpayer's information per R.S. 47:1517(B)(1)(d)(ii). The parishes that are grouped together are: Bossier, Caddo, East Baton Rouge, Lafayette, Livingston, Ouachita, Rapides, St. John the Baptist, St. Martin, St. Mary, St. Tammany, and Terrebonne.
- 2. The data for parishes with less than 10 taxpayers are grouped together in order to protect the confidentiality of each taxpayer's information per R.S. 47:1517(B)(1)(d)(ii). The parishes that are grouped together are: Allen, Assumption, Avoyelles, Bienville, Cameron, Claiborne, DeSoto, East Carroll, East Feliciana, Evangeline, Franklin, Grant, Iberville, Jackson, Madison, Morehouse, Plaquemines, Pointe Coupee, Red River, Richland, Sabine, St. Bernard, St. Martin, Union, Vernon, Washington, West Baton Rouge, West Feliciana, and Winn.

Fiduciary Income Tax

	Number of	Tax Before	FYE 6-23	Tax After	
Exemptions	Taxpayers	Exemption	Revenue Loss	Exemption	
41. INTEREST ON UNITE					
Ascension	19	\$46,838	\$11,667	\$35,171	
Bossier	20	\$13,328	\$235	\$13,093	
Caddo	204	\$1,156,303	\$5,732	\$1,150,571	
Calcasieu	31	\$21,081	\$722	\$20,359	
East Baton Rouge	160	\$1,369,249	\$23,979	\$1,345,270	
Iberia	22	\$12,983	\$1,341	\$11,642	
Jefferson	205	\$1,632,116	\$30,146	\$1,601,970	
Lafayette	99	\$167,070	\$1,714	\$165,356	
Lafourche	36	\$32,045	\$11,973	\$20,072	
Lincoln	78	\$68,604	\$1,151	\$67,453	
Orleans	444	\$3,775,525	\$22,963	\$3,752,562	
Ouachita	28	\$243,113	\$5,114	\$237,999	
Rapides	42	\$809,756	\$691	\$809,065	
St. Charles	15	\$21,667	\$124	\$21,543	
St. Mary	15	\$21,193	\$131	\$21,062	
St. Tammany	80	\$594,390	\$15,821	\$578,569	
Tangipahoa	14	\$4,152	\$135	\$4,017	
Terrebonne	15	\$9,882	\$171	\$9,711	
Webster	22	\$42,948	\$981	\$41,967	
Out of State	492	\$1,648,266	\$44,713	\$1,603,553	
All Other ¹	99	\$98,440	\$3,238	\$95,202	
Total	2,140	\$11,788,949	\$182,742	\$11,606,207	

Exemptions	Number of Taxpayers	Tax Before Exemption	FYE 6-23 Revenue Loss	Tax After Exemption
COMBINED ²				
All Other ³	13	\$23,346	\$47,752	\$6,302
Total	13	\$23,346	\$47,752	\$6,302

Footnotes for Fiduciary Income Tax

- 1. The data for parishes with less than 10 taxpayers are grouped together in order to protect the confidentiality of each taxpayer's information per R.S. 47:1517(B)(1)(d)(ii). The parishes that are grouped together are: Acadia, Assumption, Avoyelles, Beauregard, Bienville, Caldwell, Concordia, DeSoto, East Carroll, East Feliciana, Evangeline, Franklin, Grant, Iberville, Jefferson Davis, LaSalle, Livingston, Morehouse, Natchitoches, Red River, Richland, Sabine, St. James, St. John the Baptist, St. Landry, St. Martin, Tensas, Vermilion, Washington, West Baton Rouge, West Feliciana, and Winn.
- 2. The following exemptions are included in this Combined section: Donations To School Tuition Organization (Credit), Ad Valorem Tax on Offshore Vessels, and Milk Producers.
- 3. The data for parishes with less than 10 taxpayers are grouped together in order to protect the confidentiality of each taxpayer's information per R.S. 47:1517(B)(1)(d)(ii). The parishes that are grouped together are: East Baton Rouge, Lafourche, Orleans, St. Tammany, and Out of State.

Exemptions	Number of Taxpayers	Tax Before Exemption	FYE 6-23 Revenue Loss	Tax After Exemption
2. ANNUAL RETIREMENT II	NCOME EXCLU	SION		
Acadia	1,376	\$2,848,663	\$283,905	\$2,564,758
Allen	515	\$1,171,603	\$101,709	\$1,069,894
Ascension	4,555	\$11,246,989	\$1,022,933	\$10,224,056
Assumption	734	\$1,312,022	\$153,973	\$1,158,049
Avoyelles	813	\$1,592,839	\$159,480	\$1,433,359
Beauregard	1,069	\$2,277,698	\$228,331	\$2,049,367
Bienville	431	\$1,436,876	\$89,069	\$1,347,807
Bossier	4,297	\$11,471,134	\$921,993	\$10,549,141
Caddo	9,121	\$33,205,938	\$1,985,574	\$31,220,364
Calcasieu	7,618	\$23,272,757	\$1,720,016	\$21,552,741
Caldwell	218	\$392,252	\$44,366	\$347,886
Cameron	192	\$329,360	\$40,973	\$288,387
Catahoula	222	\$353,842	\$46,800	\$307,042
Claiborne	498	\$1,096,751	\$107,845	\$988,906
Concordia	503	\$795,360	\$104,538	\$690,822
DeSoto	1,023	\$5,328,695	\$218,195	\$5,110,500
East Baton Rouge	16,803	\$61,816,859	\$4,008,325	\$57,808,534
East Carroll	117	\$302,973	\$21,828	\$281,145
East Feliciana	740	\$1,529,008	\$158,494	\$1,370,514
Evangeline	711	\$1,258,178	\$144,634	\$1,113,544
Franklin	414	\$642,471	\$82,471	\$560,000
Grant	541	\$839,688	\$110,227	\$729,461
Iberia	2,175	\$5,163,751	\$482,219	\$4,681,532
Iberville	1,203	\$2,669,676	\$267,130	\$2,402,546
Jackson	620	\$953,681	\$125,202	\$828,479
Jefferson	17,543	\$62,979,272	\$4,040,757	\$58,938,515
Jefferson Davis	787	\$1,491,520	\$158,731	\$1,332,789
Lafayette	8,661	\$31,533,531	\$2,003,519	\$29,530,012
Lafourche	2,977	\$7,363,803	\$654,898	\$6,708,905
LaSalle	388	\$860,633	\$79,265	\$781,368
Lincoln	1,573	\$5,072,568	\$353,091	\$4,719,477
Livingston	3,981	\$7,490,164	\$844,381	\$6,645,783
Madison	201	\$422,566	\$35,460	\$387,106

	Number of	Tax Before	FYE 6-23	Tax After
Exemptions	Taxpayers	Exemption	Revenue Loss	Exemption
2. ANNUAL RETIREMENT II		SION Continued		
Morehouse	864	\$1,685,383	\$175,004	\$1,510,379
Natchitoches	1,152	\$3,082,021	\$251,126	\$2,830,895
Orleans	9,314	\$45,423,691	\$2,215,743	\$43,207,948
Ouachita	5,114	\$14,461,726	\$1,119,429	\$13,342,297
Plaquemines	652	\$2,583,308	\$154,651	\$2,428,657
Pointe Coupee	800	\$1,716,354	\$166,312	\$1,550,042
Rapides	3,940	\$16,915,893	\$843,348	\$16,072,545
Red River	186	\$1,398,341	\$40,034	\$1,358,307
Richland	500	\$1,066,419	\$102,309	\$964,110
Sabine	788	\$3,274,671	\$168,580	\$3,106,091
St. Bernard	842	\$1,569,871	\$168,465	\$1,401,406
St. Charles	2,300	\$5,787,023	\$548,965	\$5,238,058
St. Helena	285	\$484,970	\$56,223	\$428,747
St. James	966	\$1,850,275	\$217,429	\$1,632,846
St. John the Baptist	1,309	\$2,377,868	\$291,417	\$2,086,451
St. Landry	2,281	\$4,897,019	\$480,263	\$4,416,756
St. Martin	1,407	\$2,864,494	\$288,856	\$2,575,638
St. Mary	1,563	\$4,268,923	\$337,376	\$3,931,547
St. Tammany	13,278	\$42,823,150	\$3,169,860	\$39,653,290
Tangipahoa	3,527	\$7,803,969	\$763,172	\$7,040,797
Tensas	119	\$414,760	\$28,791	\$385,969
Terrebonne	2,852	\$9,338,509	\$619,220	\$8,719,289
Union	791	\$1,231,302	\$168,660	\$1,062,642
Vermilion	1,635	\$4,207,207	\$347,928	\$3,859,279
Vernon	845	\$1,405,126	\$161,352	\$1,243,774
Washington	1,121	\$1,943,600	\$224,997	\$1,718,603
Webster	1,283	\$3,277,068	\$268,964	\$3,008,104
West Baton Rouge	957	\$2,031,647	\$212,217	\$1,819,430
West Carroll	304	\$764,448	\$54,336	\$710,112
West Feliciana	537	\$2,302,553	\$138,366	\$2,164,187
Winn	341	\$807,576	\$69,741	\$737,835
Out of State	1,924	\$7,941,630	\$457,975	\$7,483,655
Total	156,397	\$492,523,916	\$35,111,441	\$457,412,475

Exemptions	Number of Taxpayers	Tax Before Exemption	FYE 6-23 Revenue Loss	Tax After Exemption
3. DISABILITY INCOME ¹				
Acadia	34	\$175,693	\$38,854	\$136,839
Ascension	32	\$188,000	\$14,365	\$173,635
Beauregard	12	\$25,523	\$4,291	\$21,232
Bossier	40	\$95,287	\$24,720	\$70,567
Caddo	94	\$2,060,527	\$51,350	\$2,009,177
Calcasieu	60	\$407,685	\$16,957	\$390,728
Concordia	12	\$27,247	\$12,403	\$14,844
DeSoto	12	\$43,364	\$12,415	\$30,949
East Baton Rouge	130	\$606,688	\$48,459	\$558,229
Evangeline	10	\$42,612	\$144	\$42,468
Iberia	14	\$76,111	\$9,632	\$66,479
Jefferson	130	\$759,568	\$47,500	\$712,068
Lafayette	99	\$449,318	\$54,772	\$394,546
Lafourche	16	\$145,842	\$2,657	\$143,185
Lincoln	11	\$256,590	\$10,861	\$245,729
Livingston	39	\$106,962	\$12,256	\$94,706
Natchitoches	15	\$363,133	\$25,189	\$337,944

Exemptions	Number of Taxpayers	Tax Before Exemption	FYE 6-23 Revenue Loss	Tax After Exemption
3. DISABILITY INCOME ¹	Continued			
Orleans	123	\$1,432,973	\$51,262	\$1,381,711
Ouachita	41	\$271,589	\$15,577	\$256,012
Plaquemines	10	\$55,560	\$13,953	\$41,607
Rapides	42	\$186,592	\$16,955	\$169,637
St. Bernard	14	\$16,177	\$9,318	\$6,859
St. Charles	16	\$44,867	\$3,630	\$41,237
St. Landry	32	\$146,717	\$10,022	\$136,695
St. Mary	16	\$123,964	\$28,583	\$95,381
St. Tammany	127	\$757,096	\$44,828	\$712,268
Tangipahoa	29	\$43,505	\$10,334	\$33,171
Terrebonne	21	\$73,584	\$6,253	\$67,331
Vermilion	24	\$81,570	\$11,854	\$69,716
Vernon	15	\$109,608	\$8,693	\$100,915
Washington	12	\$25,395	\$4,548	\$20,847
Out of State	90	\$614,888	\$62,025	\$552,863
All Other ²	160	\$697,477	\$65,531	\$631,946
Total	1,532	\$10,511,712	750,191	9,761,521

Footnotes for Individual Income Tax

- 1. This includes the revenue loss for disability income exclusion, deduction for military family assistance fund, deduction for adaptive home improvements for disabled individuals, and mobile workforce.
- 2. The data for parishes with less than 10 taxpayers are grouped together in order to protect the confidentiality of each taxpayer's information per R.S. 47:1517(B)(1)(d)(ii). The parishes that are grouped together are: Allen, Assumption, Avoyelles, Bienville, Caldwell, Cameron, Catahoula, Claiborne, East Carroll, East Feliciana, Franklin, Grant, Iberville, Jackson, Jefferson Davis, LaSalle, Madison, Morehouse, Pointe Coupee, Red River, Richland, Sabine, St. Helena, St. James, St. John the Baptist, St. Martin, Union, Webster, West Baton Rouge, West Carroll, West Feliciana, and Winn.

Exemptions	Number of Taxpayers	Tax Before Exemption	FYE 6-23 Revenue Loss	Tax After Exemption
4. STATE EMPLOYEES, TE				
Acadia	1,017	\$2,396,458	\$1,070,551	\$1,325,907
Allen	435	\$957,320	\$499,415	\$457,905
Ascension	2,514	\$7,449,165	\$3,258,691	\$4,190,474
Assumption	425	\$1,140,918	\$448,941	\$691,977
Avoyelles	1,134	\$2,557,490	\$1,296,367	\$1,261,123
Beauregard	712	\$2,029,849	\$798,768	\$1,231,081
Bienville	373	\$933,129	\$433,310	\$499,819
Bossier	2,868	\$8,814,940	\$3,671,517	\$5,143,423
Caddo	5,697	\$16,570,366	\$6,758,355	\$9,812,011
Calcasieu	4,093	\$12,612,431	\$4,676,998	\$7,935,433
Caldwell	241	\$435,359	\$246,756	\$188,603
Cameron	161	\$414,920	\$186,779	\$228,141
Catahoula	217	\$453,610	\$245,447	\$208,163
Claiborne	390	\$856,498	\$451,351	\$405,147
Concordia	340	\$673,398	\$374,715	\$298,683
DeSoto	692	\$3,181,759	\$840,400	\$2,341,359
East Baton Rouge	12,184	\$36,838,882	\$18,390,379	\$18,448,503
East Carroll	105	\$162,062	\$137,008	\$25,054
East Feliciana	1,010	\$2,184,070	\$1,248,660	\$935,410
Evangeline	648	\$1,593,927	\$707,620	\$886,307
Franklin	517	\$985,202	\$563,665	\$421,537
Grant	520	\$925,828	\$549,154	\$376,674
Iberia	1,275	\$3,199,992	\$1,483,539	\$1,716,453
Iberville	809	\$1,969,475	\$984,015	\$985,460
Jackson	402	\$817,744	\$401,303	\$416,441
Jefferson	7,372	\$19,762,379	\$9,301,029	\$10,461,350
Jefferson Davis	584	\$1,284,538	\$690,546	\$593,992
Lafayette	4,801	\$13,997,673	\$5,936,883	\$8,060,790
Lafourche	2,103	\$5,353,185	\$2,396,126	\$2,957,059
LaSalle	314	\$677,997	\$291,723	\$386,274
Lincoln	1,328	\$3,950,505	\$1,715,682	\$2,234,823
Livingston	3,226	\$7,891,031	\$4,120,397	\$3,770,634
Madison	186	\$439,875	\$260,765	\$179,110

E	Number of	Tax Before	FYE 6-23	Tax After
Exemptions	Taxpayers	Exemption	Revenue Loss	Exemption
4. STATE EMPLOYEES, TEA				
Morehouse	467	\$982,077	\$485,491	\$496,586
Natchitoches	1,025	\$2,978,512	\$1,306,998	\$1,671,514
Orleans	5,165	\$13,951,588	\$6,610,419	\$7,341,169
Ouachita	3,431	\$8,887,940	\$4,165,553	\$4,722,387
Plaquemines	424	\$1,257,388	\$515,226	\$742,162
Pointe Coupee	679	\$1,652,227	\$802,287	\$849,940
Rapides	3,730	\$8,500,561	\$4,003,022	\$4,497,539
Red River	201	\$1,009,878	\$242,727	\$767,151
Richland	475	\$1,063,583	\$550,771	\$512,812
Sabine	516	\$2,097,394	\$538,670	\$1,558,724
St. Bernard	485	\$1,130,293	\$517,344	\$612,949
St. Charles	1,162	\$3,086,925	\$1,527,545	\$1,559,380
St. Helena	413	\$849,838	\$481,266	\$368,572
St. James	554	\$1,357,766	\$645,557	\$712,209
St. John the Baptist	638	\$1,680,510	\$771,732	\$908,778
St. Landry	1,900	\$4,284,400	\$2,126,808	\$2,157,592
St. Martin	935	\$1,870,155	\$987,672	\$882,483
St. Mary	847	\$2,857,367	\$924,500	\$1,932,867
St. Tammany	5,627	\$15,135,340	\$6,963,648	\$8,171,692
Tangipahoa	2,698	\$6,670,928	\$3,246,870	\$3,424,058
Tensas	103	\$232,334	\$109,363	\$122,971
Terrebonne	1,869	\$4,937,092	\$2,081,029	\$2,856,063
Union	523	\$1,047,050	\$556,556	\$490,494
Vermilion	1,124	\$3,310,539	\$1,291,590	\$2,018,949
Vernon	804	\$1,720,654	\$816,211	\$904,443
Washington	1,171	\$2,427,680	\$1,210,019	\$1,217,661
Webster	867	\$2,455,361	\$982,954	\$1,472,407
West Baton Rouge	765	\$2,105,807	\$1,032,634	\$1,073,173
West Carroll	258	\$518,680	\$290,731	\$227,949
West Feliciana	523	\$1,514,573	\$772,050	\$742,523
Winn	309	\$917,686	\$337,484	\$580,202
Out of State	828	\$2,107,188	\$915,009	\$1,192,179
Total	99,209	\$268,111,289	\$122,246,591	\$145,864,698

$\overline{}$
S
0
\sim

	Number of	Tax Before	FYE 6-23	Tax After
Exemptions	Taxpayers	Exemption	Revenue Loss	Exemption
5. FEDERAL RETIREMENT				
Acadia	195	\$355,358	\$189,431	\$165,927
Allen	224	\$458,965	\$285,361	\$173,604
Ascension	557	\$1,636,126	\$755,674	\$880,452
Assumption	49	\$66,617	\$46,626	\$19,991
Avoyelles	307	\$525,029	\$293,724	\$231,305
Beauregard	622	\$1,544,720	\$728,516	\$816,204
Bienville	98	\$259,069	\$112,828	\$146,241
Bossier	3,000	\$8,878,081	\$3,854,278	\$5,023,803
Caddo	2,105	\$5,956,026	\$2,437,986	\$3,518,040
Calcasieu	821	\$1,994,136	\$882,355	\$1,111,781
Caldwell	49	\$83,512	\$52,390	\$31,122
Cameron	15	\$23,158	\$20,029	\$3,129
Catahoula	51	\$53,593	\$47,117	\$6,476
Claiborne	67	\$127,884	\$68,632	\$59,252
Concordia	64	\$127,348	\$67,738	\$59,610
DeSoto	178	\$587,309	\$197,706	\$389,603
East Baton Rouge	1,888	\$4,860,897	\$2,391,192	\$2,469,705
East Carroll	19	\$39,874	\$28,819	\$11,055
East Feliciana	80	\$189,312	\$101,364	\$87,948
Evangeline	123	\$207,096	\$119,544	\$87,552
Franklin	68	\$91,409	\$74,121	\$17,288
Grant	297	\$500,644	\$308,832	\$191,812
Iberia	218	\$421,962	\$223,485	\$198,477
Iberville	130	\$359,288	\$142,111	\$217,177
Jackson	78	\$164,234	\$83,488	\$80,746
Jefferson	3,178	\$8,590,686	\$4,533,720	\$4,056,966
Jefferson Davis	141	\$321,940	\$173,759	\$148,181
Lafayette	1,079	\$3,012,281	\$1,362,832	\$1,649,449
Lafourche	259	\$578,666	\$274,835	\$303,831
LaSalle	54	\$95,517	\$45,823	\$49,694
Lincoln	238	\$602,529	\$287,267	\$315,262
Livingston	487	\$980,951	\$527,635	\$453,316
Madison	35	\$81,380	\$44,469	\$36,911

	Number of	Tax Before	FYE 6-23	Tax After
Exemptions	Taxpayers	Exemption	Revenue Loss	Exemption
5. FEDERAL RETIREMENT	BENEFITS Co	ontinued		
Morehouse	111	\$162,564	\$96,878	\$65,686
Natchitoches	261	\$638,323	\$310,210	\$328,113
Orleans	2,232	\$6,424,759	\$3,251,305	\$3,173,454
Ouachita	708	\$1,337,873	\$716,630	\$621,243
Plaquemines	243	\$874,275	\$358,700	\$515,575
Pointe Coupee	102	\$219,483	\$109,811	\$109,672
Rapides	1,874	\$4,160,670	\$2,235,145	\$1,925,525
Red River	46	\$435,212	\$68,868	\$366,344
Richland	92	\$165,652	\$75,877	\$89,775
Sabine	176	\$410,232	\$176,292	\$233,940
St. Bernard	193	\$405,888	\$214,552	\$191,336
St. Charles	248	\$765,865	\$352,226	\$413,639
St. Helena	47	\$75,862	\$47,909	\$27,953
St. James	59	\$119,401	\$59,927	\$59,474
St. John the Baptist	186	\$381,868	\$208,070	\$173,798
St. Landry	321	\$625,421	\$370,926	\$254,495
St. Martin	197	\$343,158	\$207,448	\$135,710
St. Mary	126	\$219,669	\$120,867	\$98,802
St. Tammany	3,253	\$11,084,523	\$5,161,627	\$5,922,896
Tangipahoa	694	\$1,323,903	\$786,435	\$537,468
Tensas	17	\$30,263	\$21,996	\$8,267
Terrebonne	282	\$660,367	\$308,910	\$351,457
Union	121	\$205,795	\$134,156	\$71,639
Vermilion	229	\$488,823	\$283,969	\$204,854
Vernon	1,429	\$3,085,393	\$1,587,711	\$1,497,682
Washington	229	\$396,042	\$234,152	\$161,890
Webster	252	\$500,969	\$264,251	\$236,718
West Baton Rouge	111	\$245,027	\$110,368	\$134,659
West Carroll	52	\$62,517	\$43,169	\$19,348
West Feliciana	53	\$186,442	\$74,481	\$111,961
Winn	85	\$134,048	\$73,573	\$60,475
Out of State	590	\$1,715,942	\$816,172	\$899,770
Total	31,393	\$81,661,826	\$39,646,298	\$42,015,528

Exe	mptions	Number of Taxpayers	Tax Before Exemption	FYE 6-23 Revenue Loss	Tax After Exemption
6.	SOCIAL SECURITY BENI	EFITS			
	Acadia	2,362	\$5,810,167	\$1,405,722	\$4,404,445
	Allen	958	\$2,324,749	\$495,099	\$1,829,650
	Ascension	6,361	\$19,352,519	\$4,575,436	\$14,777,083
	Assumption	1,069	\$2,444,998	\$631,271	\$1,813,727
	Avoyelles	1,636	\$3,674,858	\$850,289	\$2,824,569
	Beauregard	1,827	\$4,639,729	\$1,109,909	\$3,529,820
	Bienville	696	\$2,508,944	\$406,318	\$2,102,626
	Bossier	6,702	\$19,389,949	\$4,153,086	\$15,236,863
	Caddo	12,795	\$51,723,934	\$8,389,625	\$43,334,309
	Calcasieu	10,635	\$38,756,304	\$7,499,903	\$31,256,401
	Caldwell	420	\$889,395	\$229,027	\$660,368
	Cameron	334	\$1,982,911	\$212,837	\$1,770,074
	Catahoula	411	\$942,560	\$219,979	\$722,581
	Claiborne	742	\$1,897,845	\$463,468	\$1,434,377
	Concordia	833	\$1,649,380	\$495,396	\$1,153,984
	DeSoto	1,655	\$8,370,891	\$1,025,277	\$7,345,614
	East Baton Rouge	22,121	\$90,843,549	\$17,318,342	\$73,525,207
	East Carroll	194	\$584,420	\$114,734	\$469,686
	East Feliciana	1,083	\$2,675,715	\$690,535	\$1,985,180
	Evangeline	1,326	\$2,929,560	\$741,233	\$2,188,327
	Franklin	809	\$1,660,964	\$439,049	\$1,221,915
	Grant	997	\$1,873,587	\$514,571	\$1,359,016
	Iberia	3,274	\$9,292,523	\$2,190,032	\$7,102,491
	Iberville	1,653	\$4,366,255	\$1,102,875	\$3,263,380
	Jackson	861	\$1,763,682	\$500,596	\$1,263,086
	Jefferson	24,414	\$95,897,946	\$18,279,782	\$77,618,164
	Jefferson Davis	1,280	\$2,970,795	\$712,594	\$2,258,201
	Lafayette	12,368	\$51,282,392	\$9,419,647	\$41,862,745
	Lafourche	4,603	\$12,945,396	\$2,971,023	\$9,974,373
	LaSalle	666	\$1,601,093	\$394,400	\$1,206,693
	Lincoln	2,124	\$7,546,427	\$1,419,056	\$6,127,371
	Livingston	6,176	\$15,278,834	\$3,859,765	\$11,419,069
	Madison	336	\$871,497	\$200,150	\$671,347

	Number of	Tax Before	FYE 6-23	Tax After
Exemptions	Taxpayers	Exemption	Revenue Loss	Exemption
6. SOCIAL SECURITY BENI			I	
Morehouse	1,232	\$2,720,777	\$688,391	\$2,032,386
Natchitoches	1,761	\$6,048,864	\$1,067,987	\$4,980,877
Orleans	12,934	\$65,044,296	\$10,433,851	\$54,610,445
Ouachita	7,339	\$23,501,996	\$4,782,306	\$18,719,690
Plaquemines	1,034	\$4,128,840	\$759,214	\$3,369,626
Pointe Coupee	1,180	\$3,146,464	\$748,499	\$2,397,965
Rapides	6,567	\$26,137,789	\$3,937,858	\$22,199,931
Red River	371	\$2,579,206	\$220,656	\$2,358,550
Richland	904	\$2,304,954	\$497,887	\$1,807,067
Sabine	1,265	\$4,504,881	\$808,933	\$3,695,948
St. Bernard	1,436	\$3,260,900	\$841,897	\$2,419,003
St. Charles	3,066	\$9,504,225	\$2,324,907	\$7,179,318
St. Helena	537	\$1,076,957	\$279,432	\$797,525
St. James	1,238	\$3,144,018	\$875,818	\$2,268,200
St. John the Baptist	1,911	\$4,676,268	\$1,278,932	\$3,397,336
St. Landry	3,755	\$10,360,095	\$2,290,622	\$8,069,473
St. Martin	2,372	\$6,588,603	\$1,427,657	\$5,160,946
St. Mary	2,409	\$7,575,681	\$1,592,306	\$5,983,375
St. Tammany	18,326	\$68,599,680	\$14,628,362	\$53,971,318
Tangipahoa	5,702	\$14,801,840	\$3,529,796	\$11,272,044
Tensas	193	\$669,067	\$144,428	\$524,639
Terrebonne	4,706	\$16,036,733	\$3,150,344	\$12,886,389
Union	1,171	\$2,410,953	\$705,335	\$1,705,618
Vermilion	2,770	\$7,909,944	\$1,774,098	\$6,135,846
Vernon	1,823	\$3,305,617	\$912,461	\$2,393,156
Washington	1,760	\$3,529,711	\$932,942	\$2,596,769
Webster	1,988	\$5,946,345	\$1,156,223	\$4,790,122
West Baton Rouge	1,390	\$3,770,443	\$931,052	\$2,839,391
West Carroll	536	\$1,333,666	\$266,603	\$1,067,063
West Feliciana	725	\$3,243,521	\$603,774	\$2,639,747
Winn	536	\$1,415,822	\$297,468	\$1,118,354
Out of State	2,732	\$12,915,506	\$1,948,610	\$10,966,896
Total	229,390	802,937,430	158,869,675	644,067,755

Exemptions	Number of Taxpayers	Tax Before Exemption	FYE 6-23 Revenue Loss	Tax After Exemption
7. MILITARY PAY			•	•
Acadia	56	\$48,036	\$41,098	\$6,938
Allen	20	\$19,030	\$18,005	\$1,025
Ascension	105	\$130,297	\$91,030	\$39,267
Assumption	14	\$19,835	\$14,799	\$5,036
Avoyelles	31	\$29,938	\$26,662	\$3,276
Beauregard	55	\$64,469	\$43,588	\$20,881
Bossier	219	\$326,681	\$202,292	\$124,389
Caddo	187	\$246,162	\$155,893	\$90,269
Calcasieu	119	\$122,511	\$95,019	\$27,492
Concordia	14	\$14,033	\$14,152	-\$119
DeSoto	22	\$39,431	\$20,431	\$19,000
East Baton Rouge	321	\$452,552	\$276,202	\$176,350
East Feliciana	14	\$19,961	\$9,744	\$10,217
Evangeline	30	\$27,648	\$22,579	\$5,069
Franklin	10	\$9,970	\$5,912	\$4,058
Grant	10	\$9,285	\$7,987	\$1,298
Iberia	48	\$41,895	\$36,397	\$5,498
Iberville	17	\$14,937	\$11,350	\$3,587
Jefferson	285	\$354,658	\$262,419	\$92,239
Jefferson Davis	27	\$31,230	\$22,197	\$9,033
Lafayette	202	\$281,090	\$184,847	\$96,243
Lafourche	48	\$42,769	\$34,643	\$8,126
Lincoln	25	\$24,331	\$19,853	\$4,478
Livingston	151	\$155,576	\$121,338	\$34,238
Morehouse	12	\$10,276	\$10,059	\$217
Natchitoches	37	\$39,361	\$32,660	\$6,701

Exemptions	Number of Taxpayers	Tax Before Exemption	FYE 6-23 Revenue Loss	Tax After Exemption
7. MILITARY PAY Continu	ued			
Orleans	173	\$280,340	\$183,069	\$97,271
Ouachita	98	\$138,309	\$83,133	\$55,176
Plaquemines	44	\$102,458	\$51,665	\$50,793
Pointe Coupee	17	\$15,185	\$13,424	\$1,761
Rapides	120	\$191,067	\$113,843	\$77,224
Richland	10	\$13,322	\$10,859	\$2,463
Sabine	13	\$11,429	\$10,917	\$512
St. Bernard	29	\$43,881	\$26,736	\$17,145
St. Charles	36	\$41,925	\$37,281	\$4,644
St. James	11	\$13,831	\$10,510	\$3,321
St. John the Baptist	27	\$29,315	\$21,909	\$7,406
St. Landry	63	\$70,009	\$52,108	\$17,901
St. Martin	57	\$65,630	\$50,618	\$15,012
St. Mary	41	\$47,635	\$34,058	\$13,577
St. Tammany	367	\$513,332	\$333,834	\$179,498
Tangipahoa	110	\$124,606	\$88,565	\$36,041
Terrebonne	89	\$81,814	\$72,646	\$9,168
Union	15	\$12,225	\$12,067	\$158
Vermilion	47	\$51,542	\$39,246	\$12,296
Vernon	132	\$168,501	\$121,307	\$47,194
Washington	35	\$59,518	\$34,841	\$24,677
Webster	22	\$21,080	\$18,802	\$2,278
West Baton Rouge	19	\$25,355	\$22,406	\$2,949
Out of State	3,685	\$6,052,478	\$4,430,041	\$1,622,437
All Other ¹	81	\$72,981	\$60,757	\$12,224
Total	7,420	\$10,823,730	\$7,715,798	\$3,107,932

Footnotes for Individual Income Tax

1. The data for parishes with less than 10 taxpayers are grouped together in order to protect the confidentiality of each taxpayer's information per R.S. 47:1517(B)(1)(d)(ii). The parishes that are grouped together are: Bienville, Caldwell, Cameron, Catahoula, Claiborne, East Carroll, Jackson, LaSalle, Madison, Red River, St. Helena, Tensas, West Carroll, West Feliciana, and Winn.

Exemptions	Number of Taxpayers	Tax Before Exemption	FYE 6-23 Revenue Loss	Tax After Exemption
8. S BANK INCOME	•			
Acadia	55	\$435,762	\$151,972	\$283,790
Ascension	18	\$389,814	\$113,482	\$276,332
Bossier	11	\$259,616	\$29,817	\$229,799
Caddo	28	\$794,005	\$87,975	\$706,030
Calcasieu	10	\$55,250	\$21,649	\$33,601
Caldwell	57	\$574,563	\$348,196	\$226,367
Catahoula	28	\$253,319	\$77,305	\$176,014
Concordia	46	\$365,926	\$151,287	\$214,639
East Baton Rouge	79	\$1,848,701	\$403,130	\$1,445,571
East Carroll	12	\$194,470	\$23,901	\$170,569
East Feliciana	19	\$186,106	\$85,339	\$100,767
Franklin	67	\$480,778	\$124,889	\$355,889
Grant	11	\$106,859	\$74,470	\$32,389
Iberia	54	\$1,885,453	\$363,888	\$1,521,565
Jefferson	15	\$201,623	\$67,724	\$133,899
Lafayette	96	\$1,350,056	\$282,383	\$1,067,673
Lafourche	44	\$1,166,980	\$359,561	\$807,419
LaSalle	24	\$372,920	\$132,114	\$240,806
Lincoln	13	\$1,091,891	\$54,640	\$1,037,251
Madison	13	\$243,909	\$45,599	\$198,310
Morehouse	13	\$168,060	\$12,225	\$155,835
Natchitoches	40	\$713,142	\$266,807	\$446,335
Orleans	29	\$1,229,961	\$486,317	\$743,644
Ouachita	97	\$1,629,651	\$153,668	\$1,475,983
Plaquemines	30	\$357,642	\$24,460	\$333,182

Exer	nptions	Number of Taxpayers	Tax Before Exemption	FYE 6-23 Revenue Loss	Tax After Exemption
8.	S BANK INCOME Cont	inued			
	Rapides	29	\$285,322	\$54,789	\$230,533
	Red River	11	\$298,324	\$52,953	\$245,371
	Richland	57	\$860,320	\$220,440	\$639,880
	St. Landry	35	\$362,997	\$94,906	\$268,091
	St. Martin	18	\$472,309	\$58,174	\$414,135
	St. Tammany	21	\$380,817	\$47,987	\$332,830
	Tensas	54	\$694,439	\$197,676	\$496,763
	Vermilion	24	\$183,368	\$61,846	\$121,522
	West Carroll	13	\$470,397	\$13,714	\$456,683
	West Feliciana	12	\$432,797	\$162,005	\$270,792
	Out of State	17	\$178,360	\$60,881	\$117,479
	All Other ¹	75	\$1,073,163	\$199,752	\$873,411
	Total	1,275	\$22,049,070	\$5,167,921	\$16,881,149
10.	PASS-THROUGH ENTITY	TAX ELECTION	<u> </u>		
	Bossier	13	\$437,954	\$227,172	\$210,782
	Caddo	25	\$8,858,264	\$4,155,828	\$4,702,436
	East Baton Rouge	66	\$4,261,604	\$3,453,111	\$808,493
	Jefferson	31	\$1,970,699	\$1,334,977	\$635,722
	Lafayette	12	\$1,074,039	\$528,057	\$545,982
	Orleans	39	\$4,195,389	\$3,202,124	\$993,265
	Ouachita	10	\$682,198	\$585,222	\$96,976
	Rapides	13	\$1,425,424	\$924,736	\$500,688
	St. Tammany	44	\$3,480,370	\$2,417,889	\$1,062,481
	All Other ²	64	\$3,010,035	\$2,933,822	\$76,213
	Total	317	\$29,395,976	\$19,762,938	\$9,633,038

11. MOBILE WORKFORCE

This exemption is included in number 3.

Footnotes for Individual Income Tax

- 1. The data for parishes with less than 10 taxpayers are grouped together in order to protect the confidentiality of each taxpayer's information per R.S. 47:1517(B)(1)(d)(ii). The parishes that are grouped together are: Assumption, Avoyelles, Beauregard, Bienville, DeSoto, Evangeline, Iberville, Jackson, Jefferson Davis, Livingston, Sabine, St. Mary, Tangipahoa, Union, Vernon, Washington, Webster, and Winn.
- 2. The data for parishes with less than 10 taxpayers are grouped together in order to protect the confidentiality of each taxpayer's information per R.S. 47:1517(B)(1)(d)(ii). The parishes that are grouped together are: Acadia, Ascension, Avoyelles, Calcasieu, DeSoto, Grant, Iberia, Iberville, Jackson, Jefferson Davis, Lafourche, Livingston, Natchitoches, Pointe Coupee, Richland, St. Bernard, St. Charles, St. James, St. Mary, Tangipahoa, Terrebonne, Vermilion, West Baton Rouge, West Feliciana, and Out of State.

Five-Year Revenue Loss

Individual Income Tax

	Number of	Tax Before	FYE 6-23	Tax After
Exemptions	Taxpayers	Exemption	Revenue Loss	Exemption
12. COVID-19 RELIEF BENI	FITS			
Acadia	41	\$427,445	\$62,088	\$365,357
Ascension	12	\$130,950	\$87,183	\$43,767
Caddo	15	\$531,430	\$84,977	\$446,453
Calcasieu	45	\$1,052,545	\$319,631	\$732,914
Caldwell	22	\$44,883	\$59,750	(\$14,867)
East Baton Rouge	53	\$697,394	\$233,071	\$464,323
East Carroll	12	\$2,282	\$34,148	(\$31,866)
Iberia	11	\$131,469	\$45,655	\$85,814
Jefferson	44	\$476,120	\$101,634	\$374,486
Jefferson Davis	12	\$121,736	\$14,415	\$107,321
Lafayette	97	\$2,578,770	\$379,655	\$2,199,115
Lafourche	16	\$269,075	\$23,260	\$245,815
Livingston	14	\$441,947	\$94,050	\$347,897
Orleans	48	\$598,014	\$116,972	\$481,042
Ouachita	28	\$179,096	\$65,027	\$114,069
Rapides	11	\$8,030,525	\$224,011	\$7,806,514
St. Landry	34	\$308,381	\$28,098	\$280,283
St. Martin	15	\$186,250	\$84,406	\$101,844
St. Tammany	29	\$510,717	\$183,769	\$326,948
Tangipahoa	21	\$172,902	\$79,122	\$93,780
Terrebonne	12	\$64,827	\$21,983	\$42,844
Vermilion	25	\$275,562	\$52,568	\$222,994
West Carroll	13	\$942	\$10,283	(\$9,341)
Out of State	11	\$694,210	\$94,516	\$599,694
All Other ¹	115	\$1,002,366	\$618,176	\$384,190
Total	756	\$18,929,838	\$3,118,448	\$15,811,390

Exe	mptions	Number of Taxpayers		FYE 6-23 Revenue Loss	Tax After Exemption	
14.	14. ADAPTIVE HOME IMPROVEMENTS FOR DISABLED INDIVIDUALS					
This exemption is included in number 3.						

Footnotes for Individual Income Tax

1. The data for parishes with less than 10 taxpayers are grouped together in order to protect the confidentiality of each taxpayer's information per R.S. 47:1517(B)(1)(d)(ii). The parishes that are grouped together are: Allen, Assumption, Avoyelles, Beauregard, Bienville, Bossier, Catahoula, Concordia, East Feliciana, Evangeline, Franklin, Grant, Iberville, Jackson, LaSalle, Lincoln, Madison, Morehouse, Plaquemines, Pointe Coupee, Richland, Sabine, St. Charles, St. Helena, St. James, St. Mary, Tensas, Union, Vernon, Washington, Webster, West Baton Rouge, West Feliciana, and Winn.

Exemptions	Number of Taxpayers	Tax Before Exemption	FYE 6-23 Revenue Loss	Tax After Exemption			
16. DEPENDENT/BLIND/AG							
Acadia	10,485	\$21,137,082	\$357,539	\$20,779,543			
Allen	3,794	\$7,597,851	\$130,249	\$7,467,602			
Ascension	25,854	\$88,954,384	\$852,551	\$88,101,833			
Assumption	3,909	\$8,629,188	\$123,064	\$8,506,124			
Avoyelles	6,902	\$13,555,066	\$219,372	\$13,335,694			
Beauregard	5,920	\$14,805,566	\$203,642	\$14,601,924			
Bienville	2,398	\$4,986,480	\$75,141	\$4,911,339			
Bossier	22,954	\$62,992,948	\$728,667	\$62,264,281			
Caddo	44,778	\$142,397,981	\$1,378,263	\$141,019,718			
Calcasieu	36,566	\$126,373,485	\$1,216,470	\$125,157,015			
Caldwell	1,487	\$2,721,773	\$48,828	\$2,672,945			
Cameron	1,026	\$4,447,803	\$34,650	\$4,413,153			
Catahoula	1,502	\$2,956,105	\$48,659	\$2,907,446			
Claiborne	2,398	\$4,012,085	\$74,551	\$3,937,534			
Concordia	3,306	\$4,288,810	\$106,340	\$4,182,470			
DeSoto	5,971	\$18,378,364	\$187,092	\$18,191,272			
East Baton Rouge	81,289	\$287,981,256	\$2,601,582	\$285,379,674			
East Carroll	1,116	\$1,933,164	\$34,599	\$1,898,565			
East Feliciana	3,567	\$7,815,676	\$113,526	\$7,702,150			
Evangeline	5,593	\$10,581,656	\$190,057	\$10,391,599			
Franklin	3,517	\$5,279,885	\$114,022	\$5,165,863			
Grant	3,472	\$7,384,568	\$113,410	\$7,271,158			
Iberia	13,238	\$26,654,921	\$426,452	\$26,228,469			
Iberville	6,062	\$13,541,224	\$188,350	\$13,352,874			
Jackson	2,610	\$4,793,174	\$83,924	\$4,709,250			
Jefferson	81,459	\$250,052,230	\$2,544,464	\$247,507,766			
Jefferson Davis	5,012	\$11,253,223	\$172,277	\$11,080,946			
Lafayette	46,251	\$170,764,003	\$1,501,976	\$169,262,027			
Lafourche	16,953	\$50,466,669	\$557,998	\$49,908,671			
LaSalle	2,377	\$5,267,891	\$79,101	\$5,188,790			
Lincoln	7,378	\$22,432,092	\$236,985	\$22,195,107			
Livingston	26,051	\$66,861,923	\$864,965	\$65,996,958			
Madison	1,694	\$2,173,136	\$53,013	\$2,120,123			

F	Number of	Tax Before	FYE 6-23	Tax After		
Exemptions	Taxpayers	Exemption	Revenue Loss	Exemption		
	16. DEPENDENT/BLIND/AGED EXEMPTION/DEDUCTION Continued					
Morehouse	4,561	\$6,472,572	\$140,807	\$6,331,765		
Natchitoches	6,494	\$14,811,777	\$202,448	\$14,609,329		
Orleans	57,112	\$213,351,244	\$1,772,394	\$211,578,850		
Ouachita	28,905	\$70,779,428	\$921,989	\$69,857,439		
Plaquemines	4,042	\$13,921,570	\$131,493	\$13,790,077		
Pointe Coupee	3,868	\$9,377,426	\$119,225	\$9,258,201		
Rapides	23,623	\$72,070,181	\$763,765	\$71,306,416		
Red River	1,488	\$4,929,365	\$46,267	\$4,883,098		
Richland	3,624	\$6,675,135	\$117,527	\$6,557,608		
Sabine	4,000	\$10,637,014	\$131,253	\$10,505,761		
St. Bernard	7,733	\$13,773,802	\$253,857	\$13,519,945		
St. Charles	10,556	\$32,781,814	\$341,323	\$32,440,491		
St. Helena	2,487	\$3,650,423	\$79,515	\$3,570,908		
St. James	4,422	\$10,838,280	\$138,583	\$10,699,697		
St. John the Baptist	8,239	\$14,938,659	\$261,979	\$14,676,680		
St. Landry	16,564	\$33,337,007	\$550,638	\$32,786,369		
St. Martin	9,969	\$20,846,648	\$324,252	\$20,522,396		
St. Mary	9,468	\$19,507,292	\$308,882	\$19,198,410		
St. Tammany	53,271	\$215,793,841	\$1,768,289	\$214,025,552		
Tangipahoa	23,684	\$51,922,810	\$769,765	\$51,153,045		
Tensas	740	\$1,429,367	\$22,907	\$1,406,460		
Terrebonne	19,479	\$54,393,485	\$645,233	\$53,748,252		
Union	3,863	\$6,316,394	\$122,778	\$6,193,616		
Vermilion	11,091	\$25,986,257	\$366,929	\$25,619,328		
Vernon	6,139	\$12,007,406	\$197,529	\$11,809,877		
Washington	7,423	\$11,361,889	\$241,505	\$11,120,384		
Webster	6,733	\$14,884,067	\$210,905	\$14,673,162		
West Baton Rouge	5,565	\$14,907,423	\$176,121	\$14,731,302		
West Carroll	1,821	\$3,125,704	\$58,028	\$3,067,676		
West Feliciana	2,142	\$8,042,205	\$70,791	\$7,971,414		
Winn	2,086	\$3,988,059	\$67,898	\$3,920,161		
Out of State	82,177	\$198,543,846	\$1,366,662	\$197,177,184		
Total	920,258	\$2,668,874,052	\$28,353,316	\$2,640,520,736		

	Number of	Tax Before	FYE 6-23	Tax After
Exemptions	Taxpayers	Exemption	Revenue Loss	Exemption
18. EXCESS FEDERAL ITEM	217		#004 105	¢4 C4C 407
Acadia Allen	92	\$2,010,332	\$364,195	\$1,646,137
		\$519,326	\$53,758	\$465,568
Ascension	1,327	\$11,867,592	\$1,821,245	\$10,046,347
Assumption	97	\$621,459	\$227,466	\$393,993
Avoyelles	127	\$1,271,973	\$358,692	\$913,281
Beauregard	153	\$1,443,211	\$201,067	\$1,242,144
Bienville	76	\$427,977	\$82,667	\$345,310
Bossier	1,014	\$10,234,245	\$1,490,278	\$8,743,967
Caddo	2,792	\$53,718,896	\$6,266,195	\$47,452,701
Calcasieu	1,762	\$34,802,451	\$3,487,340	\$31,315,111
Caldwell	29	\$193,615	\$33,152	\$160,463
Cameron	25	\$1,555,605	\$49,708	\$1,505,897
Catahoula	43	\$1,036,943	\$213,343	\$823,600
Claiborne	118	\$509,652	\$79,052	\$430,600
Concordia	77	\$483,509	\$60,141	\$423,368
DeSoto	282	\$1,997,458	\$248,904	\$1,748,554
East Baton Rouge	5,802	\$95,180,142	\$12,002,964	\$83,177,178
East Carroll	30	\$363,240	\$44,581	\$318,659
East Feliciana	177	\$1,202,455	\$243,187	\$959,268
Evangeline	90	\$749,727	\$103,193	\$646,534
Franklin	85	\$573,390	\$153,070	\$420,320
Grant	75	\$1,048,734	\$103,184	\$945,550
Iberia	568	\$4,339,860	\$572,633	\$3,767,227
Iberville	288	\$2,327,192	\$455,188	\$1,872,004
Jackson	88	\$491,642	\$91,681	\$399,961
Jefferson	4,340	\$66,258,924	\$7,661,445	\$58,597,479
Jefferson Davis	111	\$1,238,556	\$162,477	\$1,076,079
Lafayette	2,930	\$50,318,409	\$5,861,867	\$44,456,542
Lafourche	551	\$9,101,190	\$1,294,692	\$7,806,498
LaSalle	55	\$308,583	\$31,477	\$277,106
Lincoln	438	\$7,816,901	\$1,221,562	\$6,595,339
Livingston	896	\$7,053,782	\$1,011,994	\$6,041,788

	Number of	Tax Before	FYE 6-23	Tax After
Exemptions	Taxpayers	Exemption	Revenue Loss	Exemption
18. EXCESS FEDERAL ITEM				
Madison	50	\$199,423	\$47,060	\$152,363
Morehouse	105	\$719,088	\$145,945	\$573,143
Natchitoches	252	\$2,048,024	\$230,213	\$1,817,811
Orleans	5,303	\$90,416,351	\$11,142,173	\$79,274,178
Ouachita	1,233	\$17,239,549	\$1,846,747	\$15,392,802
Plaquemines	182	\$3,124,355	\$322,589	\$2,801,766
Pointe Coupee	141	\$1,496,245	\$116,982	\$1,379,263
Rapides	973	\$27,095,133	\$2,240,933	\$24,854,200
Red River	52	\$545,270	\$79,987	\$465,283
Richland	94	\$770,165	\$103,260	\$666,905
Sabine	141	\$1,190,354	\$165,974	\$1,024,380
St. Bernard	195	\$1,103,468	\$174,668	\$928,800
St. Charles	472	\$3,776,068	\$702,909	\$3,073,159
St. Helena	67	\$302,179	\$80,824	\$221,355
St. James	254	\$943,572	\$254,397	\$689,175
St. John the Baptist	510	\$2,170,254	\$672,947	\$1,497,307
St. Landry	444	\$5,458,601	\$1,054,931	\$4,403,670
St. Martin	301	\$1,726,158	\$231,689	\$1,494,469
St. Mary	362	\$3,271,222	\$481,096	\$2,790,126
St. Tammany	3,540	\$55,759,901	\$5,861,305	\$49,898,596
Tangipahoa	846	\$10,449,351	\$1,279,238	\$9,170,113
Tensas	24	\$274,893	\$48,461	\$226,432
Terrebonne	757	\$13,562,623	\$2,588,301	\$10,974,322
Union	107	\$964,141	\$117,938	\$846,203
Vermilion	295	\$2,647,260	\$367,070	\$2,280,190
Vernon	126	\$1,082,194	\$178,844	\$903,350
Washington	180	\$1,268,276	\$141,583	\$1,126,693
Webster	200	\$3,385,540	\$456,617	\$2,928,923
West Baton Rouge	295	\$1,793,589	\$213,151	\$1,580,438
West Carroll	24	\$113,397	\$7,295	\$106,102
West Feliciana	160	\$1,858,998	\$204,976	\$1,654,022
Winn	69	\$423,346	\$63,449	\$359,897
Out of State	14,780	\$111,299,263	\$18,085,408	\$93,213,855
Total	57,289	\$739,545,222	\$95,761,358	\$643,783,864

Exe	mptions	Number of Taxpayers	Tax Before Exemption	FYE 6-23 Revenue Loss	Tax After Exemption
20.	RECREATION VOLUNTER	ER			
	Allen	26	\$56,537	\$649	\$55,888
	Ascension	43	\$154,960	\$1,041	\$153,919
	Beauregard	12	\$47,855	\$332	\$47,523
	Caddo	32	\$54,147	\$629	\$53,518
	Calcasieu	28	\$76,711	\$576	\$76,135
	East Baton Rouge	58	\$144,585	\$1,116	\$143,469
	Iberia	13	\$27,610	\$248	\$27,362
	Jefferson	132	\$323,905	\$2,801	\$321,104
	Lafayette	18	\$31,733	\$313	\$31,420
	Lafourche	17	\$33,564	\$287	\$33,277

Exe	mptions	Number of Taxpayers	Tax Before Exemption	FYE 6-23 Revenue Loss	Tax After Exemption
20.	RECREATION VOLUNTE	ER Continued	1		
	Livingston	25	\$58,138	\$460	\$57,678
	Orleans	47	\$66,333	\$959	\$65,374
	Rapides	17	\$64,559	\$319	\$64,240
	St. Charles	30	\$107,890	\$658	\$107,232
	St. John the Baptist	14	\$37,528	\$282	\$37,246
	St. Tammany	109	\$577,519	\$2,547	\$574,972
	Tangipahoa	19	\$48,942	\$425	\$48,517
	Terrebonne	26	\$60,805	\$569	\$60,236
	All Other ¹	179	\$497,081	\$3,794	\$493,287
	Total	845	\$2,470,402	\$18,005	\$2,452,397

1. The data for parishes with less than 10 taxpayers are grouped together in order to protect the confidentiality of each taxpayer's information per R.S. 47:1517(B)(1)(d)(ii). The parishes that are grouped together are: Acadia, Assumption, Avoyelles, Bienville, Bossier, Caldwell, Catahoula, Concordia, DeSoto, East Carroll, East Feliciana, Evangeline, Franklin, Grant, Iberville, Jackson, Jefferson Davis, LaSalle, Lincoln, Morehouse, Plaquemines, Pointe Coupee, Richland, St. Bernard, St. Helena, St. James, St. Landry, St. Martin, St. Mary, Union, Vermilion, Vernon, Washington, Webster, West Baton Rouge, West Feliciana, and Winn.

Exemptions	Number of Taxpayers	Tax Before Exemption	FYE 6-23 Revenue Loss	Tax After Exemption
21. VOLUNTEER FIREFIGH	HTER		•	•
Acadia	49	\$100,772	\$1,096	\$99,676
Allen	32	\$72,013	\$624	\$71,389
Ascension	38	\$89,723	\$793	\$88,930
Assumption	47	\$175,360	\$1,015	\$174,345
Avoyelles	95	\$197,383	\$1,999	\$195,384
Beauregard	34	\$76,841	\$742	\$76,099
Bienville	19	\$33,097	\$424	\$32,673
Bossier	40	\$112,430	\$817	\$111,613
Caddo	25	\$76,055	\$565	\$75,490
Calcasieu	48	\$131,135	\$1,118	\$130,017
Caldwell	12	\$36,863	\$266	\$36,597
Catahoula	12	\$17,576	\$169	\$17,407
Claiborne	22	\$43,711	\$527	\$43,184
DeSoto	13	\$58,412	\$340	\$58,072
East Baton Rouge	30	\$104,822	\$960	\$103,862
East Feliciana	22	\$34,486	\$492	\$33,994
Evangeline	33	\$75,294	\$622	\$74,672
Grant	20	\$35,535	\$408	\$35,127
Iberia	21	\$41,022	\$372	\$40,650
Iberville	35	\$97,127	\$737	\$96,390
Jackson	19	\$43,940	\$386	\$43,554
Jefferson	62	\$187,761	\$1,293	\$186,468
Jefferson Davis	26	\$64,796	\$545	\$64,251
Lafayette	68	\$175,770	\$1,325	\$174,445
Lafourche	135	\$399,748	\$2,824	\$396,924

Exemptions	Number of Taxpayers	Tax Before Exemption	FYE 6-23 Revenue Loss	Tax After Exemption
21. VOLUNTEER FIREFI	GHTER Continued	d		
LaSalle	21	\$59,546	\$497	\$59,049
Lincoln	11	\$30,406	\$212	\$30,194
Livingston	65	\$175,226	\$1,306	\$173,920
Natchitoches	18	\$26,473	\$358	\$26,115
Plaquemines	21	\$125,030	\$498	\$124,532
Pointe Coupee	20	\$57,898	\$582	\$57,316
Rapides	86	\$178,567	\$1,706	\$176,861
Richland	23	\$56,129	\$523	\$55,606
Sabine	34	\$60,906	\$719	\$60,187
St. Charles	77	\$208,955	\$1,597	\$207,358
St. Helena	17	\$30,178	\$320	\$29,858
St. James	15	\$57,262	\$332	\$56,930
St. Landry	48	\$101,354	\$1,165	\$100,189
St. Martin	29	\$70,534	\$555	\$69,979
St. Mary	40	\$98,750	\$796	\$97,954
St. Tammany	24	\$43,746	\$417	\$43,329
Tangipahoa	68	\$195,233	\$1,521	\$193,712
Terrebonne	72	\$161,110	\$1,476	\$159,634
Union	33	\$83,650	\$789	\$82,861
Vermilion	48	\$107,402	\$983	\$106,419
Vernon	56	\$121,436	\$1,217	\$120,219
Washington	36	\$66,160	\$733	\$65,427
Webster	30	\$92,696	\$675	\$92,021
All Other ¹	84	\$225,868	\$1,706	\$224,162
Total	1,933	\$4,916,187	\$41,142	\$4,875,045

Footnotes for Individual Income Tax

1. The data for parishes with less than 10 taxpayers are grouped together in order to protect the confidentiality of each taxpayer's information per R.S. 47:1517(B)(1)(d)(ii). The parishes that are grouped together are: Cameron, East Carroll, Franklin, Madison, Morehouse, Orleans, Ouachita, Red River, St. Bernard, St. John the Baptist, Tensas, West Baton Rouge, West Carroll, West Feliciana, and Winn.

Exemptions	Number of Taxpayers	Tax Before Exemption	FYE 6-23 Revenue Loss	Tax After Exemption
22. START SAVINGS PROGR	AM CONTRIBU	TION		
Acadia	88	\$512,723	\$11,361	\$501,362
Allen	17	\$61,265	\$1,792	\$59,473
Ascension	718	\$5,553,904	\$99,322	\$5,454,582
Assumption	59	\$376,694	\$6,836	\$369,858
Avoyelles	65	\$546,090	\$8,784	\$537,306
Beauregard	42	\$302,309	\$8,026	\$294,283
Bossier	307	\$2,639,649	\$45,391	\$2,594,258
Caddo	614	\$10,877,195	\$170,767	\$10,706,428
Calcasieu	466	\$6,673,504	\$97,961	\$6,575,543
Concordia	12	\$108,817	\$1,712	\$107,105
DeSoto	39	\$439,466	\$7,190	\$432,276
East Baton Rouge	2,484	\$31,870,781	\$539,803	\$31,330,978
East Feliciana	41	\$217,285	\$3,890	\$213,395
Evangeline	21	\$134,926	\$2,204	\$132,722
Grant	18	\$87,853	\$1,548	\$86,305
Iberia	68	\$510,300	\$12,282	\$498,018
Iberville	72	\$598,234	\$11,067	\$587,167
Jackson	10	\$106,918	\$5,649	\$101,269
Jefferson	1,669	\$19,138,907	\$373,203	\$18,765,704
Jefferson Davis	21	\$292,882	\$2,308	\$290,574
Lafayette	1,072	\$11,883,083	\$208,109	\$11,674,974
Lafourche	281	\$2,894,675	\$55,750	\$2,838,925
LaSalle	12	\$83,146	\$1,391	\$81,755
Lincoln	82	\$1,191,574	\$17,475	\$1,174,099
Livingston	367	\$2,107,806	\$43,128	\$2,064,678
Natchitoches	38	\$249,797	\$6,080	\$243,717

Exemptions	Number of Taxpayers	Tax Before Exemption	FYE 6-23 Revenue Loss	Tax After Exemption
22. START SAVINGS PROGE	RAM CONTRIBU	TION Continued		
Orleans	2,037	\$27,677,088	\$545,562	\$27,131,526
Ouachita	278	\$2,802,361	\$47,939	\$2,754,422
Plaquemines	68	\$550,757	\$10,242	\$540,515
Pointe Coupee	43	\$309,747	\$7,434	\$302,313
Rapides	269	\$3,604,050	\$50,278	\$3,553,772
Richland	12	\$77,889	\$1,827	\$76,062
St. Bernard	51	\$265,625	\$5,888	\$259,737
St. Charles	269	\$1,876,687	\$34,595	\$1,842,092
St. James	76	\$458,157	\$8,133	\$450,024
St. John the Baptist	54	\$309,672	\$8,722	\$300,950
St. Landry	108	\$829,361	\$16,719	\$812,642
St. Martin	88	\$769,192	\$14,386	\$754,806
St. Mary	62	\$514,451	\$6,712	\$507,739
St. Tammany	1,718	\$20,183,949	\$351,337	\$19,832,612
Tangipahoa	199	\$1,626,947	\$28,625	\$1,598,322
Terrebonne	225	\$2,311,895	\$37,788	\$2,274,107
Union	11	\$39,441	\$1,315	\$38,126
Vermilion	86	\$816,765	\$11,517	\$805,248
Vernon	29	\$220,735	\$3,929	\$216,806
Washington	32	\$224,595	\$4,351	\$220,244
Webster	25	\$380,088	\$5,261	\$374,827
West Baton Rouge	88	\$582,549	\$13,353	\$569,196
West Feliciana	48	\$375,309	\$8,620	\$366,689
Out of State	196	\$2,742,550	\$44,313	\$2,698,237
All Other ¹	72	\$521,353	\$9,981	\$511,372
Total	14,827	\$169,530,996	\$3,021,856	\$166,509,140

1. The data for parishes with less than 10 taxpayers are grouped together in order to protect the confidentiality of each taxpayer's information per R.S. 47:1517(B)(1)(d)(ii). The parishes that are grouped together are: Bienville, Caldwell, Cameron, Catahoula, Claiborne, East Carroll, Franklin, Madison, Morehouse, Red River, St. Helena, Tensas, West Carroll, and Winn.

	Number of	Tax Before	FYE 6-23	Tax After
Exemptions	Taxpayers	Exemption	Revenue Loss	Exemption
23. I.R.C. SECTION 280C EX	PENSE			
Acadia	21	\$379,833	\$143,598	\$236,235
Ascension	43	\$982,112	\$412,796	\$569,316
Bossier	35	\$439,437	\$218,766	\$220,671
Caddo	70	\$1,424,298	\$383,496	\$1,040,802
Calcasieu	57	\$1,109,316	\$255,460	\$853,856
East Baton Rouge	246	\$7,542,781	\$3,238,561	\$4,304,220
East Carroll	10	(\$20,618)	\$10,573	(\$31,191)
Iberia	38	\$544,127	\$138,220	\$405,907
Jefferson	176	\$4,241,433	\$1,585,621	\$2,655,812
Lafayette	343	\$9,190,737	\$2,716,096	\$6,474,641
Lafourche	39	\$815,288	\$291,232	\$524,056
Lincoln	11	\$193,717	\$90,435	\$103,282
Livingston	52	\$721,050	\$296,609	\$424,441
Orleans	224	\$7,534,418	\$2,725,719	\$4,808,699
Ouachita	76	\$2,597,679	\$848,037	\$1,749,642
Pointe Coupee	13	\$277,338	\$93,829	\$183,509
Rapides	43	\$2,129,895	\$242,590	\$1,887,305
St. Charles	19	\$242,318	\$166,516	\$75,802
St. Landry	38	\$501,127	\$175,877	\$325,250
St. Martin	24	\$539,141	\$407,666	\$131,475
St. Mary	23	\$1,028,863	\$176,140	\$852,723
St. Tammany	175	\$4,833,289	\$1,542,242	\$3,291,047
Tangipahoa	27	\$1,292,218	\$215,629	\$1,076,589
Terrebonne	110	\$3,673,777	\$1,003,953	\$2,669,824
Vermilion	27	\$327,960	\$96,892	\$231,068
Out of State	30	\$951,518	\$303,920	\$647,598
All Other ¹	138	\$2,526,798	\$1,284,041	\$1,242,757
Total	2,108	\$56,019,850	\$19,064,514	\$36,955,336

Exemptio	ns	Number of Taxpayers	Tax Before Exemption	FYE 6-23 Revenue Loss	Tax After Exemption
25. NET	CAPITAL GAINS				
Acad	dia	16	\$337,558	\$218,042	\$119,516
Asce	ension	27	\$1,638,091	\$874,349	\$763,742
Boss	sier	32	\$1,724,664	\$1,297,140	\$427,524
Cad	do	51	\$3,134,974	\$2,258,488	\$876,486
Calc	asieu	63	\$11,313,992	\$4,505,353	\$6,808,639
East	t Baton Rouge	195	\$16,492,578	\$11,849,167	\$4,643,411
Iberi	ia	18	\$2,601,736	\$1,085,981	\$1,515,755
Jeffe	erson	139	\$9,363,971	\$5,428,688	\$3,935,283
Lafa	yette	100	\$14,489,792	\$8,156,479	\$6,333,313
Lafo	urche	23	\$1,632,449	\$641,556	\$990,893
Linc	oln	15	\$941,233	\$580,613	\$360,620
Livin	ngston	13	\$873,713	\$764,811	\$108,902
Nato	chitoches	12	\$264,753	\$100,479	\$164,274
Orle	ans	127	\$23,872,781	\$16,619,693	\$7,253,088
Oua	chita	59	\$2,314,847	\$775,607	\$1,539,240
Rap	ides	43	\$16,609,677	\$6,619,402	\$9,990,275
St. L	andry	23	\$1,180,083	\$502,442	\$677,641
St. N	/lartin	19	\$792,933	\$568,086	\$224,847
St. T	ammany	139	\$14,153,926	\$7,696,176	\$6,457,750
Tang	gipahoa	35	\$3,200,457	\$1,762,861	\$1,437,596
Terre	ebonne	34	\$1,732,220	\$665,245	\$1,066,975
Vern	nilion	14	\$1,072,518	\$632,131	\$440,387
Wes	t Baton Rouge	11	\$392,049	\$264,175	\$127,874
Out	of State	34	\$8,458,612	\$6,569,987	\$1,888,625
All C	Other ²	108	\$10,711,167	\$6,417,035	\$4,294,132
Tota	nl	1,350	\$149,300,774	\$86,853,986	\$62,446,788

Footnotes for Individual Income Tax

- 1. The data for parishes with less than 10 taxpayers are grouped together in order to protect the confidentiality of each taxpayer's information per R.S. 47:1517(B)(1)(d)(ii). The parishes that are grouped together are: Allen, Assumption, Avoyelles, Beauregard, Bienville, Caldwell, Cameron, Catahoula, Concordia, DeSoto, East Feliciana, Evangeline, Grant, Iberville, Jackson, Jefferson Davis, LaSalle, Madison, Morehouse, Natchitoches, Plaquemines, Richland, Sabine, St. Bernard, St. Helena, St. James, St. John the Baptist, Tensas, Union, Vernon, Washington, Webster, West Baton Rouge, West Carroll, West Feliciana, and Winn.
- 2. The data for parishes with less than 10 taxpayers are grouped together in order to protect the confidentiality of each taxpayer's information per R.S. 47:1517(B)(1)(d)(ii). The parishes that are grouped together are: Allen, Assumption, Avoyelles, Beauregard, Bienville, Cameron, Catahoula, DeSoto, East Feliciana, Evangeline, Iberville, Jackson, Jefferson Davis, LaSalle, Morehouse, Plaquemines, Pointe Coupee, Red River, Richland, Sabine, St. Bernard, St. Charles, St. Helena, St. James, St. John the Baptist, St. Mary, Union, Vernon, Washington, Webster, and West Feliciana.

Exer	nptions	Number of Taxpayers	Tax Before Exemption	FYE 6-23 Revenue Loss	Tax After Exemption
26.	START K-12 SAVINGS PE	ROGAM CONTRI	BUTION		
	Calcasieu	10	\$91,511	\$1,494	\$90,017
	East Baton Rouge	65	\$563,241	\$9,098	\$554,143
	Jefferson	70	\$564,306	\$6,635	\$557,671
	Lafayette	23	\$195,480	\$3,125	\$192,355
	Orleans	70	\$898,211	\$10,077	\$888,134
	St. Tammany	47	\$359,870	\$6,717	\$353,153
	Terrebonne	13	\$139,361	\$1,785	\$137,576
	All Other ¹	85	\$503,652	\$11,644	\$492,008
	Total	383	\$3,315,632	\$50,575	\$3,265,057

1. The data for parishes with less than 10 taxpayers are grouped together in order to protect the confidentiality of each taxpayer's information per R.S. 47:1517(B)(1)(d)(ii). The parishes that are grouped together are: Acadia, Ascension, Bossier, Caddo, DeSoto, Iberia, Iberville, Lafourche, Lincoln, Livingston, Ouachita, Plaquemines, Pointe Coupee, Rapides, St. Charles, St. Helena, St. James, St. John the Baptist, St. Landry, St. Martin, Tangipahoa, West Baton Rouge, West Feliciana, and Out of State.

			- >/ -	
Exemptions	Number of Taxpayers	Tax Before Exemption	FYE 6-23 Revenue Loss	Tax After Exemption
27. PERSONAL EXEMPTION		· · · · · · · · · · · · · · · · · · ·		
Acadia	20,086	\$37,742,644	\$2,621,174	\$35,121,470
Allen	6,987	\$13,153,172	\$926,721	\$12,226,451
Ascension	49,732	\$146,883,997	\$6,535,144	\$140,348,853
Assumption	7,410	\$15,923,170	\$974,369	\$14,948,801
Avoyelles	12,601	\$22,793,902	\$1,631,265	\$21,162,637
Beauregard	11,358	\$25,790,444	\$1,505,412	\$24,285,032
Bienville	4,283	\$8,485,642	\$559,660	\$7,925,982
Bossier	43,634	\$105,103,166	\$5,579,357	\$99,523,809
Caddo	82,816	\$226,979,758	\$10,409,461	\$216,570,297
Calcasieu	71,517	\$202,708,520	\$9,233,760	\$193,474,760
Caldwell	2,825	\$4,962,640	\$380,691	\$4,581,949
Cameron	2,124	\$7,830,770	\$279,975	\$7,550,795
Catahoula	2,715	\$5,098,773	\$363,045	\$4,735,728
Claiborne	4,230	\$6,837,593	\$550,391	\$6,287,202
Concordia	5,610	\$7,881,866	\$736,104	\$7,145,762
DeSoto	10,276	\$27,841,728	\$1,350,955	\$26,490,773
East Baton Rouge	160,661	\$466,650,902	\$20,155,090	\$446,495,812
East Carroll	1,752	\$2,806,930	\$231,132	\$2,575,798
East Feliciana	6,922	\$14,216,851	\$904,567	\$13,312,284
Evangeline	10,186	\$18,869,364	\$1,344,894	\$17,524,470
Franklin	6,206	\$9,582,865	\$818,236	\$8,764,629
Grant	6,656	\$12,796,715	\$882,404	\$11,914,311
Iberia	23,347	\$47,119,796	\$3,148,482	\$43,971,314
Iberville	10,729	\$24,910,190	\$1,454,386	\$23,455,804
Jackson	4,686	\$8,601,226	\$646,858	\$7,954,368
Jefferson	154,717	\$422,032,444	\$20,513,470	\$401,518,974
Jefferson Davis	9,248	\$19,495,180	\$1,267,375	\$18,227,805
Lafayette	88,523	\$272,681,853	\$11,850,808	\$260,831,045
Lafourche	31,871	\$86,203,871	\$4,416,844	\$81,787,027
LaSalle	4,105	\$8,862,562	\$580,839	\$8,281,723
Lincoln	13,502	\$34,332,575	\$1,802,881	\$32,529,694
Livingston	49,272	\$120,033,718	\$6,801,634	\$113,232,084
Madison	2,601	\$3,601,223	\$358,512	\$3,242,711

Exemptions	Number of Taxpayers	Tax Before Exemption	FYE 6-23 Revenue Loss	Tax After Exemption
27. PERSONAL EXEMPTION	-STANDARD DE	DUCTION Contir	nued	
Morehouse	7,477	\$11,653,883	\$1,026,707	\$10,627,176
Natchitoches	11,547	\$26,750,690	\$1,552,304	\$25,198,386
Orleans	119,297	\$381,955,200	\$15,232,926	\$366,722,274
Ouachita	50,392	\$116,537,599	\$6,827,866	\$109,709,733
Plaquemines	7,505	\$23,718,623	\$1,034,414	\$22,684,209
Pointe Coupee	6,955	\$16,645,685	\$950,367	\$15,695,318
Rapides	42,348	\$114,263,505	\$5,703,015	\$108,560,490
Red River	2,418	\$7,465,830	\$329,945	\$7,135,885
Richland	6,173	\$11,467,202	\$853,582	\$10,613,620
Sabine	6,850	\$17,138,333	\$953,482	\$16,184,851
St. Bernard	14,158	\$26,613,767	\$1,928,515	\$24,685,252
St. Charles	19,106	\$54,820,253	\$2,665,069	\$52,155,184
St. Helena	4,111	\$6,633,440	\$576,106	\$6,057,334
St. James	7,633	\$18,553,379	\$1,045,136	\$17,508,243
St. John the Baptist	14,714	\$28,367,347	\$2,030,758	\$26,336,589
St. Landry	28,945	\$58,309,626	\$3,956,196	\$54,353,430
St. Martin	18,270	\$37,668,922	\$2,490,630	\$35,178,292
St. Mary	16,493	\$33,463,948	\$2,264,934	\$31,199,014
St. Tammany	96,704	\$341,595,990	\$13,386,585	\$328,209,405
Tangipahoa	43,290	\$95,365,690	\$5,932,217	\$89,433,473
Tensas	1,195	\$2,290,165	\$160,077	\$2,130,088
Terrebonne	36,453	\$92,740,771	\$5,006,469	\$87,734,302
Union	6,829	\$12,040,957	\$954,113	\$11,086,844
Vermilion	20,072	\$43,813,074	\$2,747,082	\$41,065,992
Vernon	11,818	\$22,477,766	\$1,557,799	\$20,919,967
Washington	12,723	\$20,766,026	\$1,740,315	\$19,025,711
Webster	11,911	\$25,327,309	\$1,621,518	\$23,705,791
West Baton Rouge	10,160	\$26,183,445	\$1,385,992	\$24,797,453
West Carroll	3,131	\$5,293,666	\$436,234	\$4,857,432
West Feliciana	3,602	\$12,032,567	\$509,138	\$11,523,429
Winn	3,660	\$6,903,215	\$505,617	\$6,397,598
Out of State	188,033	\$368,145,914	\$12,151,050	\$355,994,864
Total	1,757,161	\$4,505,819,837	\$220,332,054	\$4,285,487,783

28. MILITARY FAMILY ASSISTANCE FUND

This exemption is included in number 3.

			EVE 0.00	
Exemptions	Number of Taxpayers	Tax Before Exemption	FYE 6-23 Revenue Loss	Tax After Exemption
29. ELEMENTARY & SECON		<u> </u>		
Acadia	891	\$4,106,480	\$257,529	\$3,848,951
Allen	80	\$228,058	\$8,282	\$219,776
Ascension	2,103	\$14,445,943	\$524,998	\$13,920,945
Assumption	240	\$1,317,161	\$57,975	\$1,259,186
Avoyelles	571	\$2,100,795	\$84,521	\$2,016,274
Beauregard	213	\$710,079	\$30,204	\$679,875
Bienville	59	\$196,370	\$12,948	\$183,422
Bossier	673	\$3,505,025	\$129,784	\$3,375,241
Caddo	1,776	\$14,104,243	\$418,322	\$13,685,921
Calcasieu	2,359	\$22,949,524	\$569,103	\$22,380,421
Caldwell	41	\$100,104	\$5,384	\$94,720
Cameron	32	\$100,674	\$2,472	\$98,202
Catahoula	41	\$113,592	\$5,270	\$108,322
Claiborne	129	\$488,436	\$26,849	\$461,587
Concordia	70	\$252,460	\$13,293	\$239,167
DeSoto	200	\$1,031,341	\$42,066	\$989,275
East Baton Rouge	7,520	\$69,614,762	\$2,288,324	\$67,326,438
East Carroll	51	\$180,509	\$11,387	\$169,122
East Feliciana	307	\$1,448,992	\$81,028	\$1,367,964
Evangeline	382	\$1,810,603	\$111,896	\$1,698,707
Franklin	205	\$638,201	\$39,295	\$598,906
Grant	132	\$439,188	\$16,964	\$422,224
Iberia	783	\$3,704,412	\$185,102	\$3,519,310
Iberville	457	\$2,623,505	\$133,076	\$2,490,429
Jackson	76	\$234,043	\$11,691	\$222,352
Jefferson	9,428	\$56,762,101	\$2,761,919	\$54,000,182
Jefferson Davis	263	\$1,213,126	\$51,878	\$1,161,248
Lafayette	4,724	\$40,398,864	\$1,486,390	\$38,912,474
Lafourche	1,460	\$9,919,500	\$414,946	\$9,504,554
LaSalle	29	\$84,186	\$3,572	\$80,614
Lincoln	495	\$4,301,835	\$114,006	\$4,187,829
Livingston	1,360	\$5,297,515	\$230,080	\$5,067,435
Madison	64	\$166,415	\$16,013	\$150,402

		Nember	To Do form	EVE 0.00	T A (1
Exer	nptions	Number of Taxpayers	Tax Before Exemption	FYE 6-23 Revenue Loss	Tax After Exemption
29.	ELEMENTARY & SECON	. ,	_		•
	Morehouse	226	\$915,574	\$57,220	\$858,354
	Natchitoches	478	\$2,113,093	\$84,771	\$2,028,322
	Orleans	4,894	\$47,886,147	\$1,498,973	\$46,387,174
	Ouachita	1,139	\$6,562,069	\$262,688	\$6,299,381
	Plaquemines	325	\$2,008,226	\$85,730	\$1,922,496
	Pointe Coupee	404	\$2,123,267	\$108,326	\$2,014,941
	Rapides	1,207	\$6,734,943	\$247,907	\$6,487,036
	Red River	69	\$337,385	\$16,637	\$320,748
	Richland	228	\$1,467,260	\$62,075	\$1,405,185
	Sabine	49	\$186,990	\$5,553	\$181,437
	St. Bernard	603	\$2,051,951	\$134,587	\$1,917,364
	St. Charles	680	\$4,279,114	\$162,570	\$4,116,544
	St. Helena	147	\$623,664	\$37,677	\$585,987
	St. James	308	\$1,741,303	\$83,657	\$1,657,646
	St. John the Baptist	710	\$2,502,210	\$173,209	\$2,329,001
	St. Landry	1,449	\$6,798,997	\$372,994	\$6,426,003
	St. Martin	908	\$4,146,475	\$232,924	\$3,913,551
	St. Mary	509	\$2,047,947	\$102,455	\$1,945,492
	St. Tammany	4,903	\$42,044,310	\$1,447,104	\$40,597,206
	Tangipahoa	1,942	\$10,315,291	\$516,283	\$9,799,008
	Tensas	53	\$231,052	\$15,134	\$215,918
	Terrebonne	1,931	\$12,425,028	\$540,582	\$11,884,446
	Union	148	\$487,911	\$26,293	\$461,618
	Vermilion	637	\$3,078,580	\$149,287	\$2,929,293
	Vernon	161	\$540,406	\$26,268	\$514,138
	Washington	479	\$1,660,661	\$88,447	\$1,572,214
	Webster	280	\$1,468,197	\$62,174	\$1,406,023
	West Baton Rouge	485	\$2,686,660	\$129,777	\$2,556,883
	West Carroll	20	\$29,038	\$2,538	\$26,500
	West Feliciana	106	\$685,459	\$20,727	\$664,732
	Winn	38	\$97,815	\$4,075	\$93,740
	Out of State	625	\$4,445,990	\$163,289	\$4,282,701
	Total	63,355	\$439,311,055	\$17,068,498	\$422,242,557

Exemptions	Number of Taxpayers	Tax Before Exemption	FYE 6-23 Revenue Loss	Tax After Exemption
30. EDUCATIONAL EXPENSI	ES FOR HOME-	SCHOOLED CHILD	REN	
Acadia	137	\$389,076	\$5,515	\$383,561
Allen	58	\$129,207	\$1,533	\$127,674
Ascension	220	\$834,244	\$11,727	\$822,517
Assumption	35	\$113,521	\$1,552	\$111,969
Avoyelles	51	\$97,789	\$2,310	\$95,479
Beauregard	115	\$304,310	\$4,412	\$299,898
Bienville	19	\$43,723	\$402	\$43,321
Bossier	173	\$462,161	\$6,018	\$456,143
Caddo	271	\$627,791	\$11,627	\$616,164
Calcasieu	427	\$1,539,605	\$17,574	\$1,522,031
Caldwell	21	\$36,569	\$766	\$35,803
Cameron	13	\$27,884	\$290	\$27,594
Claiborne	13	\$28,579	\$592	\$27,987
Concordia	18	\$19,867	\$835	\$19,032
DeSoto	40	\$126,164	\$1,675	\$124,489
East Baton Rouge	545	\$2,432,068	\$32,158	\$2,399,910
East Feliciana	62	\$164,188	\$3,033	\$161,155
Evangeline	56	\$142,607	\$2,315	\$140,292
Franklin	54	\$119,258	\$2,213	\$117,045
Grant	45	\$105,501	\$1,578	\$103,923
Iberia	91	\$175,909	\$2,967	\$172,942
Iberville	48	\$121,307	\$1,800	\$119,507
Jackson	25	\$57,708	\$874	\$56,834
Jefferson	424	\$1,120,825	\$22,417	\$1,098,408
Jefferson Davis	64	\$202,662	\$2,159	\$200,503
Lafayette	499	\$1,752,749	\$33,232	\$1,719,517
Lafourche	168	\$485,916	\$7,190	\$478,726
LaSalle	14	\$13,778	\$239	\$13,539
Lincoln	65	\$206,648	\$1,964	\$204,684
Livingston	430	\$1,206,479	\$18,055	\$1,188,424
Morehouse	25	\$29,136	\$679	\$28,457

Exemptions	Number of Taxpayers	Tax Before Exemption	FYE 6-23 Revenue Loss	Tax After Exemption
30. EDUCATIONAL EXPENSI	ES FOR HOME-	SCHOOLED CHILDI	REN Continued	
Natchitoches	49	\$140,668	\$1,613	\$139,055
Orleans	200	\$455,015	\$13,299	\$441,716
Ouachita	195	\$532,065	\$7,085	\$524,980
Plaquemines	34	\$98,268	\$1,528	\$96,740
Pointe Coupee	20	\$43,207	\$622	\$42,585
Rapides	199	\$474,616	\$6,933	\$467,683
Richland	20	\$57,168	\$436	\$56,732
Sabine	37	\$75,080	\$1,159	\$73,921
St. Bernard	63	\$150,311	\$1,943	\$148,368
St. Charles	86	\$307,740	\$3,512	\$304,228
St. Helena	45	\$128,001	\$1,435	\$126,566
St. James	17	\$31,940	\$863	\$31,077
St. John the Baptist	50	\$121,945	\$3,041	\$118,904
St. Landry	228	\$625,616	\$12,367	\$613,249
St. Martin	120	\$426,254	\$4,958	\$421,296
St. Mary	88	\$188,590	\$3,172	\$185,418
St. Tammany	845	\$3,242,451	\$58,325	\$3,184,126
Tangipahoa	338	\$930,538	\$15,483	\$915,055
Terrebonne	278	\$808,282	\$12,813	\$795,469
Union	32	\$75,408	\$1,591	\$73,817
Vermilion	137	\$409,111	\$5,970	\$403,141
Vernon	94	\$227,004	\$2,993	\$224,011
Washington	97	\$182,304	\$4,015	\$178,289
Webster	56	\$154,458	\$1,990	\$152,468
West Baton Rouge	35	\$142,223	\$1,621	\$140,602
West Carroll	26	\$66,515	\$943	\$65,572
West Feliciana	19	\$65,057	\$750	\$64,307
Winn	14	\$24,978	\$511	\$24,467
Out of State	165	\$442,751	\$7,195	\$435,556
All Other ¹	38	\$89,419	\$2,075	\$87,344
Total	7,851	\$23,834,212	\$379,942	\$23,454,270

Footnotes for Individual Income Tax

1. The data for parishes with less than 10 taxpayers are grouped together in order to protect the confidentiality of each taxpayer's information per R.S. 47:1517(B)(1)(d)(ii). The parishes that are grouped together are: Catahoula, East Carroll, Madison, Red River, and Tensas.

	1,321 865 5,382 612 1,282 956 272 4,092 5,720 6,013 227 187	Tax Before Exemption NSES FOR A QUALI \$2,599,336 \$1,783,616 \$18,611,230 \$1,381,194 \$2,317,025 \$2,654,948 \$402,029 \$10,839,666 \$11,206,075 \$18,467,104 \$375,759 \$714,340	\$24,206 \$15,588 \$115,056 \$11,550 \$20,724 \$19,642 \$7,002 \$88,221 \$131,071 \$135,987 \$4,505	Tax After Exemption TION \$2,575,130 \$1,768,028 \$18,496,174 \$1,369,644 \$2,296,301 \$2,635,306 \$395,027 \$10,751,445 \$11,075,004 \$18,331,117 \$371,254
31. FEES AND OTHER EDUCATION Acadia Allen Ascension Assumption Avoyelles Beauregard Bienville Bossier Caddo	1,321 865 5,382 612 1,282 956 272 4,092 5,720 6,013 227 187	\$2,599,336 \$1,783,616 \$18,611,230 \$1,381,194 \$2,317,025 \$2,654,948 \$402,029 \$10,839,666 \$11,206,075 \$18,467,104 \$375,759	\$24,206 \$15,588 \$115,056 \$11,550 \$20,724 \$19,642 \$7,002 \$88,221 \$131,071 \$135,987 \$4,505	\$2,575,130 \$1,768,028 \$18,496,174 \$1,369,644 \$2,296,301 \$2,635,306 \$395,027 \$10,751,445 \$11,075,004 \$18,331,117
Allen Ascension Assumption Avoyelles Beauregard Bienville Bossier Caddo	865 5,382 612 1,282 956 272 4,092 5,720 6,013 227 187	\$1,783,616 \$18,611,230 \$1,381,194 \$2,317,025 \$2,654,948 \$402,029 \$10,839,666 \$11,206,075 \$18,467,104 \$375,759	\$15,588 \$115,056 \$11,550 \$20,724 \$19,642 \$7,002 \$88,221 \$131,071 \$135,987 \$4,505	\$1,768,028 \$18,496,174 \$1,369,644 \$2,296,301 \$2,635,306 \$395,027 \$10,751,445 \$11,075,004 \$18,331,117
Ascension Assumption Avoyelles Beauregard Bienville Bossier Caddo	5,382 612 1,282 956 272 4,092 5,720 6,013 227 187	\$18,611,230 \$1,381,194 \$2,317,025 \$2,654,948 \$402,029 \$10,839,666 \$11,206,075 \$18,467,104 \$375,759	\$115,056 \$11,550 \$20,724 \$19,642 \$7,002 \$88,221 \$131,071 \$135,987 \$4,505	\$18,496,174 \$1,369,644 \$2,296,301 \$2,635,306 \$395,027 \$10,751,445 \$11,075,004 \$18,331,117
Assumption Avoyelles Beauregard Bienville Bossier Caddo	612 1,282 956 272 4,092 5,720 6,013 227 187	\$1,381,194 \$2,317,025 \$2,654,948 \$402,029 \$10,839,666 \$11,206,075 \$18,467,104 \$375,759	\$11,550 \$20,724 \$19,642 \$7,002 \$88,221 \$131,071 \$135,987 \$4,505	\$1,369,644 \$2,296,301 \$2,635,306 \$395,027 \$10,751,445 \$11,075,004 \$18,331,117
Avoyelles Beauregard Bienville Bossier Caddo	1,282 956 272 4,092 5,720 6,013 227 187	\$2,317,025 \$2,654,948 \$402,029 \$10,839,666 \$11,206,075 \$18,467,104 \$375,759	\$20,724 \$19,642 \$7,002 \$88,221 \$131,071 \$135,987 \$4,505	\$2,296,301 \$2,635,306 \$395,027 \$10,751,445 \$11,075,004 \$18,331,117
Beauregard Bienville Bossier Caddo	956 272 4,092 5,720 6,013 227 187	\$2,654,948 \$402,029 \$10,839,666 \$11,206,075 \$18,467,104 \$375,759	\$19,642 \$7,002 \$88,221 \$131,071 \$135,987 \$4,505	\$2,635,306 \$395,027 \$10,751,445 \$11,075,004 \$18,331,117
Bienville Bossier Caddo	272 4,092 5,720 6,013 227 187	\$402,029 \$10,839,666 \$11,206,075 \$18,467,104 \$375,759	\$7,002 \$88,221 \$131,071 \$135,987 \$4,505	\$395,027 \$10,751,445 \$11,075,004 \$18,331,117
Bossier Caddo	4,092 5,720 6,013 227 187	\$10,839,666 \$11,206,075 \$18,467,104 \$375,759	\$88,221 \$131,071 \$135,987 \$4,505	\$10,751,445 \$11,075,004 \$18,331,117
Caddo	5,720 6,013 227 187	\$11,206,075 \$18,467,104 \$375,759	\$131,071 \$135,987 \$4,505	\$11,075,004 \$18,331,117
	6,013 227 187	\$18,467,104 \$375,759	\$135,987 \$4,505	\$18,331,117
Calcasieu	227 187	\$375,759	\$4,505	
	187	. ,		\$371,254
Caldwell		\$714,340	Φ0.000	
Cameron	107		\$3,390	\$710,950
Catahoula	137	\$159,696	\$2,656	\$157,040
Claiborne	309	\$410,624	\$5,801	\$404,823
Concordia	625	\$546,020	\$13,878	\$532,142
DeSoto	679	\$1,709,148	\$15,595	\$1,693,553
East Baton Rouge	11,012	\$21,048,887	\$245,363	\$20,803,524
East Carroll	104	\$67,454	\$2,538	\$64,916
East Feliciana	522	\$971,974	\$12,669	\$959,305
Evangeline	910	\$1,647,680	\$15,309	\$1,632,371
Franklin	387	\$501,189	\$8,364	\$492,825
Grant	714	\$1,512,239	\$12,331	\$1,499,908
Iberia	1,986	\$3,415,499	\$39,299	\$3,376,200
Iberville	902	\$1,445,160	\$20,132	\$1,425,028
Jackson	284	\$634,078	\$7,128	\$626,950
Jefferson	10,195	\$17,722,423	\$217,862	\$17,504,561
Jefferson Davis	876	\$1,895,164	\$18,247	\$1,876,917
Lafayette	6,447	\$15,569,558	\$125,351	\$15,444,207
Lafourche	2,837	\$6,888,707	\$57,998	\$6,830,709
LaSalle	162	\$322,445	\$2,875	\$319,570
Lincoln	912	\$1,994,926	\$20,051	\$1,974,875
Livingston	6,016	\$17,042,357	\$122,785	\$16,919,572
Madison	142	\$150,226	\$4,363	\$145,863

	Number of	Tax Before	FYE 6-23	Tax After		
Exemptions	Taxpayers	Exemption	Revenue Loss	Exemption		
	FEES AND OTHER EDUCATIONAL EXPENSES FOR A QUALITY PUBLIC EDUCATION Continued					
Morehouse	473	\$417,042	\$9,713	\$407,329		
Natchitoches	813	\$1,625,979	\$18,122	\$1,607,857		
Orleans	7,714	\$14,107,983	\$180,236	\$13,927,747		
Ouachita	2,980	\$6,175,237	\$53,042	\$6,122,195		
Plaquemines	854	\$2,421,734	\$17,985	\$2,403,749		
Pointe Coupee	464	\$831,856	\$9,631	\$822,225		
Rapides	4,777	\$9,872,357	\$93,747	\$9,778,610		
Red River	171	\$253,819	\$3,880	\$249,939		
Richland	282	\$386,754	\$5,377	\$381,377		
Sabine	384	\$985,290	\$6,764	\$978,526		
St. Bernard	1,656	\$2,860,423	\$37,250	\$2,823,173		
St. Charles	2,291	\$7,315,592	\$50,776	\$7,264,816		
St. Helena	454	\$526,487	\$12,113	\$514,374		
St. James	807	\$2,373,885	\$19,048	\$2,354,837		
St. John the Baptist	1,230	\$2,055,981	\$30,306	\$2,025,675		
St. Landry	2,439	\$4,114,262	\$48,149	\$4,066,113		
St. Martin	1,452	\$2,578,382	\$28,788	\$2,549,594		
St. Mary	1,857	\$3,109,190	\$40,192	\$3,068,998		
St. Tammany	8,471	\$26,858,751	\$181,531	\$26,677,220		
Tangipahoa	4,084	\$7,526,540	\$94,606	\$7,431,934		
Tensas	82	\$48,313	\$1,662	\$46,651		
Terrebonne	3,628	\$7,304,904	\$77,150	\$7,227,754		
Union	353	\$546,587	\$6,710	\$539,877		
Vermilion	1,824	\$4,459,822	\$34,476	\$4,425,346		
Vernon	742	\$1,554,594	\$13,925	\$1,540,669		
Washington	1,024	\$1,489,930	\$18,524	\$1,471,406		
Webster	835	\$1,507,513	\$16,598	\$1,490,915		
West Baton Rouge	995	\$2,265,303	\$24,205	\$2,241,098		
West Carroll	105	\$164,032	\$2,249	\$161,783		
West Feliciana	410	\$1,343,918	\$9,710	\$1,334,208		
Winn	333	\$586,865	\$7,025	\$579,840		
Out of State	1,368	\$2,702,490	\$29,296	\$2,673,194		
Total	128,439	\$287,379,591	\$2,730,323	\$284,649,268		

Five-Year Revenue Loss

Individual Income Tax

Exe	mptions	Number of Taxpayers	Tax Before Exemption	FYE 6-23 Revenue Loss	Tax After Exemption
34.	ADOPTION FROM FOSTI	ER CARE			
	Jefferson	12	\$30,003	\$1,950	\$28,053
	Lafayette	10	\$27,382	\$2,642	\$24,740
	Livingston	12	\$35,545	\$2,587	\$32,958
	Rapides	11	\$24,580	\$2,335	\$22,245
	St. Tammany	11	\$26,611	\$3,166	\$23,445
	All Other ¹	126	\$305,599	\$26,255	\$279,344
	Total	182	\$449,720	\$38,935	\$410,785

Exe	mptions	Number of Taxpayers	Tax Before Exemption	FYE 6-23 Revenue Loss	Tax After Exemption	
35.	35. PRIVATE ADOPTION OF CERTAIN INFANTS					
	This exemption is included in number 34.					

Footnotes for Individual Income Tax

1. The data for parishes with less than 10 taxpayers are grouped together in order to protect the confidentiality of each taxpayer's information per R.S. 47:1517(B)(1)(d)(ii). The parishes that are grouped together are: Acadia, Allen, Ascension, Avoyelles, Beauregard, Bienville, Bossier, Caddo, Calcasieu, Catahoula, Claiborne, DeSoto, East Baton Rouge, Franklin, Grant, Iberia, Iberia, Iberville, Jefferson Davis, Lafourche, Lincoln, Morehouse, Orleans, Ouachita, Plaquemines, Red River, Sabine, St. Charles, St. James, St. Landry, St. Martin, St. Mary, Tangipahoa, Terrebonne, Vermilion, Vernon, Washington, Webster, West Carroll, and Out of State.

	Number of	Tax Before	FYE 6-23	Tax After
Exemptions	Taxpayers	Exemption	Revenue Loss	Exemption
36. NET INCOME TAXES PAI	D TO OTHER ST		1	
Acadia	315	\$1,552,830	\$465,969	\$1,115,877
Allen	175	\$571,253	\$237,734	\$368,313
Ascension	750	\$5,314,267	\$1,397,890	\$4,030,160
Assumption	111	\$506,315	\$136,025	\$373,111
Avoyelles	302	\$2,050,665	\$365,409	\$1,713,064
Beauregard	287	\$1,314,416	\$424,817	\$910,955
Bienville	85	\$230,289	\$87,781	\$148,741
Bossier	835	\$9,769,774	\$3,193,573	\$6,822,710
Caddo	1,582	\$49,279,522	\$7,569,893	\$41,990,942
Calcasieu	1,063	\$14,760,708	\$2,606,024	\$12,418,446
Caldwell	179	\$503,909	\$211,569	\$306,840
Cameron	35	\$2,427,488	\$211,564	\$2,222,301
Catahoula	169	\$1,061,762	\$217,310	\$854,126
Claiborne	328	\$1,038,121	\$605,264	\$520,228
Concordia	1,085	\$2,831,145	\$1,595,335	\$1,343,984
DeSoto	143	\$817,432	\$226,398	\$646,769
East Baton Rouge	2,742	\$64,038,329	\$19,447,014	\$47,295,098
East Carroll	88	\$737,572	\$146,976	\$618,605
East Feliciana	124	\$617,774	\$202,489	\$416,640
Evangeline	273	\$692,673	\$337,731	\$401,421
Franklin	295	\$1,059,875	\$443,347	\$649,477
Grant	263	\$838,239	\$368,395	\$501,546
Iberia	362	\$3,350,665	\$765,927	\$2,667,945
Iberville	115	\$1,753,969	\$391,012	\$1,384,299
Jackson	145	\$546,211	\$238,460	\$325,142
Jefferson	2,678	\$51,451,516	\$9,983,756	\$42,017,870
Jefferson Davis	168	\$613,207	\$278,242	\$369,158
Lafayette	1,691	\$35,290,322	\$6,175,023	\$29,862,101
Lafourche	453	\$7,059,497	\$943,896	\$6,146,214
LaSalle	228	\$826,991	\$362,536	\$493,342
Lincoln	418	\$4,028,928	\$846,872	\$3,240,635
Livingston	911	\$6,114,889	\$1,786,641	\$4,474,696
Madison	306	\$810,748	\$438,405	\$399,882

	Nember	Tau Dafarra	EVE C 00	Tax After
Exemptions	Number of Taxpayers	Tax Before Exemption	FYE 6-23 Revenue Loss	iax Aπer Exemption
36. NET INCOME TAXES PAI		_		
Morehouse	533	\$1,756,609	\$1,022,737	\$783,515
Natchitoches	231	\$3,051,581	\$570,412	\$2,500,613
Orleans	3,687	\$66,349,200	\$17,516,847	\$49,468,583
Ouachita	1,587	\$13,424,724	\$3,950,721	\$9,699,514
Plaquemines	113	\$961,865	\$289,892	\$695,153
Pointe Coupee	113	\$1,476,506	\$235,004	\$1,275,734
Rapides	837	\$19,482,502	\$3,282,490	\$16,419,843
Red River	43	\$501,923	\$86,375	\$422,391
Richland	314	\$1,156,677	\$436,520	\$781,503
Sabine	195	\$1,355,242	\$352,904	\$1,036,867
St. Bernard	221	\$760,277	\$317,442	\$469,026
St. Charles	257	\$2,045,938	\$674,574	\$1,417,550
St. Helena	169	\$816,848	\$375,029	\$457,857
St. James	68	\$476,090	\$102,703	\$377,445
St. John the Baptist	182	\$778,644	\$200,980	\$586,685
St. Landry	498	\$3,613,112	\$823,240	\$2,825,900
St. Martin	245	\$2,197,512	\$450,032	\$1,779,729
St. Mary	223	\$1,938,313	\$600,211	\$1,380,698
St. Tammany	4,337	\$53,969,223	\$15,822,039	\$39,095,127
Tangipahoa	1,246	\$9,273,728	\$2,546,129	\$6,870,344
Tensas	78	\$338,117	\$113,032	\$231,629
Terrebonne	550	\$7,613,337	\$1,374,645	\$6,358,096
Union	685	\$2,440,599	\$1,386,098	\$1,146,321
Vermilion	363	\$1,485,872	\$547,686	\$1,017,054
Vernon	368	\$1,215,117	\$479,187	\$763,942
Washington	528	\$1,467,049	\$608,276	\$932,324
Webster	507	\$3,017,864	\$1,530,224	\$2,210,890
West Baton Rouge	128	\$958,631	\$312,184	\$662,185
West Carroll	424	\$1,193,487	\$679,678	\$576,735
West Feliciana	114	\$1,064,938	\$527,287	\$605,711
Winn	127	\$428,033	\$139,338	\$305,873
Out of State	2,625	\$31,790,399	\$9,753,740	\$22,675,482
Total	40,300	\$512,261,258	\$129,816,933	\$392,880,957

Exe	mptions	Number of Taxpayers	Tax Before Exemption	FYE 6-23 Revenue Loss	Tax After Exemption
39.	CERTAIN DISABILITIES				
	East Baton Rouge	25	\$45,891	\$1,828	\$44,540
	Jefferson	24	\$64,681	\$2,655	\$62,026
	Orleans	17	\$24,665	\$843	\$23,822
	St. Tammany	11	\$19,638	\$860	\$18,778
	Out of State	16	\$17,898	\$1,396	\$16,614
	All Other ¹	113	\$209,615	\$9,113	\$201,022
	Total	206	\$382,388	\$16,695	\$366,802

1. The data for parishes with less than 10 taxpayers are grouped together in order to protect the confidentiality of each taxpayer's information per R.S. 47:1517(B)(1)(d)(ii). The parishes that are grouped together are: Acadia, Allen, Ascension, Assumption, Beauregard, Bossier, Caddo, Calcasieu, East Feliciana, Evangeline, Iberia, Iberville, Jefferson Davis, Lafayette, Lafourche, LaSalle, Lincoln, Livingston, Morehouse, Natchitoches, Ouachita, Plaquemines, Rapides, St. Bernard, St. Charles, St. Helena, St. James, St. John the Baptist, St. Landry, St. Mary, Tangipahoa, Terrebonne, Vermillion, Vernon, Washington, Webster, and West Baton Rouge.

Exemptions	Number of Taxpayers	Tax Before Exemption	FYE 6-23 Revenue Loss	Tax After Exemption
42. CERTAIN CHILD CARE	EXPENSES			-
Acadia	909	\$1,791,645	\$92,095	\$1,777,726
Allen	196	\$354,420	\$30,960	\$338,188
Ascension	4,021	\$15,834,262	\$396,634	\$15,580,865
Assumption	409	\$1,046,094	\$75,664	\$1,002,527
Avoyelles	682	\$1,205,727	\$121,049	\$1,135,381
Beauregard	332	\$1,011,072	\$30,162	\$992,326
Bienville	215	\$320,451	\$37,628	\$295,722
Bossier	2,987	\$8,680,615	\$348,316	\$8,465,837
Caddo	5,225	\$11,467,827	\$999,543	\$10,915,075
Calcasieu	3,869	\$12,513,652	\$476,148	\$12,223,243
Caldwell	88	\$146,066	\$15,313	\$138,725
Cameron	47	\$162,104	\$5,862	\$159,008
Catahoula	65	\$85,896	\$18,294	\$77,706
Claiborne	213	\$286,792	\$38,338	\$258,332
Concordia	231	\$326,385	\$59,775	\$291,359
DeSoto	773	\$1,791,407	\$129,527	\$1,702,242
East Baton Rouge	10,694	\$33,543,233	\$1,512,652	\$32,693,726
East Carroll	88	\$100,114	\$25,747	\$86,538
East Feliciana	381	\$763,979	\$74,328	\$723,148
Evangeline	381	\$875,030	\$62,882	\$840,281
Franklin	227	\$290,457	\$53,555	\$261,143
Grant	281	\$565,097	\$33,817	\$543,250
Iberia	1,458	\$2,662,803	\$273,261	\$2,549,816
Iberville	723	\$1,672,503	\$115,228	\$1,602,358
Jackson	185	\$328,028	\$37,368	\$305,844
Jefferson	9,237	\$29,636,220	\$1,141,844	\$28,977,984
Jefferson Davis	294	\$762,909	\$35,715	\$751,188
Lafayette	6,464	\$21,714,361	\$710,339	\$21,317,175
Lafourche	1,817	\$6,203,880	\$215,391	\$6,078,417
LaSalle	68	\$147,820	\$8,814	\$144,085
Lincoln	814	\$1,968,325	\$123,309	\$1,898,060
Livingston	3,489	\$9,906,638	\$397,185	\$9,643,703
Madison	141	\$134,904	\$30,852	\$115,989
	_			

Exemptio	ne	Number of Taxpayers	Tax Before Exemption	FYE 6-23 Revenue Loss	Tax After Exemption
· ·	TAIN CHILD CARE E			Hevenue 2033	Exemption
	ehouse	335	\$476,584	\$72,380	\$436,301
	chitoches	686	\$1,197,386	\$120,656	\$1,125,758
Orle		7,296	\$30,303,816	\$1,138,053	\$29,686,523
	chita	2,921	\$6,628,403	\$463,727	\$6,360,241
	quemines	483	\$1,814,531	\$47,834	\$1,786,345
	ite Coupee	363	\$1,023,238	\$48,757	\$998,647
Rap	·	2,360	\$5,592,598	\$347,388	\$5,381,060
	River	151	\$217,865	\$32,363	\$196,944
	land	211	\$397,325	\$40,424	\$372,555
Sabi		186	\$269,075	\$35,064	\$247,424
	Bernard	929	\$2,046,051	\$149,301	\$1,959,370
	Charles	1,369	\$4,939,768	\$136,529	\$4,853,591
	Helena	288	\$412,026	\$59,335	\$375,124
	lames	473	\$1,313,476	\$71,878	\$1,264,193
	John the Baptist	919	\$1,692,074	\$185,617	\$1,578,491
	•	1,404			
	∟andry Martin	1,404	\$2,911,475 \$2,571,364	\$234,221 \$129,307	\$2,786,503 \$2,497,947
St. N		827	\$1,334,707	\$176,495	\$1,245,724
	ammany	5,953	\$23,166,116	\$573,870	\$22,805,195
	gipahoa	2,699	\$5,969,106	\$444,935	\$5,708,175
Tens		37	\$98,389	\$5,843	\$94,063
	ebonne	2,184	\$6,155,421	\$303,996	\$5,993,235
Unic		289	\$452,758	\$52,608	\$422,536
	milion	1,011	\$2,874,013	\$116,877	\$2,809,651
Verr		393	\$730,052	\$49,641	\$699,353
	shington	572	\$756,185	\$119,851	\$702,403
Web		637	\$1,377,615	\$89,941	\$1,319,329
	st Baton Rouge	853	\$2,776,372	\$98,004	\$2,719,145
	st Carroll	69	\$69,157	\$17,354	\$61,182
	st Feliciana	217	\$721,676	\$23,741	\$706,393
Wini		149	\$265,050	\$26,122	\$249,193
	of State	5,269	\$9,629,402	\$383,580	\$9,406,344
Tota	al	99,575	\$288,483,790	\$13,523,287	\$280,735,905

Five-Year Revenue Loss

Individual Income Tax

Exe	mptions	Number of Taxpayers	Tax Before Exemption	FYE 6-23 Revenue Loss	Tax After Exemption			
52.	STILLBORN CHILD							
	This exemption was claimed by less than 10 taxpayers. Therefore, it is included in the Combined listing at the end of the tax with other exemptions per R.S. 47:1517(B)(1)(d)(ii) to protect the confidentiality of each taxpayer's information.							
63.	PURCHASE OF QUALIFIE	ED RECYCLING	EQUIPMENT					

This exemption was claimed by less than 10 taxpayers. Therefore, it is included in the Combined listing at the end of the tax with other exemptions per R.S. 47:1517(B)(1)(d)(ii) to protect the confidentiality of each taxpayer's information.

66.	REHABILITATION OF HISTORIC STRUCTURES					
	Caddo	27	\$16,998,262	\$2,462,190	\$14,569,371	
	East Baton Rouge	166	\$17,865,990	\$9,190,738	\$10,004,565	
	Jefferson	151	\$16,169,181	\$9,111,324	\$7,060,682	
	Lafayette	37	\$2,957,797	\$1,680,033	\$1,313,512	
	Orleans	239	\$16,282,980	\$10,731,536	\$5,642,298	
	Ouachita	18	\$1,268,909	\$646,449	\$709,458	
	St. Tammany	108	\$18,764,426	\$10,456,905	\$8,497,712	
	Tangipahoa	22	\$2,677,452	\$2,295,497	\$456,955	
	Terrebonne	14	\$1,722,014	\$786,846	\$935,168	
	Out of State	28	\$2,736,959	\$1,885,151	\$854,274	
	All Other ¹	78	\$7,961,677	\$4,631,465	\$3,540,160	
	Total	888	\$105,405,647	\$53,878,134	\$53,584,155	

Exemptions	Number of Taxpayers	Tax Before Exemption	FYE 6-23 Revenue Loss	Tax After Exemption
73. DONATIONS TO SCHOOL	LTUITION ORGA	ANIZATION (Credit)		
Caddo	10	\$238,523	\$170,357	\$70,288
East Baton Rouge	50	\$4,560,387	\$2,057,234	\$2,509,482
Jefferson	54	\$3,419,388	\$2,064,828	\$1,394,331
Lafayette	26	\$8,466,882	\$7,948,705	\$2,730,507
Orleans	43	\$1,540,538	\$873,992	\$724,590
St. Tammany	16	\$286,674	\$248,528	\$117,276
All Other ²	68	\$4,754,401	\$2,025,878	\$2,765,077
Total	267	\$23,266,793	\$15,389,522	\$10,311,551
74. REHABILITATION OF AN	OWNER OCCUI	PIED RESIDENTIAL	OR MIXED-USE PE	ROPERTY
Orleans	17	\$252,100	\$50,600	\$209,639
All Other ³	15	\$88,446	\$40,467	\$54,712
Total	32	\$340,546	\$91,067	\$264,351

Footnotes for Individual Income Tax

- 1. The data for parishes with less than 10 taxpayers are grouped together in order to protect the confidentiality of each taxpayer's information per R.S. 47:1517(B)(1)(d)(ii). The parishes that are grouped together are: Acadia, Ascension, Bossier, Calcasieu, Evangeline, Iberia, Iberville, Lafourche, Lincoln, Livingston, Morehouse, Plaquemines, Pointe Coupee, Rapides, St. Bernard, St. Charles, St. John the Baptist, St. Landry, St. Martin, St. Mary, Union, Vermilion, Washington, and West Feliciana.
- 2. The data for parishes with less than 10 taxpayers are grouped together in order to protect the confidentiality of each taxpayer's information per R.S. 47:1517(B)(1)(d)(ii). The parishes that are grouped together are: Ascension, Avoyelles, Bossier, Caldwell, Franklin, Iberia, Lafourche, Ouachita, Plaquemines, Rapides, Richland, St. Charles, St. John the Baptist, St. Landry, St. Mary, Tangipahoa, Union, Vermilion, Vernon, West Feliciana, Winn, and Out of State.
- 3. The data for parishes with less than 10 taxpayers are grouped together in order to protect the confidentiality of each taxpayer's information per R.S. 47:1517(B)(1)(d)(ii). The parishes that are grouped together are: Caddo, East Baton Rouge, Iberville, Jefferson, Lincoln, Ouachita, St. Tammany, Tangipahoa, and Out of State.

Exemptions	Number of Taxpayers	Tax Before Exemption	FYE 6-23 Revenue Loss	Tax After Exemption
76. EARNED INCOME TAX O	REDIT		•	•
Acadia	6,631	\$2,100,354	\$983,287	\$1,493,314
Allen	2,007	\$746,352	\$298,699	\$547,335
Ascension	9,004	\$3,510,161	\$1,329,120	\$2,610,850
Assumption	2,028	\$706,107	\$311,823	\$493,699
Avoyelles	4,356	\$1,432,749	\$693,407	\$976,288
Beauregard	2,467	\$929,562	\$344,569	\$705,242
Bienville	1,399	\$472,212	\$207,890	\$338,659
Bossier	9,432	\$3,586,011	\$1,388,406	\$2,669,006
Caddo	25,953	\$8,840,928	\$3,946,271	\$6,290,889
Calcasieu	16,408	\$5,891,927	\$2,367,928	\$4,352,907
Caldwell	829	\$271,795	\$126,997	\$199,000
Cameron	387	\$137,837	\$51,688	\$105,062
Catahoula	919	\$286,176	\$142,588	\$198,851
Claiborne	1,378	\$479,047	\$206,478	\$338,317
Concordia	2,046	\$706,991	\$329,610	\$491,262
DeSoto	2,750	\$1,024,354	\$405,730	\$756,749
East Baton Rouge	41,852	\$14,622,190	\$6,508,857	\$10,328,635
East Carroll	895	\$275,978	\$153,030	\$172,899
East Feliciana	1,707	\$628,450	\$247,834	\$465,999
Evangeline	3,656	\$1,155,032	\$545,208	\$806,462
Franklin	2,480	\$789,629	\$397,589	\$526,558
Grant	1,673	\$649,026	\$235,580	\$492,395
Iberia	8,315	\$2,680,314	\$1,322,633	\$1,838,776
Iberville	3,354	\$1,210,892	\$525,336	\$863,307
Jackson	1,227	\$433,506	\$181,155	\$312,382
Jefferson	40,405	\$13,775,284	\$5,917,027	\$9,865,086
Jefferson Davis	2,702	\$994,252	\$387,407	\$736,751
Lafayette	21,943	\$7,441,939	\$3,278,095	\$5,349,583
Lafourche	7,280	\$2,457,756	\$1,079,712	\$1,763,241
LaSalle	1,051	\$398,867	\$153,377	\$294,259
Lincoln	3,870	\$1,236,632	\$562,076	\$876,752
Livingston	10,515	\$4,095,503	\$1,519,162	\$3,105,575
Madison	1,333	\$409,996	\$228,604	\$268,337

Exemptions	Number of Taxpayers	Tax Before Exemption	FYE 6-23 Revenue Loss	Tax After Exemption
76. EARNED INCOME TAX C	REDIT Contin	ued		
Morehouse	3,136	\$1,016,798	\$499,810	\$703,356
Natchitoches	3,769	\$1,311,214	\$556,550	\$956,705
Orleans	37,300	\$11,610,685	\$5,585,098	\$7,917,834
Ouachita	16,799	\$5,725,035	\$2,609,169	\$4,018,310
Plaquemines	1,790	\$650,235	\$253,537	\$478,804
Pointe Coupee	1,949	\$660,021	\$286,247	\$474,035
Rapides	12,776	\$4,672,329	\$1,892,815	\$3,387,171
Red River	884	\$336,083	\$131,959	\$247,373
Richland	2,278	\$787,379	\$351,346	\$553,784
Sabine	1,940	\$726,345	\$278,835	\$548,504
St. Bernard	4,786	\$1,705,560	\$764,457	\$1,202,040
St. Charles	3,945	\$1,531,306	\$581,750	\$1,126,645
St. Helena	1,738	\$617,060	\$289,578	\$424,886
St. James	2,058	\$750,235	\$326,946	\$523,353
St. John the Baptist	5,120	\$1,898,114	\$802,806	\$1,354,231
St. Landry	10,591	\$3,608,859	\$1,682,298	\$2,531,339
St. Martin	5,991	\$2,000,772	\$938,063	\$1,412,078
St. Mary	5,614	\$1,886,020	\$887,159	\$1,313,482
St. Tammany	17,083	\$6,314,160	\$2,314,711	\$4,771,038
Tangipahoa	13,347	\$4,676,363	\$2,127,958	\$3,269,325
Tensas	511	\$175,365	\$77,985	\$125,549
Terrebonne	10,367	\$3,423,119	\$1,509,345	\$2,441,255
Union	2,034	\$730,321	\$300,878	\$538,823
Vermilion	5,786	\$1,936,211	\$884,691	\$1,388,878
Vernon	2,902	\$1,086,396	\$415,700	\$818,209
Washington	4,749	\$1,656,430	\$755,171	\$1,173,789
Webster	3,675	\$1,309,502	\$533,646	\$955,421
West Baton Rouge	2,486	\$976,876	\$374,379	\$728,302
West Carroll	1,030	\$381,045	\$140,871	\$290,893
West Feliciana	805	\$317,152	\$116,460	\$236,247
Winn	1,178	\$429,060	\$170,482	\$316,903
Out of State	9,092	\$2,483,452	\$1,227,660	\$1,782,394
Total	439,761	\$151,767,311	\$66,045,533	\$108,645,383

Exemptions	Number of Taxpayers	Tax Before Exemption	FYE 6-23 Revenue Loss	Tax After Exemption
79. INVENTORY TAX/ AD VA				
Acadia	22	\$224,470	\$60,909	\$182,305
Allen	16	\$160,582	\$48,257	\$138,930
Ascension	20	\$1,672,424	\$96,899	\$1,592,794
Avoyelles	10	\$25,891	\$14,990	\$19,800
Beauregard	12	\$1,020,111	\$264,963	\$761,757
Bossier	58	\$1,036,125	\$334,841	\$831,554
Caddo	121	\$24,186,164	\$3,079,826	\$21,910,423
Calcasieu	60	\$2,777,247	\$649,372	\$2,169,360
Concordia	19	\$99,456	\$77,019	\$60,882
East Baton Rouge	171	\$17,886,641	\$3,512,620	\$15,116,086
Evangeline	15	\$131,283	\$18,338	\$114,441
Franklin	19	\$92,217	\$24,074	\$80,684
Iberia	33	\$924,232	\$123,147	\$805,687
Jefferson	137	\$8,762,003	\$2,222,708	\$6,830,820
Lafayette	215	\$12,743,049	\$3,501,333	\$10,646,138
Lafourche	31	\$4,268,010	\$1,075,252	\$3,200,722
Lincoln	34	\$1,695,922	\$220,374	\$1,558,906
Livingston	15	\$691,470	\$25,273	\$666,640
Natchitoches	15	\$286,812	\$51,620	\$242,728
Orleans	128	\$8,235,149	\$1,181,918	\$7,169,778
Ouachita	126	\$4,351,843	\$1,398,763	\$3,323,465
Pointe Coupee	11	\$514,116	\$62,323	\$467,371
Rapides	50	\$6,584,225	\$860,277	\$5,831,730

Exe	mptions	Number of Taxpayers	Tax Before Exemption	FYE 6-23 Revenue Loss	Tax After Exemption
79.	INVENTORY TAX/AD VAL	OREM TAX C	ontinued		
	St. Landry	27	\$295,144	\$80,637	\$259,998
	St. Martin	20	\$250,199	\$98,192	\$181,833
	St. Mary	20	\$276,808	\$16,419	\$269,062
	St. Tammany	89	\$3,592,543	\$1,652,767	\$2,482,876
	Tangipahoa	36	\$2,647,426	\$1,260,331	\$1,493,055
	Terrebonne	30	\$4,726,255	\$1,166,619	\$4,121,028
	Union	21	\$338,027	\$58,973	\$292,030
	Vermilion	17	\$207,380	\$25,394	\$196,815
	Webster	18	\$948,791	\$31,854	\$935,730
	Out of State	345	\$10,467,365	\$4,681,845	\$7,107,796
	All Other ¹	122	\$4,494,165	\$940,131	\$3,881,710
	Total	2,083	\$126,613,545	\$28,918,258	\$104,944,934
81.	AD VALOREM TAX ON OF	FFSHORE VESS	ELS		
	Lafourche	23	\$810,246	\$505,793	\$671,058
	Orleans	14	\$2,514,220	\$360,820	\$2,457,391
	Out of State	21	\$17,533	\$340,217	\$14,630
	All Other ²	21	\$680,034	\$804,493	\$608,048
	Total	79	\$4,022,033	\$2,011,323	\$3,751,127

Footnotes for Individual Income Tax

- 1. The data for parishes with less than 10 taxpayers are grouped together in order to protect the confidentiality of each taxpayer's information per R.S. 47:1517(B)(1)(d)(ii). The parishes that are grouped together are:

 Assumption, Bienville, Caldwell, Cameron, Catahoula, Claiborne, Concordia, DeSoto, East Carroll, East Feliciana, Iberville, Jackson, Jefferson Davis, LaSalle, Morehouse, Plaquemines, Richland, Sabine, St. Bernard, St.

 Charles, St. James, St. James, St. John the Baptist, Tensas, Vernon, Washington, West Baton Rouge, West Feliciana, and Winn.
- 2. The data for parishes with less than 10 taxpayers are grouped together in order to protect the confidentiality of each taxpayer's information per R.S. 47:1517(B)(1)(d)(ii). The parishes that are grouped together are: East Baton Rouge, Iberia, Jefferson, Lafayette, St. Landry, St. Mary, St. Tammany, and Terrebonne.

Exemptions	Number of Taxpayers	Tax Before Exemption	FYE 6-23 Revenue Loss	Tax After Exemption
84. LA CITIZENS PROPERTY	Y INSURANCE C	ORPORATION ASS	ESSMENT	
Ascension	39	\$103,693	\$686	\$108,035
Bossier	14	\$48,337	\$201	\$49,448
Caddo	27	\$53,806	\$286	\$54,355
Calcasieu	27	\$97,702	\$434	\$104,115
East Baton Rouge	96	\$3,249,021	\$1,856	\$3,248,281
Jefferson	115	\$878,899	\$3,680	\$877,870
Lafayette	27	\$39,176	(\$19)	\$72,903
Lafourche	12	\$54,312	\$904	\$53,524
Livingston	24	\$59,669	\$63	\$65,941
Orleans	88	\$264,788	\$2,441	\$265,627

Exemptions	Number of Taxpayers	Tax Before Exemption	FYE 6-23 Revenue Loss	Tax After Exemption
84. LA CITIZENS PROPERT	Y INSURANCE C	ORPORATION ASS	ESSMENT Conti	nued
Ouachita	16	\$35,721	\$304	\$38,286
Rapides	17	\$36,058	\$276	\$39,385
St. Charles	11	\$26,135	\$170	\$26,021
St. John the Baptist	12	\$30,727	\$604	\$30,272
St. Tammany	84	\$278,149	\$1,769	\$283,028
Tangipahoa	16	\$46,918	\$195	\$46,730
Terrebonne	12	\$58,243	\$359	\$57,884
Out of State	29	\$95,285	\$638	\$95,501
All Other ¹	123	\$362,451	\$1,178	\$375,567
Total	789	\$5,819,090	\$16,025	\$5,892,773

1. The data for parishes with less than 10 taxpayers are grouped together in order to protect the confidentiality of each taxpayer's information per R.S. 47:1517(B)(1)(d)(ii). The parishes that are grouped together are: Acadia, Allen, Assumption, Avoyelles, Beauregard, Claiborne, Concordia, DeSoto, East Carroll, East Feliciana, Evangeline, Grant, Iberia, Iberville, Jackson, Jefferson Davis, Lincoln, Madison, Morehouse, Plaquemines, Pointe Coupee, Red River, Richland, Sabine, St. Bernard, St. Helena, St. James, St. Landry, St. Martin, St. Mary, Union, Vermilion, Vernon, Washington, Webster, West Baton Rouge, West Carroll, and West Feliciana.

Five-Year Revenue Loss

Individual Income Tax

Exe	mptions	Number of Taxpayers	Tax Before Exemption	FYE 6-23 Revenue Loss	Tax After Exemption
86.	MILK PRODUCERS				
	Tangipahoa	27	\$42,710	\$171,000	\$11,806
	Washington	17	\$8,093	\$178,200	\$0
	All Other ¹	12	\$40,510	\$68,400	\$15,966
	Total	56	\$91,313	\$417,600	\$27,772

Exe	mptions	Number of Taxpayers	Tax Before Exemption	FYE 6-23 Revenue Loss	Tax After Exemption
87.	CONVERSION OF VEHIC	LES TO ALTERN	NATIVE FUEL		
	East Baton Rouge	17	\$117,236	\$34,350	\$93,320
	Jefferson	12	\$172,482	\$22,305	\$152,797
	Orleans	15	\$143,176	\$31,074	\$122,102
	St. Tammany	17	\$149,464	\$29,759	\$129,803
	All Other ²	41	\$314,196	\$83,722	\$296,241
	Total	102	\$896,554	\$201,210	\$794,263

Footnotes for Individual Income Tax

- 1. The data for parishes with less than 10 taxpayers are grouped together in order to protect the confidentiality of each taxpayer's information per R.S. 47:1517(B)(1)(d)(ii). The parishes that are grouped together are: Caddo, East Feliciana, Franklin, Sabine, and St. Helena.
- 2. The data for parishes with less than 10 taxpayers are grouped together in order to protect the confidentiality of each taxpayer's information per R.S. 47:1517(B)(1)(d)(ii). The parishes that are grouped together are: Ascension, Bossier, Caddo, Calcasieu, Caldwell, Iberville, Lafayette, Lincoln, Natchitoches, Rapides, Red River, St. Martin, Tangipahoa, West Feliciana, and Out of State.

	1		i	
Exemptions	Number of Taxpayers	Tax Before Exemption	FYE 6-23 Revenue Loss	Tax After Exemption
89. SCHOOL READINESS C	HILD CARE			
Acadia	58	\$117,953	\$14,021	\$110,645
Allen	14	\$32,748	\$1,854	\$31,565
Ascension	332	\$1,182,060	\$44,095	\$1,159,827
Avoyelles	80	\$192,036	\$9,670	\$187,208
Beauregard	47	\$145,047	\$6,101	\$142,891
Bienville	16	\$18,899	\$1,569	\$17,668
Bossier	238	\$536,806	\$30,734	\$521,553
Caddo	488	\$1,428,007	\$87,131	\$1,381,870
Calcasieu	533	\$1,974,225	\$78,416	\$1,926,748
DeSoto	35	\$114,080	\$4,258	\$110,859
East Baton Rouge	1,344	\$4,581,926	\$234,434	\$4,469,987
East Feliciana	23	\$60,717	\$6,056	\$58,296
Evangeline	45	\$188,409	\$3,416	\$185,462
Franklin	12	\$20,360	\$4,435	\$18,640
Grant	40	\$90,264	\$2,455	\$88,085
Iberia	88	\$152,508	\$12,034	\$146,922
Iberville	50	\$120,639	\$8,542	\$116,562
Jackson	11	\$25,174	\$1,992	\$23,894
Jefferson	656	\$1,325,551	\$126,596	\$1,268,977
Jefferson Davis	15	\$45,235	\$1,675	\$43,834
Lafayette	574	\$1,771,923	\$88,908	\$1,732,206
Lafourche	159	\$625,079	\$15,948	\$616,127
Lincoln	97	\$343,000	\$12,010	\$334,768
Livingston	212	\$511,044	\$34,382	\$494,822
Morehouse	42	\$94,060	\$5,449	\$89,763
Natchitoches	72	\$147,462	\$12,725	\$140,735

Exemptions	Number of Taxpayers	Tax Before Exemption	FYE 6-23 Revenue Loss	Tax After Exemption		
89. SCHOOL READINESS CHILD CARE Continued						
Orleans	689	\$2,553,957	\$103,446	\$2,512,989		
Ouachita	340	\$957,336	\$41,471	\$941,765		
Plaquemines	29	\$75,487	\$2,933	\$73,835		
Pointe Coupee	71	\$269,407	\$10,376	\$263,972		
Rapides	274	\$701,010	\$49,115	\$679,059		
St. Bernard	102	\$180,920	\$21,870	\$171,061		
St. Charles	104	\$371,156	\$10,776	\$365,955		
St. Helena	14	\$16,010	\$3,613	\$14,762		
St. James	29	\$75,220	\$5,530	\$72,450		
St. John the Baptist	68	\$94,919	\$15,486	\$85,436		
St. Landry	140	\$349,018	\$20,676	\$339,308		
St. Martin	78	\$170,505	\$6,851	\$168,144		
St. Mary	31	\$48,372	\$9,426	\$46,324		
St. Tammany	768	\$2,828,154	\$123,520	\$2,767,785		
Tangipahoa	328	\$899,518	\$64,829	\$865,568		
Terrebonne	163	\$367,422	\$23,267	\$355,458		
Union	23	\$49,055	\$6,118	\$47,353		
Vermilion	130	\$391,151	\$18,958	\$381,354		
Vernon	18	\$23,843	\$1,766	\$23,004		
Washington	53	\$110,736	\$5,811	\$106,008		
Webster	72	\$140,758	\$8,577	\$133,568		
West Baton Rouge	60	\$233,689	\$7,800	\$231,422		
West Feliciana	28	\$93,083	\$1,781	\$91,749		
Out of State	224	\$585,981	\$18,699	\$577,895		
All Other ¹	53	\$104,821	\$7,641	\$102,057		
Total	9,170	\$27,536,740	\$1,439,242	\$26,838,195		

Footnotes for Individual Income Tax

1. The data for parishes with less than 10 taxpayers are grouped together in order to protect the confidentiality of each taxpayer's information per R.S. 47:1517(B)(1)(d)(ii). The parishes that are grouped together are: Assumption, Caldwell, Cameron, Catahoula, Claiborne, Concordia, Madison, Red River, Richland, Sabine, Tensas, West Carroll, and Winn.

Exe	mptions	Number of Taxpayers	Tax Before Exemption	FYE 6-23 Revenue Loss	Tax After Exemption
90.	SCHOOL READINESS C	HILD CARE PRO	VIDER		
	Caddo	20	\$367,002	\$410,636	\$192,863
	Calcasieu	14	\$60,034	\$253,184	\$3,156
	East Baton Rouge	29	\$298,291	\$582,960	\$106,502
	Jefferson	16	\$50,392	\$338,640	\$1,139
	Lafayette	12	\$26,138	\$263,961	\$1,905
	Ouachita	11	\$29,680	\$246,334	\$0
	Rapides	13	\$120,578	\$307,933	\$4,964
	St. Tammany	13	\$177,196	\$482,799	\$1,023
	All Other ¹	101	\$631,637	\$2,388,839	\$72,194
	Total	229	\$1,760,948	\$5,275,286	\$383,746

1. The data for parishes with less than 10 taxpayers are grouped together in order to protect the confidentiality of each taxpayer's information per R.S. 47:1517(B)(1)(d)(ii). The parishes that are grouped together are: Acadia, Ascension, Avoyelles, Bossier, Concordia, DeSoto, Evangeline, Franklin, Grant, Iberia, Jackson, Lafourche, Lincoln, Livingston, Madison, Morehouse, Natchitoches, Orleans, Pointe Coupee, Richland, St. Bernard, St. Charles, St. Helena, St. James, St. John the Baptist, St. Landry, St. Landry, St. Martin, St. Mary, Tangipahoa, Terrebonne, Vermilion, Vernon, Washington, Webster, West Baton Rouge, West Feliciana, and Out of State.

Exemptions	Number of Taxpayers	Tax Before Exemption	FYE 6-23 Revenue Loss	Tax After Exemption		
91. SCHOOL READINESS CI	91. SCHOOL READINESS CHILD CARE DIRECTORS AND STAFF					
Acadia	57	\$42,851	\$203,824	\$84		
Allen	20	\$12,587	\$64,129	\$0		
Ascension	53	\$133,358	\$187,175	\$43,452		
Assumption	10	\$20,661	\$36,445	\$3,155		
Avoyelles	60	\$58,789	\$198,730	\$53		
Beauregard	15	\$16,738	\$46,814	\$2,794		
Bienville	11	\$9,929	\$41,846	\$0		
Bossier	51	\$103,166	\$169,106	\$35,181		
Caddo	234	\$281,299	\$795,904	\$93,275		
Calcasieu	154	\$307,499	\$554,754	\$106,955		
Claiborne	13	\$11,696	\$41,466	\$870		
Concordia	21	\$19,104	\$75,132	\$0		
DeSoto	14	\$48,175	\$52,188	\$23,202		
East Baton Rouge	397	\$657,573	\$1,375,216	\$258,478		
East Carroll	16	\$13,655	\$59,566	\$0		
East Feliciana	21	\$24,143	\$71,702	\$101		
Evangeline	41	\$63,558	\$140,645	\$21,112		
Franklin	24	\$28,220	\$88,084	\$7,107		
Grant	25	\$71,244	\$80,659	\$41,774		
Iberia	92	\$135,034	\$335,831	\$45,844		
Iberville	47	\$68,969	\$163,724	\$15,891		
Jackson	18	\$26,282	\$72,025	\$1,486		
Jefferson	390	\$757,372	\$1,409,959	\$271,257		
Jefferson Davis	18	\$14,590	\$60,087	\$356		
Lafayette	209	\$313,767	\$725,225	\$92,429		
Lafourche	58	\$124,687	\$208,463	\$37,157		
Lincoln	56	\$59,811	\$192,777	\$1,862		
Livingston	71	\$138,100	\$243,407	\$31,388		
Madison	24	\$25,618	\$87,319	\$1,639		

Exemptions	Number of Taxpayers	Tax Before Exemption	FYE 6-23 Revenue Loss	Tax After Exemption
91. SCHOOL READINESS CH	IILD CARE DIRE	CTORS AND STAF	F Continued	
Morehouse	47	\$51,067	\$170,919	\$1,479
Natchitoches	44	\$153,084	\$151,262	\$97,317
Orleans	421	\$574,820	\$1,504,737	\$164,394
Ouachita	152	\$161,413	\$526,910	\$14,427
Plaquemines	16	\$42,922	\$56,915	\$14,715
Pointe Coupee	55	\$70,742	\$181,143	\$26,517
Rapides	179	\$299,212	\$595,335	\$87,495
Red River	17	\$29,436	\$58,570	\$4,798
Richland	29	\$24,553	\$92,623	\$0
Sabine	17	\$59,990	\$56,778	\$25,262
St. Bernard	57	\$123,275	\$193,886	\$45,540
St. Charles	72	\$120,912	\$259,207	\$30,298
St. Helena	38	\$29,490	\$143,220	\$0
St. James	17	\$26,855	\$59,684	\$9,926
St. John the Baptist	35	\$40,679	\$129,117	\$9,495
St. Landry	163	\$184,708	\$569,796	\$40,312
St. Martin	68	\$97,102	\$235,473	\$31,445
St. Mary	51	\$59,157	\$190,504	\$587
St. Tammany	262	\$691,912	\$889,378	\$329,539
Tangipahoa	180	\$279,394	\$625,676	\$52,963
Terrebonne	52	\$110,458	\$178,757	\$42,050
Union	13	\$11,993	\$49,695	\$424
Vermilion	72	\$143,032	\$237,050	\$62,131
Vernon	33	\$74,795	\$106,349	\$19,550
Washington	74	\$87,900	\$246,247	\$14,637
Webster	32	\$21,352	\$131,050	\$337
West Baton Rouge	54	\$62,554	\$184,796	\$7,873
Out of State	69	\$43,979	\$219,512	\$3,705
All Other ¹	42	\$59,480	\$147,952	\$4,861
Total	4,581	\$7,324,741	\$15,974,743	\$2,278,979

1. The data for parishes with less than 10 taxpayers are grouped together in order to protect the confidentiality of each taxpayer's information per R.S. 47:1517(B)(1)(d)(ii). The parishes that are grouped together are: Caldwell, Cameron, Catahoula, LaSalle, Tensas, West Carroll, West Feliciana, and Winn.

Exe	mptions	Number of Taxpayers	Tax Before Exemption	FYE 6-23 Revenue Loss	Tax After Exemption
92.	92. SCHOOL READINESS BUSINESS-SUPPORTED CHILD CARE				
	All Other ¹	25	\$609,419	\$265,914	\$534,245
	Total	25	\$609.419	\$265.914	\$534.245

Exe	mptions	Number of Taxpayers	Tax Before Exemption	FYE 6-23 Revenue Loss	Tax After Exemption
93.	SCHOOL READINESS FE	ES AND GRAN	TS TO RESOURCE	AND REFERRAL AC	GENCIES
	Caddo	15	\$438,559	\$31,295	\$410,125
	Caldwell	15	\$133,628	\$67,500	\$97,519
	East Baton Rouge	51	\$2,037,317	\$220,764	\$1,844,113
	Lafayette	14	\$300,103	\$49,001	\$252,889
	LaSalle	17	\$145,427	\$87,000	\$66,700
	Lincoln	26	\$328,537	\$102,267	\$244,667
	Natchitoches	13	\$233,277	\$59,500	\$176,462
	Ouachita	33	\$1,422,543	\$134,055	\$1,306,637
	Pointe Coupee	34	\$755,647	\$149,089	\$645,786
	Winn	13	\$111,629	\$70,000	\$58,377
	Out of State	20	\$817,594	\$32,456	\$788,208
	All Other ²	60	\$1,292,214	\$254,416	\$1,050,433
	Total	311	\$8,016,475	\$1,257,343	\$6,941,916

- 1. The data for parishes with less than 10 taxpayers are grouped together in order to protect the confidentiality of each taxpayer's information per R.S. 47:1517(B)(1)(d)(ii). The parishes that are grouped together are: Allen, Ascension, Avoyelles, Bienville, Bossier, Calcasieu, Catahoula, Claiborne, Concordia, DeSoto, Franklin, Grant, Iberia, Jackson, Jefferson, Livingston, Orleans, Rapides, St. Martin, St. Tammany, Union, and Vernon.
- 2. The data for parishes with less than 10 taxpayers are grouped together in order to protect the confidentiality of each taxpayer's information per R.S. 47:1517(B)(1)(d)(ii). The parishes that are grouped together are: Caddo, East Baton Rouge, Jefferson, Lafayette, Morehouse, Orleans, Ouachita, Pointe Coupee, Rapides, St. John the Baptist, St. Tammany, Tangipahoa, Union, Vermilion, Washington, and Out of State.

Exemptions	Number of Taxpayers	Tax Before Exemption	FYE 6-23 Revenue Loss	Tax After Exemption
97. FEDERAL INCOME TAX	DEDUCTION		•	!
Acadia	1,498	\$6,077,840	\$1,558,744	\$7,636,584
Allen	528	\$2,168,117	\$590,146	\$2,758,263
Ascension	4,658	\$25,748,858	\$7,581,788	\$33,330,646
Assumption	478	\$1,573,173	\$378,877	\$1,952,050
Avoyelles	758	\$3,653,753	\$990,299	\$4,644,052
Beauregard	957	\$4,050,740	\$1,046,788	\$5,097,528
Bienville	327	\$1,073,031	\$253,549	\$1,326,580
Bossier	3,836	\$19,577,482	\$5,989,598	\$25,567,080
Caddo	8,032	\$78,281,625	\$28,883,023	\$107,164,648
Calcasieu	6,839	\$55,243,093	\$18,240,715	\$73,483,808
Caldwell	253	\$694,685	\$189,421	\$884,106
Cameron	209	\$2,518,926	\$880,610	\$3,399,536
Catahoula	242	\$1,303,642	\$342,041	\$1,645,683
Claiborne	385	\$1,225,843	\$295,262	\$1,521,105
Concordia	552	\$1,477,855	\$444,726	\$1,922,581
DeSoto	843	\$4,037,783	\$1,292,068	\$5,329,851
East Baton Rouge	17,762	\$140,660,261	\$58,300,366	\$198,960,627
East Carroll	151	\$573,149	\$166,514	\$739,663
East Feliciana	765	\$2,758,791	\$657,652	\$3,416,443
Evangeline	676	\$2,450,477	\$582,300	\$3,032,777
Franklin	488	\$1,286,025	\$289,397	\$1,575,422
Grant	472	\$1,924,226	\$513,777	\$2,438,003
Iberia	1,897	\$10,420,417	\$3,823,616	\$14,244,033
Iberville	968	\$4,244,450	\$1,272,648	\$5,517,098
Jackson	343	\$926,492	\$154,553	\$1,081,045
Jefferson	18,394	\$124,339,095	\$43,367,604	\$167,706,699
Jefferson Davis	842	\$3,812,562	\$983,078	\$4,795,640
Lafayette	10,565	\$87,757,859	\$32,814,809	\$120,572,668
Lafourche	2,994	\$19,261,090	\$5,920,054	\$25,181,144
LaSalle	341	\$1,095,934	\$228,826	\$1,324,760
Lincoln	1,369	\$9,956,889	\$3,431,369	\$13,388,258
Livingston	4,400	\$17,650,463	\$4,682,640	\$22,333,103
Madison	224	\$681,951	\$186,890	\$868,841

	Nousbarat	Tour Dodger	EVE 0.00	T A61
Exemptions	Number of Taxpayers	Tax Before Exemption	FYE 6-23 Revenue Loss	Tax After Exemption
97. FEDERAL INCOME TAX I	DEDUCTION	Continued		•
Morehouse	588	\$1,845,803	\$591,004	\$2,436,807
Natchitoches	952	\$4,891,168	\$1,567,980	\$6,459,148
Orleans	17,082	\$136,947,858	\$52,504,309	\$189,452,167
Ouachita	4,927	\$29,572,834	\$10,110,823	\$39,683,657
Plaquemines	940	\$6,592,482	\$2,040,507	\$8,632,989
Pointe Coupee	580	\$3,078,497	\$1,061,135	\$4,139,632
Rapides	3,567	\$36,513,553	\$12,916,708	\$49,430,261
Red River	189	\$884,539	\$254,675	\$1,139,214
Richland	577	\$1,980,991	\$521,845	\$2,502,836
Sabine	552	\$2,639,815	\$784,612	\$3,424,427
St. Bernard	1,335	\$4,190,625	\$1,006,708	\$5,197,333
St. Charles	2,201	\$10,278,641	\$2,551,010	\$12,829,651
St. Helena	392	\$976,798	\$301,701	\$1,278,499
St. James	635	\$2,178,237	\$534,373	\$2,712,610
St. John the Baptist	1,554	\$4,703,073	\$1,060,027	\$5,763,100
St. Landry	2,316	\$10,761,048	\$3,058,936	\$13,819,984
St. Martin	1,525	\$6,164,440	\$1,889,932	\$8,054,372
St. Mary	1,300	\$6,394,120	\$1,900,071	\$8,294,191
St. Tammany	13,680	\$104,258,789	\$37,151,221	\$141,410,010
Tangipahoa	4,292	\$21,406,958	\$7,613,776	\$29,020,734
Tensas	122	\$483,723	\$141,008	\$624,731
Terrebonne	3,288	\$21,693,343	\$7,632,822	\$29,326,165
Union	626	\$2,185,059	\$637,120	\$2,822,179
Vermilion	1,589	\$7,203,156	\$1,926,165	\$9,129,321
Vernon	785	\$3,032,793	\$768,955	\$3,801,748
Washington	953	\$3,364,112	\$928,662	\$4,292,774
Webster	1,079	\$5,897,375	\$1,825,704	\$7,723,079
West Baton Rouge	929	\$4,122,777	\$1,201,720	\$5,324,497
West Carroll	263	\$897,383	\$233,194	\$1,130,577
West Feliciana	481	\$3,273,718	\$1,153,244	\$4,426,962
Winn	237	\$886,458	\$242,745	\$1,129,203
Out of State	8,620	\$43,860,777	\$16,931,825	\$60,792,602
Total	171,202	\$1,131,667,520	\$399,378,265	\$1,531,045,785

Exemptions	Number of	Tax Before Exemption	FYE 6-23 Revenue Loss	Tax After Exemption
98. INTEREST ON UNITED S	Taxpayers			Exemption
Acadia	200	\$1,036,676	\$17,564	\$1,019,112
Allen	50	\$313,595	\$6,101	\$307,494
Ascension	560	\$5,679,250	\$54,860	\$5,624,390
Assumption	146	\$779,652	\$12,634	\$767,018
Avoyelles	66	\$410,706	\$5,086	\$405,620
Beauregard	104	\$769,063	\$8,872	\$760,191
Bienville	50	\$352,819	\$8,878	\$343,941
Bossier	483	\$3,494,457	\$74,499	\$3,419,958
Caddo	1,155	\$34,548,412	\$174,102	\$34,374,310
Calcasieu	850	\$12,260,488	\$93,710	\$12,166,778
Caldwell	15	\$67,075	\$407	\$66,668
Cameron	26	\$1,360,540	\$716	\$1,359,824
Catahoula	15	\$152,781	\$1,143	\$151,638
Claiborne	43	\$173,967	\$7,950	\$166,017
Concordia	43	\$162,000	\$2,170	\$159,830
DeSoto	131	\$1,726,820	\$8,887	\$1,717,933
East Baton Rouge	2,443	\$32,231,137	\$434,537	\$31,796,600
East Feliciana	58	\$273,977	\$4,923	\$269,054
Evangeline	81	\$433,019	\$10,656	\$422,363
Franklin	13	\$33,135	\$2,493	\$30,642
Grant	40	\$208,709	\$2,917	\$205,792
Iberia	358	\$2,764,871	\$56,132	\$2,708,739
Iberville	154	\$1,166,218	\$11,608	\$1,154,610
Jackson	19	\$68,275	\$1,340	\$66,935
Jefferson	2,717	\$35,634,546	\$514,659	\$35,119,887
Jefferson Davis	92	\$668,164	\$4,253	\$663,911
Lafayette	1,561	\$19,538,940	\$174,740	\$19,364,200
Lafourche	527	\$4,891,446	\$78,882	\$4,812,564
LaSalle	28	\$158,003	\$2,638	\$155,365
Lincoln	224	\$3,055,771	\$16,867	\$3,038,904
Livingston	318	\$1,879,436	\$43,670	\$1,835,766
Morehouse	108	\$371,145	\$11,813	\$359,332
Natchitoches	126	\$1,183,888	\$4,925	\$1,178,963

Exemptions	Number of Taxpayers	Tax Before Exemption	FYE 6-23 Revenue Loss	Tax After Exemption
98. INTEREST ON UNITED S			NS Continued	
Orleans	1,949	\$34,693,807	\$315,598	\$34,378,209
Ouachita	421	\$5,218,915	\$39,399	\$5,179,516
Plaquemines	99	\$1,988,955	\$17,693	\$1,971,262
Pointe Coupee	133	\$815,433	\$11,044	\$804,389
Rapides	507	\$11,031,643	\$89,816	\$10,941,827
Red River	24	\$550,417	\$5,542	\$544,875
Richland	31	\$106,530	\$2,732	\$103,798
Sabine	87	\$835,752	\$12,484	\$823,268
St. Bernard	68	\$346,622	\$24,215	\$322,407
St. Charles	304	\$2,494,738	\$42,436	\$2,452,302
St. Helena	26	\$84,723	\$782	\$83,941
St. James	172	\$1,016,393	\$17,703	\$998,690
St. John the Baptist	133	\$699,761	\$29,883	\$669,878
St. Landry	356	\$2,663,950	\$34,058	\$2,629,892
St. Martin	147	\$1,206,858	\$20,987	\$1,185,871
St. Mary	356	\$3,094,134	\$35,382	\$3,058,752
St. Tammany	2,048	\$21,544,430	\$335,620	\$21,208,810
Tangipahoa	413	\$3,708,762	\$50,301	\$3,658,461
Tensas	22	\$187,088	\$1,747	\$185,341
Terrebonne	441	\$6,885,165	\$44,881	\$6,840,284
Union	49	\$385,152	\$3,209	\$381,943
Vermilion	378	\$3,143,798	\$36,472	\$3,107,326
Vernon	89	\$373,958	\$20,702	\$353,256
Washington	40	\$237,054	\$3,782	\$233,272
Webster	173	\$2,120,553	\$12,428	\$2,108,125
West Baton Rouge	95	\$1,250,918	\$10,651	\$1,240,267
West Carroll	27	\$79,828	\$3,042	\$76,786
West Feliciana	52	\$618,015	\$6,939	\$611,076
Winn	15	\$63,120	\$830	\$62,290
Out of State	396	\$9,582,617	\$81,675	\$9,500,942
All Other ¹	18	\$99,958	\$939	\$99,019
Total	21,873	\$284,978,028	\$3,167,604	\$281,810,424

Footnotes for Individual Income Tax

1. The data for parishes with less than 10 taxpayers are grouped together in order to protect the confidentiality of each taxpayer's information per R.S. 47:1517(B)(1)(d)(ii). The parishes that are grouped together are: East Carroll and Madison.

Exemptions	Number of Taxpayers	Tax Before Exemption	FYE 6-23 Revenue Loss	Tax After Exemption
99. NATIVE AMERICAN INC	COME			
Avoyelles	15	\$31,118	\$31,963	(\$845)
St. Mary	102	\$264,133	\$108,459	\$155,674
All Other ¹	90	\$225,824	\$54,807	\$171,017
Total	207	\$521,075	\$195,229	\$325,846

1. The data for parishes with less than 10 taxpayers are grouped together in order to protect the confidentiality of each taxpayer's information per R.S. 47:1517(B)(1)(d)(ii). The parishes that are grouped together are: Allen, Beauregard, Bossier, Caddo, Calcasieu, Concordia, East Baton Rouge, East Carroll, Grant, Iberia, Jefferson, Jefferson Davis, Lafayette, Lafourche, LaSalle, Livingston, Orleans, Ouachita, Pointe Coupee, Rapides, St. Bernard, St. Charles, St. Landry, St. Martin, St. Tammany, Tangipahoa, Terrebonne, Vermillion, Vernon, Webster, and Out of State.

Exe	emptions	Number of Taxpayers	Tax Before Exemption	FYE 6-23 Revenue Loss	Tax After Exemption
1.	TIMELY FILING AND PAY	MENT (Low Alco	ohol)		
	Orleans	17	\$8,028,860	\$52,106	\$7,976,754
	All Other ¹	54	\$68,822,933	\$480,457	\$68,342,476
	Total	71	\$76,851,793	\$532,563	\$76,319,230
2.	PRODUCTS RETURNED	TO MANUFACTU	JRER OR DESTRO	YED BY A DEALER	
	All Other ²	65	\$64,919,460	\$694,496	\$64,224,964
	Total	65	\$64,919,460	\$694,496	\$64,224,964
4.	TIMELY FILING AND PAY	MENT (Liquor a	nd Wine)		
	Jefferson	11	\$11,066,163	\$257,429	\$10,808,734
	Orleans	12	\$1,068,756	\$30,472	\$1,038,284
	All Other ³	50	\$23,126,882	\$753,228	\$22,373,654
	Total	73	\$35,261,801	\$1,041,129	\$34,220,672
5.	INTERSTATE SHIPMENTS (Low Alcohol)				
	All Other⁴	19	\$13,212,737	\$1,180,525	\$12,032,212
	Total	19	\$13,212,737	\$1,180,525	\$12,032,212

Exe	mptions	Number of Taxpayers		FYE 6-23 Revenue Loss	Tax After Exemption
6.	SALES TO THE FEDERAL	GOVERNMENT	TAND ITS AGENCIE	ES (Low Alcohol)	
	All Other ⁵	13	\$26,570,977	\$137,897	\$26,433,080
	Total	13	\$26,570,977	\$137,897	\$26,433,080

8. INTERSTATE SHIPMENTS OF ALCOHOLIC BEVERAGES (Liquor and Wine)

This exemption was claimed by less than 10 taxpayers. Therefore, it is included in the Combined listing at the end of the tax with other exemptions per R.S. 47:1517(B)(1)(d)(ii) to protect the confidentiality of each taxpayer's information.

9. FOREIGN CONSUL AND FOREIGN COMMERCE (Liquor and Wine)

This exemption was claimed by less than 10 taxpayers. Therefore, it is included in the Combined listing at the end of the tax with other exemptions per R.S. 47:1517(B)(1)(d)(ii) to protect the confidentiality of each taxpayer's information.

10. SALES TO THE FEDERAL GOVERNMENT AND ITS AGENCIES (Liquor and Wine)

This exemption was claimed by less than 10 taxpayers. Therefore, it is included in the Combined listing at the end of the tax with other exemptions per R.S. 47:1517(B)(1)(d)(ii) to protect the confidentiality of each taxpayer's information.

COMBINED ⁶				
All Other ⁷	21	\$32,125,798	\$816,151	\$31,309,647
Total	21	\$32,125,798	\$816,151	\$31,309,647

Footnotes for Liquors - Alcoholic Beverage Tax

- 1. The data for parishes with less than 10 taxpayers are grouped together in order to protect the confidentiality of each taxpayer's information per R.S. 47:1517(B)(1)(d)(ii). The parishes that are grouped together are: Acadia, Ascension, Bossier, Caddo, Calcasieu, East Baton Rouge, Iberville, Jefferson, Lafayette, Lafourche, Lincoln, Livingston, Natchitoches, Ouachita, Plaquemines, Rapides, St. Charles, St. Martin, St. Tammany, Tangipahoa, Terrebonne, Vernon, and Out of State.
- 2. The data for parishes with less than 10 taxpayers are grouped together in order to protect the confidentiality of each taxpayer's information per R.S. 47:1517(B)(1)(d)(ii). The parishes that are grouped together are: Ascension, Caddo, Calcasieu, East Baton Rouge, Iberia, Jefferson, Lafayette, Lafourche, Orleans, Ouachita, Rapides, St. Charles, St. Landry, St. Tammany, Terrebonne, Vernon, and Washington.
- 3. The data for parishes with less than 10 taxpayers are grouped together in order to protect the confidentiality of each taxpayer's information per R.S. 47:1517(B)(1)(d)(ii). The parishes that are grouped together are: Acadia, Ascension, Caddo, Calcasieu, Concordia, DeSoto, East Baton Rouge, Lafayette, Lafourche, Lincoln, Ouachita, Plaquemines, Rapides, St. Charles, St. Tammany, Tangipahoa, Terrebonne, Vernon, and Out of State.
- 4. The data for parishes with less than 10 taxpayers are grouped together in order to protect the confidentiality of each taxpayer's information per R.S. 47:1517(B)(1)(d)(ii). The parishes that are grouped together are: Caddo, East Baton Rouge, Jefferson, Lafourche, Orleans, Ouachita, St. Tammany, and Tangipahoa.
- 5. The data for parishes with less than 10 taxpayers are grouped together in order to protect the confidentiality of each taxpayer's information per R.S. 47:1517(B)(1)(d)(ii). The sectors that are grouped together are: Caddo, Calcasieu, East Baton Rouge, Jefferson, Lafayette, Orleans, and Ouachita.
- 6. The following exemptions are included in this Combined section: Interstate Shipments of Alcoholic Beverages (Liquor and Wine), Foreign Consul and Foreign Commerce (Liquor and Wine), and Sales to the Federal Government and Its Agencies (Liquor and Wine).
- 7. The data for parishes with less than 10 taxpayers are grouped together in order to protect the confidentiality of each taxpayer's information per R.S. 47:1517(B)(1)(d)(ii). The parishes that are grouped together are: Caddo, Calcasieu, Jefferson, Lafayette, Orleans, Ouachita, Rapides, St. Charles, St. Landry, St. Tammany, Tangipahoa, and Terrebonne.

Exe	mptions	Number of Taxpayers	Tax Before Exemption	FYE 6-23 Revenue Loss	Tax After Exemption
4.	TIMELY PAYMENT (Oil S	pill Contingenc	y Fee)		
	All Other ¹	14	\$2,247,638	\$36,099	\$2,211,539
	Total	14	\$2,247,638	\$36,099	\$2,211,539
7.	SEVEN-MILE ZONE (Tran	nsportation and	Communication U	tilities Tax)	
	Jefferson	16	\$270,923	\$242,885	\$28,038
	Orleans	11	\$608,776	\$419,908	\$188,868
	Out of State	15	\$1,684,445	\$594,492	\$1,089,953
	All Other ²	63	\$8,746,144	\$8,124,009	\$622,135
	Total	105	\$11,310,288	\$9,381,294	\$1,928,994

Exe	mptions	Number of Taxpayers	Tax Before Exemption	FYE 6-23 Revenue Loss	Tax After Exemption
8.	TIMELY PAYMENT (Telec	ommunication ⁻	Tax for the Deaf)		
	Out of State	58	\$2,435,176	\$73,062	\$2,362,114
	All Other ³	37	\$60,399	\$1,812	\$58,587
	Total	95	\$2,495,575	\$74,874	\$2,420,701

Footnotes for Miscellaneous Taxes

- 1. The data for parishes with less than 10 taxpayers are grouped together in order to protect the confidentiality of each taxpayer's information per R.S. 47:1517(B)(1)(d)(ii). The parishes that are grouped together are: Calcasieu, West Baton Rouge, and Out of State.
- 2. The data for parishes with less than 10 taxpayers are grouped together in order to protect the confidentiality of each taxpayer's information per R.S. 47:1517(B)(1)(d)(ii). The parishes that are grouped together are: Ascension, Bossier, Caddo, Calcasieu, DeSoto, East Baton Rouge, Iberia, Iberville, Jefferson Davis, Lafayette, Lafourche, Lincoln, Plaquemines, Rapides, St. John the Baptist, St. Landry, St. Tammany, Tangipahoa, Terrebonne, Vermilion, and Webster.
- 3. The data for parishes with less than 10 taxpayers are grouped together in order to protect the confidentiality of each taxpayer's information per R.S. 47:1517(B)(1)(d)(ii). The parishes that are grouped together are: Allen, Ascension, Avoyelles, Caddo, Calcasieu, East Baton Rouge, Iberville, Jefferson Davis, Lafayette, Lafourche, Livingston, Morehouse, Natchitoches, Orleans, Ouachita, Pointe Coupee, Rapides, Sabine, St. John the Baptist, St. Martin, St. Tammany, and Vermillion.

Natural Resources - Severance Tax

Exe	emptions	Number of Taxpayers	Tax Before Exemption	FYE 6-23 Revenue Loss	Tax After Exemption
1.	INJECTION (Gas)				
	This exemption was cla Combined listing at the to protect the confident	end of the tax	with other exemp	tions per R.S. 47:1	
3.	FLARED OR VENTED (G	as)			
	Lafayette	10	\$155,301	\$68,964	\$86,337
	Out of State	32	\$3,754,074	\$301,260	\$3,452,814
	All Other ¹	14	\$2,661,854	\$61,577	\$2,600,277
	Total	56	\$6,571,229	\$431,801	\$6,139,428
4.	CONSUMED IN FIELD OF	PERATIONS (Ga	ıs)		
	Caddo	16	\$6,520,876	\$104,454	\$6,416,422
	Lafayette	22	\$790,234	\$110,023	\$680,211
	Ouachita	13	\$218,092	\$41,086	\$177,006
	Out of State	71	\$293,156,884	\$3,261,592	\$289,895,292
	All Other ²	25	\$4,896,044	\$687,170	\$4,208,874
	Total	147	\$305,582,130	\$4,204,325	\$301,377,805

Exe	mptions	Number of Taxpayers	Tax Before Exemption	FYE 6-23 Revenue Loss	Tax After Exemption
7.	HORIZONTAL WELLS (G	as Exemption)			
	All Other ³	28	\$192,643,074	\$163,184,111	\$29,458,963
	Total	28	\$192,643,074	\$163,184,111	\$29,458,963
9.	INCAPABLE OIL-WELL G	AS			
	Caddo	17	\$68,425	\$55,893	\$12,532
	Out of State	22	\$440,389	\$337,737	\$102,652
	All Other4	12	\$25,574	\$21,886	\$3,688
	Total	51	\$534,388	\$415,516	\$118,872
10.	INCAPABLE GAS-WELL	GAS			
	Caddo	42	\$1,472,205	\$1,354,764	\$117,441
	Ouachita	19	\$186,733	\$171,585	\$15,148
	Out of State	82	\$14,208,363	\$13,085,641	\$1,122,722
	All Other⁵	27	\$854,452	\$786,592	\$67,860
	Total	170	\$16,721,753	\$15,398,582	\$1,323,171

6. **USED IN THE MANUFACTURE OF CARBON BLACK** (Gas)

This exemption was claimed by less than 10 taxpayers. Therefore, it is included in the Combined listing at the end of the tax with other exemptions per R.S. 47:1517(B)(1)(d)(ii) to protect the confidentiality of each taxpayer's information.

Footnotes for Natural Resources - Severance Tax

- 1. The data for parishes with less than 10 taxpayers are grouped together in order to protect the confidentiality of each taxpayer's information per R.S. 47:1517(B)(1)(d)(ii). The parishes that are grouped together are: Caddo, Concordia, DeSoto, Jefferson, Pointe Coupee, and St. Tammany.
- 2. The data for parishes with less than 10 taxpayers are grouped together in order to protect the confidentiality of each taxpayer's information per R.S. 47:1517(B)(1)(d)(ii). The parishes that are grouped together are: Calcasieu, DeSoto, East Baton Rouge, Jefferson, Lafourche, LaSalle, Morehouse, Orleans, Pointe Coupee, St. Tammany, Terrebonne, Union, and Vermillion.
- 3. The data for parishes with less than 10 taxpayers are grouped together in order to protect the confidentiality of each taxpayer's information per R.S. 47:1517(B)(1)(d)(ii). The parishes that are grouped together are: Caddo, East Baton Rouge, LaSalle, St. Tammany, and Out of State.
- 4. The data for parishes with less than 10 taxpayers are grouped together in order to protect the confidentiality of each taxpayer's information per R.S. 47:1517(B)(1)(d)(ii). The parishes that are grouped together are: Calcasieu, Jefferson, Lafayette, Orleans, Sabine, St. Tammany, and Webster.
- 5. The data for parishes with less than 10 taxpayers are grouped together in order to protect the confidentiality of each taxpayer's information per R.S. 47:1517(B)(1)(d)(ii). The parishes that are grouped together are: Calcasieu, DeSoto, East Baton Rouge, Lafayette, LaSalle, Morehouse, Orleans, Pointe Coupee, Sabine, St. Landry, St. Tammany, Tensas, Union, and Webster.

Natural Resources - Severance Tax

Exe	mptions	Number of Taxpayers	Tax Before Exemption	FYE 6-23 Revenue Loss	Tax After Exemption	
12.	INACTIVE WELLS (Gas S	Special Rate)				
	This exemption was cla Combined listing at the to protect the confidenti	end of the tax	with other exempt	tions per R.S. 47:1		
14.	TRUCKING, BARGING, AND PIPELINE FEES (Oil)					
	All Other ¹	21	\$37,895,263	\$340,319	\$37,554,944	
	Total	21	\$37,895,263	\$340,319	\$37,554,944	
15.	HORIZONTAL WELLS (O	il Exemption)				
	All Other ²	10	\$11,141,280	\$9,296,623	\$1,844,657	
	Total	10	\$11,141,280	\$9,296,623	\$1,844,657	
17.	DEEP WELLS (Oil Suspe	ension)				

Exe	mptions	Number of Taxpayers	Tax Before Exemption	FYE 6-23 Revenue Loss	Tax After Exemption	
19.	INCAPABLE OIL WELLS					
	Out of State	29	\$18,812,430	\$9,406,215	\$9,406,215	
	All Other ³	18	\$1,891,798	\$945,899	\$945,899	
	Total	47	\$20,704,228	\$10,352,114	\$10,352,114	
20.	STRIPPER OIL WELLS					
	Out of State	33	\$29,883,990	\$22,412,983	\$7,471,007	
	All Other ⁴	26	\$5,842,610	\$4,381,956	\$1,460,654	
	Total	59	\$35,726,600	\$26,794,939	\$8,931,661	
23.	INACTIVE WELLS (Oil Sp	pecial Rate)				
	All Other ⁵	10	\$1,363,334	\$681,667	\$681,667	
	Total	10	\$1,363,334	\$681,667	\$681,667	

8. TERTIARY RECOVERY (Oil Suspension)

to protect the confidentiality of each taxpayer's information.

This exemption was claimed by less than 10 taxpayers. Therefore, it is included in the Combined listing at the end of the tax with other exemptions per R.S. 47:1517(B)(1)(d)(ii) to protect the confidentiality of each taxpayer's information.

This exemption was claimed by less than 10 taxpayers. Therefore, it is included in the Combined listing at the end of the tax with other exemptions per R.S. 47:1517(B)(1)(d)(ii)

Footnotes for Natural Resources - Severance Tax

- 1. The data for parishes with less than 10 taxpayers are grouped together in order to protect the confidentiality of each taxpayer's information per R.S. 47:1517(B)(1)(d)(ii). The parishes that are grouped together are: Bossier, DeSoto, Iberia, Jefferson, Lafayette, St. Tammany, and Out of State.
- 2. The data for parishes with less than 10 taxpayers are grouped together in order to protect the confidentiality of each taxpayer's information per R.S. 47:1517(B)(1)(d)(ii). The parishes that are grouped together are: Concordia St. Tammany, and Out of State.
- 3. The data for parishes with less than 10 taxpayers are grouped together in order to protect the confidentiality of each taxpayer's information per R.S. 47:1517(B)(1)(d)(ii). The parishes that are grouped together are: Caddo, Calcasieu, East Baton Rouge, Iberia, Lafayette, Orleans, Pointe Coupee, St. Tammany, and Vermilion.
- 4. The data for parishes with less than 10 taxpayers are grouped together in order to protect the confidentiality of each taxpayer's information per R.S. 47:1517(B)(1)(d)(ii). The parishes that are grouped together are: Acadia, Bossier, Caddo, Calcasieu, East Baton Rouge, Iberia, Jefferson, Lafayette, LaSalle, Orleans, and St. Tammany.
- 5. The data for parishes with less than 10 taxpayers are grouped together in order to protect the confidentiality of each taxpayer's information per R.S. 47:1517(B)(1)(d)(ii). The parishes that are grouped together are: Beauregard, Lafayette, St. Tammany, Vermilion, and Out of State.

Natural Resources - Severance Tax

Exe	mptions	Number of Taxpayers	Tax Before Exemption	FYE 6-23 Revenue Loss	Tax After Exemption
28.	U.S. GOVERNMENT ROY	ALTY - GAS WE	LLS		
	All Other ¹	23	\$19,210,449	\$1,157,155	\$18,053,294
	Total	23	\$19,210,449	\$1,157,155	\$18,053,294
29.	U.S. GOVERNMENT ROY	ALTY - OIL WEL	LS		
	All Other ²	13	\$202,998	\$202,998	\$0
	Total	13	\$202,998	\$202,998	\$0

Exemptions	Number of Taxpayers	Tax Before Exemption	FYE 6-23 Revenue Loss	Tax After Exemption
COMBINED (GAS AND O	L) ³			
All Other⁴	19	\$23,426,182	\$14,679,269	\$8,746,913
Total	19	\$23,426,182	\$14,679,269	\$8,746,913

Footnotes for Natural Resources - Severance Tax

- 1. The data for parishes with less than 10 taxpayers are grouped together in order to protect the confidentiality of each taxpayer's information per R.S. 47:1517(B)(1)(d)(ii). The parishes that are grouped together are: Caddo, Ouachita, St. Tammany, and Out of State.
- 2. The data for parishes with less than 10 taxpayers are grouped together in order to protect the confidentiality of each taxpayer's information per R.S. 47:1517(B)(1)(d)(ii). The parishes that are grouped together are: Lafayette, St. Tammany, and Out of State.
- 3. The following exemptions are included in this Combined (Gas and Oil) section: Injection (Gas), Carbon Black (Gas), Inactive Reduced (Gas), Deep Wells (Oil), and Tertiary Recovery (Oil).
- 4. The data for parishes with less than 10 taxpayers are grouped together in order to protect the confidentiality of each taxpayer's information per R.S. 47:1517(B)(1)(d)(ii). The parishes that are grouped together are: Beauregard, Caddo, Jefferson, Lafayette, St. Tammany, Terrebonne, Vermilion, and Out of State.

Five-Year Revenue Loss

Petroleum Products Tax

Exe	emptions	Number of Taxpayers	Tax Before Exemption	FYE 6-23 Revenue Loss	Tax After Exemption
2.	AVIATION GASOLINE				
	All Other ¹	16	\$160,921	\$160,921	\$0
	Total	16	\$160,921	\$160,921	\$0
4.	FARMERS, FISHERMEN,	AND AIRCRAFT	(Gasoline)		
	This exemption was also	simad by loss th	an 10 taypayare	Thoroforo it is incl	udod in the

This exemption was claimed by less than 10 taxpayers. Therefore, it is included in the
Combined listing at the end of the tax with other exemptions per R.S. 47:1517(B)(1)(d)(ii)
to protect the confidentiality of each taxpayer's information.

	All Other ²	44	\$414,887,120	\$2,073,100	\$412,814,020
	Total	44	\$414,887,120	\$2,073,100	\$412,814,020
6.	DYED DIESEL AND DYED	KEROSENE G	ALLONS REMOVED	FOR NON-HIGHWA	AY PURPOSES
	All Other ³	42	(\$2,696)	\$133,681,704	(\$133,684,400)
	Total	42	(\$2,696)	\$133,681,704	(\$133,684,400)

TIMELY FILING AND PAYMENT BY SUPPLIERS/PERMISSIVE SUPPLIERS (Gasoline)

Exe	mptions	Number of Taxpayers	Tax Before Exemption	FYE 6-23 Revenue Loss	Tax After Exemption
7.	SCHOOL BUS DRIVERS	(Diesel Fuels)			
	Lafayette	13	\$5,558	\$4,168	\$1,390
	St. Tammany	68	\$24,831	\$18,629	\$6,202
	Tangipahoa	23	\$8,831	\$6,624	\$2,207
	All Other ⁴	35	\$144,823	\$108,618	\$36,205
	Total	139	\$184,043	\$138,039	\$46,004
9.	Total UNDYED DIESEL FUELS		, ,	, ,	\$46,004
9.			, ,	, ,	\$46,004 \$0
9.	UNDYED DIESEL FUELS	USED FOR NO	NTAXABLE PURPO	SES	
9.	UNDYED DIESEL FUELS All Other ⁵	25 25	\$646,734 \$646,734	\$646,734 \$646,734	\$0 \$0
	UNDYED DIESEL FUELS All Other ⁵ Total	25 25	\$646,734 \$646,734	\$646,734 \$646,734	\$0 \$0

Footnotes for Petroleum Products Tax

- 1. The data for parishes with less than 10 taxpayers are grouped together in order to protect the confidentiality of each taxpayer's information per R.S. 47:1517(B)(1)(d)(ii). The parishes that are grouped together are: Ascension, Caddo, East Baton Rouge, Jefferson Davis, Lafourche, Lincoln, Madison, Morehouse, Ouachita, Tangipahoa, and Terrebonne.
- 2. The data for parishes with less than 10 taxpayers are grouped together in order to protect the confidentiality of each taxpayer's information per R.S. 47:1517(B)(1)(d)(ii). The parishes that are grouped together are: West Baton Rouge, and Out of State.
- 3. The data for parishes with less than 10 taxpayers are grouped together in order to protect the confidentiality of each taxpayer's information per R.S. 47:1517(B)(1)(d)(ii). The parishes that are grouped together are: Bossier, Caddo, Jefferson, Plaquemines, St. Charles, St. Mary, West Baton Rouge, and Out of State.
- 4. The data for parishes with less than 10 taxpayers are grouped together in order to protect the confidentiality of each taxpayer's information per R.S. 47:1517(B)(1)(d)(ii). The parishes that are grouped together are: Acadia, Allen, Assumption, East Feliciana, Iberia, Jefferson, Livingston, Natchitoches, Pointe Coupee, St. Helena, St. Landry, St. Mary, Washington, West Feliciana, and Winn.
- 5. The data for parishes with less than 10 taxpayers are grouped together in order to protect the confidentiality of each taxpayer's information per R.S. 47:1517(B)(1)(d)(ii). The parishes that are grouped together are: Ascension, East Baton Rouge, Iberia, Jefferson, Rapides, Union, and Out of State.
- 6. The data for parishes with less than 10 taxpayers are grouped together in order to protect the confidentiality of each taxpayer's information per R.S. 47:1517(B)(1)(d)(ii). The parishes that are grouped together are: West Baton Rouge, and Out of State.

Petroleum Products Tax

Exe	mptions	Number of Taxpayers	Tax Before Exemption	FYE 6-23 Revenue Loss	Tax After Exemption	
13.	GASOLINE AND UNDYED DIESEL BROUGHT INTO LOUISIANA IN FUEL SUPPLY TANKS OF INTERSTATE MOTOR FUEL USERS (Inspection Fee)					
	Parish level data is not available for this exemption.					
15.	DIESEL FUELS USED IN OR DISTRIBUTED TO SEAGOING VESSELS					
	This exemption was claimed by less than 10 taxpayers. Therefore, it is included in the Combined listing at the end of the tax with other exemptions per R.S. 47:1517(B)(1)(d)(ii) to protect the confidentiality of each taxpayer's information.					

	to protect the confidentiality of each taxpayer's information.					
16.	EXPORTS OF GASOLINE OR DIESEL FUELS					
	Out of State	70	\$1,672,255	\$578,354	\$1,093,901	
	All Other ¹	34	\$1,504,530	\$312,079	\$1,192,451	
	Total	104	\$3,176,785	\$890,433	\$2,286,352	
17.	GASOLINE AND DIESEL	SALES TO THE	FEDERAL GOVERN	IMENT AND ITS AG	ENCIES	
	All Other ²	13	\$10,114,184	\$4,666,371	\$5,513,357	
	Total	13	\$10,114,184	\$4,666,371	\$5,513,357	

Exer	nptions	Number of Taxpayers	Tax Before Exemption	FYE 6-23 Revenue Loss	Tax After Exemption	
18.	INTERSTATE GASOLINE	AND DIESEL SI	HIPMENTS/EXPORT	rs		
	Out of State	68	\$267,636,522	\$82,453,768	\$185,182,754	
	All Other ³	31	\$240,725,459	\$25,599,940	\$215,125,519	
	Total	99	\$508,361,981	\$108,053,708	\$400,308,273	
	COMBINED ⁴					
	All Other⁵	17	\$11,071	\$568,017	(\$556,946)	
	Total	17	\$11,071	\$568,017	(\$556,946)	

Footnotes for Petroleum Products Tax

- 1. The data for parishes with less than 10 taxpayers are grouped together in order to protect the confidentiality of each taxpayer's information per R.S. 47:1517(B)(1)(d)(ii). The parishes that are grouped together are: Bossier, Caddo, Calcasieu, Claiborne, Concordia, East Baton Rouge, Franklin, Jefferson, Lafayette, Lafourche, Livingston, Natchitoches, Ouachita, Plaquemines, St. Bernard, St. Landry, St. Tammany, Tangipahoa, Union, Washington, and West Baton Rouge.
- 2. The data for parishes with less than 10 taxpayers are grouped together in order to protect the confidentiality of each taxpayer's information per R.S. 47:1517(B)(1)(d)(ii). The parishes that are grouped together are: Bossier, Concordia, East Baton Rouge, West Baton Rouge, West Feliciana, and Out of State.
- 3. The data for parishes with less than 10 taxpayers are grouped together in order to protect the confidentiality of each taxpayer's information per R.S. 47:1517(B)(1)(d)(iii). The parishes that are grouped together are: Bossier, Caddo, Calcasieu, Claiborne, East Baton Rouge, Franklin, Jefferson, Lafayette, Lafourche, Livingston, Natchitoches, Ouachita, Plaquemines, St. Bernard, St. Landry, St. Tammany, Tangipahoa, Union, Washington, and West Baton Rouge.
- 4. The following exemptions are included in this Combined section: Farmers, Fishermen, and Aircraft (Gasoline); and Diesel Fuels Used in or Distributed to Seagoing Vessels.
- 5. The data for parishes with less than 10 taxpayers are grouped together in order to protect the confidentiality of each taxpayer's information per R.S. 47:1517(B)(1)(d)(ii). The parishes that are grouped together are: Jefferson, and Lafourche.

Note: In the Sales Tax section, the parish and number of taxpayers refers to the entities reporting the data, not necessarily the beneficiary of the exemption. The amounts reported for "Tax Before Exemption," "FYE 6-23 Revenue Loss," and "Tax After Exemption" are specific to the transactions upon which each exemption was claimed.

Exe	emptions	Number of Taxpayers	Tax Before Exemption	FYE 6-23 Revenue Loss	Tax After Exemption
5.	ISOLATED OR OCCASION	ONAL SALES OF	TANGIBLE PERSON	AL PROPERTY	
	Out of State	28	\$1,208,987	\$1,208,987	\$0
	All Other ¹	58	\$3,856,169	\$3,856,169	\$0
	Total	86	\$5,065,156	\$5,065,156	\$0
6.	INSTALLATION CHARG	ES ON TANGIBLI	E PERSONAL PROPE	RTY	
	Ascension	17	\$953,402	\$953,402	\$0
	Avoyelles	10	\$117,243	\$117,243	\$0
	Bossier	12	\$210,514	\$210,514	\$0
	Caddo	37	\$774,267	\$774,267	\$0
	Calcasieu	41	\$1,580,232	\$1,580,232	\$0
	East Baton Rouge	97	\$3,765,464	\$3,765,464	\$0
	Iberia	22	\$355,699	\$355,699	\$0
	Jefferson	86	\$2,465,648	\$2,465,648	\$0
	Lafayette	56	\$1,585,227	\$1,585,227	\$0
	Lafourche	11	\$297,205	\$297,205	\$0

Exe	mptions	Number of Taxpayers	Tax Before Exemption	FYE 6-23 Revenue Loss	Tax After Exemption
6.	INSTALLATION CHARGE	S ON TANGIBLE	PERSONAL PROPE	RTY Continued	1
	Livingston	33	\$1,371,025	\$1,371,025	\$0
	Orleans	44	\$746,951	\$746,951	\$0
	Ouachita	20	\$386,235	\$386,235	\$0
	Rapides	28	\$218,063	\$218,063	\$0
	St. Martin	10	\$94,273	\$94,273	\$0
	St. Tammany	55	\$915,226	\$915,226	\$0
	Tangipahoa	22	\$169,242	\$169,242	\$0
	All Other ²	464	\$19,051,797	\$19,051,797	\$0
	Total	1,065	\$35,057,713	\$35,057,713	\$0
8.	INSTALLATION OF BOAF	RD ROADS TO O	ILFIELD OPERATORS	3	
	Out of State	11	\$99,993	\$99,993	\$0
	All Other ³	12	\$196,349	\$196,349	\$0
	Total	23	\$296,342	\$296,342	\$0

- 1. The data for parishes with less than 10 taxpayers are grouped together in order to protect the confidentiality of each taxpayer's information per R.S. 47:1517(B)(1)(d)(ii). The parishes that are grouped together are: Acadia, Ascension, Bossier, Caddo, Calcasieu, Cameron, East Baton Rouge, Grant, Iberia, Iberville, Jefferson, Lafayette, Livingston, Morehouse, Orleans, Ouachita, Rapides, St. Charles, St. Martin, St. Mary, St. Tammany, Tangipahoa, Terrebonne, Vermilion, and Vernon.
- 2. The data for parishes with less than 10 taxpayers are grouped together in order to protect the confidentiality of each taxpayer's information per R.S. 47:1517(B)(1)(d)(ii). The parishes that are grouped together are: Acadia, Assumption, Beauregard, Bienville, Cameron, Concordia, DeSoto, East Feliciana, Franklin, Grant, Iberville, Jackson, Jefferson Davis, LaSalle, Lincoln, Morehouse, Natchitoches, Plaquemines, Pointe Coupee, Richland, St. Bernard, St. Charles, St. Helena, St. James, St. John the Baptist, St. Mary, Tensas, Vermilion, Vernon, Webster, West Baton Rouge, and Out of State.
- 3. The data for parishes with less than 10 taxpayers are grouped together in order to protect the confidentiality of each taxpayer's information per R.S. 47:1517(B)(1)(d)(ii). The parishes that are grouped together are: Ascension, Bossier, Caddo, Calcasieu, East Baton Rouge, Iberia, Jefferson, Orleans, and St. Martin.

Sales Tax

Exemptions	Number of Taxpayers	Tax Before Exemption	FYE 6-23 Revenue Loss	Tax After Exemption
9. MANUFACTURERS REBA		•	nevellue Loss	Exemption
Acadia	802	\$56,375	\$56,375	\$0
Allen	254	\$19,234	\$19,234	\$0
Ascension	1,764	\$122,516	\$122,516	\$0
Assumption	308	\$20,162	\$20,162	\$0
Avoyelles	484	\$31,285	\$31,285	\$0
Beauregard	561	\$41,453	\$41,453	\$0
Bienville	120	\$9,537	\$9,537	\$0
Bossier	1,685	\$153,850	\$153,850	\$0
Caddo	2,181	\$141,693	\$141,693	\$0
Calcasieu	2,768	\$200,483	\$200,483	\$0
Caldwell	89	\$5,562	\$5,562	\$0
Cameron	153	\$10,594	\$10,594	\$0
Catahoula	97	\$6,758	\$6,758	\$0
Claiborne	133	\$8,526	\$8,526	\$0
Concordia	151	\$10,919	\$10,919	\$0
DeSoto	415	\$32,654	\$32,654	\$0
East Baton Rouge	3,978	\$279,016	\$279,016	\$0
East Carroll	58	\$3,934	\$3,934	\$0
East Feliciana	191	\$14,311	\$14,311	\$0
Evangeline	370	\$26,837	\$26,837	\$0
Franklin	283	\$18,225	\$18,225	\$0
Grant	224	\$14,991	\$14,991	\$0
Iberia	688	\$49,850	\$49,850	\$0
Iberville	370	\$25,875	\$25,875	\$0
Jackson	137	\$9,375	\$9,375	\$0
Jefferson	4,024	\$265,202	\$265,202	\$0
Jefferson Davis	433	\$30,947	\$30,947	\$0
Lafayette	3,267	\$234,662	\$234,662	\$0
Lafourche	1,437	\$91,281	\$91,281	\$0
LaSalle	173	\$14,118	\$14,118	\$0
Lincoln	357	\$24,374	\$24,374	\$0
Livingston	1,733	\$187,852	\$187,852	\$0

Exemptions	Number of Taxpayers	Tax Before Exemption	FYE 6-23 Revenue Loss	Tax After Exemption
9. MANUFACTURERS REBA	ATES ON NEW I	MOTOR VEHICLES	Continued	
Madison	60	\$5,585	\$5,585	\$0
Morehouse	164	\$9,878	\$9,878	\$0
Natchitoches	347	\$22,985	\$22,985	\$0
Orleans	1,815	\$119,192	\$119,192	\$0
Ouachita	1,245	\$82,338	\$82,338	\$0
Plaquemines	312	\$21,278	\$21,278	\$0
Pointe Coupee	342	\$23,955	\$23,955	\$0
Rapides	1,338	\$82,327	\$82,327	\$0
Red River	112	\$7,516	\$7,516	\$0
Richland	244	\$16,001	\$16,001	\$0
Sabine	334	\$22,968	\$22,968	\$0
St. Bernard	395	\$24,738	\$24,738	\$0
St. Charles	725	\$47,271	\$47,271	\$0
St. Helena	79	\$49,323	\$49,323	\$0
St. James	290	\$18,720	\$18,720	\$0
St. John the Baptist	406	\$26,336	\$26,336	\$0
St. Landry	810	\$60,869	\$60,869	\$0
St. Martin	726	\$55,533	\$55,533	\$0
St. Mary	476	\$34,916	\$34,916	\$0
St. Tammany	3,351	\$206,651	\$206,651	\$0
Tangipahoa	1,366	\$91,241	\$91,241	\$0
Tensas	38	\$2,676	\$2,676	\$0
Terrebonne	1,669	\$106,970	\$106,970	\$0
Union	200	\$12,447	\$12,447	\$0
Vermilion	689	\$94,320	\$94,320	\$0
Vernon	674	\$45,575	\$45,575	\$0
Washington	338	\$20,504	\$20,504	\$0
Webster	338	\$23,653	\$23,653	\$0
West Baton Rouge	383	\$25,028	\$25,028	\$0
West Carroll	119	\$8,134	\$8,134	\$0
West Feliciana	125	\$8,338	\$8,338	\$0
Winn	126	\$8,885	\$8,885	\$0
Total	49,324	\$3,548,602	\$3,548,602	\$0

[540]

Exemption	ns	Number of Taxpayers	Tax Before Exemption	FYE 6-23 Revenue Loss	Tax After Exemption
11. PURC	CHASES OF MANUF	ACTURING MA	CHINERY AND EQUIP	MENT ¹	
Asce	nsion	14	\$62,122	\$62,122	\$0
Cadd	lo	22	\$207,800	\$207,800	\$0
Calca	asieu	22	\$534,062	\$534,062	\$0
East	Baton Rouge	39	\$2,203,305	\$2,203,305	\$0
Iberia	a	10	\$25,114	\$25,114	\$0
Jeffei	rson	34	\$48,737	\$48,737	\$0
Lafay	vette	25	\$106,693	\$106,693	\$0
Orlea	ans	22	\$31,481	\$31,481	\$0
Ouac	hita	11	\$3,043,397	\$3,043,397	\$0
St. Ta	ammany	14	\$22,537	\$22,537	\$0
Out c	of State	86	\$4,955,916	\$4,955,916	\$0
All O	ther ²	139	\$10,569,429	\$10,569,429	\$0
Total		438	\$21,810,593	\$21,810,593	\$0

2.	PURCHASES OF CERTAIN MACHINERY AND EQUIPMENT USED TO PRODUCE A NEWS PUBLICATION
	This exemption is included in number 11.

Exe	mptions	Number of Taxpayers	Tax Before Exemption	FYE 6-23 Revenue Loss	Tax After Exemption
13.	PURCHASES OF ELECTION PRODUCTS MANUFACTU			PAPER OR WOOD	
	This exemption is include	ded in number	107.		
14.	PURCHASES OF CONSU	MABLES BY PA	PER AND WOOD MA	NUFACTURERS A	ND LOGGERS
	Out of State	25	\$50,859,748	\$50,859,748	\$0
	All Other ³	51	\$936,325	\$936,325	\$0
	Total	76	\$51,796,073	\$51,796,073	\$0
17.	RENTALS OR LEASES O	F CERTAIN OIL	FIELD PROPERTY TO	BE RE-LEASED (OR RE-RENTED
	Lafayette	16	\$1,568,862	\$1,568,862	\$0
	Out of State	14	\$183,864	\$183,864	\$0
	All Other⁴	32	\$648,961	\$648,961	\$0
	Total	62	\$2,401,687	\$2,401,687	\$0
18.	CERTAIN TRANSACTIONS INVOLVING THE CONSTRUCTION OR OVERHAUL OF U.S. NAVY VESSELS				
	Out of State	10	\$3,324,478	\$3,324,478	\$0
	All Other ⁵	6	\$58,493	\$58,493	\$0
	Total	16	\$3,382,971	\$3,382,971	\$0

- 1. This includes the revenue loss for purchases of manufacturing machinery and equipment; purchases of certain machinery and equipment used to produce a news publication; purchases by motor vehicle manufacturers; and purchases by glass manufacturers.
- 2. The data for parishes with less than 10 taxpayers are grouped together in order to protect the confidentiality of each taxpayer's information per R.S. 47:1517(B)(1)(d)(ii). The parishes that are grouped together are: Acadia, Allen, Assumption, Avoyelles, Beauregard, Bienville, Bossier, Caldwell, Cameron, Catahoula, DeSoto, Franklin, Iberville, Jefferson Davis, Lafourche, LaSalle, Lincoln, Livingston, Natchitoches, Plaquemines, Pointe Coupee, Rapides, Sabine, St. James, St. James, St. James, St. James, St. Landry, St. Mary, Tangipahoa, Union, Vermilion, Vernon, Washington, Webster, West Baton Rouge, West Feliciana, and Winn.
- 3. The data for parishes with less than 10 taxpayers are grouped together in order to protect the confidentiality of each taxpayer's information per R.S. 47:1517(B)(1)(d)(ii). The parishes that are grouped together are: Acadia, Ascension, Avoyelles, Beauregard, Bossier, Caddo, Calcasieu, DeSoto, East Baton Rouge, East Feliciana, Grant, Jackson, Jefferson, Lafourche, Lincoln, Livingston, Morehouse, Natchitoches, Orleans, Ouachita, Rapides, Sabine, St. Mary, St. Tammany, Tangipahoa, Terrebonne, Vernon, West Baton Rouge, and Winn.
- 4. The data for parishes with less than 10 taxpayers are grouped together in order to protect the confidentiality of each taxpayer's information per R.S. 47:1517(B)(1)(d)(ii). The parishes that are grouped together are: Ascension, Bossier, Calcasieu, East Baton Rouge, Iberia, Jefferson, Lafourche, Ouachita, Pointe Coupee, Rapides, St. Martin, St. Mary, Terrebonne, and Vermilion.
- 5. The data for parishes with less than 10 taxpayers are grouped together in order to protect the confidentiality of each taxpayer's information per R.S. 47:1517(B)(1)(d)(ii). The parishes that are grouped together are: Ascension, Assumption, Jefferson, Lafayette, and Terrebonne.

Exe	mptions	Number of Taxpayers	Tax Before Exemption	FYE 6-23 Revenue Loss	Tax After Exemption
20.	PURCHASES, LEASES, A	ND SALES OF	SERVICES BY FREE	HOSPITALS	
	Jefferson	11	\$35,468	\$35,468	\$0
	Out of State	37	\$481,681	\$481,681	\$0
	All Other ¹	34	\$1,340,402	\$1,340,402	\$0
	Total	82	\$1,857,551	\$1,857,551	\$0
21.	CERTAIN EDUCATIONAL INSTRUCTION	MATERIALS AI	ND EQUIPMENT USE	D FOR CLASSROO	DM
	East Baton Rouge	13	\$12,581	\$12,581	\$0
	Out of State	33	\$383,578	\$383,578	\$0
	All Other ²	44	\$184,699	\$184,699	\$0
	Total	90	\$580,858	\$580,858	\$0
26.	LEASES OR RENTALS BY SHORT-TERM EQUIPMENT RENTAL DEALERS FOR RE-LEASE OR RE-RENTAL				
	Out of State	12	\$38,142	\$38,142	\$0
	All Other ³	23	\$54,110	\$54,110	\$0

35

\$92,252

\$92,252

Exemptions		Number of Taxpayers	Tax Before Exemption	FYE 6-23 Revenue Loss	Tax After Exemption
27.	PURCHASES BY REGION	NALLY ACCRED	ITED INDEPENDENT	EDUCATIONAL IN	STITUTIONS
	East Baton Rouge	19	\$26,662	\$26,662	\$0
	Jefferson	36	\$47,090	\$47,090	\$0
	Orleans	48	\$646,411	\$646,411	\$0
	St. Tammany	13	\$16,533	\$16,533	\$0
	Out of State	31	\$32,257	\$32,257	\$0
	All Other ⁴	51	\$138,034	\$138,034	\$0
	Total	198	\$906,987	\$906,987	\$0

Footnotes for Sales Tax

Total

1. The data for parishes with less than 10 taxpayers are grouped together in order to protect the confidentiality of each taxpayer's information per R.S. 47:1517(B)(1)(d)(ii). The parishes that are grouped together are: Ascension, Assumption, Bossier, Caddo, East Baton Rouge, Grant, Jefferson Davis, Lafourche, Livingston, Orleans, Ouachita, Rapides, St. Bernard, St. Tammany, Tangipahoa, and Terrebonne.

\$0

- 2. The data for parishes with less than 10 taxpayers are grouped together in order to protect the confidentiality of each taxpayer's information per R.S. 47:1517(B)(1)(d)(ii). The parishes that are grouped together are: Ascension, Avoyelles, Beauregard, Bossier, Caddo, Calcasieu, Concordia, East Carroll, Iberville, Jefferson, Jefferson Davis, Lafayette, Lafourche, Livingston, Orleans, St. Bernard, St. John the Baptist, St. Martin, St. Tammany, Tangipahoa, Terrebonne, and Webster.
- 3. The data for parishes with less than 10 taxpayers are grouped together in order to protect the confidentiality of each taxpayer's information per R.S. 47:1517(B)(1)(d)(ii). The parishes that are grouped together are: Ascension, Bossier, Calcasieu, East Baton Rouge, Iberia, Jefferson, Lafayette, Lafourche, Orleans, Ouachita, Pointe Coupee, St. Martin, St. Tammany, and Terrebonne.
- 4. The data for parishes with less than 10 taxpayers are grouped together in order to protect the confidentiality of each taxpayer's information per R.S. 47:1517(B)(1)(d)(ii). The parishes that are grouped together are: Ascension, Caddo, Calcasieu, Caldwell, DeSoto, Iberia, Iberville, Lafayette, Lafourche, Lincoln, Livingston, Ouachita, Rapides, St. Charles, St. Mary, Tangipahoa, Terrebonne, and West Baton Rouge.

Exemptions	Number of Taxpayers	Tax Before Exemption	FYE 6-23 Revenue Loss	Tax After Exemption
28. PURCHASES BY STATE		•		
Acadia	143	\$2,080,299	\$2,080,299	\$0
Allen	110	\$140,682	\$140,682	\$0
Ascension	253	\$2,722,631	\$2,722,631	\$0
Assumption	59	\$196,543	\$196,543	\$0
Avoyelles	170	\$883,477	\$883,477	\$0
Beauregard	179	\$282,121	\$282,121	\$0
Bienville	59	\$135,914	\$135,914	\$0
Bossier	535	\$6,360,856	\$6,360,856	\$0
Caddo	714	\$8,356,707	\$8,356,707	\$0
Calcasieu	637	\$3,703,104	\$3,703,104	\$0
Caldwell	28	\$366,515	\$366,515	\$0
Cameron	59	\$69,243	\$69,243	\$0
Catahoula	54	\$410,400	\$410,400	\$0
Claiborne	34	\$53,094	\$53,094	\$0
Concordia	23	\$9,110	\$9,110	\$0
DeSoto	68	\$75,670	\$75,670	\$0
East Baton Rouge	6,782	\$21,101,652	\$21,101,652	\$0
East Carroll	33	\$146,292	\$146,292	\$0
East Feliciana	79	\$179,761	\$179,761	\$0
Evangeline	129	\$965,624	\$965,624	\$0
Franklin	39	\$19,730	\$19,730	\$0
Grant	57	\$118,987	\$118,987	\$0
Iberia	264	\$5,957,947	\$5,957,947	\$0
Iberville	133	\$679,345	\$679,345	\$0
Jackson	53	\$112,450	\$112,450	\$0
Jefferson	1,117	\$49,943,617	\$49,943,617	\$0
Jefferson Davis	117	\$522,976	\$522,976	\$0
Lafayette	724	\$12,897,985	\$12,897,985	\$0
Lafourche	208	\$23,782,385	\$23,782,385	\$0
LaSalle	55	\$6,891,508	\$6,891,508	\$0
Lincoln	155	\$1,301,495	\$1,301,495	\$0
Livingston	327	\$4,367,931	\$4,367,931	\$0
Madison	38	\$2,568,790	\$2,568,790	\$0
Morehouse	57	\$328,664	\$328,664	\$0
Natchitoches	123	\$924,003	\$924,003	\$0
Orleans	766	\$181,480	\$181,480	\$0

		Number of	Tax Before	FYE 6-23	Tax After
Exem	ptions	Taxpayers	Exemption	Revenue Loss	Exemption
	PURCHASES BY STATE A		•		
	Ouachita	393	\$652,788	\$652,788	\$0
	Plaquemines	139	\$1,092,610	\$1,092,610	\$0
	Pointe Coupee	63	\$258,891	\$258,891	\$0
	Rapides	543	\$8,812,603	\$8,812,603	\$0
	Red River	42	\$457,614	\$457,614	\$0
	Richland	65	\$281,923	\$281,923	\$0
	Sabine	128	\$740,115	\$740,115	\$0
	St. Bernard	93	\$130,958	\$130,958	\$0
	St. Charles	126	\$1,892,621	\$1,892,621	\$0
	St. Helena	44	\$29,906	\$29,906	\$0
	St. James	71	\$235,298	\$235,298	\$0
	St. John the Baptist	81	\$147,391	\$147,391	\$0
	St. Landry	277	\$2,706,034	\$2,706,034	\$0
	St. Martin	137	\$614,323	\$614,323	\$0
	St. Mary	214	\$3,591,732	\$3,591,732	\$0
	St. Tammany	750	\$6,194,233	\$6,194,233	\$0
	Tangipahoa	521	\$4,081,543	\$4,081,543	\$0
	Tensas	11	\$7,241	\$7,241	\$0
	Terrebonne	383	\$3,503,387	\$3,503,387	\$0
	Union	149	\$123,128	\$123,128	\$0
	Vermilion	145	\$771,191	\$771,191	\$0
	Vernon	568	\$3,097,108	\$3,097,108	\$0
	Washington	136	\$1,586,674	\$1,586,674	\$0
,	Webster	83	\$35,700	\$35,700	\$0
,	West Baton Rouge	205	\$2,005,814	\$2,005,814	\$0
,	West Carroll	34	\$38,142	\$38,142	\$0
,	West Feliciana	72	\$478,324	\$478,324	\$0
,	Winn	48	\$385,453	\$385,453	\$0
	Out of State	2,089	\$240,924,573	\$240,924,573	\$0
	Total	21,991	\$443,716,306	\$443,716,306	\$0
31.	PURCHASES BY NONPR	OFIT ENTITIES	THAT SELL DONATE	D GOODS	
	Jefferson	12	\$423,964	\$423,964	\$0
	Out of State	49	\$2,021,635	\$2,021,635	\$0
	All Other ²	93	\$1,311,594	\$1,311,594	\$0
	Total	154	\$3,757,193	\$3,757,193	\$0

- 1. This includes the revenue loss for purchases by state and local governments; and sales to the United States government and its agencies.
- 2. The data for parishes with less than 10 taxpayers are grouped together in order to protect the confidentiality of each taxpayer's information per R.S. 47:1517(B)(1)(d)(ii). The parishes that are grouped together are:
 Ascension, Avoyelles, Beauregard, Bossier, Caddo, Calcasieu, Concordia, DeSoto, East Feliciana, Franklin, Grant, Iberia, Jefferson, Lafayette, Lafourche, Lincoln, Livingston, Orleans, Ouachita, Rapides, St. Bernard, St.
 Charles, St. James, St. Martin, St. Mary, St. Tammany, Tangipahoa, Terrebonne, Vermilion, Webster, West Baton Rouge, and West Felician

Exemptions	Number of Taxpayers	Tax Before Exemption	FYE 6-23 Revenue Loss	Tax After Exemption
32. PURCHASES OF AUTOM	OBILES FOR LI	ASE OR RENTAL	ı	
Acadia	160	\$265,338	\$265,338	\$0
Allen	67	\$102,441	\$102,441	\$0
Ascension	1,284	\$2,694,554	\$2,694,554	\$0
Assumption	29	\$49,902	\$49,902	\$0
Avoyelles	124	\$224,395	\$224,395	\$0
Beauregard	52	\$68,004	\$68,004	\$0
Bienville	48	\$106,031	\$106,031	\$0
Bossier	782	\$1,333,477	\$1,333,477	\$0
Caddo	7,712	\$9,414,715	\$9,414,715	\$0
Calcasieu	1,485	\$2,347,542	\$2,347,542	\$0
Cameron	116	\$217,648	\$217,648	\$0
Catahoula	14	\$27,543	\$27,543	\$0
Claiborne	154	\$370,057	\$370,057	\$0
Concordia	90	\$159,118	\$159,118	\$0
Desota	146	\$288,951	\$288,951	\$0
East Baton Rouge	4,847	\$9,326,390	\$9,326,390	\$0
East Carroll	32	\$30,664	\$30,664	\$0
East Feliciana	34	\$72,511	\$72,511	\$0
Evangeline	73	\$102,299	\$102,299	\$0
Franklin	68	\$116,999	\$116,999	\$0
Grant	24	\$21,606	\$21,606	\$0
Iberia	461	\$748,242	\$748,242	\$0
Iberville	119	\$224,291	\$224,291	\$0
Jackson	43	\$72,730	\$72,730	\$0
Jefferson	20,423	\$15,766,454	\$15,766,454	\$0
Jefferson Davis	86	\$152,010	\$152,010	\$0
Lafayette	2,796	\$4,741,340	\$4,741,340	\$0
Lafourche	299	\$517,298	\$517,298	\$0
LaSalle	30	\$55,767	\$55,767	\$0
Lincoln	161	\$299,735	\$299,735	\$0
Livingston	668	\$1,375,193	\$1,375,193	\$0
Madison	26	\$33,878	\$33,878	\$0

Exemptions	Number of Taxpayers	Tax Before Exemption	FYE 6-23 Revenue Loss	Tax After Exemption
32. PURCHASES OF AUTOM	OBILES FOR LI	EASE OR RENTAL	Continued	
Morehouse	50	\$63,926	\$63,926	\$0
Natchitoches	153	\$259,313	\$259,313	\$0
Orleans	1,826	\$3,863,215	\$3,863,215	\$0
Ouachita	764	\$1,349,045	\$1,349,045	\$0
Plaquemines	154	\$338,843	\$338,843	\$0
Pointe Coupee	92	\$196,941	\$196,941	\$0
Rapides	543	\$1,010,039	\$1,010,039	\$0
Red River	29	\$42,187	\$42,187	\$0
Richland	87	\$169,935	\$169,935	\$0
Sabine	63	\$67,120	\$67,120	\$0
St. Bernard	86	\$167,527	\$167,527	\$0
St. Charles	468	\$884,842	\$884,842	\$0
St. Helena	23	\$32,635	\$32,635	\$0
St. James	29	\$48,031	\$48,031	\$0
St. John the Baptist	187	\$350,715	\$350,715	\$0
St. Landry	223	\$303,487	\$303,487	\$0
St. Martin	181	\$348,169	\$348,169	\$0
St. Mary	173	\$330,933	\$330,933	\$0
St. Tammany	1,673	\$3,017,885	\$3,017,885	\$0
Tangipahoa	507	\$857,763	\$857,763	\$0
Terrebonne	744	\$1,467,505	\$1,467,505	\$0
Union	110	\$150,069	\$150,069	\$0
Vermilion	210	\$328,227	\$328,227	\$0
Vernon	118	\$144,212	\$144,212	\$0
Washington	107	\$128,624	\$128,624	\$0
Webster	206	\$351,319	\$351,319	\$0
West Baton Rouge	138	\$277,834	\$277,834	\$0
West Carroll	15	\$25,243	\$25,243	\$0
West Feliciana	27	\$72,222	\$72,222	\$0
Winn	43	\$100,883	\$100,883	\$0
All Other ¹	21	\$41,897	\$41,897	\$0
Total	51,503	\$68,117,709	\$68,117,709	\$0

1. The data for parishes with less than 10 taxpayers are grouped together in order to protect the confidentiality of each taxpayer's information per R.S. 47:1517(B)(1)(d)(ii). The parishes that are grouped together are: Caldwell and Tensas.

Exe	mptions	Number of Taxpayers	Tax Before Exemption	FYE 6-23 Revenue Loss	Tax After Exemption	
33.	SALES OF MARIJUANA	FOR THERAPEU	TIC USE			
	This exemption was claimed by less than 10 taxpayers. Therefore, it is included in the Combined listing at the end of the tax with other exemptions per R.S. 47:1517(B)(1)(d)(ii) to protect the confidentiality of each taxpayer's information.					
34.	PURCHASES OF TANGIE	BLE PERSONAL	PROPERTY FOR LE	ASE OR RENTAL		

34.	PURCHASES OF TANGIB	LE PERSONAL	PROPERTY FOR LEA	ASE OR RENTAL	
	Ascension	24	\$218,532	\$218,532	\$0
	Caddo	30	\$1,533,371	\$1,533,371	\$0
	Calcasieu	24	\$8,393,381	\$8,393,381	\$0
	East Baton Rouge	51	\$2,254,008	\$2,254,008	\$0
	Iberia	15	\$1,598,425	\$1,598,425	\$0
	Jefferson	49	\$1,056,154	\$1,056,154	\$0
	Lafayette	45	\$431,378	\$431,378	\$0
	Orleans	28	\$761,791	\$761,791	\$0
	Ouachita	18	\$146,204	\$146,204	\$0
	Rapides	13	\$385,184	\$385,184	\$0
	St. Martin	12	\$219,295	\$219,295	\$0
	St. Mary	11	\$210,805	\$210,805	\$0
	St. Tammany	20	\$714,727	\$714,727	\$0
	Tangipahoa	15	\$49,036	\$49,036	\$0
	Terrebonne	21	\$319,840	\$319,840	\$0
	Out of State	235	\$7,345,349	\$7,345,349	\$0
	All Other ¹	118	\$13,504,708	\$13,504,708	\$0
	Total	729	\$39,142,188	\$39,142,188	\$0

Exer	mptions	Number of Taxpayers	Tax Before Exemption	FYE 6-23 Revenue Loss	Tax After Exemption	
35.	NATURAL GAS USED IN THE PRODUCTION OF IRON					
This exemption is included in number 107.						

36. ELECTRICITY FOR CHLOR-ALKALI MANUFACTURING PROCESS

This exemption was claimed by less than 10 taxpayers. Therefore, it is included in the Combined listing at the end of the tax with other exemptions per R.S. 47:1517(B)(1)(d)(ii) to protect the confidentiality of each taxpayer's information.

37.	SALES OF HUMAN-1155	UE I NANSPLAN	113		
	All Other ²	16	\$2,883,612	\$2,883,612	\$0
	Total	16	\$2,883,612	\$2,883,612	\$0
38.	SALES OF RAW AGRICULTURAL COMMODITIES				
	Out of State	30	\$1,069,507	\$1,069,507	\$0
	All Other ³	100	\$6,783,361	\$6,783,361	\$0
	Total	130	\$7,852,868	\$7,852,868	\$0

39. SALES TO THE UNITED STATES GOVERNMENT AND ITS AGENCIES This exemption is included in number 28.

40. SALES OF FOOD ITEMS BY YOUTH ORGANIZATIONS

CALES OF HUMANITISSUE TRANSPLANTS

This exemption was claimed by less than 10 taxpayers. Therefore, it is included in the Combined listing at the end of the tax with other exemptions per R.S. 47:1517(B)(1)(d) (ii) to protect the confidentiality of each taxpayer's information.

- 1. The data for parishes with less than 10 taxpayers are grouped together in order to protect the confidentiality of each taxpayer's information per R.S. 47:1517(B)(1)(d)(ii). The parishes that are grouped together are: Acadia, Allen, Assumption, Avoyelles, Bienville, Bossier, Caldwell, Catahoula, Claiborne, Concordia, DeSoto, East Carroll, East Feliciana, Evangeline, Franklin, Grant, Iberville, Jackson, Jefferson Davis, Lafourche, LaSalle, Lincoln, Livingston, Morehouse, Natchitoches, Plaquemines, Pointe Coupee, Richland, Sabine, St. Charles, St. Helena, St. James, St. John the Baptist, St. Landry, Union, Vermilion, Vernon, Washington, Webster, West Baton Rouge, West Carroll, and West Feliciana.
- 2. The data for parishes with less than 10 taxpayers are grouped together in order to protect the confidentiality of each taxpayer's information per R.S. 47:1517(B)(1)(d)(ii). The parishes that are grouped together are: Beauregard, Caddo, Calcasieu, East Baton Rouge, Jefferson, Lafayette, Morehouse, Orleans, Terrebonne, and Out of State.
- 3. The data for parishes with less than 10 taxpayers are grouped together in order to protect the confidentiality of each taxpayer's information per R.S. 47:1517(B)(1)(d)(ii). The parishes that are grouped together are: Acadia, Ascension, Assumption, Avoyelles, Beauregard, Bienville, Bossier, Caddo, Calcasieu, Caldwell, DeSoto, East Baton Rouge, East Carroll, East Feliciana, Franklin, Grant, Iberia, Iberville, Jackson, Jefferson Davis, Lafayette, Lafourche, LaSalle, Lincoln, Livingston, Natchitoches, Orleans, Ouachita, Pointe Coupee, Rapides, Red River, Richland, St. Helena, St. James, St. Martin, St. Mary, St. Tammany, Tangipahoa, Vermilion, Webster, and Winn.

Exe	mptions	Number of Taxpayers	Tax Before Exemption	FYE 6-23 Revenue Loss	Tax After Exemption
41.	PURCHASES OF NEW	OR USED SCHOO	L BUSES		
	East Baton Rouge	33	\$129,445	\$129,445	\$0
	Orleans	22	\$67,055	\$67,055	\$0
	All Other ¹	19	\$85,957	\$85,957	\$0
	Total	74	\$282,457	\$282,457	\$0
42.	TANGIBLE PERSONAL	PROPERTY SOL	D OR DONATED TO F	OOD BANKS	
	All Other ²	14	\$11,973	\$11,973	\$0
	Total	14	\$11,973	\$11,973	\$0
44.	CERTAIN AIRCRAFT ASSEMBLED IN LOUISIANA				

This exemption was claimed by less than 10 taxpayers. Therefore, it is included in the
Combined listing at the end of the tax with other exemptions per R.S. 47:1517(B)(1)(d)(ii)
to protect the confidentiality of each taxpayer's information.

46. PURCHASES OF EQUIP	PURCHASES OF EQUIPMENT BY BONA FIDE VOLUNTEER AND PUBLIC FIRE DEPARTMENTS					
All Other ³	16	\$108,247	\$108,247	\$0		
Total	16	\$108,247	\$108,247	\$0		

49. PURCHASES OF BUTANE, PROPANE, AND LIQUEFIED PETROLEUM GAS BY RESIDENTIAL CONSUMERS

This exemption is included in number 216.

Exe	mptions	Number of Taxpayers	Tax Before Exemption	FYE 6-23 Revenue Loss	Tax After Exemption	
51.	NATURAL GAS HELD, USED, OR CONSUMED IN PROVIDING NATURAL GAS STORAGE SERVICES OR OPERATING NATURAL GAS STORAGE FACILITIES					
	This exemption is included in number 107.					
52	DURCHASES BY A DRIVE	ATE POSTSECON	NDARY ACADEMIC I	DEGREE-GRANTIN	G INSTITUTION	

52. PURCHASES BY A PRIVA	PURCHASES BY A PRIVATE POSTSECONDARY ACADEMIC DEGREE-GRANTING INSTITUTION						
All Other⁴	32	\$620,913	\$620,913	\$0			
Total	32	\$620,913	\$620,913	\$0			

53. PURCHASES OF FOOD ITEMS FOR SCHOOL LUNCH OR BREAKFAST PROGRAMS BY NONPUBLIC ELEMENTARY OR SECONDARY SCHOOLS

This exemption is included in number 119.

58.	ARTICLES TRADED IN ON TANGIBLE PERSONAL PROPERTY					
	All Other⁵	27	\$841,784	\$841,784	\$0	
	Total	27	\$841,784	\$841,784	\$0	

59. FIRST \$50,000 OF NEW FARM EQUIPMENT USED IN POULTRY PRODUCTION

This exemption is included in number 147.

61. ADMISSIONS CHARGES TO ATHLETIC OR ENTERTAINMENT EVENTS OF COLLEGES AND UNIVERSITIES⁶

This exemption was claimed by less than 10 taxpayers. Therefore, it is included in the Combined listing at the end of the tax with other exemptions per R.S. 47:1517(B)(1)(d)(ii) to protect the confidentiality of each taxpayer's information.

- 1. The data for parishes with less than 10 taxpayers are grouped together in order to protect the confidentiality of each taxpayer's information per R.S. 47:1517(B)(1)(d)(ii). The parishes that are grouped together are: Calcasieu, Lafayette, Natchitoches, Plaquemines, Tangipahoa, and West Baton Rouge.
- 2. The data for parishes with less than 10 taxpayers are grouped together in order to protect the confidentiality of each taxpayer's information per R.S. 47:1517(B)(1)(d)(ii). The parishes that are grouped together are: Ascension, Caddo, East Baton Rouge, Jefferson, St. Charles, Terrebonne, Webster, and Out of State.
- 3. The data for parishes with less than 10 taxpayers are grouped together in order to protect the confidentiality of each taxpayer's information per R.S. 47:1517(B)(1)(d)(ii). The parishes that are grouped together are: Acadia, Ascension, Calcasieu, Lafayette, Livingston, Ouachita, St. Charles, St. Tammany, Terrebonne, Vermilion, and Out of State.
- 4. The data for parishes with less than 10 taxpayers are grouped together in order to protect the confidentiality of each taxpayer's information per R.S. 47:1517(B)(1)(d)(ii). The parishes that are grouped together are: Beauregard, Caddo, Calcasieu, East Baton Rouge, Jefferson, Lafayette, Orleans, and Out of State.
- 5. The data for parishes with less than 10 taxpayers are grouped together in order to protect the confidentiality of each taxpayer's information per R.S. 47:1517(B)(1)(d)(ii). The parishes that are grouped together are: Bossier, Calcasieu, East Baton Rouge, Jefferson, Lafayette, Lafourche, Richland, St. Charles, St. Martin, St. Tammany, Tangipahoa, Terrebonne, Webster, and Out of State.
- 6. The data for this exemption was reported by the individuals and/or businesses who claimed the exemption. The parish and number of taxpayers represents the actual beneficiaries of the exemption.

Exe	mptions	Number of Taxpayers	Tax Before Exemption	FYE 6-23 Revenue Loss	Tax After Exemption			
62.	ADMISSIONS CHARGES TO ATHLETIC OR ENTERTAINMENT EVENTS OF ELEMENTARY AND SECONDARY SCHOOLS ¹							
	All Other ²	35	\$410,677	\$410,677	\$0			
	Total	35	\$410,677	\$410,677	\$0			
63.	MEMBERSHIP FEES OR	DUES OF NONE	PROFIT OR CIVIC OR	GANIZATIONS ¹				
	All Other ³	33	\$87,245	\$87,245	\$0			
	Total	33	\$87,245	\$87,245	\$0			
65.	ADMISSIONS TO PLACE	S OF AMUSEME	ENT AT CAMP AND RE	ETREAT FACILITIE	S			
	All Other ⁴	20	\$13,034	\$13,034	\$0			
	Total	20	\$13,034	\$13,034	\$0			

Exer	nptions	Number of Taxpayers	Tax Before Exemption	FYE 6-23 Revenue Loss	Tax After Exemption
66.	REPAIR SERVICES PERF EXPORTED ¹	ORMED IN LOU	JISIANA WHEN THE F	REPAIRED PROPE	RTY IS
	Out of State	16	\$182,130	\$182,130	\$0
	All Other⁵	63	\$3,313,607	\$3,313,607	\$0
	Total	79	\$3,495,737	\$3,495,737	\$0
67.	REPAIRS, RENOVATIONS	, OR CONVERS	SIONS OF DRILLING I	RIGS	
	Iberia	11	\$1,028,564	\$1,028,564	\$0
	Lafayette	31	\$2,208,995	\$2,208,995	\$0
	Terrebonne	11	\$3,362,127	\$3,362,127	\$0
	Out of State	30	\$4,388,937	\$4,388,937	\$0
	All Other ⁶	42	\$3,008,059	\$3,008,059	\$0
	Total	125	\$13,996,682	\$13,996,682	\$0

- 1. The data for this exemption was reported by the individuals and/or businesses who claimed the exemption. The parish and number of taxpayers represents the actual beneficiaries of the exemption.
- 2. The data for parishes with less than 10 taxpayers are grouped together in order to protect the confidentiality of each taxpayer's information per R.S. 47:1517(B)(1)(d)(ii). The parishes that are grouped together are: Ascension, Caddo, Calcasieu, Concordia, East Baton Rouge, Franklin, Grant, Iberia, Jefferson Davis, Lafayette, Lafourche, LaSalle, Orleans, Ouachita, Pointe Coupee, Rapides, St. Charles, St. Martin, St. Tammany, Terrebonne, Vermilion, Webster, and Out of State.
- 3. The data for parishes with less than 10 taxpayers are grouped together in order to protect the confidentiality of each taxpayer's information per R.S. 47:1517(B)(1)(d)(ii). The parishes that are grouped together are: Beauregard, Caddo, Calcasieu, DeSoto, East Baton Rouge, Jefferson, Lafayette, Lincoln, Natchitoches, Orleans, Ouachita, Rapides, St. Tammany, Tangipahoa, Vermilion, Webster, and Out of State.
- 4. The data for parishes with less than 10 taxpayers are grouped together in order to protect the confidentiality of each taxpayer's information per R.S. 47:1517(B)(1)(d)(ii). The parishes that are grouped together are: Bossier, East Baton Rouge, Jefferson, Lincoln, Livingston, Orleans, Rapides, St. James, St. Tammany, and Terrebonne.
- 5. The data for parishes with less than 10 taxpayers are grouped together in order to protect the confidentiality of each taxpayer's information per R.S. 47:1517(B)(1)(d)(ii). The parishes that are grouped together are: Acadia, Ascension, Bossier, Caddo, Calcasieu, East Baton Rouge, Grant, Iberia, Iberville, Jefferson, Lafayette, Lafourche, Natchitoches, Orleans, Ouachita, Plaquemines, Pointe Coupee, St. Martin, St. Mary, St. Tammany, Terrebonne, Webster, and West Baton Rouge.
- 6. The data for parishes with less than 10 taxpayers are grouped together in order to protect the confidentiality of each taxpayer's information per R.S. 47:1517(B)(1)(d)(ii). The parishes that are grouped together are: Acadia, Bossier, Calcasieu, East Baton Rouge, Jefferson, Lafourche, Orleans, Plaquemines, Pointe Coupee, Rapides, St. John the Baptist, St. Martin, St. Marry, St. Tammany, and Vermilion.

Exe	mptions	Number of Taxpayers	Tax Before Exemption	FYE 6-23 Revenue Loss	Tax After Exemption	
68.	SURFACE PREPARATION	I, COATING, AN	D PAINTING OF CER	TAIN AIRCRAFT ¹		
	This exemption was claimed by less than 10 taxpayers. Therefore, it is included in the Combined listing at the end of the tax with other exemptions per R.S. 47:1517(B)(1)(d)(ii) to protect the confidentiality of each taxpayer's information.					
69.	SALES OF PLATINUM, GO CERTAIN TRADE SHOWS		ER BULLION AND NU	MISMATIC COINS	AT	
	Out of State	10	\$1,751,434	\$1,751,434	\$0	
	All Other ²	37	\$2,447,463	\$2,447,463	\$0	
	Total	47	\$4,198,897	\$4,198,897	\$0	

This exemption was claimed by less than 10 taxpayers. Therefore, it is included in the Combined listing at the end of the tax with other exemptions per R.S. 47:1517(B)(1)(d)(ii)

CERTAIN GEOPHYSICAL SURVEY INFORMATION AND DATA ANALYSES

to protect the confidentiality of each taxpayer's information.

Exe	mptions	Number of Taxpayers	Tax Before Exemption	FYE 6-23 Revenue Loss	Tax After Exemption
72.	WORK PRODUCTS OF C	ERTAIN PROFES	SSIONALS ¹		
	Out of State	10	\$224,357	\$224,357	\$0
	All Other ³	32	\$605,057	\$605,057	\$0
	Total	42	\$829,414	\$829,414	\$0
73.	PHARMACEUTICALS AD	MINISTERED TO	LIVESTOCK FOR AC	GRICULTURAL PU	RPOSES
	All Other ⁴	25	\$152,759	\$152,759	\$0
	Total	25	\$152,759	\$152,759	\$0

- 1. The data for this exemption was reported by the individuals and/or businesses who claimed the exemption. The parish and number of taxpayers represents the actual beneficiaries of the exemption.
- 2. The data for parishes with less than 10 taxpayers are grouped together in order to protect the confidentiality of each taxpayer's information per R.S. 47:1517(B)(1)(d)(ii). The parishes that are grouped together are: Beauregard, Bossier, Caddo, Calcasieu, East Baton Rouge, Grant, Lafayette, Livingston, Orleans, Ouachita, St. Tammany, Tangipahoa, and Webster.
- 3. The data for parishes with less than 10 taxpayers are grouped together in order to protect the confidentiality of each taxpayer's information per R.S. 47:1517(B)(1)(d)(ii). The parishes that are grouped together are: Acadia, Bienville, Bossier, Caddo, Calcasieu, East Baton Rouge, East Feliciana, Jefferson, Lafayette, Livingston, Orleans, Rapides, St. Charles, St. Mary, St. Tammany, and Webster.
- 4. The data for parishes with less than 10 taxpayers are grouped together in order to protect the confidentiality of each taxpayer's information per R.S. 47:1517(B)(1)(d)(ii). The parishes that are grouped together are: Acadia, Ascension, Beauregard, Jefferson Davis, Lafayette, Lafourche, Lincoln, Natchitoches, Orleans, Pointe Coupee, Rapides, Red River, Richland, Tangipahoa, Terrebonne, Vermilion, and Out of State.

	Number of	Tax Before	FYE 6-23	Tax After
Exemptions	Taxpayers	Exemption	Revenue Loss	Exemption
74. USED MANUFACTURED MANUFACTURED HOME		PERCENT OF COST	OF NEW	
Acadia	182	\$369,887	\$369,887	\$0
Allen	104	\$230,696	\$230,696	\$0
Ascension	328	\$565,216	\$565,216	\$0
Assumption	93	\$134,011	\$134,011	\$0
Avoyelles	130	\$278,202	\$278,202	\$0
Beauregard	195	\$518,287	\$518,287	\$0
Bienville	69	\$172,944	\$172,944	\$0
Bossier	359	\$565,200	\$565,200	\$0
Caddo	394	\$609,736	\$609,736	\$0
Calcasieu	868	\$1,456,050	\$1,456,050	\$0
Caldwell	60	\$94,077	\$94,077	\$0
Cameron	65	\$134,563	\$134,563	\$0
Catahoula	59	\$123,696	\$123,696	\$0
Claiborne	53	\$155,359	\$155,359	\$0
Concordia	64	\$184,225	\$184,225	\$0
DeSoto	187	\$455,677	\$455,677	\$0
East Baton Rouge	361	\$545,496	\$545,496	\$0
East Carroll	24	\$48,592	\$48,592	\$0
East Feliciana	69	\$181,166	\$181,166	\$0
Evangeline	119	\$216,775	\$216,775	\$0
Franklin	110	\$181,278	\$181,278	\$0
Grant	117	\$256,857	\$256,857	\$0
Iberia	188	\$164,447	\$164,447	\$0
Iberville	73	\$172,813	\$172,813	\$0
Jackson	73	\$152,482	\$152,482	\$0
Jefferson	164	\$96,820	\$96,820	\$0
Jefferson Davis	116	\$205,744	\$205,744	\$0
Lafayette	482	\$707,084	\$707,084	\$0
Lafourche	312	\$642,983	\$642,983	\$0
LaSalle	115	\$243,818	\$243,818	\$0
Lincoln	162	\$360,633	\$360,633	\$0
Livingston	525	\$1,246,908	\$1,246,908	\$0

Exemptions	Number of Taxpayers	Tax Before Exemption	FYE 6-23 Revenue Loss	Tax After Exemption
74. USED MANUFACTURED MANUFACTURED HOME		PERCENT OF COST	OF NEW	
Madison	13	\$23,244	\$23,244	\$0
Morehouse	62	\$135,129	\$135,129	\$0
Natchitoches	138	\$282,532	\$282,532	\$0
Ouachita	385	\$531,899	\$531,899	\$0
Plaquemines	38	\$20,941	\$20,941	\$0
Pointe Coupee	88	\$196,693	\$196,693	\$0
Rapides	334	\$712,614	\$712,614	\$0
Red River	66	\$140,275	\$140,275	\$0
Richland	114	\$206,073	\$206,073	\$0
Sabine	229	\$550,152	\$550,152	\$0
St. Bernard	49	\$46,176	\$46,176	\$0
St. Charles	102	\$198,430	\$198,430	\$0
St. Helena	121	\$342,164	\$342,164	\$0
St. James	75	\$170,384	\$170,384	\$0
St. John the Baptist	56	\$92,985	\$92,985	\$0
St. Landry	250	\$548,283	\$548,283	\$0
St. Martin	212	\$394,324	\$394,324	\$0
St. Mary	152	\$149,904	\$149,904	\$0
St. Tammany	163	\$282,274	\$282,274	\$0
Tangipahoa	493	\$1,427,796	\$1,427,796	\$0
Terrebonne	375	\$554,316	\$554,316	\$0
Union	135	\$315,722	\$315,722	\$0
Vermilion	163	\$248,787	\$248,787	\$0
Vernon	160	\$324,365	\$324,365	\$0
Washington	102	\$248,159	\$248,159	\$0
Webster	168	\$341,614	\$341,614	\$0
West Baton Rouge	63	\$104,102	\$104,102	\$0
West Carroll	61	\$128,321	\$128,321	\$0
West Feliciana	38	\$49,417	\$49,417	\$0
Winn	61	\$155,781	\$155,781	\$0
All Other ¹	20	\$116,840	\$116,840	\$0
Total	10,706	\$20,511,418	\$20,511,418	\$0

1. The data for parishes with less than 10 taxpayers are grouped together in order to protect the confidentiality of each taxpayer's information per R.S. 47:1517(B)(1)(d)(ii). The parishes that are grouped together are: Orleans, Tensas, and Out of State.

Exe	mptions	Number of Taxpayers	Tax Before Exemption	FYE 6-23 Revenue Loss	Tax After Exemption	
76.	MATERIALS USED DIREC	TLY IN THE CO	LLECTION OF BLOOD)		
	This exemption was clai Combined listing at the protect the confidentialit	end of the tax v	with other exemption			
78.	OTHER CONSTRUCTION	S PERMANENT	LY ATTACHED TO TH	E GROUND		
	Calcasieu	15	\$1,054,752	\$1,054,752	\$0	
	East Baton Rouge	18	\$1,050,332	\$1,050,332	\$0	
	Jefferson	17	\$16,243,930	\$16,243,930	\$0	
	Lafayette	14	\$3,277,391	\$3,277,391	\$0	
	Ouachita	10	\$411,260	\$411,260	\$0	
	Out of State	60	\$5,309,354	\$5,309,354	\$0	
	All Other ¹	68	\$6,163,385	\$6,163,385	\$0	
	Total	202	\$33,510,404	\$33,510,404	\$0	
79.	PURCHASES BY MOTOR	VEHICLE MAN	UFACTURERS			
	This exemption is include	ded in number	11.			
80.	PURCHASES BY GLASS	MANUFACTUR	ERS			
	This exemption is included in number 11.					
82.	PURCHASES OF MACHIN	NERY AND EQU	IPMENT BY CERTAIN	UTILITIES		
	All Other ²	17	\$3,872,545	\$3,872,545	\$0	
	Total	17	\$3,872,545	\$3,872,545	\$0	

		Number of	Tax Before	FYE 6-23	Tax After
Exe	mptions	Taxpayers	Exemption	Revenue Loss	Exemption
84.	DONATIONS TO CERTAIN	N SCHOOLS'			
	Ascension	11	\$5,103	\$5,103	\$0
	Calcasieu	13	\$11,425	\$11,425	\$0
	East Baton Rouge	18	\$81,753	\$81,753	\$0
	Jefferson	14	\$18,053	\$18,053	\$0
	Lafayette	10	\$4,024	\$4,024	\$0
	Orleans	13	\$18,263	\$18,263	\$0
	St. Tammany	10	\$4,075	\$4,075	\$0
	Out of State	36	\$186,860	\$186,860	\$0
	All Other⁴	100	\$171,501	\$171,501	\$0
	Total	225	\$501,057	\$501,057	\$0
89.	ADVERTISING SERVICES	3			
	Out of State	25	\$195,776	\$195,776	\$0
	All Other⁵	57	\$1,597,594	\$1,597,594	\$0
	Total	82	\$1,793,370	\$1,793,370	\$0
90.	PURCHASES BY NONPR	OFIT ELECTRIC	COOPERATIVES		
	East Baton Rouge	10	\$56,744	\$56,744	\$0
	Out of State	21	\$307,170	\$307,170	\$0
	All Other ⁶	46	\$729,361	\$729,361	\$0
	Total	77	\$1,093,275	\$1,093,275	\$0

- 1. The data for parishes with less than 10 taxpayers are grouped together in order to protect the confidentiality of each taxpayer's information per R.S. 47:1517(B)(1)(d)(ii). The parishes that are grouped together are:

 Ascension, Avoyelles, Beauregard, Bossier, Caddo, Concordia, Grant, Iberia, Iberville, Jefferson Davis, Lafourche, Lincoln, Livingston, Morehouse, Orleans, Plaquemines, Rapides, Richland, St. Charles, St. Martin, St. Mary, St. Tammany, Tangipahoa, Terrebonne, Vermilion, Webster, West Baton Rouge, and West Feliciana.
- 2. The data for parishes with less than 10 taxpayers are grouped together in order to protect the confidentiality of each taxpayer's information per R.S. 47:1517(B)(1)(d)(ii). The parishes that are grouped together are: Caddo, Calcasieu, East Baton Rouge, East Carroll, Jefferson Davis, Lafayette, Orleans, Ouachita, Rapides, and Out of State.
- 3. The data for this exemption was reported by the individuals and/or businesses who claimed the exemption. The parish and number of taxpayers represents the actual beneficiaries of the exemption.
- 4. The data for parishes with less than 10 taxpayers are grouped together in order to protect the confidentiality of each taxpayer's information per R.S. 47:1517(B)(1)(d)(ii). The parishes that are grouped together are: Acadia, Avoyelles, Beauregard, Bossier, Caddo, Concordia, DeSoto, Franklin, Grant, Iberia, Iberville, Jackson, Jefferson Davis, Lafourche, Lincoln, Livingston, Morehouse, Ouachita, Pointe Coupee, Rapides, Richland, St. Bernard, St. Charles, St. James, St. John the Baptist, St. Mary, Tangipahoa, Terrebonne, Vermilion, Vernon, Webster, West Baton Rouge, and Winn.
- 5. The data for parishes with less than 10 taxpayers are grouped together in order to protect the confidentiality of each taxpayer's information per R.S. 47:1517(B)(1)(d)(ii). The parishes that are grouped together are: Acadia, Ascension, Bossier, Caddo, Calcasieu, Concordia, DeSoto, East Baton Rouge, Grant, Jefferson, Lafayette, Orleans, Rapides, St. Bernard, St. Charles, St. Tammany, Tangipahoa, Vermilion, and Webster.
- 6. The data for parishes with less than 10 taxpayers are grouped together in order to protect the confidentiality of each taxpayer's information per R.S. 47:1517(B)(1)(d)(ii). The parishes that are grouped together are: Acadia, Beauregard, Caddo, Calcasieu, Iberia, Jefferson Davis, Lafayette, Lafourche, Lincoln, Livingston, Morehouse, Ouachita, Pointe Coupee, Rapides, Richland, St. Martin, St. Mary, St. Tammany, Terrebonne, Vernon, and West Baton Rouge.

Exe	mptions	Number of Taxpayers	Tax Before Exemption	FYE 6-23 Revenue Loss	Tax After Exemption
92.	SALES BY STATE-OWNE	D DOMED STAD	DIUMS AND BASEBAL	L FACILITIES1	
	This exemption was cla Combined listing at the to protect the confidenti	end of the tax	with other exemption	ns per R.S. 47:1	
93.	SALES BY CERTAIN PUB	LICLY-OWNED	FACILITIES		
	All Other ²	18	\$896,331	\$896,331	\$0
	Total	18	\$896,331	\$896,331	\$0
96.	SALES OF FARM PRODU	ICTS DIRECT FI	ROM THE FARM ¹		
	Out of State	20	\$215,220	\$215,220	\$0
	All Other ³	71	\$5,559,625	\$5,559,625	\$0
	Total	91	\$5,774,845	\$5,774,845	\$0
97.	LIVESTOCK SOLD AT MA	RKET AND RAG	CEHORSES CLAIMED	AT RACES IN LO	UISIANA¹
	All Other⁴	21	\$1,596,991	\$1,596,991	\$0
	Total	21	\$1,596,991	\$1,596,991	\$0

Exer	mptions	Number of Taxpayers	Tax Before Exemption	FYE 6-23 Revenue Loss	Tax After Exemption
98.	FEED AND FEED ADDITI	VES FOR ANIMA	ALS HELD FOR BUSI	NESS PURPOSES	
	All Other ⁵	40	\$1,360,546	\$1,360,546	\$0
	Total	40	\$1,360,546	\$1,360,546	\$0
99.	MATERIALS USED IN TH	E PRODUCTION	OR HARVESTING O	F CRAWFISH	
	All Other ⁶	30	\$227,078	\$227,078	\$0
	Total	30	\$227,078	\$227,078	\$0
100.	BAIT AND FEED USED IN	THE PRODUCT	TION OR HARVESTIN	G OF CRAWFISH	
	All Other ⁷	34	\$829,373	\$829,373	\$0
	Total	34	\$829,373	\$829,373	\$0
101	MATERIAL S LISED IN TH	E DRODUCTION	OD HADVESTING O	E CATEIQU	

01. MATERIALS USED IN THE PRODUCTION OR HARVESTING OF CATFISH

This exemption was claimed by less than 10 taxpayers. Therefore, it is included in the Combined listing at the end of the tax with other exemptions per R.S. 47:1517(B)(1)(d)(ii) to protect the confidentiality of each taxpayer's information.

102.	FARM PRODUCTS PRODUCED AND USED BY THE FARMER ¹					
	Out of State	31	\$11,920,168	\$11,920,168	\$0	
	All Other ⁸	60	\$3,379,083	\$3,379,083	\$0	
	Total	91	\$15,299,251	\$15,299,251	\$0	

- 1. The data for this exemption was reported by the individuals and/or businesses who claimed the exemption. The parish and number of taxpayers represents the actual beneficiaries of the exemption.
- 2. The data for parishes with less than 10 taxpayers are grouped together in order to protect the confidentiality of each taxpayer's information per R.S. 47:1517(B)(1)(d)(ii). The parishes that are grouped together are: Calcasieu, Iberia, Lafayette, Morehouse, Orleans, Rapides, Tangipahoa, Terrebonne, Webster, and Out of State.
- 3. The data for parishes with less than 10 taxpayers are grouped together in order to protect the confidentiality of each taxpayer's information per R.S. 47:1517(B)(1)(d)(ii). The parishes that are grouped together are: Acadia, Assumption, Beauregard, Bossier, Caddo, Calcasieu, Caldwell, Concordia, DeSoto, East Baton Rouge, East Feliciana, Evangeline, Franklin, Iberia, Iberville, Jefferson, Jefferson Davis, Lafayette, Lafourche, Lincoln, Livingston, Morehouse, Natchitoches, Orleans, Ouachita, Pointe Coupee, Rapides, Richland, St. Helena, St. Martin, St. Mary, St. Tammany, Tangipahoa, Terrebonne, Vermilion, Vernon, Webster, and West Baton Rouge.
- 4. The data for parishes with less than 10 taxpayers are grouped together in order to protect the confidentiality of each taxpayer's information per R.S. 47:1517(B)(1)(d)(ii). The parishes that are grouped together are: Beauregard, Caddo, Calcasieu, Caldwell, Concordia, East Baton Rouge, East Feliciana, Jefferson, Lafayette, Lafourche, Rapides, Richland, St. Tammany, Tangipahoa, and Out of State.
- 5. The data for parishes with less than 10 taxpayers are grouped together in order to protect the confidentiality of each taxpayer's information per R.S. 47:1517(B)(1)(d)(ii). The parishes that are grouped together are:

 Ascension, Avoyelles, Bossier, Caddo, DeSoto, East Baton Rouge, Franklin, Grant, Iberville, Jackson, Jefferson Davis, Lafayette, Lincoln, Natchitoches, Orleans, Rapides, St. Martin, St. Tammany, Tangipahoa, Vermilion, Vernon, Webster, and Out of State.
- 6. The data for parishes with less than 10 taxpayers are grouped together in order to protect the confidentiality of each taxpayer's information per R.S. 47:1517(B)(1)(d)(ii). The parishes that are grouped together are: Acadia, Assumption, East Baton Rouge, Evangeline, Iberville, Jefferson Davis, Lafayette, Lafourche, Pointe Coupee, St. Landry, St. Martin, St. Mary, Tangipahoa, Vermilion, and Out of State.
- 7. The data for parishes with less than 10 taxpayers are grouped together in order to protect the confidentiality of each taxpayer's information per R.S. 47:1517(B)(1)(d)(ii). The parishes that are grouped together are: Acadia, Assumption, Calcasieu, Iberia, Iberville, Jefferson Davis, Pointe Coupee, Rapides, St. Charles, St. Martin, and Out of State.
- 8. The data for parishes with less than 10 taxpayers are grouped together in order to protect the confidentiality of each taxpayer's information per R.S. 47:1517(B)(1)(d)(ii). The parishes that are grouped together are:
 Ascension, Assumption, Avoyelles, Beauregard, Bienville, Bossier, Caddo, Calcasieu, DeSoto, East Baton Rouge, Franklin, Iberville, Jefferson Davis, Lafayette, Lafourche, Lincoln, Livingston, Morehouse, Natchitoches,
 Orleans, Ouachita, Pointe Coupee, Rapides, St. Tammany, Tangipahoa, Tensas, Terrebonne, Vermilion, and Webster.

Exemptions	Number of Taxpayers	Tax Before Exemption	FYE 6-23 Revenue Loss	Tax After Exemption
104. SALES OF STEAM - NO	NRESIDENTAL			
This exemption is inclu	ided in number	106.		
106. SALES OF WATER - NO	NRESIDENTIAL ¹			
Ascension	18	\$797,696	\$439,179	\$358,517
Avoyelles	10	\$39,802	\$21,915	\$17,887
Bossier	11	\$43,997	\$24,220	\$19,777
Caddo	27	\$3,076,413	\$1,693,755	\$1,382,658
Calcasieu	23	\$2,061,425	\$1,134,936	\$926,489
Catahoula	11	\$9,037	\$4,975	\$4,062
East Baton Rouge	39	\$918,320	\$505,580	\$412,740
Evangeline	11	\$47,885	\$26,362	\$21,523
Jefferson	24	\$89,585	\$49,321	\$40,264
Lafayette	15	\$434,528	\$239,237	\$195,291
LaSalle	10	\$33,478	\$18,432	\$15,046
Lincoln	14	\$71,032	\$39,107	\$31,925
Livingston	10	\$99,499	\$54,779	\$44,720
Orleans	29	\$1,874,460	\$1,032,015	\$842,445
Ouachita	13	\$110,811	\$61,005	\$49,806
Rapides	18	\$252,059	\$138,776	\$113,283
St. Landry	18	\$25,219	\$13,884	\$11,335
St. Mary	11	\$118,282	\$65,124	\$53,158
St. Tammany	24	\$652,342	\$359,156	\$293,186
Tangipahoa	11	\$100,493	\$55,323	\$45,170
Union	12	\$48,933	\$26,941	\$21,992
Vermilion	11	\$104,259	\$57,403	\$46,856
Vernon	10	\$14,290	\$7,865	\$6,425
Webster	19	\$49,385	\$27,188	\$22,197
Out of State	10	\$3,556,024	\$1,957,813	\$1,598,211
All Other ²	228	\$4,165,781	\$2,293,511	\$1,872,270
Total	637	\$18,795,035	\$10,347,802	\$8,447,233

	Number of	Tax Before	FYE 6-23	Tax After
Exemptions	Taxpayers	Exemption	Revenue Loss	Exemption
107. SALES OF ELECTRIC PO	WER OR ENER	GY - NONRESIDENTI	AL ³	
Ascension	22	\$924,998	\$509,292	\$415,706
Bossier	10	\$412,219	\$226,952	\$185,267
Caddo	25	\$15,477,007	\$10,120,398	\$5,356,609
Calcasieu	26	\$5,077,905	\$2,795,708	\$2,282,197
Catahoula	12	\$356,234	\$196,128	\$160,106
East Baton Rouge	67	\$5,838,640	\$3,214,684	\$2,623,956
Evangeline	16	\$904,353	\$497,913	\$406,440
Jefferson	52	\$175,247,375	\$96,484,521	\$78,762,854
Lafayette	35	\$8,299,749	\$4,570,316	\$3,729,433
LaSalle	12	\$24,919	\$13,923	\$10,996
Livingston	18	\$141,311	\$77,806	\$63,505
Natchitoches	10	\$1,293	\$711	\$582
Orleans	55	\$25,096,435	\$13,817,153	\$11,279,282
Ouachita	14	\$54,579	\$30,045	\$24,534
Pointe Coupee	12	\$566,231	\$311,748	\$254,483
Rapides	21	\$44,338,535	\$24,411,172	\$19,927,363
St. James	10	\$700,491	\$385,663	\$314,828
St. Landry	20	\$107,620	\$59,340	\$48,280
St. Tammany	38	\$52,713	\$29,019	\$23,694
Tangipahoa	13	\$70,980	\$39,236	\$31,744
Terrebonne	11	\$1,795,228	\$988,385	\$806,843
Vermilion	11	\$375,797	\$207,252	\$168,545
Washington	10	\$949,344	\$522,675	\$426,669
Webster	12	\$342,810	\$188,742	\$154,068
Out of State	68	\$147,569,305	\$81,414,932	\$66,154,373
All Other⁴	206	\$31,809,424	\$17,514,893	\$14,294,531
Total	806	\$466,535,495	\$258,628,607	\$207,906,888

- 1. This includes the revenue loss for sales of water-nonresidential and sales of steam-nonresidential.
- 2. The data for parishes with less than 10 taxpayers are grouped together in order to protect the confidentiality of each taxpayer's information per R.S. 47:1517(B)(1)(d)(ii). The parishes that are grouped together are: Acadia, Allen, Ascension, Assumption, Beauregard, Bienville, Caldwell, Concordia, DeSoto, East Carroll, East Feliciana, Franklin, Grant, Iberia, Iberville, Jackson, Jefferson Davis, Lafourche, Livingston, Natchitoches, Plaquemines, Pointe Coupee, Red River, Richland, Sabine, St. Bernard, St. Charles, St. Helena, St. John the Baptist, Tensas, Terrebonne, Vernon, Washington, West Baton Rouge, West Carroll, West Feliciana, and Winn.
- 3. This includes the revenue loss for sales of electric power or energy-nonresidential; natural gas used in the production of iron; sales of natural gas-nonresidential; materials and energy sources used for boiler fuel; and utilities used by steelworks and blast furnaces.
- 4. The data for parishes with less than 10 taxpayers are grouped together in order to protect the confidentiality of each taxpayer's information per R.S. 47:1517(B)(1)(d)(ii). The parishes that are grouped together are: Acadia, Allen, Assumption, Avoyelles, Beauregard, Bienville, Caldwell, Cameron, Claiborne, Concordia, DeSoto, East Carroll, East Feliciana, Franklin, Grant, Iberia, Iberville, Jackson, Jefferson Davis, Lafourche, Lincoln, Madison, Morehouse, Plaquemines, Red River, Richland, Sabine, St. Charles, St. Helena, St. James, St. John the Baptist, St. Martin, St. Mary, Tensas, Union, Vernon, West Baton Rouge, West Carroll, West Feliciana, and Winn.

Exer	nptions	Number of Taxpayers	Tax Before Exemption	FYE 6-23 Revenue Loss	Tax After Exemption
109.	SALES OF FERTILIZERS	AND CONTAIN	ERS TO FARMERS		
	This exemption is include	ded in number	125.		
110.	SALES OF NATURAL GA	S - NONRESIDE	NTIAL		
	This exemption is include	ded in number	107.		
111.	ENERGY SOURCES USE	D AS BOILER F	UEL, EXCEPT REFIN	ERY GAS	
	This exemption is included in number 107.				
113.	ORTHOTIC AND PROSTH	IETIC DEVICES			
	East Baton Rouge	20	\$2,122,263	\$2,122,263	\$0
	Jefferson	22	\$392,838	\$392,838	\$0
	Lafayette	13	\$913,105	\$913,105	\$0
	Orleans	10	\$111,301	\$111,301	\$0
	St. Tammany	11	\$199,640	\$199,640	\$0
	Out of State	39	\$1,995,156	\$1,995,156	\$0
	All Other ¹	69	\$1,989,153	\$1,989,153	\$0
	Total	184	\$7,723,456	\$7,723,456	\$0
114.	OSTOMY, COLOSTOMY, I	LEOSTOMY, AN	D OTHER APPLIANC	E DEVICES	
	All Other ²	10	\$148,251	\$148,251	\$0
	Total	10	\$148,251	\$148,251	\$0

Exen	nptions	Number of Taxpayers	Tax Before Exemption	FYE 6-23 Revenue Loss	Tax After Exemption
116.	MEDICAL DEVICES USE	BY PATIENTS	UNDER THE SUPERVI	SION OF A PHYSI	CIAN
	Caddo	20	\$6,820,908	\$6,820,908	\$0
	Calcasieu	10	\$351,189	\$351,188	\$0
	East Baton Rouge	25	\$1,839,153	\$1,839,153	\$0
	Jefferson	32	\$14,040,812	\$14,040,812	\$0
	Lafayette	24	\$10,142,611	\$10,142,611	\$0
	Orleans	15	\$2,144,575	\$2,144,575	\$0
	St. Tammany	17	\$1,656,170	\$1,656,170	\$0
	Out of State	94	\$6,309,076	\$6,309,076	\$0
	All Other ³	56	\$2,223,974	\$2,223,974	\$0
	Total	293	\$45,528,468	\$45,528,468	\$0
117.	RESTORATIVE MATERIA	LS USED BY DE	ENTISTS		
	All Other⁴	34	\$662,918	\$662,918	\$0
	Total	34	\$662,918	\$662,918	\$0
119.	. SALES OF FOOD BY CERTAIN INSTITUTIONS ⁵				
	Orleans	10	\$29,482	\$29,482	\$0
	All Other ⁶	34	\$498,072	\$498,072	\$0
	Total	44	\$527,554	\$527,554	\$0

- 1. The data for parishes with less than 10 taxpayers are grouped together in order to protect the confidentiality of each taxpayer's information per R.S. 47:1517(B)(1)(d)(ii). The parishes that are grouped together are: Acadia, Ascension, Bossier, Caddo, Calcasieu, Concordia, DeSoto, Iberia, Jefferson Davis, Lafourche, Lincoln, Livingston, Natchitoches, Ouachita, Plaquemines, Rapides, St. Bernard, St. Charles, St. John the Baptist, St. Mary, Tangipahoa, Terrebonne, Vermilion, and Winn.
- 2. The data for parishes with less than 10 taxpayers are grouped together in order to protect the confidentiality of each taxpayer's information per R.S. 47:1517(B)(1)(d)(ii). The parishes that are grouped together are: Jefferson, Lafayette, and Out of State.
- 3. The data for parishes with less than 10 taxpayers are grouped together in order to protect the confidentiality of each taxpayer's information per R.S. 47:1517(B)(1)(d)(ii). The parishes that are grouped together are: Acadia, Ascension, Avoyelles, Beauregard, Bossier, Iberia, Iberville, Jefferson Davis, Lafourche, Lincoln, Livingston, Morehouse, Ouachita, Plaquemines, Rapides, Richland, St. Bernard, St. Charles, St. John the Baptist, St. Martin, St. Mary, Tangipahoa, Terrebonne, Vermilion, West Baton Rouge, and Winn.
- 4. The data for parishes with less than 10 taxpayers are grouped together in order to protect the confidentiality of each taxpayer's information per R.S. 47:1517(B)(1)(d)(ii). The parishes that are grouped together are: Concordia, East Baton Rouge, East Feliciana, Iberia, Jefferson, Lafayette, Lafourche, Ouachita, St. Bernard, St. Charles, St. Martin, St. Mary, St. Tammany, and Out of State.
- 5. This includes the revenue loss for sales of food by certain institutions and purchases of food items for school lunch or breakfast programs by nonpublic elementary or secondary schools.
- 6. The data for parishes with less than 10 taxpayers are grouped together in order to protect the confidentiality of each taxpayer's information per R.S. 47:1517(B)(1)(d)(ii). The parishes that are grouped together are: East Baton Rouge, Franklin, Grant, Iberia, Jackson, Jefferson Davis, Lafayette, LaSalle, Lincoln, Ouachita, Pointe Coupee, Rapides, St. Bernard, St. Mary, St. Tammany, Tangipahoa, and Terrebonne.

Exer	nptions	Number of Taxpayers	Tax Before Exemption	FYE 6-23 Revenue Loss	Tax After Exemption
123.	SALES OF 50-TON VESS MATERIALS AND SERVICE				
	Jefferson	17	\$1,041,768	\$1,041,768	\$0
	Lafourche	28	\$1,596,540	\$1,596,540	\$0
	Plaquemines	11	\$1,429,349	\$1,429,349	\$0
	St. Mary	24	\$2,403,362	\$2,403,362	\$0
	Terrebonne	41	\$2,851,948	\$2,851,948	\$0
	Out of State	23	\$1,260,593	\$1,260,593	\$0
	All Other ¹	47	\$2,978,102	\$2,978,102	\$0
	Total	191	\$13,561,662	\$13,561,662	\$0
125.	SALES OF SEEDS FOR F	PLANTING CRO	PS ²		
	Out of State	19	\$24,347,738	\$24,347,738	\$0
	All Other ³	61	\$3,715,785	\$3,715,785	\$0
	Total	80	\$28,063,523	\$28,063,523	\$0
127.	SALES OF ADMISSION 1	ICKETS BY LIT	TLE THEATER ORGA	NIZATIONS	
	This exemption was cla Combined listing at the	•	, ,	•	

to protect the confidentiality of each taxpayer's information.

Exer	mptions	Number of Taxpayers	Tax Before Exemption	FYE 6-23 Revenue Loss	Tax After Exemption	
128.	TICKETS TO MUSICAL PI	ERFORMANCES	BY NONPROFIT MU	SICAL ORGANIZA	TIONS	
	This exemption was claime at the end of the tax with o each taxpayer's information	ther exemptions				
129.	SALES OF PESTICIDES F	FOR AGRICULT	URAL PURPOSES			
	All Other⁴	31	\$2,855,033	\$2,855,033	\$0	
	Total	31	\$2,855,033	\$2,855,033	\$0	
131.	PROPERTY PURCHASED FOR EXCLUSIVE USE OUTSIDE THE STATE					
	East Baton Rouge	14	\$387,125	\$387,125	\$0	
	Iberia	18	\$850,715	\$850,715	\$0	
	Jefferson	19	\$525,262	\$525,262	\$0	
	Lafayette	43	\$9,938,390	\$9,938,390	\$0	
	Lafourche	18	\$2,978,598	\$2,978,598	\$0	
	St. Mary	19	\$3,960,834	\$3,960,834	\$0	
	Terrebonne	33	\$2,031,698	\$2,031,698	\$0	
	Vermilion	13	\$2,454,841	\$2,454,841	\$0	
	Out of State	66	\$31,117,198	\$31,117,198	\$0	
	All Other⁵	66	\$2,645,177	\$2,645,177	\$0	
	Total	309	\$56,889,838	\$56,889,838	\$0	

- 1. The data for parishes with less than 10 taxpayers are grouped together in order to protect the confidentiality of each taxpayer's information per R.S. 47:1517(B)(1)(d)(ii). The parishes that are grouped together are: Ascension, Avoyelles, Calcasieu, East Baton Rouge, Iberia, Iberville, Jefferson Davis, Lafayette, Orleans, St. John the Baptist, St. Tammany, and Vermilion.
- 2. This includes the revenue loss for sales of seeds for planting crops; and sales of fertilizers and containers to farmers.
- 3. The data for parishes with less than 10 taxpayers are grouped together in order to protect the confidentiality of each taxpayer's information per R.S. 47:1517(B)(1)(d)(ii). The parishes that are grouped together are: Acadia, Ascension, Avoyelles, Beauregard, Bienville, Bossier, Calcasieu, Concordia, DeSoto, East Feliciana, Franklin, Iberia, Iberville, Jackson, Jefferson Davis, Lafayette, Lafourche, Lincoln, Morehouse, Natchitoches, Ouachita, Pointe Coupee, Rapides, Red River, Richland, St. Tammany, Tangipahoa, Vermilion, Vernon, Webster, and Winn.
- 4. The data for parishes with less than 10 taxpayers are grouped together in order to protect the confidentiality of each taxpayer's information per R.S. 47:1517(B)(1)(d)(ii). The parishes that are grouped together are: Acadia, Beauregard, Concordia, DeSoto, East Baton Rouge, East Carroll, Franklin, Iberia, Iberville, Jefferson Davis, Lafayette, Lincoln, Natchitoches, Orleans, Ouachita, Pointe Coupee, Rapides, Red River, St. Bernard, Tangipahoa, Webster, and Out of State.
- 5. The data for parishes with less than 10 taxpayers are grouped together in order to protect the confidentiality of each taxpayer's information per R.S. 47:1517(B)(1)(d)(ii). The parishes that are grouped together are: Acadia, Ascension, Beauregard, Bossier, Caddo, Calcasieu, Concordia, DeSoto, Lincoln, Livingston, Natchitoches, Orleans, Plaquemines, Pointe Coupee, Rapides, Richland, St. Charles, St. Helena, St. Martin, St. Tammany, Tangipahoa, Webster, and West Baton Rouge.

Exer	mptions	Number of Taxpayers	Tax Before Exemption	FYE 6-23 Revenue Loss	Tax After Exemption
133.	ADMISSIONS TO ENTER EDUCATIONAL, AND REI			IT CHARITABLE,	
	All Other ²	30	\$99,035	\$99,035	\$0
	Total	30	\$99,035	\$99,035	\$0
134.	4. SALES OF TANGIBLE PERSONAL PROPERTY AT OR ADMISSIONS TO EVENTS SPONSORED BY CERTAIN NONPROFIT GROUPS				
	All Other ³	45	\$2,232,766	\$2,232,766	\$0
	Total	45	\$2,232,766	\$2,232,766	\$0
140.	CABLE TELEVISION INST	ALLATION AND	REPAIR SERVICES		
	All Other ⁴	10	\$172,986	\$172,986	\$0
	Total	10	\$172,986	\$172,986	\$0
141.	RECEIPTS FROM COIN-OPERATED WASHING AND DRYING MACHINES IN COMMERCIAL LAUNDROMATS ¹				
	Jefferson	10	\$77,301	\$77,301	\$0
	All Other⁵	33	\$656,068	\$656,068	\$0
	Total	43	\$733,369	\$733,369	\$0

Exemptions	Number of Taxpayers	Tax Before Exemption	FYE 6-23 Revenue Loss	Tax After Exemption
143. LEASE OR RENTAL O	F CERTAIN VESSE	LS IN MINERAL PRO	DUCTION	
All Other ⁶	14	\$2,297,094	\$2,297,094	\$0
Total	14	\$2,297,094	\$2,297,094	\$0
144. PURCHASES OF SUPE COMMERCIAL FISHER	, ,	REPAIR SERVICES	FOR BOATS USE	D BY
Jefferson	18	\$200,065	\$200,065	\$0
Lafourche	16	\$38,269	\$38,269	\$0
Plaquemines	24	\$75,919	\$75,919	\$0
All Other ⁷	45	\$361,509	\$361,509	\$0
Total	103	\$675,762	\$675,762	\$0

- 1. The data for this exemption was reported by the individuals and/or businesses who claimed the exemption. The parish and number of taxpayers represents the actual beneficiaries of the exemption.
- 2. The data for parishes with less than 10 taxpayers are grouped together in order to protect the confidentiality of each taxpayer's information per R.S. 47:1517(B)(1)(d)(ii). The parishes that are grouped together are: Caddo, East Baton Rouge, Jefferson, Lafayette, Lafourche, LaSalle, Lincoln, Orleans, Ouachita, Rapides, St. Tammany, Terrebonne, Webster, and Unknown.
- 3. The data for parishes with less than 10 taxpayers are grouped together in order to protect the confidentiality of each taxpayer's information per R.S. 47:1517(B)(1)(d)(ii). The parishes that are grouped together are: Caddo, Calcasieu, East Baton Rouge, Franklin, Iberia, Jefferson, Jefferson Davis, Lafayette, Lafourche, Orleans, Ouachita, Plaquemines, River, St. Bernard, St. Martin, St. Tammany, Tangipahoa, Union, Webster, and Out of State.
- 4. The data for parishes with less than 10 taxpayers are grouped together in order to protect the confidentiality of each taxpayer's information per R.S. 47:1517(B)(1(d)(ii). The parishes that are grouped together are: Bossier, East Baton Rouge, East Feliciana, Jefferson, Lafayette, Ouachita, St. Tammany, and Out of State.
- 5. The data for parishes with less than 10 taxpayers are grouped together in order to protect the confidentiality of each taxpayer's information per R.S. 47:1517(B)(1(d)(ii). The parishes that are grouped together are: Acadia, Ascension, Assumption, Bossier, Caddo, Calcasieu, East Baton Rouge, Iberia, Lafayette, Livingston, Orleans, Ouachita, Rapides, St. John the Baptist, St. Tammany, Terrebonne, Vermilion, and Out of State.
- 6. The data for parishes with less than 10 taxpayers are grouped together in order to protect the confidentiality of each taxpayer's information per R.S. 47:1517(B)(1)(d)(ii). The parishes that are grouped together are: Ascension, Calcasieu, East Baton Rouge, Iberia, Lafayette, Livingston, Orleans, Plaquemines, St. Mary, Terrebonne, and Out of State.
- 7. The data for parishes with less than 10 taxpayers are grouped together in order to protect the confidentiality of each taxpayer's information per R.S. 47:1517(B)(1)(d)(ii). The parishes that are grouped together are: Caddo, Calcasieu, Iberia, Lafayette, Orleans, Plaquemines, Rapides, St. Bernard, St. Charles, St. Mary, St. Tammany, Vermilion, and Out of State.

Exemptions	Number of Taxpayers	Tax Before Exemption	FYE 6-23 Revenue Loss	Tax After Exemption
147. FIRST \$50,000 OF THE S	ALES PRICE OF	CERTAIN FARM EQ	UIPMENT AND ATT	TACHMENTS1
Acadia	45	\$37,622	\$37,622	\$0
Avoyelles	19	\$14,787	\$14,787	\$0
Bossier	19	\$14,013	\$14,013	\$0
Caddo	13	\$36,092	\$36,092	\$0
Calcasieu	14	\$19,439	\$19,439	\$0
East Baton Rouge	10	\$14,604	\$14,604	\$0
Evangeline	28	\$18,102	\$18,102	\$0
Franklin	11	\$16,303	\$16,303	\$0
Jefferson Davis	27	\$52,031	\$52,031	\$0
Madison	13	\$12,453	\$12,453	\$0
Ouachita	11	\$8,349	\$8,349	\$0
Pointe Coupee	14	\$12,675	\$12,675	\$0
Rapides	23	\$29,303	\$29,303	\$0
St. Landry	32	\$25,694	\$25,694	\$0
Tangipahoa	13	\$80,227	\$80,227	\$0
Vermilion	16	\$21,993	\$21,993	\$0
Out of State	24	\$7,623,370	\$7,623,370	\$0
All Other ²	162	\$1,483,181	\$1,483,181	\$0
Total	494	\$9,520,238	\$9,520,238	\$0

Exer	nptions	Number of Taxpayers	Tax Before Exemption	FYE 6-23 Revenue Loss	Tax After Exemption	
152.	SALES OF CERTAIN FUE	LS USED FOR	FARM PURPOSES			
	Out of State	17	\$1,399,603	\$1,399,603	\$0	
	All Other ³	54	\$2,209,617	\$2,209,617	\$0	
	Total	71	\$3,609,220	\$3,609,220	\$0	
153.	SALES OR PURCHASES BY CERTAIN SHELTERED WORKSHOPS OR SUPPORTED EMPLOYMENT PROVIDERS					
	All Other⁴	20	\$38,344	\$38,344	\$0	
	Total	20	\$38,344	\$38,344	\$0	
154.	PURCHASES OF CERTAI	N FUELS FOR F	PRIVATE RESIDENTIA	AL CONSUMPTION	I	
	All Other⁵	26	\$497,656	\$497,656	\$0	
	Total	26	\$497,656	\$497,656	\$0	
160.	PIGGY-BACK TRAILERS	OR CONTAINER	S AND ROLLING STO	оск		
	This exemption is include	ded in number	165.			

161. PHARMACEUTICAL SAMPLES DISTRIBUTED IN LOUISIANA®

This exemption was claimed by less than 10 taxpayers. Therefore, it is included in the Combined listing at the end of the tax with other exemptions per R.S. 47:1517(B)(1)(d)(ii) to protect the confidentiality of each taxpayer's information.

- 1. This includes the revenue loss for the first \$50,000 of the sales price of certain farm equipment and attachments; and the first \$50,000 of new farm equipment used in poultry productions.
- 2. The data for parishes with less than 10 taxpayers are grouped together in order to protect the confidentiality of each taxpayer's information per R.S. 47:1517(B)(1)(d)(ii). The parishes that are grouped together are: Allen, Ascension, Assumption, Beauregard, Bienville, Caldwell, Cameron, Catahoula, Claiborne, Concordia, DeSoto, East Carroll, East Feliciana, Iberia, Iberville, Jackson, Lafayette, Lafourche, LaSalle, Lincoln, Livingston, Morehouse, Natchitoches, Plaquemines, Red River, Richland, Sabine, St. Helena, St. James, St. Martin, St. Mary, St. Tammany, Terrebonne, Union, Vernon, Washington, Webster, West Baton Rouge, West Carroll, West Feliciana, and Winn.
- 3. The data for parishes with less than 10 taxpayers are grouped together in order to protect the confidentiality of each taxpayer's information per R.S. 47:1517(B)(1(d)(ii). The parishes that are grouped together are:

 Ascension, Avoyelles, Beauregard, Bienville, Bossier, Caddo, Calcasieu, Concordia, DeSoto, East Baton Rouge, East Carroll, East Feliciana, Franklin, Iberia, Iberville, Jefferson, Jackson, Lafayette, Lafourche, LaSalle,
 Lincoln, Livingston, Morehouse, Natchitoches, Orleans, Pointe Coupee, Rapides, St. Bernard, St. Charles, St. Landry, St. Martin, St. Tammany, Tangipahoa, Terrebonne, Vermillon, Vernon, Webster, and West Feliciana.
- 4. The data for parishes with less than 10 taxpayers are grouped together in order to protect the confidentiality of each taxpayer's information per R.S. 47:1517(B)(1(d)(ii)). The parishes that are grouped together are: Avoyelles, Bossier, Caddo, East Baton Rouge, Iberia, Lafayette, Lafourche, Livingston, St. Charles, St. John the Baptist, St. Tammany, Terrebonne, Webster, and Out of State.
- 5. The data for parishes with less than 10 taxpayers are grouped together in order to protect the confidentiality of each taxpayer's information per R.S. 47:1517(B)(1(d)(ii). The parishes that are grouped together are: Acadia, Caddo, Calcasieu, Grant, Lafayette, Livingston, Natchitoches, Orleans, Ouachita, Rapides, St. Bernard, St. Helena, Vermilion, and Out of State.
- 6. The data for this exemption was reported by the individuals and/or businesses who claimed the exemption. The parish and number of taxpayers represents the actual beneficiaries of the exemption.

Exemptions	Number of Taxpayers	Tax Before Exemption	FYE 6-23 Revenue Loss	Tax After Exemption
163. CERTAIN TRUCKS AND	TRAILERS USE	80 PERCENT IN INT	ERSTATE COMME	RCE
Acadia	104	\$310,962	\$310,962	\$0
Allen	16	\$49,985	\$49,985	\$0
Ascension	237	\$1,001,972	\$1,001,972	\$0
Assumption	14	\$21,692	\$21,692	\$0
Avoyelles	36	\$127,740	\$127,740	\$0
Beauregard	26	\$68,935	\$68,935	\$0
Bienville	24	\$95,856	\$95,856	\$0
Bossier	208	\$544,128	\$544,128	\$0
Caddo	523	\$1,113,101	\$1,113,101	\$0
Calcasieu	225	\$775,105	\$775,105	\$0
Cameron	11	\$29,497	\$29,497	\$0
Catahoula	23	\$68,991	\$68,991	\$0
Claiborne	33	\$108,851	\$108,851	\$0
Concordia	22	\$56,602	\$56,602	\$0
DeSoto	189	\$374,846	\$374,846	\$0
East Baton Rouge	287	\$1,268,890	\$1,268,890	\$0
Evangeline	12	\$13,222	\$13,222	\$0
Franklin	36	\$89,963	\$89,963	\$0
Grant	10	\$40,504	\$40,504	\$0
Iberia	122	\$392,075	\$392,075	\$0
Iberville	35	\$102,096	\$102,096	\$0
Jefferson	602	\$2,698,059	\$2,698,059	\$0
Jefferson Davis	141	\$238,022	\$238,022	\$0
Lafayette	430	\$1,552,577	\$1,552,577	\$0
Lafourche	57	\$137,020	\$137,020	\$0
LaSalle	11	\$38,501	\$38,501	\$0
Lincoln	66	\$256,649	\$256,649	\$0
Livingston	51	\$152,415	\$152,415	\$0

Exemptions	Number of Taxpayers	Tax Before Exemption	FYE 6-23 Revenue Loss	Tax After Exemption
163. CERTAIN TRUCKS AND T	RAILERS USED	80 PERCENT IN INT	ERSTATE COMME	RCE Continued
Morehouse	13	\$25,576	\$25,576	\$0
Natchitoches	72	\$233,931	\$233,931	\$0
Orleans	229	\$1,467,001	\$1,467,001	\$0
Ouachita	205	\$1,133,843	\$1,133,843	\$0
Plaquemines	26	\$70,578	\$70,578	\$0
Pointe Coupee	18	\$79,876	\$79,876	\$0
Rapides	123	\$545,757	\$545,757	\$0
Richland	18	\$41,922	\$41,922	\$0
Sabine	19	\$23,652	\$23,652	\$0
St. Bernard	70	\$310,157	\$310,157	\$0
St. Charles	37	\$178,724	\$178,724	\$0
St. James	65	\$51,316	\$51,316	\$0
St. John the Baptist	164	\$281,310	\$281,310	\$0
St. Landry	94	\$217,573	\$217,573	\$0
St. Martin	114	\$261,280	\$261,280	\$0
St. Mary	61	\$109,768	\$109,768	\$0
St. Tammany	192	\$1,116,800	\$1,116,800	\$0
Tangipahoa	609	\$656,026	\$656,026	\$0
Terrebonne	1,799	\$5,652,378	\$5,652,378	\$0
Union	20	\$51,741	\$51,741	\$0
Vermilion	53	\$132,084	\$132,084	\$0
Vernon	10	\$18,096	\$18,096	\$0
Washington	52	\$242,503	\$242,503	\$0
Webster	76	\$236,646	\$236,646	\$0
West Baton Rouge	298	\$1,020,056	\$1,020,056	\$0
West Carroll	25	\$36,146	\$36,146	\$0
All Other ¹	50	\$149,503	\$149,503	\$0
Total	8,063	\$26,072,499	\$26,072,499	\$0

1. The data for parishes with less than 10 taxpayers are grouped together in order to protect the confidentiality of each taxpayer's information per R.S. 47:1517(B)(1(d)(ii). The parishes that are grouped together are: East Carroll, East Feliciana, Jackson, Madison, Red River, St. Helena, Tensas, and West Feliciana.

Exer	nptions	Number of Taxpayers	Tax Before Exemption	FYE 6-23 Revenue Loss	Tax After Exemption		
165.	RAIL ROLLING STOCK S	OLD OR LEASE	D IN LOUISIANA1				
	This exemption was claimed by less than 10 taxpayers. Therefore, it is included in the Combined listing at the end of the tax with other exemptions per R.S. 47:1517(B)(1)(d) (ii) to protect the confidentiality of each taxpayer's information.						
166.	RAIL ROLLING STOCK R	EPAIRED OR FA	ABRICATED IN LOUIS	SIANA			
	All Other ²	16	\$380,875	\$380,875	\$0		
	Total	16	\$380,875	\$380,875	\$0		
168.	68. UTILITIES USED BY STEELWORKS AND BLAST FURNACES						
	This exemption is included in number 107.						

Exer	mptions	Number of Taxpayers	Tax Before Exemption	FYE 6-23 Revenue Loss	Tax After Exemption
177.	SALES OF POLYROLL TO	JBING			
	All Other ³	11	\$253,741	\$253,741	\$0
	Total	11	\$253,741	\$253,741	\$0
180.	PARISH COUNCILS ON A	GING			
	All Other⁴	20	\$63,782	\$63,782	\$0
	Total	20	\$63,782	\$63,782	\$0
186.	. PURCHASES OF FEMININE HYGIENE PRODUCTS, DIAPERS, OR BOTH FOR INDIVIDUAL PERSONAL USE				
	All Other ⁵	100	\$981,269	\$981,269	\$0
	Total	100	\$981,269	\$981,269	\$0

- 1. This includes the revenue loss for rail rolling stock sold or leased in Louisiana; and piggy-back trailers or containers and rolling stock.
- 2. The data for parishes with less than 10 taxpayers are grouped together in order to protect the confidentiality of each taxpayer's information per R.S. 47:1517(B)(1(d)(ii). The parishes that are grouped together are: Ascension, East Baton Rouge, Jefferson, Lafourche, Livingston, Orleans, St. Tammany, Tangipahoa, and Out of State.
- 3. The data for parishes with less than 10 taxpayers are grouped together in order to protect the confidentiality of each taxpayer's information per R.S. 47:1517(B)(1(d)(ii). The parishes that are grouped together are: Acadia, Beauregard, Franklin, Lafayette, Lincoln, Morehouse, Pointe Coupee, Richland, and Out of State.
- 4. The data for parishes with less than 10 taxpayers are grouped together in order to protect the confidentiality of each taxpayer's information per R.S. 47:1517(B)(1(d)(ii). The parishes that are grouped together are: Ascension, Caddo, Caldwell, East Baton Rouge, Jefferson, Jefferson Davis, Lafayette, Lincoln, Livingston, Rapides, Richland, St. Bernard, and Out of State.
- 5. The data for parishes with less than 10 taxpayers are grouped together in order to protect the confidentiality of each taxpayer's information per R.S. 47:1517(B)(1(d)(ii). The parishes that are grouped together are: Acadia, Ascension, Beauregard, Bienville, Bossier, Caddo, Calcasieu, Caldwell, Cameron, Concordia, East Baton Rouge, Iberia, Iberville, Jefferson, Lafayette, Lafourche, LaSalle, Lincoln, Orleans, Ouachita, Rapides, St. Bernard, St. James, St. John the Baptist, St. Tammany, Tangipahoa, Tensas, Terrebonne, Vermilion, Webster, West Baton Rouge, Winn, and Out of State.

Exemptions	Number of Taxpayers	Tax Before Exemption	FYE 6-23 Revenue Loss	Tax After Exemption		
201. VENDOR'S COMPENSATION ¹						
Acadia	585	\$16,833,054	\$141,400	\$16,691,654		
Allen	197	\$3,905,494	\$32,807	\$3,872,687		
Ascension	1,360	\$93,768,220	\$787,657	\$92,980,563		
Assumption	148	\$5,804,970	\$48,762	\$5,756,208		
Avoyelles	371	\$7,668,523	\$64,417	\$7,604,106		
Beauregard	304	\$12,323,695	\$103,520	\$12,220,175		
Bienville	109	\$4,816,040	\$40,455	\$4,775,585		
Bossier	1,284	\$64,045,426	\$537,986	\$63,507,440		
Caddo	2,500	\$129,654,197	\$1,089,103	\$128,565,094		
Calcasieu	2,255	\$132,817,636	\$1,115,675	\$131,701,961		
Caldwell	65	\$1,625,930	\$13,658	\$1,612,272		
Cameron	75	\$7,674,120	\$64,463	\$7,609,657		
Catahoula	97	\$1,552,933	\$13,045	\$1,539,888		
Claiborne	90	\$4,332,098	\$36,390	\$4,295,708		
Concordia	219	\$6,218,428	\$52,236	\$6,166,192		
DeSoto	232	\$7,969,909	\$66,948	\$7,902,961		
East Baton Rouge	5,443	\$317,139,547	\$2,663,988	\$314,475,559		
East Carroll	61	\$1,128,784	\$9,482	\$1,119,302		
East Feliciana	145	\$3,429,445	\$28,808	\$3,400,637		
Evangeline	278	\$6,911,166	\$58,055	\$6,853,111		
Franklin	266	\$17,450,597	\$146,586	\$17,304,011		
Grant	111	\$1,302,929	\$10,945	\$1,291,984		
Iberia	818	\$29,667,339	\$249,209	\$29,418,130		
Iberville	298	\$17,927,256	\$150,590	\$17,776,666		
Jackson	176	\$8,026,941	\$67,427	\$7,959,514		
Jefferson	5,372	\$294,413,504	\$2,473,092	\$291,940,412		
Jefferson Davis	313	\$13,727,203	\$115,310	\$13,611,893		
Lafayette	3,908	\$176,690,727	\$1,484,215	\$175,206,512		
Lafourche	938	\$34,111,257	\$286,538	\$33,824,719		
LaSalle	172	\$3,612,418	\$30,345	\$3,582,073		
Lincoln	562	\$20,167,753	\$169,411	\$19,998,342		
Livingston	1,087	\$41,404,265	\$347,800	\$41,056,465		

	Number of	Tax Before	FYE 6-23	Tax After
Exemptions	Taxpayers	Exemption	Revenue Loss	Exemption
201. VENDOR'S COMPENSAT	ION¹Continue	d		
Madison	152	\$6,294,196	\$52,872	\$6,241,324
Morehouse	198	\$6,982,981	\$58,658	\$6,924,323
Natchitoches	380	\$11,232,242	\$94,352	\$11,137,890
Orleans	4,594	\$227,416,370	\$1,910,309	\$225,506,061
Ouachita	1,696	\$78,290,849	\$657,649	\$77,633,200
Plaquemines	346	\$15,932,708	\$133,836	\$15,798,872
Rapides	1,390	\$65,825,681	\$552,940	\$65,272,741
Red River	75	\$2,332,322	\$19,592	\$2,312,730
Richland	188	\$3,731,693	\$31,347	\$3,700,346
Sabine	264	\$5,755,128	\$48,344	\$5,706,784
St. Bernard	384	\$13,488,978	\$113,309	\$13,375,669
St. Charles	462	\$26,993,987	\$226,751	\$26,767,236
St. Helena	76	\$3,403,668	\$28,591	\$3,375,077
St. James	179	\$14,996,727	\$125,973	\$14,870,754
St. John the Baptist	309	\$17,642,637	\$148,199	\$17,494,438
St. Landry	834	\$29,662,925	\$249,172	\$29,413,753
St. Martin	609	\$20,764,438	\$174,424	\$20,590,014
St. Mary	632	\$27,637,441	\$232,157	\$27,405,284
St. Tammany	2,980	\$152,404,682	\$1,280,209	\$151,124,473
Tangipahoa	1,349	\$68,703,371	\$577,113	\$68,126,258
Tensas	47	\$549,271	\$4,614	\$544,657
Terrebonne	1,369	\$78,418,304	\$658,718	\$77,759,586
Vermilion	573	\$18,755,982	\$157,553	\$18,598,429
Vernon	343	\$9,414,548	\$79,083	\$9,335,465
Washington	512	\$16,139,374	\$135,573	\$16,003,801
Webster	411	\$15,000,209	\$126,003	\$14,874,206
West Baton Rouge	385	\$19,147,810	\$160,843	\$18,986,967
West Carroll	98	\$1,776,251	\$14,921	\$1,761,330
West Feliciana	131	\$4,908,870	\$41,235	\$4,867,635
Winn	116	\$2,193,024	\$18,422	\$2,174,602
Out of State	15,713	\$1,031,476,399	\$8,664,471	\$1,022,811,928
All Other ²	18	\$323,804	\$2,720	\$321,084
Total	66,653	\$3,485,718,674	\$29,280,276	\$3,456,438,398

- 1. The data for this exemption was reported by the individuals and/or businesses who claimed the exemption. The parish and number of taxpayers represents the actual beneficiaries of the exemption.
- 2. The data for parishes with less than 10 taxpayers are grouped together in order to protect the confidentiality of each taxpayer's information per R.S. 47:1517(B)(1)(d)(ii). The parishes that are grouped together are: Pointe Coupee, Richland, and Union.

Exen	nptions	Number of Taxpayers	Tax Before Exemption	FYE 6-23 Revenue Loss	Tax After Exemption
202.	SALES TAX REMITTED C	N BAD DEBTS	FROM CREDIT SALE	S¹	
	All Other ²	22	\$1,437,352	\$1,437,352	\$0
	Total	22	\$1,437,352	\$1,437,352	\$0
207.	LOUISIANA TAX-FREE SI	HOPPING PROG	RAM		
	Out of State	19,174	\$238,100	\$238,100	\$0
	Total	19,174	\$238,100	\$238,100	\$0
208.	MOTOR VEHICLES USED	BY THOSE WIT	H ORTHOPEDIC DIS	ABILITIES	
	All Other ³	38	\$44,025	\$44,025	\$0
	Total	38	\$44,025	\$44,025	\$0
213.	PURCHASES MADE WIT	H FOOD STAMP	S AND WIC VOUCHE	RS	
	Acadia	20	\$447,156	\$447,156	\$0
	Ascension	28	\$274,311	\$274,311	\$0
	Avoyelles	22	\$280,078	\$280,078	\$0
	Bienville	10	\$22,331	\$22,331	\$0
	Bossier	16	\$61,414	\$61,414	\$0
	Caddo	58	\$366,039	\$366,039	\$0
	Calcasieu	66	\$4,353,560	\$4,353,560	\$0
	East Baton Rouge	152	\$3,769,647	\$3,769,647	\$0
	Iberia	28	\$205,444	\$205,444	\$0
	Iberville	18	\$157,152	\$157,152	\$0
	Jefferson	118	\$9,279,751	\$9,279,751	\$0

Exemptions	Number of Taxpayers	Tax Before Exemption	FYE 6-23 Revenue Loss	Tax After Exemption
213. PURCHASES MADE WIT	H FOOD STAMP	S AND WIC VOUCHE	RS Continued	
Lafayette	125	\$1,352,501	\$1,352,501	\$0
Lafourche	10	\$293,024	\$293,024	\$0
Lincoln	13	\$363,801	\$363,801	\$0
Livingston	38	\$1,268,089	\$1,268,089	\$0
Orleans	127	\$10,346,612	\$10,346,612	\$0
Ouachita	43	\$245,500	\$245,500	\$0
Pointe Coupee	12	\$126,468	\$126,468	\$0
Rapides	33	\$167,774	\$167,774	\$0
St. Bernard	25	\$108,177	\$108,177	\$0
St. Charles	18	\$124,777	\$124,777	\$0
St. John the Baptist	22	\$183,830	\$183,830	\$0
St. Martin	22	\$492,037	\$492,037	\$0
St. Mary	20	\$289,935	\$289,935	\$0
St. Tammany	32	\$101,155	\$101,155	\$0
Tangipahoa	53	\$603,409	\$603,409	\$0
Terrebonne	30	\$363,456	\$363,456	\$0
Vermilion	19	\$296,571	\$296,571	\$0
Webster	15	\$492,669	\$492,669	\$0
West Baton Rouge	12	\$229,658	\$229,658	\$0
Out of State	123	\$65,773,819	\$65,773,819	\$0
All Other⁴	108	\$1,583,336	\$1,583,336	\$0
Total	1,436	\$104,023,481	\$104,023,481	\$0

- 1. The data for this exemption was reported by the individuals and/or businesses who claimed the exemption. The parish and number of taxpayers represents the actual beneficiaries of the exemption.
- 2. The data for parishes with less than 10 taxpayers are grouped together in order to protect the confidentiality of each taxpayer's information per R.S. 47:1517(B)(1(d)(ii). The parishes that are grouped together are: Beauregard, Bossier, Caddo, East Baton Rouge, Jefferson, Lincoln, Natchitoches, Ouachita, Rapides, Webster, and Out of State.
- 3. The data for parishes with less than 10 taxpayers are grouped together in order to protect the confidentiality of each taxpayer's information per R.S. 47:1517(B)(1(d)(ii). The parishes that are grouped together are: Acadia, Bossier, Caddo, Caldwell, East Baton Rouge, Iberia, Jackson, Jefferson, Lafayette, Lafourche, Lincoln, Morehouse, Orleans, Ouachita, Rapides, St. Charles, St. Tammany, Tangipahoa, Terrebonne, and Out of State.
- 4. The data for parishes with less than 10 taxpayers are grouped together in order to protect the confidentiality of each taxpayer's information per R.S. 47:1517(B)(1(d)(ii). The parishes that are grouped together are:
 Assumption, Beauregard, Caldwell, Cameron, Concordia, DeSoto, East Carroll, East Feliciana, Franklin, Grant, Jackson, Jefferson Davis, LaSalle, Morehouse, Natchitoches, Plaquemines, Richland, St. Helena, St. James,
 Tensas, Vernon, West Feliciana, and Winn.

	,					
Exemptions	Number of Taxpayers	Tax Before Exemption	FYE 6-23 Revenue Loss	Tax After Exemption		
215. SALES OF FOOD FOR PREPARATION AND CONSUMPTION IN THE HOME						
Acadia	70	\$4,559,266	\$4,559,266	\$0		
Allen	23	\$444,140	\$444,140	\$0		
Ascension	102	\$3,949,404	\$3,949,404	\$0		
Assumption	25	\$1,982,379	\$1,982,379	\$0		
Avoyelles	47	\$1,519,403	\$1,519,403	\$0		
Beauregard	26	\$702,574	\$702,574	\$0		
Bienville	29	\$367,997	\$367,997	\$0		
Bossier	70	\$1,138,398	\$1,138,398	\$0		
Caddo	150	\$6,155,657	\$6,155,657	\$0		
Calcasieu	230	\$19,349,054	\$19,349,054	\$0		
Cameron	11	\$373,759	\$373,759	\$0		
Claiborne	11	\$254,955	\$254,955	\$0		
Concordia	30	\$410,234	\$410,234	\$0		
DeSoto	22	\$242,088	\$242,088	\$0		
East Baton Rouge	373	\$48,954,307	\$48,954,307	\$0		
East Feliciana	16	\$652,719	\$652,719	\$0		
Evangeline	40	\$1,205,334	\$1,205,334	\$0		
Franklin	23	\$380,051	\$380,051	\$0		
Grant	19	\$296,600	\$296,600	\$0		
Iberia	66	\$1,957,200	\$1,957,200	\$0		
Iberville	29	\$1,283,263	\$1,283,263	\$0		
Jackson	18	\$403,057	\$403,057	\$0		
Jefferson	420	\$51,150,403	\$51,150,403	\$0		
Jefferson Davis	27	\$779,716	\$779,716	\$0		
Lafayette	247	\$14,983,587	\$14,983,587	\$0		
Lafourche	74	\$37,548,836	\$37,548,836	\$0		
LaSalle	14	\$521,310	\$521,310	\$0		
Lincoln	51	\$4,986,587	\$4,986,587	\$0		
Livingston	124	\$7,376,881	\$7,376,881	\$0		

	Number of	Tax Before	FYE 6-23	Tax After
Exemptions	Taxpayers	Exemption	Revenue Loss	Exemption
215. SALES OF FOOD FOR PI	REPARATION A	ND CONSUMPTION II	THE HOME Co	ntinued
Madison	13	\$334,377	\$334,377	\$0
Morehouse	20	\$310,803	\$310,803	\$0
Natchitoches	28	\$515,350	\$515,350	\$0
Orleans	373	\$14,948,834	\$14,948,834	\$0
Ouachita	146	\$6,882,461	\$6,882,461	\$0
Plaquemines	32	\$563,989	\$563,989	\$0
Pointe Coupee	25	\$658,493	\$658,493	\$0
Rapides	137	\$4,230,324	\$4,230,324	\$0
Richland	19	\$267,481	\$267,481	\$0
Sabine	23	\$437,204	\$437,204	\$0
St. Charles	46	\$1,185,748	\$1,185,748	\$0
St. Helena	19	\$215,087	\$215,087	\$0
St. James	21	\$865,330	\$865,330	\$0
St. John the Baptist	41	\$1,717,074	\$1,717,074	\$0
St. Landry	112	\$4,025,570	\$4,025,570	\$0
St. Martin	62	\$2,252,446	\$2,252,446	\$0
St. Mary	58	\$1,155,069	\$1,155,069	\$0
St. Tammany	178	\$7,693,661	\$7,693,661	\$0
Tangipahoa	127	\$9,473,465	\$9,473,465	\$0
Terrebonne	115	\$2,011,313	\$2,011,313	\$0
Union	26	\$2,818,917	\$2,818,917	\$0
Vermilion	62	\$2,051,613	\$2,051,613	\$0
Vernon	37	\$401,367	\$401,367	\$0
Washington	56	\$1,660,599	\$1,660,599	\$0
Webster	32	\$733,983	\$733,983	\$0
West Baton Rouge	44	\$2,096,599	\$2,096,599	\$0
West Feliciana	12	\$973,649	\$973,649	\$0
Out of State	670	\$298,271,403	\$298,271,403	\$0
All Other ¹	61	\$1,807,295	\$1,807,295	\$0
Total	4,982	\$584,488,663	\$584,488,663	\$0

^{1.} The data for parishes with less than 10 taxpayers are grouped together in order to protect the confidentiality of each taxpayer's information per R.S. 47:1517(B)(1(d)(ii). The parishes that are grouped together are: Caldwell, Catahoula, East Carroll, Red River, St. Bernard, Tensas, West Carroll, and Winn.

Exemptions	Number of Taxpayers	Tax Before Exemption	FYE 6-23 Revenue Loss	Tax After Exemption
216. SALES OF ELECTRIC P	OWER OR ENER	GY TO THE CONSUM	ER FOR RESIDEN	ITIAL USE ¹
Acadia	11	\$503,409	\$503,409	\$0
Allen	10	\$230,261	\$230,261	\$0
Ascension	23	\$342,758	\$342,758	\$0
Avoyelles	14	\$269,518	\$269,518	\$0
Beauregard	15	\$313,087	\$313,087	\$0
Bienville	17	\$51,665	\$51,665	\$0
Bossier	14	\$258,435	\$258,435	\$0
Caddo	42	\$16,833,957	\$16,833,957	\$0
Calcasieu	28	\$904,321	\$904,321	\$0
Caldwell	10	\$99,504	\$99,504	\$0
Catahoula	10	\$496,641	\$496,641	\$0
Claiborne	11	\$1,673,963	\$1,673,963	\$0
East Baton Rouge	58	\$24,741,217	\$24,741,217	\$0
East Feliciana	10	\$203,683	\$203,683	\$0
Evangeline	20	\$957,733	\$957,733	\$0
Franklin	12	\$1,170,127	\$1,170,127	\$0
Grant	10	\$160,540	\$160,540	\$0
Jackson	13	\$131,766	\$131,766	\$0
Jefferson	29	\$84,117,904	\$84,117,904	\$0
Jefferson Davis	12	\$1,207,429	\$1,207,429	\$0
Lafayette	29	\$10,272,861	\$10,272,861	\$0
Lafourche	10	\$645,971	\$645,971	\$0
LaSalle	12	\$139,924	\$139,924	\$0

Exemptions	Number of Taxpayers	Tax Before Exemption	FYE 6-23 Revenue Loss	Tax After Exemption
216. SALES OF ELECTRIC PO RESIDENTIAL USE ¹ Co		GY TO THE CONSUM	ER FOR	
Lincoln	23	\$1,693,015	\$1,693,015	\$0
Livingston	14	\$901,995	\$901,995	\$0
Morehouse	11	\$126,494	\$126,494	\$0
Natchitoches	12	\$133,724	\$133,724	\$0
Orleans	27	\$25,249,576	\$25,249,576	\$0
Ouachita	19	\$822,442	\$822,442	\$0
Pointe Coupee	13	\$1,100,483	\$1,100,483	\$0
Rapides	23	\$29,155,661	\$29,155,661	\$0
Sabine	14	\$338,795	\$338,795	\$0
St. Landry	28	\$637,074	\$637,074	\$0
St. Martin	10	\$155,593	\$155,593	\$0
St. Mary	11	\$239,961	\$239,961	\$0
St. Tammany	32	\$884,715	\$884,715	\$0
Tangipahoa	24	\$686,714	\$686,714	\$0
Union	14	\$167,513	\$167,513	\$0
Vermilion	13	\$601,006	\$601,006	\$0
Vernon	12	\$261,974	\$261,974	\$0
Washington	12	\$4,438,670	\$4,438,670	\$0
Webster	29	\$738,972	\$738,972	\$0
Winn	12	\$240,350	\$240,350	\$0
Out of State	29	\$29,152,360	\$29,152,360	\$0
All Other ²	115	\$7,881,470	\$7,881,470	\$0
Total	917	\$251,335,231	\$251,335,231	\$0

- 1. This includes the revenue loss for sales of electric power or energy to the consumer for residential use; purchases of butane, propane, and liquefied petroleum gas by residential consumers; sales of natural gas to the consumer for residential use; and sales of water to the consumer for residential use.
- 2. The data for parishes with less than 10 taxpayers are grouped together in order to protect the confidentiality of each taxpayer's information per R.S. 47:1517(B)(1(d)(ii). The parishes that are grouped together are:

 Assumption, Cameron, Concordia, DeSoto, East Carroll, Iberia, Iberville, Madison, Plaquemines, Red River, Richland, St. Charles, St. Helena, St. James, St. John the Baptist, Tensas, Terrebonne, West Baton Rouge, West Carroll, and West Feliciana.

Exer	nptions	Number of Taxpayers	Tax Before Exemption	FYE 6-23 Revenue Loss	Tax After Exemption	
217.	SALES OF NATURAL GA	S TO THE CONS	SUMER FOR RESIDE	NTIAL USE		
	This exemption is included in number 216.					
218.	218. SALES OF WATER TO THE CONSUMER FOR RESIDENTIAL USE					
	This exemption is included in number 216.					

Exemptions	Number of Taxpayers	Tax Before Exemption	FYE 6-23 Revenue Loss	Tax After Exemption
219. DRUGS PRESCRIBED B	Y PHYSICIANS (OR DENTISTS		
Acadia	19	\$2,689,959	\$2,689,959	\$0
Ascension	24	\$3,503,279	\$3,503,279	\$0
Bossier	13	\$565,673	\$565,673	\$0
Caddo	32	\$27,622,657	\$27,622,657	\$0
Calcasieu	38	\$9,028,178	\$9,028,178	\$0
East Baton Rouge	113	\$33,993,377	\$33,993,377	\$0
Evangeline	16	\$1,164,414	\$1,164,414	\$0
Iberia	14	\$942,552	\$942,552	\$0
Jefferson	91	\$37,749,804	\$37,749,804	\$0
Lafayette	81	\$9,654,830	\$9,654,830	\$0
Lafourche	16	\$1,064,279	\$1,064,279	\$0
Lincoln	11	\$1,502,311	\$1,502,311	\$0
Livingston	26	\$5,423,144	\$5,423,144	\$0
Orleans	44	\$8,942,347	\$8,942,347	\$0
Ouachita	33	\$8,495,992	\$8,495,992	\$0
Rapides	29	\$6,518,633	\$6,518,633	\$0
St. Landry	27	\$3,619,765	\$3,619,765	\$0
St. Martin	13	\$1,316,588	\$1,316,588	\$0
St. Tammany	64	\$15,137,445	\$15,137,445	\$0
Tangipahoa	28	\$3,756,233	\$3,756,233	\$0
Terrebonne	24	\$1,552,126	\$1,552,126	\$0
Vermilion	10	\$874,735	\$874,735	\$0
Washington	15	\$1,664,939	\$1,664,939	\$0
Out of State	208	\$192,386,467	\$192,386,467	\$0
All Other ¹	178	\$26,623,502	\$26,623,502	\$0
Total	1,167	\$405,793,229	\$405,793,229	\$0

^{1.} The data for parishes with less than 10 taxpayers are grouped together in order to protect the confidentiality of each taxpayer's information per R.S. 47:1517(B)(1(d)(ii)). The parishes that are grouped together are:
Allen, Assumption, Avoyelles, Beauregard, Bienville, Caldwell, Catahoula, Claiborne, Concordia, DeSoto, East Carroll, East Feliciana, Franklin, Grant, Iberville, Jackson, Jefferson Davis, LaSalle, Madison, Morehouse,
Natchitoches, Plaquemines, Pointe Coupee, Red River, Richland, Sabine, St. Charles, St. Helena, St. James, St. John the Baptist, St. Mary, Union, Vernon, Webster, West Baton Rouge, West Carroll, West Feliciana, and
Winn.

	Number of	Tax Before	FYE 6-23	Tax After
Exemptions	Taxpayers	Exemption	Revenue Loss	Exemption
220. SALES OF GASOLINE, O	GASOHOL, AND	DIESEL		
Acadia	33	\$6,906,255	\$6,906,255	\$0
Allen	13	\$1,596,011	\$1,596,011	\$0
Ascension	67	\$6,974,402	\$6,974,402	\$0
Assumption	19	\$1,140,450	\$1,140,450	\$0
Avoyelles	34	\$2,263,572	\$2,263,572	\$0
Beauregard	17	\$1,596,145	\$1,596,145	\$0
Bienville	22	\$840,703	\$840,703	\$0
Bossier	30	\$4,729,219	\$4,729,219	\$0
Caddo	107	\$21,887,841	\$21,887,841	\$0
Calcasieu	168	\$39,735,636	\$39,735,636	\$0
Caldwell	12	\$613,496	\$613,496	\$0
Cameron	10	\$353,204	\$353,204	\$0
Concordia	17	\$2,187,499	\$2,187,499	\$0
DeSoto	19	\$3,979,234	\$3,979,234	\$0
East Baton Rouge	150	\$16,390,879	\$16,390,879	\$0
East Feliciana	15	\$687,309	\$687,309	\$0
Evangeline	22	\$1,181,317	\$1,181,317	\$0
Franklin	21	\$3,951,010	\$3,951,010	\$0
Grant	15	\$1,078,583	\$1,078,583	\$0
Iberia	34	\$2,163,591	\$2,163,591	\$0
Iberville	21	\$3,328,195	\$3,328,195	\$0
Jackson	10	\$4,050,615	\$4,050,615	\$0
Jefferson	152	\$36,941,874	\$36,941,874	\$0
Jefferson Davis	22	\$1,867,168	\$1,867,168	\$0
Lafayette	81	\$10,294,037	\$10,294,037	\$0
Lafourche	45	\$9,612,608	\$9,612,608	\$0
LaSalle	13	\$978,711	\$978,711	\$0
Lincoln	28	\$3,508,880	\$3,508,880	\$0
Livingston	77	\$21,225,671	\$21,225,671	\$0

Exemptions	Number of Taxpayers	Tax Before Exemption	FYE 6-23 Revenue Loss	Tax After Exemption
220. SALES OF GASOLINE, G	ASOHOL, AND	DIESEL Continued	!	
Madison	10	\$2,926,204	\$2,926,204	\$0
Morehouse	18	\$935,049	\$935,049	\$0
Natchitoches	21	\$7,132,973	\$7,132,973	\$0
Orleans	132	\$13,103,299	\$13,103,299	\$0
Ouachita	93	\$14,746,768	\$14,746,768	\$0
Plaquemines	24	\$2,324,978	\$2,324,978	\$0
Pointe Coupee	22	\$2,365,561	\$2,365,561	\$0
Rapides	78	\$14,944,994	\$14,944,994	\$0
Richland	12	\$1,675,515	\$1,675,515	\$0
Sabine	18	\$2,166,335	\$2,166,335	\$0
St. Charles	26	\$4,561,894	\$4,561,894	\$0
St. Helena	20	\$1,563,399	\$1,563,399	\$0
St. James	18	\$2,978,374	\$2,978,374	\$0
St. John the Baptist	27	\$3,118,833	\$3,118,833	\$0
St. Landry	53	\$11,822,737	\$11,822,737	\$0
St. Martin	36	\$2,946,401	\$2,946,401	\$0
St. Mary	29	\$4,291,360	\$4,291,360	\$0
St. Tammany	83	\$11,135,251	\$11,135,251	\$0
Tangipahoa	92	\$10,872,631	\$10,872,631	\$0
Terrebonne	81	\$5,619,609	\$5,619,609	\$0
Union	18	\$45,966,111	\$45,966,111	\$0
Vermilion	30	\$7,582,270	\$7,582,270	\$0
Vernon	18	\$1,994,314	\$1,994,314	\$0
Washington	33	\$4,024,762	\$4,024,762	\$0
Webster	28	\$4,281,048	\$4,281,048	\$0
West Baton Rouge	30	\$7,710,360	\$7,710,360	\$0
Out of State	119	\$140,287,938	\$140,287,938	\$0
All Other ¹	54	\$6,631,161	\$6,631,161	\$0
Total	2,497	\$551,774,244	\$551,774,244	\$0

1. The data for parishes with less than 10 taxpayers are grouped together in order to protect the confidentiality of each taxpayer's information per R.S. 47:1517(B)(1)(d)(ii). The parishes that are grouped together are: Catahoula, Claiborne, East Carroll, Red River, Tensas, West Carroll, West Feliciana, and Winn.

Exemptions	Number of Taxpayers	Tax Before Exemption	FYE 6-23 Revenue Loss	Tax After Exemption
COMBINED ¹				
Out of State	23	\$4,556,952	\$4,556,952	\$0
All Other ²	55	\$18,915,208	\$18,915,208	\$0
Total	78	\$23,472,160	\$23,472,160	\$0

- 1. The following exemptions are included in this Combined section: Sales of Marijuana for Therapeutic Use; Electricity for Chlor-Alkali Manufacturing Process; Sales of Food Items by Youth Organizations; Certain Aircraft Assembled in Louisiana; Admissions to places of Amusement at Camp or Retreat Facilities; Surface Preparation, Coating and Painting of Certain Aircraft; Certain Geophysical Survey Information and Data Analyses; Materials Used Directly in the Collection of Blood; Sales by State-Owned Domed Stadiums and Baseball Facilities; Materials Used in the Production or Harvesting of Catfish; Sales of Admission Tickets by Little Theater Organizations; and Tickets to Musical Performances by Nonprofit Musical Organizations; Pharmaceutical Samples Distributed in Louisiana; and Rail Rolling Stock Sold or Leased in Louisiana.
- 2. The data for parishes with less than 10 taxpayers are grouped together in order to protect the confidentiality of each taxpayer's information per R.S. 47:1517(B)(1)(d)(iii). The sectors that are grouped together are: Acadia, Ascension, Assumption, Bossier, Caddo, Calcasieu, East Baton Rouge, Iberia, Iberville, Jefferson, Lafayette, Lafourche, LaSalle, Orleans, Rapides, Richland, St. Bernard, St. Mary, St. Tammany, Tangipahoa, Terrebonne, Vermilion, Webster, and Winn.

Tax Incentives and Exemption Contracts

		Nember	Tour Bodows	EVE 6 00	T A (1
Exe	mptions	Number of Taxpayers	Tax Before Exemption	FYE 6-23 Revenue Loss	Tax After Exemption
5.	MOTION PICTURE INVES	TOR TAX CRED	IT		
	East Baton Rouge	13	\$21,680,626	\$21,680,626	\$0
	Lafayette	10	\$512,996	\$512,996	\$0
	Orleans	28	\$3,547,802	\$3,547,802	\$0
	Out of State	26	\$103,341,270	\$103,341,270	\$0
	All Other ¹	35	\$5,399,516	\$5,399,516	\$0
	Total	112	\$134,482,210	\$134,482,210	\$0
6.	RESEARCH AND DEVEL	OPMENT TAX C	REDIT		
	East Baton Rouge	59	\$11,890,508	\$2,699,611	\$9,236,807
	Jefferson	14	\$1,363,249	\$471,400	\$922,891
	Lafourche	15	\$1,114,822	\$563,997	\$550,825
	Orleans	38	\$10,761,718	\$2,908,294	\$7,955,615
	St. Tammany	10	\$626,530	\$394,546	\$231,984
	Out of State	27	\$5,498,988	\$2,949,304	\$2,999,504
	All Other ²	36	\$2,956,578	\$1,500,932	\$1,486,236
	Total	199	\$34,212,393	\$11,488,084	\$23,383,862

Exe	mptions	Number of Taxpayers	Tax Before Exemption	FYE 6-23 Revenue Loss	Tax After Exemption
7.	DIGITAL INTERACTIVE N	IEDIA & SOFTW	ARE TAX CREDIT		
	Orleans	12	\$46,778	\$3,327,671	\$0
	Out of State	10	\$63,107	\$6,656,528	\$0
	All Other ³	19	\$64,627	\$6,930,678	\$12,340
	Total	41	\$174,512	\$16,914,877	\$12,340
12.	INDUSTRIAL TAX EQUALIZATION PROGRAM				
	All Other⁴	26	\$3,478,966	\$2,204,958	\$1,274,008
	Total	26	\$3,478,966	\$2,204,958	\$1,274,008

13. EXEMPTIONS FOR MANUFACTURING ESTABLISHMENTS

This exemption was claimed by less than 10 taxpayers. Therefore, it is included in the Combined listing at the end of the tax with other exemptions per R.S. 47:1517(B)(1)(d)(ii) to protect the confidentiality of each taxpayer's information.

Footnotes for Tax Incentives and Exemption Contracts

- 1. The data for parishes with less than 10 taxpayers are grouped together in order to protect the confidentiality of each taxpayer's information per R.S. 47:1517(B)(1)(d)(ii). The parishes that are grouped together are: Ascension, Assumption, Caddo, Jefferson, Lincoln, Natchitoches, Ouachita, Plaquemines, Pointe Coupee, St. Bernard, St. Charles, St. Tammany, Tangipahoa, and Terrebonne.
- 2. The data for parishes with less than 10 taxpayers are grouped together in order to protect the confidentiality of each taxpayer's information per R.S. 47:1517(B)(1)(d)(ii). The parishes that are grouped together are:

 Ascension, Bossier, Caddo, Calcasieu, Iberville, Lafayette, Lincoln, Livingston, Ouachita, Plaquemines, Pointe Coupee, St. Bernard, St. Charles, St. Martin, Tangipahoa, Terrebonne, West Baton Rouge, and West Feliciana.
- 3. The data for parishes with less than 10 taxpayers are grouped together in order to protect the confidentiality of each taxpayer's information per R.S. 47:1517(B)(1)(d)(ii). The parishes that are grouped together are: Ascension, Caddo, East Baton Rouge, Jefferson, Lafayette, and St. Tammany.
- 4. The data for parishes with less than 10 taxpayers are grouped together in order to protect the confidentiality of each taxpayer's information per R.S. 47:1517(B)(1)(d)(ii). The parishes that are grouped together are: East Baton Rouge, Jefferson, Rapides, St. Tammany, and Out of State.

Tax Incentives and Exemption Contracts

Exe	mptions	Number of Taxpayers	Tax Before Exemption	FYE 6-23 Revenue Loss	Tax After Exemption
14.	ENTERPRISE ZONES				
	Caddo	10	\$3,993,230	\$256,092	\$3,947,469
	East Baton Rouge	27	\$7,774,603	\$5,772,545	\$6,260,921
	Lafayette	10	\$122,467	\$115,883	\$12,855
	Lafourche	12	\$3,168,933	\$84,553	\$3,084,380
	Orleans	13	\$2,697,380	\$9,746,765	\$2,287,414
	Out of State	53	\$3,388,984	\$545,572	\$2,843,412
	All Other ¹	43	\$2,324,487	\$6,548,728	\$2,071,476
	Total	168	\$23,470,084	\$23,070,138	\$20,507,927

15. SOUND RECORDING INVESTOR TAX CREDIT

This exemption was claimed by less than 10 taxpayers. Therefore, it is included in the Combined listing at the end of the tax with other exemptions per R.S. 47:1517(B)(1)(d)(ii) to protect the confidentiality of each taxpayer's information.

19. A	ANGEL INVESTOR TAX CREDIT PROGRAM					
C	Caddo	48	\$4,404,796	\$265,621	\$4,146,282	
C	Calcasieu	10	\$364,077	\$24,497	\$340,178	
E	ast Baton Rouge	28	\$3,704,315	\$258,425	\$3,445,890	
J	efferson	25	\$1,803,653	\$126,896	\$1,676,757	
C	Orleans	71	\$4,182,561	\$602,419	\$3,594,890	
S	St. Tammany	22	\$2,125,871	\$224,576	\$1,909,629	
C	Out of State	12	\$521,474	\$54,027	\$469,967	
Α	III Other ²	36	\$1,533,044	\$225,553	\$1,310,469	
Т	otal	252	\$18,639,791	\$1,782,014	\$16,894,062	

	Number of	Tax Before	FYE 6-23	Tax After
Exemptions	Taxpayers	Exemption	Revenue Loss	Exemption
			-	

MUSICAL & THEATRICAL PRODUCTIONS TAX CREDIT

This exemption was claimed by less than 10 taxpayers. Therefore, it is included in the Combined listing at the end of the tax with other exemptions per R.S. 47:1517(B)(1)(d)(ii) to protect the confidentiality of each taxpayer's information.

21. RETENTION AND MODERNIZATION CREDIT

This exemption was claimed by less than 10 taxpayers. Therefore, it is included in the Combined listing at the end of the tax with other exemptions per R.S. 47:1517(B)(1)(d)(ii) to protect the confidentiality of each taxpayer's information.

23.	LOUISIANA QUALITY JOBS PROGRAM					
	Calcasieu	10	\$77,636,158	\$82,507,382	\$0	
	East Baton Rouge	10	\$0	\$1,699,621	\$0	
	Jefferson	13	\$0	\$2,493,000	\$0	
	All Other ³	77	\$24,298,998	\$63,361,653	\$0	
	Total	110	\$101,935,156	\$150,061,656	\$0	

27. PROCUREMENT PROCESSING COMPANY REBATE PROGRAM

This exemption was claimed by less than 10 taxpayers. Therefore, it is included in the Combined listing at the end of the tax with other exemptions per R.S. 47:1517(B)(1)(d)(ii) to protect the confidentiality of each taxpayer's information.

COMBINED⁴				
All Other⁵	14	\$161,767	\$77,094,734	\$116,520
Total	14	\$161,767	\$77,094,734	\$116,520

Footnotes for Tax Incentives and Exemption Contracts

- 1. The data for parishes with less than 10 taxpayers are grouped together in order to protect the confidentiality of each taxpayer's information per R.S. 47:1517(B)(1)(d)(ii). The parishes that are grouped together are: Allen, Ascension, Calcasieu, East Feliciana, Grant, Iberville, Jefferson, Jefferson Davis, Lincoln, Livingston, Morehouse, Ouachita, Rapides, St. Charles, St. John the Baptist, St. Landry, St. Mary, St. Tammany, Tangipahoa, Terrebonne, and West Baton Rouge.
- 2. The data for parishes with less than 10 taxpayers are grouped together in order to protect the confidentiality of each taxpayer's information per R.S. 47:1517(B)(1)(d)(ii). The parishes that are grouped together are: Ascension, Bossier, Jefferson Davis, Lafayette, Ouachita, Plaquemines, Rapides, St. Charles, St. James, St. John the Baptist, St. Landry, St. Mary, Tangipahoa, Terrebonne, West Feliciana, and Winn.
- 3. The data for parishes with less than 10 taxpayers are grouped together in order to protect the confidentiality of each taxpayer's information per R.S. 47:1517(B)(1)(d)(ii). The parishes that are grouped together are:

 Ascension, Beauregard, Bossier, Caddo, Cameron, Concordia, East Feliciana, Iberia, Iberville, Jefferson Davis, Lafayette, LaSalle, Lincoln, Livingston, Morehouse, Natchitoches, Orleans, Ouachita, Pointe Coupee, Rapides,
 Red River, St. Bernard, St. James, St. John the Baptist, St. Mary, St. Tammany, Tangipahoa, Terrebonne, Vernon, Webster, West Baton Rouge, and Out of State.
- 4. The following exemptions are included in this Combined section: New Markets Tax Credit; Exemptions for Manufacturing Establishments; Sound Recording Investor Tax Credit; Musical & Theatrical Productions Tax Credit; Retention and Modernization Credit; and Procurement Processing Company Rebate Program.
- 5. The data for parishes with less than 10 taxpayers are grouped together in order to protect the confidentiality of each taxpayer's information per R.S. 47:1517(B)(1)(d)(ii). The parishes that are grouped together are: East Baton Rouge, Calcasieu, Jefferson, Orleans, Rapides, and Out of State.

Five-Year Revenue Loss Tobacco Tax

Exe	mptions	Number of Taxpayers	Tax Before Exemption	FYE 6-23 Revenue Loss	Tax After Exemption	
1.	TOBACCO STAMPS				·	
	Out of State	19	\$69,566,040	\$3,478,302	\$66,087,738	
	All Other ¹	17	\$132,924,240	\$6,646,212	\$126,278,028	
	Total	36	\$202,490,280	\$10,124,514	\$192,365,766	
2.	TIMELY FILING AND PAY	MENT				
	East Baton Rouge	12	\$1,990,406	\$96,418	\$1,893,988	
	St. Tammany	10	\$589,431	\$15,665	\$573,766	
	Out of State	68	\$16,256,718	\$796,633	\$15,460,085	
	All Other ²	60	\$50,587,234	\$1,694,197	\$48,893,037	
	Total	150	\$69,423,789	\$2,602,913	\$66,820,876	
4.	RETURN OF TAXABLE C	IGARETTES TO	THE MANUFACTUR	RER		
	All Other ³	22	\$88,187,670	\$466,442	\$87,721,228	
	Total	22	\$88,187,670	\$466,442	\$87,721,228	
5.	RETURN OF TAXABLE PRODUCT TO THE MANUFACTURER					
	This exemption is include	ded in Other Ex	kemptions.			

Exemptions		Number of Taxpayers	Tax Before Exemption	FYE 6-23 Revenue Loss	Tax After Exemption
7.	SALES TO THE FEDERAL GOVERNMENT AND ITS AGENCIES				
	This exemption is included in Other Exemptions.				
8.	INTERSTATE SHIPMENTS OF CIGARETTES				
	All Other⁴	10	\$160,797,455	\$62,574,152	\$98,223,303
	Total	10	\$160,797,455	\$62,574,152	\$98,223,303
9.	INTERSTATE SHIPMENTS OF TOBACCO PRODUCTS				
	This exemption is included in Other Exemptions.				
	OTHER EXEMPTIONS				
	Out of State	14	\$63,475,840	\$352,584	\$63,123,256
	All Other⁵	30	\$239,133,720	\$16,687,024	\$222,446,696
	Total	44	\$302,609,560	\$17,039,608	\$285,569,952

Footnotes for Tobacco Tax

- 1. The data for parishes with less than 10 taxpayers are grouped together in order to protect the confidentiality of each taxpayer's information per R.S. 47:1517(B)(1)(d)(ii). The parishes that are grouped together are: Acadia, Assumption, Bossier, Caddo, Calcasieu, East Baton Rouge, Jefferson, Lafayette, Ouachita, St. Mary, St. Tammany, and West Baton Rouge.
- 2. The data for parishes with less than 10 taxpayers are grouped together in order to protect the confidentiality of each taxpayer's information per R.S. 47:1517(B)(1)(d)(ii). The parishes that are grouped together are: Acadia, Assumption, Avoyelles, Bossier, Caddo, Calcasieu, Jefferson, Lafayette, Lincoln, Orleans, Ouachita, Rapides, St. James, St. John the Baptist, St. Mary, Tangipahoa, Union, Vernon, and West Baton Rouge.
- 3. The data for parishes with less than 10 taxpayers are grouped together in order to protect the confidentiality of each taxpayer's information per R.S. 47:1517(B)(1)(d)(ii). The parishes that are grouped together are: Acadia, Assumption, Bossier, Caddo, Calcasieu, East Baton Rouge, Jefferson, Lafayette, Ouachita, St. Mary, St. Tammany, West Baton Rouge, and Out of State.
- 4. The data for parishes with less than 10 taxpayers are grouped together in order to protect the confidentiality of each taxpayer's information per R.S. 47:1517(B)(1)(d)(ii). The parishes that are grouped together are: Acadia, Bossier, Caddo, Calcasieu, East Baton Rouge, Jefferson, St. Tammany, and West Baton Rouge.
- 5. The data for parishes with less than 10 taxpayers are grouped together in order to protect the confidentiality of each taxpayer's information per R.S. 47:1517(B)(1)(d)(ii). The parishes that are grouped together are: Acadia, Assumption, Bossier, Caddo, Calcasieu, East Baton Rouge, Jefferson, Lafayette, Orleans, Ouachita, St. Mary, St. Tammany, Union, and West Baton Rouge.

EXEMPTIONS EXCLUDED FROM THE REPORT

Exemptions with a revenue loss of \$0 or negligible for FYE 6-23 are excluded from this report. Additionally, exemptions not in effect for FYE 6-23, exemptions for which there is no reporting requirement or no data available, and prohibited exemptions are also excluded from this report.

The Corporation Franchise Tax exemptions excluded from this report are: Agricultural Cooperative, Farmer Credit, and Farmers' Credit Cooperative Associations; Cooperative Marketing Associations; Credit Unions; Limited Liability Companies; Certain Foreign Corporations; Electric Cooperatives; Certain Entities; Bank-Holding Corporations; Public-Utility Holding Corporations; Public Water Utility Companies; Members of Controlled Groups that Include a Telephone Corporation; Regulated Utility Companies; Holding Company; Louisiana Work Opportunity; Donations to Assist Qualified Playgrounds; Debt Issuance Costs; Donations to Public Elementary or Secondary Schools; Donations of Materials, Equipment, or Instructors made to Certain Training Providers; Employment of the Previously Unemployed; Purchase of Qualified Recycling Equipment; Louisiana Basic-Skills Training; Apprenticeship (2007); Youth Jobs; Apprenticeship (2022); Louisiana Capital Investment; Louisiana Community Development Financial Institutions Act; Low-Income Housing; Purchases from Prison Industry Enhancement Contractors; and Milk Producers.

The Corporation Income Tax exemptions excluded from this report are: Credit Unions; Certain Foreign Corporations; Electric Cooperatives; State Banking Corporations and Shareholders; Dividends from National Banking Corporations and State Banking Corporations; Interest on State or Local Government Obligations; Certain Exempt Entities; Governmental Subsidies for Operating Public Transportation Systems; Compensation for Disaster Services; COVID-19 Relief Benefits; Percentage Depletion; I.R.C. Section 280E Expense; I.R.C. Section 280C Expense; Interest Income and Dividend Income; Hurricane Recovery Entity Benefits; Employment of Qualified Disabled Individuals; Louisiana Work Opportunity; Bone Marrow Donor Expense; Employment of Certain First-Time Nonviolent Offenders; Donations to Assist Qualified Playgrounds; Contribution of Tangible Property of a Sophisticated and Technological Nature to Educational Institutions; Employee and Dependent Health Insurance Coverage; Donations to Public Elementary or Secondary Schools; Debt Issuance Costs; Donations of Property to Certain Offices and Agencies; Donations of Materials, Equipment, or Instructors Made to Certain Training Providers; Employment of the Previously Unemployed; Purchase of Qualified Recycling Equipment; Louisiana Basic-Skills Training; Apprenticeship (2007); New Jobs; Certain Refunds Issued by Utilities; Hiring Eligible Re-Entrants; Neighborhood Assistance; Louisiana Community Development Financial Institutions Act; Youth Jobs; Apprenticeship (2022); Donations to Qualified Foster Care Organizations; Donations to Eligible Maternal Wellness Centers; Low-Income Housing; Purchases from Prison Industry Enhancement Contractors; Solar Energy System; Restaurants Recycling of Oyster Shells; COVID-19 Pandemic ATC License; and Donations to School Tuition Organization (Rebate).

The **Fiduciary Income Tax** exemptions excluded from this report are: Interest on State or Local Government Obligations; Pass-Through Entity Tax Election; Compensation for Disaster Services; Employment of Qualified Disabled Individuals; Contribution of Tangible Property of a Sophisticated and Technological Nature to Educational Institutions; Certain Refunds Issued by Utilities; Louisiana Work Opportunity; Employment of Certain First-Time Nonviolent Offenders; Bone Marrow Donor Expense; Pregnancy Related Death; Employment of the Previously Unemployed; Purchase of Qualified Recycling Equipment; Donations to Assist Qualified Playgrounds; Louisiana Basic-Skills Training; Debt Issuance Costs; Donations of Materials, Equipment, or Instructors Made to Certain Training Providers; Youth Jobs; Apprenticeship; Donations to Qualified Foster Care Organization; Apprenticeship (2007); Donations to Eligible Maternal Wellness Centers; Ad Valorem Tax on Natural Gas; Ad Valorem Tax Paid by Certain Telephone Companies; Purchases from Prison Industry Enhancement Contractors; LA Citizens Property Insurance Corporation Assessments; Solar Energy System; Conversion of Vehicles to Alternative Fuel; COVID-19 Pandemic ATC License; Restaurant Recycling of Oyster Shells; and Donations to School Tuition Organization (Rebate).

The **Individual Income Tax** exemptions excluded from this report are: Interest on State or Local Government Obligations; Compensation for Disaster Services; Mobile Workforce; Digital Nomad; Entity-Level Income Taxes Paid to Other States; Construction Code Retrofitting; Hurricane Recovery Entity Benefits; Teachers; Employment of Qualified Disabled Individuals; COVID-19 Educational Expenses; Contribution of Tangible Property of a Sophisticated and Technological Nature to Educational Institutions; Louisiana Work Opportunity; Gasoline & Special Fuels Taxes for Commercial Fisherman; Family Responsibility; Small-Town Health Professional; Bone Marrow Donor Expense; Educational Expense Incurred for a Degree Related to Law Enforcement; Employment of Certain First-Time Drug Offenders; Purchase of Bulletproof Vest; Employment of Certain First-Time Nonviolent Offenders; Accessible and Barrier-Free Constructed Home; Pregnancy Related Death; Firearm Safety Device; Donations to Assist Qualified Playgrounds; Debt Issuance Costs; Donations of Property to Certain Offices and Agencies; Donations of Materials, Equipment, or Instructors made to Certain Training Providers; Long-Term Insurance Premiums; Living Organ

Donation; Employment-Related Expenses for Maintaining Household for Certain Disabled Dependents; Employment of the Previously Unemployed; Donations to Eligible Maternal Wellness Centers; Louisiana Basic-Skills Training; Apprenticeship (2007); Youth Jobs; Apprenticeship; Donations to Qualified Foster Care Organizations; Louisiana Community Development Financial Institutions; Low-Income Housing; Property Insurance; Amounts Paid by Certain Military Servicemembers for Obtaining Louisiana Hunting and Fishing Licenses; Adoption of Unrelated Infant; Ad Valorem Tax on Natural Gas; Ad Valorem Tax Paid by Certain Telephone Companies; Purchases from Prison Industry Enhancement Contractors; Solar Energy System; Restaurant Recycling of Oyster Shells; COVID-19 Pandemic ATC License; Donations to School Tuition Organization (Rebate); and Frontline Workers COVID-19 Hazard Pay.

The **Liquors – Alcoholic Beverage Tax** exemptions excluded from this report are: Antiseptic, Scientific, Religious, and Chemical Uses (Liquor and Wine); and Sales to Ships Engaged in Interstate or Foreign Commerce (Low Alcohol).

The Miscellaneous Taxes exemptions excluded from this report are: CBD Products Approved for Marketing as a Prescription Medication (Consumable Hemp Products Tax); CBD Products Recommended for Therapeutic Use Pursuant to R.S. 40:1046 (Consumable Hemp Products Tax); Ten-Mile Zone (Inspection and Supervision Fee); Power Cost (Inspection and Supervision Fee); Prepaid Wireless Devices and Wireless Devices Used for Data Only (Telecommunication Tax for the Deaf); and Sales to the Federal Government and Its Agencies (Telecommunication Tax for the Deaf).

The Natural Resources – Severance Tax exemptions excluded from this report are: Produced Outside the State of Louisiana; Consumed in the Production of Natural Resources in the State of Louisiana (Gas); Deep Wells (Gas Suspension); Orphan Wells (Gas Special Rate); Produced Water Injection (Gas Wells); Orphan Well Rework (Oil Exemption); Stripper Oil Wells - Value Less than \$20 per Barrel; Orphan Wells (Oil Special Rate); Salvage Oil; Horizontal Mining and Drilling Projects (Oil); Produced Water Injection (Oil); and Owned and Severed by Political Subdivisions (Minerals).

The **Petroleum Products Tax** exemptions excluded from this report are: Cashinghead Gasoline; School Bus Drivers (Gasoline); Diesel Fuels Used in Licensed Vehicles by Commercial Fisherman; School Bus Drivers (Special Fuels); Timely Filing and Payment by Dealers (Special Fuels); and Undyed Diesel Fuels Used by Commercial Fisherman.

The **Sales Tax** exemptions excluded from this report are: Purchases by Pari-Mutuel Horse Racetracks; Purchases by Off-Track Wagering Facilities; Purchases by Louisiana Insurance Guaranty Association; Purchases, Services and Rentals by a Private Company Working for Local Authority on Construction or Operation of Sewerage or Wastewater Treatment Facilities; Separately Stated Labor Charges on Property Repaired Out-of-State; Manufacturers Rebates Paid Directly to a Dealer; Room Rentals at Camp and Retreat Facilities; Room Rentals at Certain Homeless Shelters; Rental or Purchase of Airplanes or Airplane Equipment and Parts by Louisiana Domiciled Commuter Airlines; Sales and Rentals to Boys State of Louisiana, Inc. and Girls State of Louisiana, Inc.; Vehicle Rentals for Re-Rent to Warranty Customers; Property Used in the Manufacture, Production, or Extraction of Unblended Diesel; Leases or Rentals of Pallets Used in Packaging Products Produced by a Manufacturer; Purchases of Certain Bibles, Songbooks, or Literature by Certain Religious Institutions for Religious Instructional Classes; Purchases by the Society of the Little Sisters of the Poor; Pollution Control Devices and Systems; Pelletized Paper Waste Used in a Permitted Boiler; Sales of Telephone Directories by Advertising Companies; Sales of Cellular Telephones and Electronic Accessories; Donation of Toys; Purchases of Storm Shutter Devices; Sales of Tangible Personal Property by the Louisiana Military Department; Sales of Anthropogenic Carbon Dioxide Use in Qualified Tertiary Recovery Projects; Qualifying Events Providing Louisiana Heritage, Culture, Crafts, Art, Food and Music Sponsored by a Domestic Nonprofit Organization; Specialty Mardi Gras Items Purchased or Sold by Certain Organizations; Admissions to Museums; Vehicle Repairs Subsequent to Warranty Lapse; Purchases of Certain Custom Computer Software; Apheresis Kits and Leuko Reduction Filters; Purchases of Machinery and Equipment by Owners of Certain Radio Stations; Sales of Newspapers; Use Tax on Residue or Byproducts Consumed by the Producer; Miscellaneous Telecommunication Services; Telecommunications Services Through Coin-Operated Telephones; Interstate Telecommunications Services Purchased by Defined Call Centers; Purchases by a Public Trust; Boats, Vessels, and Other Water Craft as Demonstrators; Purchases of Off-Road Vehicles by Certain Buyers Domiciled in Another State; Sales of Gasoline (not subject to motor fuels tax); Steam Used in Processing of Raw Agricultural Product; Sale and Purchase of Electricity for Use in Production Activity of Stripper Wells; Trucks, Automobiles, and New Aircraft Removed from Inventory for Use as Demonstrators; Patient Aids for Home Use when Prescribed by a Physician; Adaptive Driving Equipment and Motor Vehicle Modification; Sales of Bakery Products for Home Consumption; Fees Paid by Radio and Television Broadcasters for the Rights to Broadcast Film, Video, and Tapes; Kidney Dialysis Machines, Parts, and Supplies for Home Use when Prescribed by a Physician; Sales of Insulin; Sales of Utilities to Commercial Farmers for On-Farm Storage; Rentals of Motion Picture Film to Commercial Theaters; Additional Tax Levy on Contracts Entered into Prior to and Within 90 Days of Tax Levy; Sales of Newspapers by Religious Organizations; Sales by Thrift Shops on Military Installations; Sales to Nonprofit Literacy Organizations;


Sales or Purchases by Blind Persons Operating Small Businesses; Purchases by Certain Organizations that Promote Training for the Blind; Outside Gate Admissions and Parking Fees at Fairs, Festivals, and Expositions Sponsored by Nonprofit Organizations; Certain Seafood-Processing Facilities; Certain Purchases by Student Farmers; New Vehicles Furnished by a Dealer for Driver-Education Programs; Sales of Gasohol (not subject to motor fuels tax); Construction Materials and Operating Supplies for Certain Nonprofit Retirement Centers; Leases of Motor Vehicles for Re-Lease or Re-Rent by Qualified Lessors; Specialty Mardi Gras Items Purchased or Sold by Certain Organizations; Purchases and Sales by Ducks Unlimited and Bass Life; Tickets to Dance, Drama, or Performing Arts Presentations by Certain Nonprofit Organizations; Purchases by and Sales by Certain Nonprofit Organizations Dedicated to the Conservation of Fish and Migratory Waterfowl; Raw Materials Used in the Printing Process; Catalogs Distributed in Louisiana; Certain Contract Carrier Buses Used 80 Percent in Interstate Commerce; Sales of Railroad Ties to Railroads for Use in Other States; Sickle Cell Disease Organizations; Annual Louisiana Sales Tax Holiday; Sales of Original One-of-a-Kind Works of Art Sold in Certain Locations; Hurricane Preparedness Louisiana Sales Tax Holiday; Sales of Construction Materials to Habitat for Humanity, Fuller Center for Housing and Make it Right Foundation; Sales of Construction Materials to Animal Shelters for Construction of New Animal Shelters in Louisiana; Purchase of Certain Water Conservation Equipment for Use in the Sparta Groundwater Conservation District; Second Amendment Sales Tax Holiday; Purchase, Lease or Repair of Certain Capital Equipment and Computer Software by Qualifying Radiation Therapy Treatment Centers; Purchases of Construction Materials by Hands on New Orleans and Rebuilding Together New Orleans Covenant Partners; Purchase of Breastfeeding Items; Purchases by The Fore! Kids Foundation; Sales of Construction Materials to the Make It Right Foundation; Sales of Construction Materials to the St. Bernard Project, Inc.; Hurricane Laura, Hurricane Delta and COVID-19 Pandemic Sales Tax Holiday; Purchases of Feminine Hygiene Products, Diapers, or Both for Individual Personal Use; Antique Airplanes Held by Private Collectors and Not Used for Commercial Purposes; Sale of Certain Antique Motor Vehicles; Business to Business Samples at Conventions, Trade Shows, Conferences and Similar Events; Sales of Agriculture Fencing Materials to Commercial Farmers; Certain Interchangeable Components, Optional Method to Determine; Helicopters Leased for Use in the Extraction, Production, or Exploration for Oil, Gas, or Other Minerals; Cash-Basis Sales Tax Reporting and Remitting for Health and Fitness Club Membership Contracts; Cash-Basis Reporting Procedure for Rental and Lease Transactions; Collection from Interstate and Foreign Transportation Dealers; Extended Time to Register Mobile Homes; "Sales or Cost Price" of Refinery Gas; News Publications Distributed at No Cost to Readers; Leases or Rentals

of Railroad Rolling Stock and Leases or Rentals by Railway Companies and Railroad Corporations; Sales Through Coin-Operated Vending Machines; State Sales Tax Paid on Property Destroyed in a Natural Disaster; Materials Used in the Construction, Restoration, or Renovation of Housing in Designated Areas; Sales, Leases, or Rentals of Durable Medical Equipment Paid by or Under Provisions of Medicare; Sales Tax Collected by Qualified Charitable Institutions; Fiber-Optic Cable Equipment Rebate; Hurricane Impacted Agricultural Fencing; Credit for Sales and Use Taxes Paid to Other States on Property Imported into Louisiana; Credit for Use Tax Paid on Automobiles Imported by Certain Members of the Armed Services; and Use of Vehicles in Louisiana by Active Military Personnel.


The Tax Incentives and Exemption Contracts excluded from this report are: Atchafalaya Trace Heritage Area Development Zone Tax Exemption; Brownfields Investor Tax Credit; Cane River Heritage Tax Credit; Ports of Louisiana Tax Credits; Louisiana Motion Picture Incentive Program; Louisiana Capital Companies Tax Credit Program; New Markets; University Research and Development Parks; Urban Revitalization Tax Incentive Program; Mentor-Protégé Tax Credit; Technology Commercialization Credit and Jobs Program; Green Jobs Industries Credit; Corporate Tax Apportionment Program; Corporate Headquarters Relocation Program; Competitive Projects Payroll Incentive Program; and Louisiana Import Tax Credit.

The **Tobacco Tax** exemptions excluded from this report are: Sales to State Institutions, and Return of Taxable Vapor Product by Retail Dealer to the Manufacturer.

Tax Exemptions by North American Industry Classification System (NAICS) Sector



Part 8



Corporation Franchise Tax

Exe	mptions	Number of Taxpayers	Tax Before Exemption	FYE 6-23 Revenue Loss	Tax After Exemption
14.	FRANCHISE TAX SUSPE	NSION FOR CE	RTAIN BUSINESSE	S	
	Agriculture, Forestry, Fishing and Hunting	427	\$162,122	\$88,246	\$73,876
	Mining, Quarrying, and Oil and Gas Extraction	740	\$239,810	\$131,376	\$108,434
	Construction	2,207	\$730,181	\$405,053	\$325,128
	Manufacturing	1,945	\$934,357	\$449,592	\$484,765
	Wholesale Trade	1,597	\$673,322	\$340,861	\$332,461
	Retail Trade	2,466	\$1,022,686	\$547,761	\$474,925
	Transportation and Warehousing	690	\$302,134	\$145,055	\$157,079
	Information	634	\$250,522	\$126,206	\$124,316
	Finance and Insurance	1,905	\$728,090	\$382,015	\$346,075
	Real Estate and Rental and Leasing	2,438	\$890,314	\$489,736	\$400,578
	Professional, Scientific, and Technical Services	4,132	\$1,139,992	\$644,040	\$495,952
	Management of Companies and Enterprises	771	\$344,159	\$165,014	\$179,145

Exe	mptions	Number of Taxpayers	Tax Before Exemption	FYE 6-23 Revenue Loss	Tax After Exemption
14.	FRANCHISE TAX SUSPE	NSION FOR CEI	RTAIN BUSINESSE	S Continued	
	Administrative and Support and Waste Management and Re- mediation Services	977	\$303,195	\$163,900	\$139,295
	Educational Services	117	\$55,697	\$27,139	\$28,558
	Health Care and Social Assistance	1,457	\$504,532	\$285,748	\$218,784
	Arts, Entertainment, and Recreation	548	\$101,889	\$62,469	\$39,420
	Accommodation and Food Services	944	\$330,283	\$192,748	\$137,535
	Other Services (except Public Administration)	1,694	\$488,536	\$277,780	\$210,756
	Unknown	868	\$240,575	\$139,390	\$101,185
	All Other	42	\$20,182	\$9,509	\$10,673
	Total	26,599	\$9,462,578	\$5,073,638	\$4,388,940

Footnotes for Corporation Franchise Tax:

1. The data for NAICS sectors with less than 10 taxpayers are grouped together in order to protect the confidentiality of each taxpayer's information per R.S. 47:1517(B)(1)(d)(ii). The sectors that are grouped together are: Utilities and Public Administration.

Fye	mptions	Number of Taxpayers	Tax Before Exemption	FYE 6-23 Revenue Loss	Tax After Exemption
24.	REHABILITATION OF HIS			rievenue 2000	Exemption
	All Other ¹	36	\$5,785,375	\$4,276,716	\$1,564,405
	Total	36	\$5,785,375	\$4,276,716	\$1,564,405
30.	INVENTORY TAX/AD VAL	OREM TAX			
	Mining, Quarrying, and Oil and Gas Extraction	25	\$7,902,206	\$3,251,812	\$5,178,259
	Construction	25	\$28,482	\$296,161	\$20,261
	Manufacturing	173	\$42,192,901	\$32,318,654	\$13,417,190
	Wholesale Trade	116	\$3,439,434	\$4,987,232	\$1,645,314
	Retail Trade	511	\$17,977,226	\$20,026,436	\$7,180,680
	Finance and Insurance	10	\$2,765,947	\$2,650,404	\$115,998
	Real Estate and Rental and Leasing	15	\$540,866	\$1,251,595	\$157,550
	Professional, Scientific, and Technical Services	30	\$4,524,088	\$4,035,658	\$761,465
	Management of Companies and Enterprises	57	\$19,017,577	\$16,442,505	\$6,706,919
	Health Care and Social Assistance	21	\$61,453	\$47,705	\$38,974

Exe	mptions	Number of Taxpayers	Tax Before Exemption	FYE 6-23 Revenue Loss	Tax After Exemption
30.	INVENTORY TAX/AD VAL	OREM TAX C	ontinued		
	Accommodation and Food Services	99	\$409,731	\$190,139	\$281,529
	Other Services (except Public Administration)	56	\$1,800,609	\$744,398	\$1,289,148
	Unknown	330	\$24,770,090	\$19,029,661	\$10,997,572
	All Other ²	29	\$6,556,643	\$1,739,919	\$5,510,377
	Total	1,497	\$131,987,253	\$107,012,279	\$53,301,236

31. AD VALOREM TAX ON NATURAL GAS

This exemption was claimed by less than 10 taxpayers. Therefore, it is included in the Combined listing at the end of the tax with other exemptions per R.S. 47:1517(B)(1)(d)(ii) to protect the confidentiality of each taxpayer's information.

32.	AD VALOREM TAX ON OFFSHORE VESSELS					
	Unknown	15	\$118,022	\$1,039,386	\$38,148	
	All Other ³	17	\$627,014	\$2,988,081	\$123,181	
	Total	32	\$745,036	\$4,027,467	\$161,329	

Footnotes for Corporation Franchise Tax

- 1. The data for NAICS sectors with less than 10 taxpayers are grouped together in order to protect the confidentiality of each taxpayer's information per R.S. 47:1517(B)(1)(d)(ii). The sectors that are grouped together are: Mining, Quarrying, and Oil and Gas Extraction; Construction; Manufacturing; Retail Trade; Transportation and Warehousing; Information; Real Estate and Rental and Leasing; Professional, Scientific, and Technical Services; Management of Companies and Enterprises; Health Care and Social Assistance; Other Services (except Public Administration); and Unknown.
- 2. The data for NAICS sectors with less than 10 taxpayers are grouped together in order to protect the confidentiality of each taxpayer's information per R.S. 47:1517(B)(1)(d)(ii). The sectors that are grouped together are: Agriculture, Forestry, Fishing and Hunting; Utilities; Transportation and Warehousing; Information; Administrative and Support and Waste Management and Remedial Services; and Arts, Entertainment, and Recreation.
- 3. The data for NAICS sectors with less than 10 taxpayers are grouped together in order to protect the confidentiality of each taxpayer's information per R.S. 47:1517(B)(1)(d)(ii). The sectors that are grouped together are: Construction, Manufacturing, Transportation and Warehousing, Real Estate and Rental and Leasing, Management of Companies and Enterprises, and Other Services (except Public Administration).

Corporation Franchise Tax

Exe	mptions	Number of Taxpayers	Tax Before Exemption	FYE 6-23 Revenue Loss	Tax After Exemption
33.	AD VALOREM TAX PAID	BY CERTAIN TEI	LEPHONE COMPAN	NIES	
	All Other ¹	22	\$2,893,980	\$1,547,415	\$1,488,656
	Total	22	\$2,893,980	\$1,547,415	\$1,488,656
36.	SCHOOL READINESS CH	HILD CARE PRO	VIDER		
	Health Care and Social Assistance	11	\$12,255	\$713,764	\$0
	All Other ²	14	\$125,394	\$492,250	\$106,327
	Total	25	\$137,649	\$1,206,014	\$106,327

Exe	mptions	Number of Taxpayers	Tax Before Exemption	FYE 6-23 Revenue Loss	Tax After Exemption	
37.	SCHOOL READINESS BU	JSINESS-SUPP	ORTED CHILD CAR	E		
	This exemption was claimed by less than 10 taxpayers. Therefore, it is included in the Combined listing at the end of the tax with other exemptions per R.S. 47:1517(B)(1)(d)(ii) to protect the confidentiality of each taxpayer's information.					
38.	SCHOOL READINESS FE	ES AND GRAN	TS TO RESOURCE	AND REFERRAL AC	GENCIES	
	All Other ³	21	\$466,470	\$121,328	\$411,731	
	Total	21	\$466,470	\$121,328	\$411,731	
	COMBINED⁴					
	All Other⁵	21	\$18,148,183	\$4,405,642	\$14,134,046	
	Total	21	\$18,148,183	\$4,405,642	\$14,134,046	

Footnotes for Corporation Franchise Tax

- 1. The data for NAICS sectors with less than 10 taxpayers are grouped together in order to protect the confidentiality of each taxpayer's information per R.S. 47:1517(B)(1)(d)(ii). The sectors that are grouped together are: Information; Professional, Scientific, and Technical Services; Management of Companies and Enterprises; Administrative and Support and Waste Management and Remedial Services; and Unknown.
- 2. The data for NAICS sectors with less than 10 taxpayers are grouped together in order to protect the confidentiality of each taxpayer's information per R.S. 47:1517(B)(1)(d)(ii). The sectors that are grouped together are: Manufacturing, Educational Services, Other Services (except Public Administration), and Unknown.
- 3. The data for NAICS sectors with less than 10 taxpayers are grouped together in order to protect the confidentiality of each taxpayer's information per R.S. 47:1517(B)(1)(d)(ii). The sectors that are grouped together are: Mining, Quarrying, and Oil and Gas Extraction; Manufacturing; Retail Trade; Real Estate and Rental and Leasing; Professional, Scientific, and Technical Services; Administrative and Support and Waste Management and Remediation Services; Educational Services; Health Care and Social Assistance; Arts, Entertainment, and Recreation; Accommodation and Food Services; and Unknown.
- 4. The following exemptions are included in this Combined section: Ad Valorem Tax on Natural Gas and School Readiness Business-Supported Child Care.
- 5. The data for NAICS sectors with less than 10 taxpayers are grouped together in order to protect the confidentiality of each taxpayer's information per R.S. 47:1517(B)(1)(d)(ii). The sectors that are grouped together are: Utilities; Manufacturing; Retail Trade; Real Estate and Rental and Leasing; Professional, Scientific, and Technical Services; Management of Companies and Enterprises; and Unknown.

Exemptions	Number of Taxpayers	Tax Before Exemption	FYE 6-23 Revenue Loss	Tax After Exemption
9. SUBCHAPTER S CORPO		Exemption	nevenue 2000	Exemption
Agriculture, Forestry,	-			
Fishing and Hunting	879	\$14,008,695	\$14,016,734	(\$8,039)
Mining, Quarrying, and Oil and Gas Extraction	792	\$13,477,156	\$13,439,485	\$37,671
Utilities	33	\$1,629,313	\$1,629,313	\$0
Construction	3,460	\$70,951,193	\$70,912,024	\$39,169
Manufacturing	1,521	\$52,660,134	\$52,231,951	\$428,183
Wholesale Trade	1,146	\$60,467,982	\$60,290,044	\$177,938
Retail Trade	3,514	\$102,260,588	\$102,456,961	(\$196,373)
Transportation and Warehousing	1,009	\$19,450,551	\$19,440,081	\$10,470
Information	219	\$1,575,787	\$1,573,823	\$1,964
Finance and Insurance	1,701	\$46,701,068	\$46,391,816	\$309,252
Real Estate and Rental and Leasing	3,704	\$53,687,813	\$53,427,255	\$260,558
Professional, Scientific, and Technical Services	6,442	\$96,038,917	\$95,645,025	\$393,892
Management of Companies and Enterprises	291	\$64,409,157	\$64,195,994	\$213,163
Administrative and Support and Waste Management and Re- mediation Services	1,075	\$28,756,852	\$28,708,444	\$48,408
Educational Services	142	\$801,987	\$801,987	\$0
Health Care and Social Assistance	4,106	\$88,112,615	\$88,170,215	(\$57,600)
Arts, Entertainment, and Recreation	627	\$7,262,179	\$7,255,558	\$6,621
Accommodation and Food Services	1,634	\$32,071,280	\$31,972,598	\$98,682
Other Services (except Public Administration)	3,367	\$34,804,244	\$34,764,173	\$40,071
Public Administration	10	\$85,160	\$87,626	(\$2,466)
Unknown	1,040	\$36,925,405	\$36,838,784	\$86,621
Total	36,712	\$826,138,076	\$824,249,891	\$1,888,185

Exemptions	Number of Taxpayers	Tax Before Exemption	FYE 6-23 Revenue Loss	Tax After Exemption		
13. NET LOUISIANA OPERATING LOSS						
Agriculture, Forestry, Fishing and Hunting	177	\$3,854,351	\$1,751,982	\$2,102,369		
Mining, Quarrying, and Oil and Gas Extraction	300	\$33,131,406	\$20,322,054	\$12,809,352		
Construction	546	\$20,577,174	\$4,389,627	\$16,187,547		
Manufacturing	959	\$96,268,069	\$47,648,887	\$48,619,182		
Wholesale Trade	519	\$35,605,985	\$11,207,757	\$24,398,228		
Retail Trade	834	\$29,461,869	\$10,146,054	\$19,315,815		
Transportation and Warehousing	252	\$20,168,723	\$12,049,884	\$8,118,839		
Information	251	\$45,884,125	\$11,274,864	\$34,609,261		
Finance and Insurance	848	\$63,898,873	\$20,075,852	\$43,823,021		
Real Estate and Rental and Leasing	736	\$21,946,774	\$6,928,818	\$15,017,956		
Professional, Scientific, and Technical Services	1,129	\$18,501,891	\$5,855,654	\$12,646,237		
Management of Companies and Enterprises	509	\$113,376,996	\$44,414,845	\$68,962,151		
Administrative and Support and Waste Management and Remediation Services	288	\$3,595,968	\$981,013	\$2,614,955		
Educational Services	39	\$1,314,176	\$658,211	\$655,965		
Health Care and Social Assistance	338	\$6,699,697	\$3,014,915	\$3,684,782		
Arts, Entertainment, and Recreation	90	\$3,601,525	\$2,169,462	\$1,432,063		
Accommodation and Food Services	247	\$6,745,406	\$3,970,780	\$2,774,626		
Other Services (except Public Administration)	746	\$26,955,515	\$3,957,176	\$22,998,339		
Unknown	1,611	\$122,007,733	\$41,775,702	\$80,232,031		
All Other ¹	27	\$7,142,401	\$3,823,207	\$3,319,194		
Total	10,446	\$680,738,657	\$256,416,744	\$424,321,913		

Footnotes for Corporation Income Tax

1. The data for NAICS sectors with less than 10 taxpayers are grouped together in order to protect the confidentiality of each taxpayer's information per R.S. 47:1517(B)(1)(d)(ii). The sectors that are grouped together are: Utilities and Public Administration.

	Number of	Tax Before	FYE 6-23	Tax After
Exemptions	Taxpayers	Exemption	Revenue Loss	Exemption
19. PASS-THROUGH ENTITY	TAX ELECTION			
Construction	15	\$362,459	\$185,310	\$177,149
Manufacturing	21	\$3,929,762	\$1,081,178	\$2,848,584
Wholesale Trade	20	\$10,310,296	\$2,816,202	\$7,494,094
Retail Trade	49	\$9,400,817	\$2,576,782	\$6,824,035
Finance and Insurance	17	\$1,559,822	\$556,205	\$1,003,617
Real Estate and Rental and Leasing	39	\$1,210,617	\$390,629	\$819,988
Professional, Scientific, and Technical Services	69	\$9,838,475	\$2,598,341	\$7,240,134
Management of Companies and Enterprises	10	\$2,820,799	\$814,128	\$2,006,671
Administrative and Support and Waste Management and Remediation Services	15	\$4,543,417	\$1,136,399	\$3,407,018
Health Care and Social Assistance	59	\$4,149,171	\$1,239,960	\$2,909,211
Accommodation and Food Services	73	\$2,877,714	\$746,536	\$2,131,178
Other Services (except Public Administration)	28	\$2,377,141	\$759,171	\$1,617,970
Unknown	12	\$1,233,629	\$382,159	\$851,470
All Other ¹	29	\$4,931,983	\$1,302,980	\$3,629,003
Total	456	\$59,546,102	\$16,585,980	\$42,960,122

Exe	mptions	Number of Taxpayers	Tax Before Exemption	FYE 6-23 Revenue Loss	Tax After Exemption
20.	INSURANCE COMPANY	PREMIUM TAX			
	Manufacturing	38	\$10,933,053	\$2,980,897	\$8,202,272
	Finance and Insurance	152	\$14,655,443	\$11,782,667	\$3,199,735
	Unknown	227	\$57,549,029	\$38,783,119	\$19,960,569
	All Other ²	20	\$271,881	\$178,194	\$93,687
	Total	437	\$83,409,406	\$53,724,877	\$31,456,263
39.	REHABILITATION OF HIS	TORIC STRUCT	URES		
	Retail Trade	10	\$7,172,612	\$6,899,311	\$273,301
	Professional, Scientific, and Technical Services	12	\$863,194	\$588,956	\$274,238
	Accommodation and Food Services	35	\$308,937	\$136,615	\$172,322
	All Other ³	42	\$39,140,843	\$19,485,624	\$19,737,909
	Total	99	\$47,485,586	\$27,110,506	\$20,457,770

46. DONATIONS TO SCHOOL TUITION ORGANIZATION (Credit)

This exemption was claimed by less than 10 taxpayers. Therefore, it is included in the Combined listing at the end of the tax with other exemptions per R.S. 47:1517(B)(1)(d)(ii) to protect the confidentiality of each taxpayer's information.

- 1. The data for NAICS sectors with less than 10 taxpayers are grouped together in order to protect the confidentiality of each taxpayer's information per R.S. 47:1517(B)(1)(d)(ii). The sectors that are grouped together are:

 Agriculture, Forestry, Fishing and Hunting; Mining, Quarrying, and Oil and Gas Extraction; Construction; Utilities; Transportation and Warehousing; Information; Educational Services; and Arts, Entertainment, and Recreation.
- 2. The data for NAICS sectors with less than 10 taxpayers are grouped together in order to protect the confidentiality of each taxpayer's information per R.S. 47:1517(B)(1)(d)(ii). The sectors that are grouped together are: Information; Professional, Scientific, and Technical Services; Management of Companies and Enterprises; and Other Services (except Public Administration).
- 3. The data for NAICS sectors with less than 10 taxpayers are grouped together in order to protect the confidentiality of each taxpayer's information per R.S. 47:1517(B)(1)(d)(ii). The sectors that are grouped together are:
 Mining, Quarrying, and Oil and Gas Extraction; Construction; Manufacturing; Wholesale Trade; Transportation and Warehousing; Information; Finance and Insurance; Real Estate and Rental and Leasing; Management of
 Companies and Enterprises; Administrative and Support and Waste Management and Remediation Services; Health Care and Social Assistance; Other Services (except Public Administration); and Unknown.

Exemptions	Number of Taxpayers	Tax Before Exemption	FYE 6-23 Revenue Loss	Tax After Exemption
47. INVENTORY TAX/AD VA	LOREMTAX		I	T
Agriculture, Forestry, Fishing and Hunting	32	\$199,761	\$553,825	\$80,785
Mining, Quarrying, and Oil and Gas Extraction	38	\$4,108,475	\$3,549,099	\$1,114,914
Utilities	13	\$1,175,910	\$567,755	\$686,267
Construction	135	\$811,060	\$560,236	\$701,499
Manufacturing	440	\$60,444,633	\$30,751,067	\$37,607,160
Wholesale Trade	525	\$39,469,446	\$23,953,427	\$29,100,224
Retail Trade	1,723	\$62,528,733	\$54,638,966	\$37,357,066
Transportation and Warehousing	18	\$3,523,948	\$169,259	\$3,372,710
Finance and Insurance	38	\$25,517,573	\$4,534,625	\$22,090,278
Real Estate and Rental and Leasing	33	\$5,816,617	\$2,273,980	\$5,429,692
Professional, Scientific, and Technical Services	101	\$1,175,206	\$315,074	\$1,008,040
Management of Companies and Enterprises	106	\$54,194,342	\$18,846,118	\$39,722,110
Administrative and Support and Waste Management and Remediation Services	19	\$1,004,258	\$372,037	\$685,176

Exe	mptions	Number of Taxpayers	Tax Before Exemption	FYE 6-23 Revenue Loss	Tax After Exemption	
47.	INVENTORY TAX/AD VAL	OREM TAX C	ontinued			
	Health Care and Social Assistance	70	\$25,403	\$92,370	\$4,237	
	Arts, Entertainment, and Recreation	20	\$584,636	\$177,522	\$547,653	
	Accommodation and Food Services	317	\$3,374,944	\$311,259	\$3,261,981	
	Other Services (except Public Administration)	231	\$4,899,577	\$1,372,334	\$4,387,658	
	Unknown	68	\$9,400,619	\$2,823,022	\$7,960,216	
	All Other ¹	13	\$4,999,554	\$210,552	\$4,863,696	
	Total	3,940	\$283,254,695	\$146,072,527	\$199,981,362	
48.	AD VALOREM TAX ON NATURAL GAS					
	All Other ²	15	\$16,561,652	\$2,206,965	\$14,657,092	
	Total	15	\$16,561,652	\$2,206,965	\$14,657,092	
49.	AD VALOREM TAX ON OF	FSHORE VESS	ELS			
	Transportation and Warehousing	13	\$297,333	\$2,342,262	\$0	
	All Other ³	22	\$54,710	\$2,186,864	\$10,585	
	Total	35	\$352,043	\$4,529,126	\$10,585	
50.	D. AD VALOREM TAX PAID BY CERTAIN TELEPHONE COMPANIES					
	Information	16	\$7,244,138	\$6,283,447	\$1,506,347	
	All Other ⁴	18	\$2,218,555	\$2,566,578	\$273,257	
	Total	34	\$9,462,693	\$8,850,025	\$1,779,604	

- 1. The data for NAICS sectors with less than 10 taxpayers are grouped together in order to protect the confidentiality of each taxpayer's information per R.S. 47:1517(B)(1)(d)(ii). The sectors that are grouped together are: Information and Educational Services.
- 2. The data for NAICS sectors with less than 10 taxpayers are grouped together in order to protect the confidentiality of each taxpayer's information per R.S. 47:1517(B)(1)(d)(ii). The sectors that are grouped together are: Utilities; Transportation and Warehousing; Finance and Insurance; Management of Companies and Enterprises; and Unknown.
- 3. The data for NAICS sectors with less than 10 taxpayers are grouped together in order to protect the confidentiality of each taxpayer's information per R.S. 47:1517(B)(1)(d)(iii). The sectors that are grouped together are: Agriculture, Forestry, Fishing and Hunting; Construction; Manufacturing; Wholesale Trade; Retail Trade; Real Estate and Rental and Leasing; Management of Companies and Enterprises; Administrative and Support and Waste Management and Remediation Services; Other Services (except Public Administration) and Unknown.
- 4. The data for NAICS sectors with less than 10 taxpayers are grouped together in order to protect the confidentiality of each taxpayer's information per R.S. 47:1517(B)(1)(d)(ii). The sectors that are grouped together are: Finance and Insurance; Professional, Scientific, and Technical Services; Management of Companies and Enterprises; Administrative and Support and Waste Management and Remediation Services; Other Services (except Public Administration); and Unknown.

Exemptions		Number of Taxpayers	Tax Before Exemption	FYE 6-23 Revenue Loss	Tax After Exemption
52.	LA CITIZENS PROPERTY	INSURANCE C	ORPORATION ASS	ESSMENT	
	All Other ¹	13	\$0	(\$7,857)	\$8,905
	Total	13	\$0	(\$7,857)	\$8,905

54. MILK PRODUCERS

This exemption was claimed by less than 10 taxpayers. Therefore, it is included in the Combined listing at the end of the tax with other exemptions per R.S. 47:1517(B)(1)(d)(ii) to protect the confidentiality of each taxpayer's information.

55. CONVERSION OF VEHICLES TO ALTERNATIVE FUEL

This exemption was claimed by less than 10 taxpayers. Therefore, it is included in the Combined listing at the end of the tax with other exemptions per R.S. 47:1517(B)(1)(d)(ii) to protect the confidentiality of each taxpayer's information.

57.	SCHOOL READINESS CHILD CARE PROVIDER				
	Health Care and Social Assistance	80	\$64,278	\$2,889,250	\$7,117
	Unknown	12	\$9,373	\$383,500	\$0
	All Other ²	17	\$39,203	\$834,000	\$0
	Total	109	\$112,854	\$4,106,750	\$7,117

Exemptions	Number of Taxpayers	Tax Before Exemption	FYE 6-23 Revenue Loss	Tax After Exemption
58. SCHOOL READINESS BU	JSINESS-SUPPO	ORTED CHILD CAR	E	
All Other ³	21	\$203,576	\$443,901	\$137,876
Total	21	\$203,576	\$443,901	\$137,876

59.	SCHOOL READINESS FEES AND GRANTS TO RESOURCE AND REFERRAL AGENCIES				
	Retail Trade	13	\$465,017	\$67,500	\$448,825
	Professional, Scientific, and Technical Services	15	\$63,126	\$69,751	\$45,781
	Health Care and Social Assistance	11	\$98,515	\$60,000	\$93,340
	All Other⁴	30	\$63,477	\$168,750	\$50,612
	Total	69	\$690,135	\$366,001	\$638,558

- 1. The data for NAICS sectors with less than 10 taxpayers are grouped together in order to protect the confidentiality of each taxpayer's information per R.S. 47:1517(B)(1)(d)(ii). The sectors that are grouped together are: Manufacturing; Retail Trade; Professional, Scientific, and Technical Services; Health Care and Social Assistance; and Unknown.
- 2. The data for NAICS sectors with less than 10 taxpayers are grouped together in order to protect the confidentiality of each taxpayer's information per R.S. 47:1517(B)(1)(d)(ii). The sectors that are grouped together are: Manufacturing, Management of Companies and Enterprises, Educational Services, and Other Services (except Public Administration).
- 3. The data for NAICS sectors with less than 10 taxpayers are grouped together in order to protect the confidentiality of each taxpayer's information per R.S. 47:1517(B)(1)(d)(ii). The sectors that are grouped together are: Agriculture, Forestry, Fishing and Hunting; Transportation and Warehousing; Finance and Insurance; Real Estate and Rental and Leasing; Professional, Scientific, and Technical Services; Health Care and Social Assistance; and Other Services (except Public Administration).
- 4. The data for NAICS sectors with less than 10 taxpayers are grouped together in order to protect the confidentiality of each taxpayer's information per R.S. 47:1517(B)(1)(d)(iii). The sectors that are grouped together are: Mining, Quarrying, and Oil and Gas Extraction; Construction; Finance and Insurance; Real Estate and Rental and Leasing; Management of Companies and Enterprises; Administrative and Support and Waste Management and Remediation Services; Accommodation and Food Services; Other Services (except Public Administration); and Unknown.

Corporation Income Tax

Exe	mptions	Number of Taxpayers	Tax Before Exemption	FYE 6-23 Revenue Loss	Tax After Exemption
62.	FEDERAL INCOME TAX	DEDUCTION			
	Agriculture, Forestry, Fishing and Hunting	93	\$1,666,866	\$330,881	\$1,335,985
	Mining, Quarrying, and Oil and Gas Extraction	87	\$12,631,208	\$808,871	\$11,822,337
	Construction	354	\$24,596,522	\$2,475,535	\$22,120,987
	Manufacturing	906	\$182,133,392	\$24,544,581	\$157,588,811
	Wholesale Trade	666	\$64,501,649	\$11,434,478	\$53,067,171
	Retail Trade	937	\$82,537,070	\$14,596,102	\$67,940,968
	Transportation and Warehousing	185	\$45,000,223	\$6,786,714	\$38,213,509
	Information	252	\$38,968,002	\$6,376,210	\$32,591,792
	Finance and Insurance	778	\$87,555,948	\$10,156,682	\$77,399,266
	Real Estate and Rental and Leasing	547	\$38,874,313	\$5,291,229	\$33,583,084
	Professional, Scientific, and Technical Services	1,091	\$32,879,104	\$5,431,835	\$27,447,269
	Management of Companies and Enterprises	407	\$106,625,501	\$15,770,914	\$90,854,587

Number of Tax Before FYE 6-23 Tax After Exemptions Exemption Revenue Loss Exemption					
62. FEDERAL INCOME TAX I	DEDUCTION	Continued			
Administrative and Support and Waste Management and Remediation Services	301	\$12,071,050	\$2,020,001	\$10,051,049	
Educational Services	19	\$313,143	\$64,067	\$249,076	
Health Care and Social Assistance	254	\$12,022,334	\$2,021,719	\$10,000,615	
Arts, Entertainment, and Recreation	42	\$499,045	\$100,525	\$398,520	
Accommodation and Food Services	303	\$13,204,929	\$2,451,550	\$10,753,379	
Other Services (except Public Administration)	894	\$41,749,595	\$5,412,427	\$36,337,168	
Unknown	1,719	\$156,254,100	\$22,247,080	\$134,007,020	
All Other ¹	15	\$1,531,122	\$303,494	\$1,227,628	
Total	9,850	\$955,615,116	\$138,624,895	\$816,990,221	
COMBINED ²					
All Other ³	17	\$7,699,980	\$3,505,718	\$5,541,400	
Total	17	\$7,699,980	\$3,505,718	\$5,541,400	

- 1. The data for NAICS sectors with less than 10 taxpayers are grouped together in order to protect the confidentiality of each taxpayer's information per R.S. 47:1517(B)(1)(d)(ii). The sectors that are grouped together are: Utilities and Public Administration.
- 2. The following exemptions are included in this Combined section: Donations to School Tuition Organization (Credit), Milk Producers, and Conversion of Vehicles to Alternative Fuel.
- 3. The data for parishes with less than 10 taxpayers are grouped together in order to protect the confidentiality of each taxpayer's information per R.S. 47:1517(B)(1)(d)(ii). The parishes that are grouped together are: Agriculture, Forestry, Fishing, and Hunting; Mining, Quarrying, and Oil and Gas Extraction; Manufacturing; Retail Trade; Information; Real Estate and Rental and Leasing; Professional, Scientific, and Technical Services; Management of Companies and Enterprises; and Health Care and Social Assistance.

Exe	mptions	Number of Taxpayers	Tax Before Exemption	FYE 6-23 Revenue Loss	Tax After Exemption
2.	RESIDENT ESTATES AN	D TRUSTS EXEM	IPTION		
	Finance and Insurance	1,201	\$9,547,587	\$79,212	\$9,468,375
	Real Estate and Rental and Leasing	10	\$18,534	\$609	\$17,925
	Other Services (except Public Administration)	35	\$72,262	\$2,431	\$69,831
	Unknown	10,113	\$32,492,198	\$646,942	\$31,845,256
	All Other ¹	16	\$296,063	\$1,407	\$294,656
	Total	11,375	\$42,426,644	\$730,601	\$41,696,043
3.	S BANK INCOME				
	All Other ²	47	\$1,694,384	\$809,998	\$884,386
	Total	47	\$1,694,384	\$809,998	\$884,386
6.	PERCENTAGE DEPLETI	ON			
	Unknown	706	\$4,019,742	\$205,460	\$3,814,282
	All Other ³	98	\$660,791	\$61,622	\$599,169
	Total	804	\$4,680,533	\$267,082	\$4,413,451

Exe	mptions	Number of Taxpayers	Tax Before Exemption	FYE 6-23 Revenue Loss	Tax After Exemption	
8.	NET INCOME TAXES PAID TO OTHER STATES					
	Unknown	232	\$10,665,264	\$3,048,122	\$7,972,792	
	All Other⁴	24	\$2,198,104	\$473,426	\$1,725,984	
	Total	256	\$12,863,368	\$3,521,548	\$9,698,776	
21.	REHABILITATION OF HIS	TORIC STRUCT	TURES			
	All Other⁵	22	\$1,603,095	\$994,234	\$776,247	
	Total	22	\$1,603,095	\$994,234	\$776,247	

27. DONATIONS TO SCHOOL TUITION ORGANIZATION

This exemption was claimed by less than 10 taxpayers. Therefore, it is included in the Combined listing at the end of the tax with other exemptions per R.S. 47:1517(B)(1)(d)(ii) to protect the confidentiality of each taxpayer's information.

28. INVENTORY TAX/AD V	INVENTORY TAX/AD VALOREM TAX				
Unknown	155	\$7,260,999	\$1,596,042	\$6,316,785	
All Other ⁶	16	\$602,589	\$648,657	\$444,262	
Total	171	\$7,863,588	\$2,244,699	\$6,761,047	

Footnotes for Fiduciary Income Tax

- 1. The data for NAICS sectors with less than 10 taxpayers are grouped together in order to protect the confidentiality of each taxpayer's information per R.S. 47:1517(B)(1)(d)(ii). The sectors that are grouped together are: Agriculture, Forestry, Fishing and Hunting; Mining, Quarrying, and Oil and Gas Extraction; Construction; Retail Trade; Information; Professional, Scientific, and Technical Services; Management of Companies and Enterprises; Health Care and Social Assistance; and Accommodation and Food Services.
- 2. The data for NAICS sectors with less than 10 taxpayers are grouped together in order to protect the confidentiality of each taxpayer's information per R.S. 47:1517(B)(1)(d)(ii). The sectors that are grouped together are: Finance and Insurance, and Unknown.
- 3. The data for NAICS sectors with less than 10 taxpayers are grouped together in order to protect the confidentiality of each taxpayer's information per R.S. 47:1517(B)(1)(d)(ii). The sectors that are grouped together are: Agriculture, Forestry, Fishing and Hunting; Mining, Quarrying, and Oil and Gas Extraction; Retail Trade; Finance and Insurance; Management of Companies and Enterprises; and Other Services (except Public Administration).
- 4. The data for NAICS sectors with less than 10 taxpayers are grouped together in order to protect the confidentiality of each taxpayer's information per R.S. 47:1517(B)(1)(d)(ii). The sectors that are grouped together are: Finance and Insurance, Management of Companies and Enterprises, and Other Services (except Public Administration).
- 5. The data for NAICS sectors with less than 10 taxpayers are grouped together in order to protect the confidentiality of each taxpayer's information per R.S. 47:1517(B)(1)(d)(ii). The sectors that are grouped together are: Information, Finance and Insurance, and Unknown.
- 6. The data for NAICS sectors with less than 10 taxpayers are grouped together in order to protect the confidentiality of each taxpayer's information per R.S. 47:1517(B)(1)(d)(ii). The sectors that are grouped together are: Finance and Insurance, Management of Companies and Enterprises, and Other Services (except Public Administration)

Fiduciary Income Tax

Exer		Number of Taxpayers		FYE 6-23 Revenue Loss	Tax After Exemption		
30.	D. AD VALOREM TAX ON OFFSHORE VESSELS						
	This exemption was claimed by less than 10 taxpayers. Therefore, it is included in the						

This exemption was claimed by less than 10 taxpayers. Therefore, it is included in the Combined listing at the end of the tax with other exemptions per R.S. 47:1517(B)(1)(d)(ii) to protect the confidentiality of each taxpayer's information.

35. MILK PRODUCERS

This exemption was claimed by less than 10 taxpayers. Therefore, it is included in the Combined listing at the end of the tax with other exemptions per R.S. 47:1517(B)(1)(d)(ii) to protect the confidentiality of each taxpayer's information.

40.	FEDERAL INCOME TAX DEDUCTION					
	Finance and Insurance	520	\$15,518,733	\$5,413,712	\$10,105,021	
	Other Services (except Public Administration)	33	\$109,942	\$22,598	\$87,344	
	Unknown	3,665	\$51,768,717	\$15,903,662	\$35,865,055	
	All Other ¹	12	\$474,792	\$175,189	\$299,603	
	Total	4,230	\$67,872,184	\$21,515,161	\$46,357,023	

Exe	mptions	Number of Taxpayers	Tax Before Exemption	FYE 6-23 Revenue Loss	Tax After Exemption
41.	INTEREST ON UNITED	STATES GOVERN	IMENT OBLIGATIO	NS	
	Finance and Insurance	147	\$1,656,584	\$14,835	\$1,641,749
	Unknown	1,983	\$10,075,332	\$167,478	\$9,907,854
	All Other ²	10	\$57,033	\$429	\$56,604
	Total	2,140	\$11,788,949	\$182,742	\$11,606,207
	COMBINED ³				
	All Other⁴	13	\$23,346	\$47,752	\$6,302
	Total	13	\$23,346	\$47,752	\$6,302

Footnotes for Fiduciary Income Tax

- 1. The data for NAICS sectors with less than 10 taxpayers are grouped together in order to protect the confidentiality of each taxpayer's information per R.S. 47:1517(B)(1)(d)(ii). The sectors that are grouped together are: Agriculture, Forestry, Fishing and Hunting; Information; Real Estate and Rental and Leasing; Professional, Scientific, and Technical Services; Management of Companies and Enterprises; and Health Care and Social Assistance.
- 2. The data for NAICS sectors with less than 10 taxpayers are grouped together in order to protect the confidentiality of each taxpayer's information per R.S. 47:1517(B)(1)(d)(ii). The sectors that are grouped together are: Retail Trade, Real Estate and Rental and Leasing, and Other Services (except Public Administration).
- 3. The following exemptions are included in this Combined section: Donations To School Tuition Organization (Credit), Ad Valorem Tax on Offshore Vessels, and Milk Producers.
- 4. The data for NAICS sectors with less than 10 taxpayers are grouped together in order to protect the confidentiality of each taxpayer's information per R.S. 47:1517(B)(1)(d)(ii). The sectors that are grouped together are: Finance and Insurance, and Unknown.

Exe	emptions	Number of Taxpayers	Tax Before Exemption	FYE 6-23 Revenue Loss	Tax After Exemption			
1.	TIMELY FILING AND PA	TIMELY FILING AND PAYMENT (Low Alcohol)						
	Manufacturing	36	\$20,143,601	\$134,109	\$20,009,492			
	Wholesale Trade	23	\$56,662,791	\$398,102	\$56,264,689			
	All Other ¹	12	\$45,401	\$352	\$45,049			
	Total	71	\$76,851,793	\$532,563	\$76,319,230			
2.	PRODUCTS RETURNED	TO MANUFACTU	JRER OR DESTRO	YED BY A DEALER				
	Wholesale Trade	33	\$50,906,003	\$388,245	\$50,517,758			
	All Other ²	32	\$14,013,457	\$306,251	\$13,707,206			
	Total	65	\$64,919,460	\$694,496	\$64,224,964			
4.	TIMELY FILING AND PA	TIMELY FILING AND PAYMENT (Liquor and Wine)						
	Manufacturing	24	\$1,043,444	\$31,913	\$1,011,531			
	Wholesale Trade	36	\$33,203,567	\$985,458	\$32,218,109			
	All Other ³	13	\$1,014,790	\$23,758	\$991,032			
	Total	73	\$35,261,801	\$1,041,129	\$34,220,672			
5.	INTERSTATE SHIPMEN	TS (Low Alcohol)						
	All Other⁴	19	\$13,212,737	\$1,180,525	\$12,032,212			
	Total	19	\$13,212,737	\$1,180,525	\$12,032,212			

Exe	emptions	Number of Taxpayers	Tax Before Exemption	FYE 6-23 Revenue Loss	Tax After Exemption
6.	SALES TO THE FEDERAL	GOVERNMENT	TAND ITS AGENCIE	ES (Low Alcohol)	
	All Other⁵	13	\$26,570,977	\$137,897	\$26,433,080
	Total	13	\$26,570,977	\$137,897	\$26,433,080

INTERSTATE SHIPMENTS OF ALCOHOLIC BEVERAGES (Liquor and Wine)

This exemption was claimed by less than 10 taxpayers. Therefore, it is included in the Combined listing at the end of the tax with other exemptions per R.S. 47:1517(B)(1)(d)(ii) to protect the confidentiality of each taxpayer's information.

9. Foreign Consul and Foreign Commerce (Liquor and Wine)

This exemption was claimed by less than 10 taxpayers. Therefore, it is included in the Combined listing at the end of the tax with other exemptions per R.S. 47:1517(B)(1)(d)(ii) to protect the confidentiality of each taxpayer's information.

10. SALES TO THE FEDERAL GOVERNMENT AND ITS AGENCIES (Liquor and Wine)

This exemption was claimed by less than 10 taxpayers. Therefore, it is included in the Combined listing at the end of the tax with other exemptions per R.S. 47:1517(B)(1)(d)(ii) to protect the confidentiality of each taxpayer's information.

COMBINED ⁶				
All Other ⁷	21	\$32,125,798	\$816,151	\$31,309,647
Total	21	\$32,125,798	\$816,151	\$31,309,647

Footnotes for Liquors - Alcoholic Beverage Tax

- 1. The data for NAICS sectors with less than 10 taxpayers are grouped together in order to protect the confidentiality of each taxpayer's information per R.S. 47:1517(B)(1)(d)(ii). The sectors that are grouped together are: Accommodation and Food Services; Other Services (except Public Administration); and Unknown.
- 2. The data for NAICS sectors with less than 10 taxpayers are grouped together in order to protect the confidentiality of each taxpayer's information per R.S. 47:1517(B)(1)(d)(ii). The sectors that are grouped together are: Manufacturing; Retail Trade; Arts, Entertainment, and Recreation; Accommodation and Food Services; and Unknown.
- 3. The data for NAICS sectors with less than 10 taxpayers are grouped together in order to protect the confidentiality of each taxpayer's information per R.S. 47:1517(B)(1)(d)(ii). The sectors that are grouped together are: Retail Trade; Transportation and Warehousing; Arts, Entertainment, and Recreation; Accommodation and Food Services; and Unknown.
- 4. The data for NAICS sectors with less than 10 taxpayers are grouped together in order to protect the confidentiality of each taxpayer's information per R.S. 47:1517(B)(1)(d)(ii). The sectors that are grouped together are: Manufacturing, and Wholesale Trade.
- 5. The data for NAICS sectors with less than 10 taxpayers are grouped together in order to protect the confidentiality of each taxpayer's information per R.S. 47:1517(B)(1)(d)(ii). The sectors that are grouped together are: Manufacturing; Retail Trade; Arts, Entertainment, and Recreation; Accommodation and Food Services; and Unknown.
- 6. The following exemptions are included in this Combined section: Interstate Shipments of Alcoholic Beverages (Liquor and Wine), Foreign Consul and Foreign Commerce (Liquor and Wine), and Sales to the Federal Government and Its Agencies (Liquor and Wine).
- 7. The data for NAICS sectors with less than 10 taxpayers are grouped together in order to protect the confidentiality of each taxpayer's information per R.S. 47:1517(B)(1)(d)(ii). The sectors that are grouped together are: Manufacturing, Wholesale Trade, and Unknown.

Exe	emptions	Number of Taxpayers	Tax Before Exemption	FYE 6-23 Revenue Loss	Tax After Exemption
4.	TIMELY PAYMENT (Oil S	pill Contingency	y Fee)		
	Unknown	14	\$2,247,638	\$36,099	\$2,211,539
	Total	14	\$2,247,638	\$36,099	\$2,211,539
7.	SEVEN-MILE ZONE (Tran	sportation and	Communication U	tilities Tax)	
	Transportation and Warehousing	57	\$4,485,474	\$3,119,569	\$1,365,905
	Administrative and Support and Waste Management and Remediation Services	12	\$4,779,516	\$4,674,617	\$104,899
	Unknown	15	\$157,638	\$100,219	\$57,419
	All Other ¹	21	\$1,887,660	\$1,486,889	\$400,771
	Total	105	\$11,310,288	\$9,381,294	\$1,928,994

Exe	mptions	Number of Taxpayers	Tax Before Exemption	FYE 6-23 Revenue Loss	Tax After Exemption	
8.	TIMELY PAYMENT (Telecommunication Tax for the Deaf)					
	Information	60	\$2,342,483	\$70,278	\$2,272,205	
	Unknown	10	\$23,805	\$717	\$23,088	
	All Other ²	25	\$129,287	\$3,879	\$125,408	
	Total	95	\$2,495,575	\$74,874	\$2,420,701	

Footnotes for Miscellaneous Taxes

- 1. The data for NAICS sectors with less than 10 taxpayers are grouped together in order to protect the confidentiality of each taxpayer's information per R.S. 47:1517(B)(1)(d)(ii). The sectors that are grouped together are: Agriculture, Forestry, Fishing, and Hunting; Mining, Quarrying, and Oil and Gas Extraction; Construction; Manufacturing; Wholesale Trade; Retail Trade; Information; Real Estate and Rental and Leasing; Professional, Scientific, and Technical Services; and Other Services (except Public Administration).
- 2. The data for NAICS sectors with less than 10 taxpayers are grouped together in order to protect the confidentiality of each taxpayer's information per R.S. 47:1517(B)(1)(d)(ii). The sectors that are grouped together are: Utilities; Construction; Manufacturing; Wholesale Trade; Retail Trade; Professional, Scientific, and Technical Services; Management of Companies and Enterprises; Administrative and Support and Waste Management and Remediation Services; Health Care and Social Assistance; and Other Services (except Public Administration).

Natural Resources - Severance Tax

Exe	emptions	Number of Taxpayers	Tax Before Exemption	FYE 6-23 Revenue Loss	Tax After Exemption			
1.	INJECTION (Gas)							
	This exemption was claimed by less than 10 taxpayers. Therefore, it is included in the Combined listing at the end of the tax with other exemptions per R.S. 47:1517(B)(1)(d)(ii) to protect the confidentiality of each taxpayer's information.							
3.	FLARED OR VENTED (Gas)							
	All Other ¹	56	\$6,571,229	\$431,801	\$6,139,428			
	Total	56	\$6,571,229	\$431,801	\$6,139,428			
4.	CONSUMED IN FIELD OF	CONSUMED IN FIELD OPERATIONS (Gas)						
	Mining, Quarrying, and Oil and Gas Extraction	115	\$305,061,617	\$4,155,147	\$300,906,470			
	All Other ²	32	\$520,513	\$49,178	\$471,335			
	Total	147	\$305,582,130	\$4,204,325	\$301,377,805			
6.	USED IN THE MANUFACT	TURE OF CARB	ON BLACK (Gas)					
	This exemption was claimed by less than 10 taxpayers. Therefore, it is included in the Combined listing at the end of the tax with other exemptions per R.S. 47:1517(B)(1)(d)(ii) to protect the confidentiality of each taxpayer's information.							

Exe	mptions	Number of Taxpayers	Tax Before Exemption	FYE 6-23 Revenue Loss	Tax After Exemption		
7.	HORIZONTAL WELLS (G	as Exemption)					
	All Other ³	28	\$192,643,074	\$163,184,111	\$29,458,963		
	Total	28	\$192,643,074	\$163,184,111	\$29,458,963		
9.	INCAPABLE OIL-WELL G	iAS					
	Mining, Quarrying, and Oil and Gas Extraction	40	\$485,364	\$375,096	\$110,268		
	All Other⁴	11	\$49,024	\$40,420	\$8,604		
	Total	51	\$534,388	\$415,516	\$118,872		
10.	INCAPABLE GAS-WELL GAS						
	Mining, Quarrying, and Oil and Gas Extraction	126	\$16,397,218	\$15,100,708	\$1,296,510		
	Unknown	29	\$189,450	\$173,641	\$15,809		
	All Other⁵	15	\$135,085	\$124,233	\$10,852		
	Total	170	\$16,721,753	\$15,398,582	\$1,323,171		

Footnotes for Natural Resources - Severance Tax

- 1. The data for NAICS sectors with less than 10 taxpayers are grouped together in order to protect the confidentiality of each taxpayer's information per R.S. 47:1517(B)(1)(d)(ii). The sectors that are grouped together are: Mining, Quarrying, and Oil and Gas Extraction; Manufacturing; Real Estate and Rental and Leasing; Professional, Scientific, and Technical Services; and Unknown.
- 2. The data for NAICS sectors with less than 10 taxpayers are grouped together in order to protect the confidentiality of each taxpayer's information per R.S. 47:1517(B)(1)(d)(ii). The sectors that are grouped together are: Utilities; Manufacturing; Real Estate and Rental and Leasing; Professional, Scientific, and Technical Services; Administrative and Support and Waste Management and Remediation Services; Other Services (except Public Administration): and Unknown.
- 3. The data for NAICS sectors with less than 10 taxpayers are grouped together in order to protect the confidentiality of each taxpayer's information per R.S. 47:1517(B)(1)(d)(ii). The sectors that are grouped together are: Mining, Quarrying, and Oil and Gas Extraction; Wholesale Trade; and Other Services (except Public Administration).
- 4. The data for NAICS sectors with less than 10 taxpayers are grouped together in order to protect the confidentiality of each taxpayer's information per R.S. 47:1517(B)(1)(d)(ii). The sectors that are grouped together are: Wholesale Trade; Professional, Scientific, and Technical Services; Administrative and Support and Waste Management and Remediation Services; and Unknown.
- 5. The data for NAICS sectors with less than 10 taxpayers are grouped together in order to protect the confidentiality of each taxpayer's information per R.S. 47:1517(B)(1)(d)(ii). The sectors that are grouped together are: Utilities; Construction; Manufacturing; Transportation and Warehousing; Information; Real Estate and Rental and Leasing; Professional, Scientific, and Technical Services; and Other Services (except Public Administration).

FYE 6-23 Tax Exemptions by NAICS Sector

Natural Resources - Severance Tax

Exe	mptions	Number of Taxpayers	Tax Before Exemption	FYE 6-23 Revenue Loss	Tax After Exemption		
12.	INACTIVE WELLS (Gas S	Special Rate)					
	This exemption was claimed by less than 10 taxpayers. Therefore, it is included in the Combined listing at the end of the tax with other exemptions per R.S. 47:1517(B)(1)(d)(ii) to protect the confidentiality of each taxpayer's information						
14.	TRUCKING, BARGING, A	ND PIPELINE FE	EES (Oil)				
	All Other ¹	21	\$37,895,263	\$340,319	\$37,554,944		
	Total	21	\$37,895,263	\$340,319	\$37,554,944		
15.	HORIZONTAL WELLS (O	il Exemption)					
	All Other ²	10	\$11,141,280	\$9,296,623	\$1,844,657		
	Total	10	\$11,141,280	\$9,296,623	\$1,844,657		
17.	DEEP WELLS (Oil Suspe	nsion)					
	This exemption was claimed by less than 10 taxpayers. Therefore, it is included in the Combined listing at the end of the tax with other exemptions per R.S. 47:1517(B)(1)(d to protect the confidentiality of each taxpayer's information.						

Exe	Number of Tax Before FYE 6-23 Tax After Exemptions Exemption Revenue Loss Exemption						
18.	TERTIARY RECOVERY (Oil Suspension)						
	This exemption was claimed by less than 10 taxpayers. Therefore, it is included in the Combined listing at the end of the tax with other exemptions per R.S. 47:1517(B)(1)(d)(ii) to protect the confidentiality of each taxpayer's information.						
19.	INCAPABLE OIL WELLS						
	Mining, Quarrying, and Oil and Gas Extraction	31	\$13,210,340	\$6,605,170	\$6,605,170		
	All Other ³	16	\$7,493,888	\$3,746,944	\$3,746,944		
•	Total	47	\$20,704,228	\$10,352,114	\$10,352,114		
20.	STRIPPER OIL WELLS						
	Mining, Quarrying, and Oil and Gas Extraction	39	\$11,270,617	\$8,452,959	\$2,817,658		
	Wholesale Trade	10	\$10,682,517	\$8,011,883	\$2,670,634		
	All Other⁴	10	\$13,773,466	\$10,330,097	\$3,443,369		
	Total	59	\$35,726,600	\$26,794,939	\$8,931,661		

Footnotes for Natural Resources - Severance Tax

- 1. The data for NAICS sectors with less than 10 taxpayers are grouped together in order to protect the confidentiality of each taxpayer's information per R.S. 47:1517(B)(1)(d)(ii). The sectors that are grouped together are: Mining, Quarrying, Oil and Gas Extraction; Utilities; Wholesale Trade; Transportation and Warehousing; Real Estate and Rental and Leasing; and Unknown.
- 2. The data for NAICS sectors with less than 10 taxpayers are grouped together in order to protect the confidentiality of each taxpayer's information per R.S. 47:1517(B)(1)(d)(ii). The sectors that are grouped together are: Mining, Quarrying, and Oil and Gas Extraction; Manufacturing; and Wholesale Trade.
- 3. The data for NAICS sectors with less than 10 taxpayers are grouped together in order to protect the confidentiality of each taxpayer's information per R.S. 47:1517(B)(1)(d)(ii). The sectors that are grouped together are:

 Manufacturing; Wholesale Trade; Professional, Scientific, and Technical Services; Management of Companies and Enterprises; Administrative and Support and Waste Management and Remediation Services; and Unknown.
- 4. The data for NAICS sectors with less than 10 taxpayers are grouped together in order to protect the confidentiality of each taxpayer's information per R.S. 47:1517(B)(1)(d)(ii). The sectors that are grouped together are: Utilities; Manufacturing; Real Estate and Rental and Leasing; Professional, Scientific, and Technical Services; Management of Companies and Enterprises; and Unknown.

Exe	mptions	Number of Taxpayers	Tax Before Exemption	FYE 6-23 Revenue Loss	Tax After Exemption
23.	INACTIVE WELLS (Oil Sp	ecial Rate)			
	All Other ¹	10	\$1,363,334	\$681,667	\$681,667
	Total	10	\$1,363,334	\$681,667	\$681,667
28.	U.S. GOVERNMENT ROY	ALTY (Gas Wells	;)		
	All Other ²	23	\$19,210,449	\$1,157,155	\$18,053,294
	Total	23	\$19,210,449	\$1,157,155	\$18,053,294

Exe	mptions	Number of Taxpayers	Tax Before Exemption	FYE 6-23 Revenue Loss	Tax After Exemption
29.	U.S. GOVERNMENT ROY	ALTY (Oil Wells)			
	All Other ³	13	\$202,998	\$202,998	\$0
	Total	13	\$202,998	\$202,998	\$0
	COMBINED GAS AND OI	L ⁴			
	All Other ⁵	19	\$23,426,182	\$14,679,269	\$8,746,913
	Total	19	\$23,426,182	\$14,679,269	\$8,746,913

Footnotes for Natural Resources - Severance Tax

- 1. The data for NAICS sectors with less than 10 taxpayers are grouped together in order to protect the confidentiality of each taxpayer's information per R.S. 47:1517(B)(1)(d)(ii). The sectors that are grouped together are: Mining, Quarrying, and Oil and Gas Extraction; Manufacturing; Wholesale Trade; and Unknown.
- 2. The data for NAICS sectors with less than 10 taxpayers are grouped together in order to protect the confidentiality of each taxpayer's information per R.S. 47:1517(B)(1)(d)(ii). The sections that are grouped together are: Mining, Quarrying, and Oil and Gas Extraction; and Unknown.
- 3. The data for NAICS sectors with less than 10 taxpayers are grouped together in order to protect the confidentiality of each taxpayer's information per R.S. 47:1517(B)(1)(d)(ii). The sectors that are grouped together are: Mining, Quarrying, and Oil and Gas Extraction; Wholesale Trade; Management of Companies and Enterprises; and Unknown.
- 4. The following exemptions are included in this Combined (Gas and Oil) section: Injection (Gas), Carbon Black (Gas), Inactive Reduced (Gas), Deep Wells (Oil), and Tertiary Recovery (Oil).
- 5. The data for NAICS sectors with less than 10 taxpayers are grouped together in order to protect the confidentiality of each taxpayer's information per R.S. 47:1517(B)(1)(d)(ii). The sectors that are grouped together are: Mining, Quarrying, and Oil and Gas Extraction; and Manufacturing.

Exe	emptions	Number of Taxpayers	Tax Before Exemption	FYE 6-23 Revenue Loss	Tax After Exemption
2.	AVIATION GASOLINE				
	All Other ¹	16	\$160,921	\$160,921	\$0
	Total	16	\$160,921	\$160,921	\$0

4. FARMERS, FISHERMEN, AND AIRCRAFT (Gasoline)

This exemption was claimed by less than 10 taxpayers. Therefore, it is included in the Combined listing at the end of the tax with other exemptions per R.S. 47:1517(B)(1)(d)(ii) to protect the confidentiality of each taxpayer's information.

5.	TIMELY FILING AND PAYMENT BY SUPPLIERS/PERMISSIVE SUPPLIERS (Gasoline)					
	Wholesale Trade	25	\$129,743,466	\$648,716	\$129,094,750	
	All Other ²	19	\$285,143,654	\$1,424,384	\$283,719,270	
	Total	44	\$414,887,120	\$2,073,100	\$412,814,020	
6.	DYED DIESEL AND DYED KEROSENE GALLONS REMOVED FOR NON-HIGHWAY PURPOSES					

6.	DYED DIESEL AND DYED KEROSENE GALLONS REMOVED FOR NON-HIGHWAY PURPOSES					
	Wholesale Trade	26	(\$696)	\$85,103,348	(\$85,104,044)	
	All Other ³	16	(\$2,000)	\$48,578,356	(\$48,580,356)	
	Total	42	(\$2,696)	\$133,681,704	(\$133,684,400)	

Exer	nptions	Number of Taxpayers	Tax Before Exemption	FYE 6-23 Revenue Loss	Tax After Exemption
7.	SCHOOL BUS DRIVERS	(Diesel Fuels)			
	Unknown	89	\$161,719	\$121,294	\$40,425
	All Other ⁴	50	\$22,324	\$16,745	\$5,579
	Total	139	\$184,043	\$138,039	\$46,004
9.	UNDYED DIESEL FUELS	USED FOR NO	NTAXABLE PURPO	SES	
	All Other⁵	25	\$646,734	\$646,734	\$0
	Total	25	\$646,734	\$646,734	\$0
10.	TIMELY FILING AND PAY	MENT BY SUPP	LIERS/PERMISSIVE	E SUPPLIERS (Dies	el Fuels)
	Wholesale Trade	23	\$21,344,575	\$106,713	\$21,237,862
	All Other ⁶	19	\$125,595,278	\$627,974	\$124,967,304
	Total	42	\$146,939,853	\$734,687	\$146,205,166

Footnotes for Petroleum Products Tax

- 1. The data for NAICS sectors with less than 10 taxpayers are grouped together in order to protect the confidentiality of each taxpayer's information per R.S. 47:1517(B)(1)(d)(ii). The sectors that are grouped together are: Agriculture, Forestry, Fishing, and Hunting; Wholesale Trade; Retail Trade; and Transportation and Warehousing.
- 2. The data for NAICS sectors with less than 10 taxpayers are grouped together in order to protect the confidentiality of each taxpayer's information per R.S. 47:1517(B)(1)(d)(ii). The sectors that are grouped together are: Utilities; Manufacturing; Retail Trade; Transportation and Warehousing; Management of Companies and Enterprises; and Unknown.
- 3. The data for NAICS sectors with less than 10 taxpayers are grouped together in order to protect the confidentiality of each taxpayer's information per R.S. 47:1517(B)(1)(d)(ii). The sectors that are grouped together are: Utilities; Manufacturing; Transportation and Warehousing; Management of Companies and Enterprises; and Unknown.
- 4. The data for NAICS sectors with less than 10 taxpayers are grouped together in order to protect the confidentiality of each taxpayer's information per R.S. 47:1517(B)(1)(d)(ii). The sectors that are grouped together are: Manufacturing; and Transportation and Warehousing.
- 5. The data for NAICS sectors with less than 10 taxpayers are grouped together in order to protect the confidentiality of each taxpayer's information per R.S. 47:1517(B)(1)(d)(ii). The sectors that are grouped together are: Construction; Manufacturing; Wholesale Trade; Transportation and Warehousing; Real Estate and Rental and Leasing; Administrative and Support and Waste Management and Remediation Services; Public Administration; and Unknown.
- 6. The data for NAICS sectors with less than 10 taxpayers are grouped together in order to protect the confidentiality of each taxpayer's information per R.S. 47:1517(B)(1)(d)(ii). The sectors that are grouped together are: Utilities; Manufacturing; Retail Trade; Transportation and Warehousing; Management of Companies and Enterprises; and Unknown.

Exe	mptions	Number of Taxpayers		FYE 6-23 Revenue Loss	Tax After Exemption		
13.	GASOLINE AND UNDYED			ANA IN FUEL SUPPL	Y TANKS OF		
	NAICS level data is not available for this exemption.						
15.	DIESEL FUELS USED IN OR DISTRIBUTED TO SEAGOING VESSELS						

This exemption was claimed by less than 10 taxpayers. Therefore, it is included in the

Combined listing at the end of the tax with other exemptions per R.S. 47:1517(B)(1)(d)(ii) to protect the confidentiality of each taxpayer's information.

16.	EXPORTS OF GASOLINE OR DIESEL FUELS					
	Wholesale Trade	62	\$1,010,396	\$581,680	\$428,716	
	Unknown	14	\$369,368	\$61,196	\$308,172	
	All Other ¹	28	\$1,797,021	\$247,557	\$1,549,464	
	Total	104	\$3,176,785	\$890,433	\$2,286,352	

Exe	mptions	Number of Taxpayers	Tax Before Exemption	FYE 6-23 Revenue Loss	Tax After Exemption
17.	GASOLINE AND DIESEL	SALES TO THE	FEDERAL GOVERN	MENT AND ITS AG	ENCIES
	All Other ²	13	\$10,114,184	\$4,666,371	\$5,513,357
	Total	13	\$10,114,184	\$4,666,371	\$5,513,357
18.	INTERSTATE GASOLINE	AND DIESEL SI	HIPMENTS/EXPORT	rs	
	Wholesale Trade	59	\$161,737,717	\$64,871,503	\$96,866,214
	Unknown	14	\$59,098,842	\$9,429,716	\$49,669,126
	All Other ³	26	\$287,525,422	\$33,752,489	\$253,772,933
	Total	99	\$508,361,981	\$108,053,708	\$400,308,273
	COMBINED ⁴				
	All Other⁵	17	\$11,071	\$568,017	(\$556,946)
	Total	17	\$11,071	\$568,017	(\$556,946)

Footnotes for Petroleum Products Tax

- 1. The data for NAICS sectors with less than 10 taxpayers are grouped together in order to protect the confidentiality of each taxpayer's information per R.S. 47:1517(B)(1)(d)(ii). The sectors that are grouped together are: Mining, Quarrying, and Oil and Gas Extraction; Utilities; Manufacturing; Retail Trade; Transportation and Warehousing; Finance and Insurance; Management of Companies and Enterprises; and Other Services (except Public Administration).
- 2. The data for NAICS sectors with less than 10 taxpayers are grouped together in order to protect the confidentiality of each taxpayer's information per R.S. 47:1517(B)(1)(d)(ii). The sectors that are grouped together are: Manufacturing, Wholesale Trade, and Retail Trade.
- 3. The data for NAICS sectors with less than 10 taxpayers are grouped together in order to protect the confidentiality of each taxpayer's information per R.S. 47:1517(B)(1)(d)(ii). The sectors that are grouped together are: Mining, Quarrying, and Oil and Gas Extraction; Utilities; Manufacturing; Retail Trade; Finance and Insurance; Management of Companies and Enterprises; and Other Services (except Public Administration).
- 4. The following exemptions are included in this Combined section: Farmers, Fishermen, and Aircraft (Gasoline); and Diesel Fuels Used in or Distributed to Seagoing Vessels.
- 5. The data for NAICS sectors with less than 10 taxpayers are grouped together in order to protect the confidentiality of each taxpayer's information per R.S. 47:1517(B)(1)(d)(ii). The sectors that are grouped together are: Manufacturing; Wholesale Trade; Transportation and Warehousing; and Unknown.

Note: In the Sales Tax section, the NAICS sector and number of taxpayers refers to the entities reporting the data, not necessarily the beneficiary of the exemption. The amounts reported for "Tax Before Exemption," "FYE 6-23 Revenue Loss," and "Tax After Exemption" are specific to the transactions upon which each exemption was claimed.

•		•			•
Exe	mptions	Number of Taxpayers	Tax Before Exemption	FYE 6-23 Revenue Loss	Tax After Exemption
5.	ISOLATED OR OCCASIO	NAL SALES OF	TANGIBLE PERSO	NAL PROPERTY	•
	Retail Trade	38	\$351,940	\$351,940	\$0
	All Other ¹	48	\$4,713,216	\$4,713,216	\$0
	Total	86	\$5,065,156	\$5,065,156	\$0
6.	INSTALLATION CHARGE	S ON TANGIBLE	PERSONAL PROF	PERTY	
	Construction	173	\$14,625,199	\$14,625,199	\$0
	Manufacturing	186	\$4,235,851	\$4,235,851	\$0
	Wholesale Trade	91	\$2,259,440	\$2,259,440	\$0
	Retail Trade	219	\$4,125,448	\$4,125,448	\$0
	Transportation and Warehousing	11	\$188,022	\$188,022	\$0
	Information	19	\$141,821	\$141,821	\$0
	Real Estate and Rental and Leasing	32	\$532,685	\$532,685	\$0
	Professional, Scientific, and Technical Services	102	\$2,441,050	\$2,441,050	\$0

Exer	nptions	Number of Taxpayers	Tax Before Exemption	FYE 6-23 Revenue Loss	Tax After Exemption
6.	INSTALLATION CHARGE	S ON TANGIBLE	PERSONAL PROF	PERTY Continued	1
	Administrative and Support and Waste Management and Remediation Services	39	\$882,245	\$882,245	\$0
	Other Services (except Public Administration)	154	\$4,103,281	\$4,103,281	\$0
	All Other ²	39	\$1,522,671	\$1,522,671	\$0
	Total	1,065	\$35,057,713	\$35,057,713	\$0
8.	INSTALLATION OF BOAF	RD ROADS TO O	ILFIELD OPERATO	RS	
	All Other ³	23	\$296,342	\$296,342	\$0
	Total	23	\$296,342	\$296,342	\$0
9.	MANUFACTURERS REBA	ATES ON NEW I	MOTOR VEHICLES		
	Unknown ⁴	49,324	\$3,548,602	\$3,548,602	\$0
	Total	49,324	\$3,548,602	\$3,548,602	\$0

- 1. The data for NAICS sectors with less than 10 taxpayers are grouped together in order to protect the confidentiality of each taxpayer's information per R.S. 47:1517(B)(1)(d)(ii). The sectors that are grouped together are: Agriculture, Forestry, Fishing and Hunting; Mining, Quarrying, and Oil and Gas Extraction; Construction; Manufacturing; Wholesale Trade; Information; Real Estate and Rental and Leasing; Professional, Scientific, and Technical Services; Administrative and Support and Waste Management and Remediation Services; Arts, Entertainment, and Recreation; Accommodation and Food Services; Other Services (except Public Administration); and Unknown.
- 2. The data for NAICS sectors with less than 10 taxpayers are grouped together in order to protect the confidentiality of each taxpayer's information per R.S. 47:1517(B)(1)(d)(ii). The sectors that are grouped together are: Agriculture, Forestry, Fishing and Hunting; Mining, Quarrying, and Oil and Gas Extraction; Utilities; Finance and Insurance; Management of Companies and Enterprises; Educational Services; Health Care and Social Assistance; Arts, Entertainment, and Recreation; Accommodation and Food Services; and Unknown.
- 3. The data for NAICS sectors with less than 10 taxpayers are grouped together in order to protect the confidentiality of each taxpayer's information per R.S. 47:1517(B)(1)(d)(ii). The sectors that are grouped together are: Construction; Manufacturing; Wholesale Trade; Retail Trade; Transportation and Warehousing; Information; Real Estate and Rental and Leasing; Professional, Scientific, and Technical Services; Management of Companies and Enterprises; and Other Services (except Public Administration).
- 4. The data for this exemption is reported to Louisiana Office of Motor Vehicles. At this time, LDR does not have information available to provide the sectors of taxpayers claiming this exemption.

Exer	nptions	Number of Taxpayers	Tax Before Exemption	FYE 6-23 Revenue Loss	Tax After Exemption
11.	PURCHASES OF MANUF	ACTURING MAG	CHINERY AND EQU	IPMENT ¹	
	Manufacturing	85	\$9,654,546	\$9,654,546	\$0
	Wholesale Trade	72	\$7,280,092	\$7,280,092	\$0
	Retail Trade	118	\$2,806,976	\$2,806,976	\$0
	Real Estate and Rental and Leasing	11	\$667,985	\$667,985	\$0
	Professional, Scientific, and Technical Services	15	\$71,524	\$71,524	\$0
	Accommodation and Food Services	51	\$22,332	\$22,332	\$0
	Other Services (except Public Administration)	47	\$623,848	\$623,848	\$0
	All Other ²	39	\$683,290	\$683,290	\$0
	Total	438	\$21,810,593	\$21,810,593	\$0

nptions	Number of Taxpayers	Tax Before Exemption	FYE 6-23 Revenue Loss	Tax After Exemption	
PURCHASES OF ELECTRIC POWER AND NATURAL GAS BY PAPER OR WOOD PRODUCTS MANUFACTURING FACILITIES					
This exemption is included in number 107.					
PURCHASES OF CONSUMABLES BY PAPER AND WOOD MANUFACTURERS AND LOGGERS				AND LOGGERS	
Manufacturing	17	\$4,076,498	\$4,076,498	\$0	
Wholesale Trade	17	\$46,131,745	\$46,131,745	\$0	
Retail Trade	21	\$1,007,035	\$1,007,035	\$0	
All Other ³	21	\$580,795	\$580,795	\$0	
Total	76	\$51,796,073	\$51,796,073	\$0	
RENTALS OR LEASES O	F CERTAIN OIL	FIELD PROPERTY 1	O BE RE-LEASED	OR RE-RENTED	
Real Estate and Rental and Leasing	23	\$1,381,454	\$1,381,454	\$0	
All Other⁴	39	\$1,020,233	\$1,020,233	\$0	
Total	62	\$2,401,687	\$2,401,687	\$0	
	PURCHASES OF ELECTI MANUFACTURING FACIL This exemption is include PURCHASES OF CONSU Manufacturing Wholesale Trade Retail Trade All Other ³ Total RENTALS OR LEASES OF Real Estate and Rental and Leasing All Other ⁴	PURCHASES OF ELECTRIC POWER AND MANUFACTURING FACILITIES This exemption is included in number PURCHASES OF CONSUMABLES BY PA Manufacturing 17 Wholesale Trade 17 Retail Trade 21 All Other3 21 Total 76 RENTALS OR LEASES OF CERTAIN OIL Real Estate and Rental and Leasing All Other4 39 All Other4 39	PURCHASES OF ELECTRIC POWER AND NATURAL GAS BY MANUFACTURING FACILITIES This exemption is included in number 107. PURCHASES OF CONSUMABLES BY PAPER AND WOOD MANUFACTURING 17 \$4,076,498 Wholesale Trade 17 \$46,131,745 Retail Trade 21 \$1,007,035 All Other 2 21 \$580,795 Total 76 \$51,796,073 RENTALS OR LEASES OF CERTAIN OILFIELD PROPERTY TO Real Estate and Rental and Leasing 23 \$1,381,454 All Other 3 39 \$1,020,233	PURCHASES OF ELECTRIC POWER AND NATURAL GAS BY PAPER OR WOOD MANUFACTURING FACILITIES This exemption is included in number 107. PURCHASES OF CONSUMABLES BY PAPER AND WOOD MANUFACTURERS AMONGATURING PURCHASES OF CONSUMABLES BY PAPER AND WOOD MANUFACTURERS AMONGATURING PURCHASES OF CONSUMABLES BY PAPER AND WOOD MANUFACTURERS AMONGATION PROPERTY OF AMONGATION PROPERTY TO BE RE-LEASED Real Estate and Rental and Leasing Purchase	

12.	PURCHASES OF CERTAIN MACHINERY AND EQUIPMENT USED TO PRODUCE A NEWS PUBLICATION
	This exemption is included in number 11

- 1. This includes the revenue loss for purchases of manufacturing machinery and equipment; purchases of certain machinery and equipment used to produce a news publication; purchases by motor vehicle manufacturers; and purchases by glass manufacturers.
- 2. The data for NAICS sectors with less than 10 taxpayers are grouped together in order to protect the confidentiality of each taxpayer's information per R.S. 47:1517(B)(1)(d)(ii). The sectors that are grouped together are: Agriculture, Forestry, Fishing and Hunting; Mining, Quarrying, and Oil and Gas Extraction; Utilities; Construction; Transportation and Warehousing; Information; Finance and Insurance; Management of Companies and Enterprises; Administrative and Support and Waste Management and Remediation Services; Educational Services; Health Care and Social Assistance; Arts, Entertainment, and Recreation; and Public Administration.
- 3. The data for NAICS sectors with less than 10 taxpayers are grouped together in order to protect the confidentiality of each taxpayer's information per R.S. 47:1517(B)(1)(d)(ii). The sectors that are grouped together are: Agriculture, Forestry, Fishing and Hunting; Construction; Real Estate and Rental and Leasing; Professional, Scientific, and Technical Services; Arts, Entertainment, and Recreation; Other Services (except Public Administration); and Unknown.
- 4. The data for NAICS sectors with less than 10 taxpayers are grouped together in order to protect the confidentiality of each taxpayer's information per R.S. 47:1517(B)(1)(d)(ii). The NAICS that are grouped together are:

 Mining, Quarrying, and Oil and Gas Extraction; Construction; Manufacturing; Wholesale Trade; Professional, Scientific, and Technical Services; Health Care and Social Assistance; Other Services (except Public Administration); and Unknown.

Exen	nptions	Number of Taxpayers	Tax Before Exemption	FYE 6-23 Revenue Loss	Tax After Exemption
18.	CERTAIN TRANSACTION VESSELS	S INVOLVING TI	HE CONSTRUCTION	OR OVERHAUL O	F U.S. NAVY
	All Other ¹	16	\$3,382,971	\$3,382,971	\$0
•	Total	16	\$3,382,971	\$3,382,971	\$0
20.	PURCHASES, LEASES, A	AND SALES OF	SERVICES BY FREI	E HOSPITALS	
	Manufacturing	11	\$433,576	\$433,576	\$0
	Wholesale Trade	13	\$21,041	\$21,041	\$0
	Retail Trade	22	\$38,216	\$38,216	\$0
	Professional, Scientific, and Technical Services	11	\$26,876	\$26,876	\$0
	All Other ²	25	\$1,337,842	\$1,337,842	\$0
	Total	82	\$1,857,551	\$1,857,551	\$0
21.	CERTAIN EDUCATIONAL INSTRUCTION	. MATERIALS AN	ND EQUIPMENT US	ED FOR CLASSRO	ОМ
	Manufacturing	13	\$89,278	\$89,278	\$0
	Retail Trade	25	\$52,974	\$52,974	\$0
	Educational Services	11	\$87,690	\$87,690	\$0
	Other Services (except Public Administration)	12	\$140,643	\$140,643	\$0
	All Other ³	29	\$210,273	\$210,273	\$0
	Total	90	\$580,858	\$580,858	\$0

Exer	nptions	Number of Taxpayers	Tax Before Exemption	FYE 6-23 Revenue Loss	Tax After Exemption	
26.	LEASES OR RENTALS E OR RE-RENTAL	Y SHORT-TERM	EQUIPMENT RENT	AL DEALERS FOR	RE-LEASE	
	Unknown	22	\$72,834	\$72,834	\$0	
	All Other⁴	13	\$19,418	\$19,418	\$0	
	Total	35	\$92,252	\$92,252	\$0	
27.	PURCHASES BY REGIONALLY ACCREDITED INDEPENDENT EDUCATIONAL INSTITUTIONS					
	Manufacturing	23	\$15,865	\$15,865	\$0	
	Wholesale Trade	13	\$19,574	\$19,574	\$0	
	Retail Trade	53	\$88,521	\$88,521	\$0	
	Professional, Scientific, and Technical Services	14	\$46,939	\$46,939	\$0	
	Accommodation and Food Services	28	\$10,382	\$10,382	\$0	
	Other Services (except Public Administration)	11	\$8,972	\$8,972	\$0	
	Unknown	26	\$24,270	\$24,270	\$0	
	All Other⁵	30	\$692,464	\$692,464	\$0	
	Total	198	\$906,987	\$906,987	\$0	

- 1. The data for NAICS sectors with less than 10 taxpayers are grouped together in order to protect the confidentiality of each taxpayer's information per R.S. 47:1517(B)(1)(d)(ii). The sectors that are grouped together are:

 Manufacturing; Retail Trade; Transportation and Warehousing; Finance and Insurance; Real Estate and Rental and Leasing; Administrative and Support and Waste Management and Remediation Services; Other Services (except Public Administration); and Unknown.
- 2. The data for NAICS sectors with less than 10 taxpayers are grouped together in order to protect the confidentiality of each taxpayer's information per R.S. 47:1517(B)(1)(d)(ii). The sectors that are grouped together are: Utilities; Construction; Transportation and Warehousing; Information; Real Estate and Rental and Leasing; Administrative and Support and Waste Management and Remediation Services; Educational Services; and Arts, Entertainment, and Recreation.
- 3. The data for NAICS sectors with less than 10 taxpayers are grouped together in order to protect the confidentiality of each taxpayer's information per R.S. 47:1517(B)(1)(d)(ii). The sectors that are grouped together are: Wholesale Trade; Transportation and Warehousing; Information; Finance and Insurance; Real Estate and Rental and Leasing; Professional, Scientific, and Technical Services; Administrative and Support and Waste Management and Remediation Services; Arts, Entertainment, and Recreation; Accommodation and Food Services; Public Administration; and Unknown.
- 4. The data for NAICS sectors with less than 10 taxpayers are grouped together in order to protect the confidentiality of each taxpayer's information per R.S. 47:1517(B)(1)(d)(ii). The sectors that are grouped together are: Mining, Quarrying, and Oil and Gas Extraction; Manufacturing; Retail Trade; Transportation and Warehousing; Real Estate and Rental and Leasing; Professional, Scientific, and Technical Services; Health Care and Social Assistance: Accommodation and Food Services: and Other Services (except Public Administration).
- 5. The data for NAICS sectors with less than 10 taxpayers are grouped together in order to protect the confidentiality of each taxpayer's information per R.S. 47:1517(B)(1)(d)(iii). The NAICS that are grouped together are: Utilities; Construction; Transportation and Warehousing; Information; Real Estate and Rental and Leasing; Administrative and Support and Waste Management and Remediation Services; Educational Services; and Arts, Entertainment, and Recreation.

	Number of	Tax Before	FYE 6-23	Tax After
Exemptions	Taxpayers	Exemption	Revenue Loss	Exemption
28. PURCHASES BY STATE A	AND LOCAL GO	VERNMENIS		
Agriculture, Forestry, Fishing and Hunting	31	\$1,507,857	\$1,507,857	\$0
Construction	213	\$6,451,459	\$6,451,459	\$0
Utilities	68	\$23,549,659	\$23,549,659	\$0
Manufacturing	786	\$40,843,583	\$40,843,583	\$0
Wholesale Trade	831	\$38,579,028	\$38,579,028	\$0
Retail Trade	2,350	\$170,328,143	\$170,328,143	\$0
Transportation and Warehousing	45	\$1,783,689	\$1,783,689	\$0
Information	96	\$3,536,134	\$3,536,134	\$0
Finance and Insurance	27	\$1,506,272	\$1,506,272	\$0
Real Estate and Rental and Leasing	183	\$15,356,255	\$15,356,255	\$0
Professional, Scientific, and Technical Services	480	\$73,611,653	\$73,611,653	\$0
Administrative and Support and Waste Management and Remediation Services	132	\$11,301,324	\$11,301,324	\$0
Educational Services	35	\$4,191,185	\$4,191,185	\$0
Health Care and Social Assistance	68	\$6,885,646	\$6,885,646	\$0
Arts, Entertainment, and Recreation	75	\$717,671	\$717,671	\$0

		Number of	Tax Before	FYE 6-23	Tax After	
Exer	nptions	Taxpayers	Exemption	Revenue Loss	Exemption	
28.	PURCHASES BY STATE	AND LOCAL GO	VERNMENTS Co	ntinued		
	Accommodation and Food Services	691	\$5,741,689	\$5,741,689	\$0	
	Other Services (except Public Administration)	1,099	\$9,339,656	\$9,339,656	\$0	
	Public Administration	639	\$20,714,329	\$20,714,329	\$0	
	Unknown	14,124	\$7,713,235	\$7,713,235	\$0	
	All Other ²	18	\$57,839	\$57,839	\$0	
	Total	21,991	\$443,716,306	\$443,716,306	\$0	
31.	PURCHASES BY NONPROFIT ENTITIES THAT SELL DONATED GOODS					
	Manufacturing	26	\$1,665,380	\$1,665,380	\$0	
	Wholesale Trade	15	\$111,911	\$111,911	\$0	
	Retail Trade	61	\$1,540,256	\$1,540,256	\$0	
	Accommodation and Food Services	18	\$11,575	\$11,575	\$0	
	Other Services (except Public Administration)	10	\$8,523	\$8,523	\$0	
	All Other ³	24	\$419,548	\$419,548	\$0	
	Total	154	\$3,757,193	\$3,757,193	\$0	
32.	PURCHASES OF AUTOM	OBILES FOR LE	ASE OR RENTAL			
	Unknown⁴	51,503	\$68,117,709	\$68,117,709	\$0	
	Total	51,503	\$68,117,709	\$68,117,709	\$0	

33. SALES OF MARIJUANA FOR THERAPEUTIC USE

This exemption was claimed by less than 10 taxpayers. Therefore, it is included in the Combined listing at the end of the tax with other exemptions per R.S. 47:1517(B)(1)(d)(ii) to protect the confidentiality of each taxpayer's information.

- 1. This includes the revenue loss for purchases by state and local governments; and sales to the United States government and its agencies.
- 2. The data for NAICS sectors with less than 10 taxpayers are grouped together in order to protect the confidentiality of each taxpayer's information per R.S. 47:1517(B)(1)(d)(ii). The sectors that are grouped together are: Mining, Quarrying, and Oil and Gas Extraction and Management of Companies and Enterprises.
- 3. The data for NAICS sectors with less than 10 taxpayers are grouped together in order to protect the confidentiality of each taxpayer's information per R.S. 47:1517(B)(1)(d)(iii). The sectors that are grouped together are: Agriculture, Forestry, Fishing and Hunting; Information; Real Estate and Rental and Leasing; Professional, Scientific, and Technical Services; Administrative and Support and Waste Management and Remediation Services; Health Care and Social Assistance; Arts, Entertainment, and Recreation; and Unknown.
- 4. The data for this exemption is reported to Louisiana Office of Motor Vehicles. At this time, LDR does not have information available to provide the sectors of taxpayers claiming this exemption.

Exemptions	Number of Taxpayers	Tax Before Exemption	FYE 6-23 Revenue Loss	Tax After Exemption
34. PURCHASES OF TANGIE	LE PERSONAL	PROPERTY FOR L	EASE OR RENTAL	
Mining, Quarrying, and Oil and Gas Extraction	10	\$453,508	\$453,508	\$0
Construction	17	\$1,288,464	\$1,288,464	\$0
Manufacturing	122	\$12,962,111	\$12,962,111	\$0
Wholesale Trade	127	\$17,223,363	\$17,223,363	\$0
Retail Trade	189	\$3,132,732	\$3,132,732	\$0
Transportation and Warehousing	12	\$927,014	\$927,014	\$0
Information	10	\$42,742	\$42,742	\$0
Real Estate and Rental and Leasing	63	\$1,371,631	\$1,371,631	\$0
Professional, Scientific, and Technical Services	23	\$101,172	\$101,172	\$0
Administrative and Support and Waste Management and Remediation Services	11	\$64,058	\$64,058	\$0
Arts, Entertainment, and Recreation	16	\$69,389	\$69,389	\$0
Accommodation and Food Services	33	\$60,302	\$60,302	\$0
Other Services (except Public Administration)	67	\$544,999	\$544,999	\$0
All Other ¹	29	\$900,703	\$900,703	\$0
Total	729	\$39,142,188	\$39.142.188	S

Exen	nptions	Number of Taxpayers	Tax Before Exemption	FYE 6-23 Revenue Loss	Tax After Exemption	
35.	NATURAL GAS USED IN THE PRODUCTION OF IRON					
This exemption is included in number 107.						
$\overline{}$						

36. ELECTRICITY FOR CHLOR-ALKALI MANUFACTURING PROCESS

This exemption was claimed by less than 10 taxpayers. Therefore, it is included in the Combined listing at the end of the tax with other exemptions per R.S. 47:1517(B)(1)(d)(ii) to protect the confidentiality of each taxpayer's information.

37.	7. SALES OF HUMAN-TISSUE TRANSPLANTS				
	All Other	16	\$2,883,612	\$2,883,612	\$0
	Total	16	\$2,883,612	\$2,883,612	\$0

- 1. The data for NAICS sectors with less than 10 taxpayers are grouped together in order to protect the confidentiality of each taxpayer's information per R.S. 47:1517(B)(1)(d)(ii). The sectors that are grouped together are: Mining, Quarrying, and Oil and Gas Extraction; Construction; Manufacturing; Wholesale Trade; Retail Trade; Transportation and Warehousing; Information; Real Estate and Rental and Leasing; Professional, Scientific, and Technical Services; Administrative and Support and Waste Management and Remediation Services; Arts, Entertainment, and Recreation; Accommodation and Food Services; Other Services (except Public Administration); and Unknown
- 2. The data for NAICS sectors with less than 10 taxpayers are grouped together in order to protect the confidentiality of each taxpayer's information per R.S. 47:1517(B)(1)(d)(ii). The sectors that are grouped together are: Manufacturing; Wholesale Trade; Retail Trade; Professional, Scientific, and Technical Services; Health Care and Social Assistance; Arts, Entertainment, and Recreation; Other Services (except Public Administration); and Unknown.

•	_	
	ö	
	ā	
	_	١

Exen	nptions	Number of Taxpayers	Tax Before Exemption	FYE 6-23 Revenue Loss	Tax After Exemption
38.	3. SALES OF RAW AGRICULTURAL COMMODITIES				
	Agriculture, Forestry, Fishing and Hunting	12	\$442,114	\$442,114	\$0
	Wholesale Trade	22	\$1,447,277	\$1,447,277	\$0
	Retail Trade	76	\$2,189,599	\$2,189,599	\$0
	All Other ¹	20	\$3,773,878	\$3,773,878	\$0
	Total	130	\$7,852,868	\$7,852,868	\$0

39. SALES TO THE UNITED STATES GOVERNMENT AND ITS AGENCIES This exemption is included in number 28.

40. SALES OF FOOD ITEMS BY YOUTH ORGANIZATIONS

This exemption was claimed by less than 10 taxpayers. Therefore, it is included in the Combined listing at the end of the tax with other exemptions per R.S. 47:1517(B)(1)(d)(ii) to protect the confidentiality of each taxpayer's information.

41.	PURCHASES OF NEW OR USED SCHOOL BUSES				
	Unknown ²	74	\$282,457	\$282,457	\$0
	Total	74	\$282,457	\$282,457	\$0

Exemptions		Number of Taxpayers	Tax Before Exemption	FYE 6-23 Revenue Loss	Tax After Exemption
42.	TANGIBLE PERSONAL P	ROPERTY SOL	D OR DONATED TO	FOOD BANKS	
-	All Other ³	14	\$11,973	\$11,973	\$0
1	Total	14	\$11,973	\$11,973	\$0

44. CERTAIN AIRCRAFT ASSEMBLED IN LOUISIANA

This exemption was claimed by less than 10 taxpayers. Therefore, it is included in the Combined listing at the end of the tax with other exemptions per R.S. 47:1517(B)(1)(d)(ii) to protect the confidentiality of each taxpayer's information.

46. PURCHASES OF EQ	UIPMENT BY BONA	FIDE VOLUNTEER	AND PUBLIC FIRE	DEPARTMENTS
All Other⁴	16	\$108,247	\$108,247	\$0
Total	16	\$108,247	\$108,247	\$0

- 1. The data for NAICS sectors with less than 10 taxpayers are grouped together in order to protect the confidentiality of each taxpayer's information per R.S. 47:1517(B)(1)(d)(ii). The NAICS that are grouped together are: Construction; Manufacturing; Information; Real Estate and Rental and Leasing; Professional, Scientific, and Technical Services; Administrative and Support and Waste Management and Remediation Services; and Other Services (except Public Administration).
- 2. The data for this exemption is reported to Louisiana Office of Motor Vehicles. At this time, LDR does not have information available to provide the sectors of taxpayers claiming this exemption.
- 3. The data for NAICS sectors with less than 10 taxpayers are grouped together in order to protect the confidentiality of each taxpayer's information per R.S. 47:1517(B)(1)(d)(ii). The NAICS that are grouped together are: Construction and Retail Trade.
- 4. The data for NAICS sectors with less than 10 taxpayers are grouped together in order to protect the confidentiality of each taxpayer's information per R.S. 47:1517(B)(1)(d)(ii). The NAICS that are grouped together are: Wholesale Trade; Retail Trade; Transportation and Warehousing; Finance and Insurance; Professional, Scientific, and Technical Services; Administrative and Support and Waste Management and Remediation Services; and Other Services (except Public Administration).

		Number of	Tax Before	FYE 6-23	Tax After		
	nptions	Taxpayers	Exemption	Revenue Loss	Exemption		
49.	PURCHASES OF BUTAN CONSUMERS	IE, PROPANE, A	ND LIQUEFIED PE I	ROLEUM GAS BY F	RESIDENTIAL		
	This exemption is inclu	ded in number	216.				
51.	NATURAL GAS HELD, U STORAGE SERVICES OF						
	This exemption is included in number 107.						
52.	PURCHASES BY A PRIVATE POSTSECONDARY ACADEMIC DEGREE-GRANTING INSTITUTION						
	Professional, Scientific, and Technical Services	10	\$90,606	\$90,606	\$0		
	All Other ¹	22	\$530,307	\$530,307	\$0		
	Total	32	\$620,913	\$620,913	\$0		
53.	PURCHASES OF FOOD ITEMS FOR SCHOOL LUNCH OR BREAKFAST PROGRAMS BY NONPUBLIC ELEMENTARY OR SECONDARY SCHOOLS						
	This exemption is inclu	ded in number	119.				
58.	ARTICLES TRADED IN ON TANGIBLE PERSONAL PROPERTY						
	Retail Trade	17	\$663,507	\$663,507	\$0		
	All Other ²	10	\$178,277	\$178,277	\$0		
	Total	27	\$841,784	\$841.784	\$(

FIRST \$50,000 OF NEW FARM EQUIPMENT USED IN POULTRY PRODUCTION

This exemption is included in number 147.

Exen	nptions	Number of Taxpayers	Tax Before Exemption	FYE 6-23 Revenue Loss	Tax After Exemption	
61.	ADMISSIONS CHARGES COLLEGES AND UNIVER		OR ENTERTAINMEN	IT EVENTS OF	•	
	This exemption was cla Combined listing at the to protect the confident	end of the tax	with other exempt	tions per R.S. 47:1		
62.	ADMISSIONS CHARGES TO ATHLETIC EVENTS OR ENTERTAINMENT EVENTS OF ELEMENTARY AND SECONDARY SCHOOLS ³					
	Educational Services	10	\$328,150	\$328,150	\$0	
	All Other⁴	25	\$82,527	\$82,527	\$0	
	Total	35	\$410,677	\$410,677	\$0	
63.	MEMBERSHIP FEES OR DUES OF NONPROFIT OR CIVIC ORGANIZATIONS ³					
	Arts, Entertainment, and Recreation	11	\$20,428	\$20,428	\$0	
	All Other⁵	22	\$66,817	\$66,817	\$0	

33

20

ADMISSIONS TO PLACES OF AMUSEMENT AT CAMP AND RETREAT FACILITIES

\$87,245

\$13,034

\$13,034

\$87,245

\$13,034

\$13,034

\$0

\$0

\$0

Footnotes for Sales Tax

1. The data for NAICS sectors with less than 10 taxpayers are grouped together in order to protect the confidentiality of each taxpayer's information per R.S. 47:1517(B)(1)(d)(ii). The sectors that are grouped together are: Manufacturing; Wholesale Trade; Retail Trade; Information; Educational Services; and Other Services (except Public Administration).

Total

Total

All Other⁶

- 2. The data for NAICS sectors with less than 10 taxpayers are grouped together in order to protect the confidentiality of each taxpayer's information per R.S. 47:1517(B)(1)(d)(ii). The sectors that are grouped together are: Manufacturing; Wholesale Trade; Transportation and Warehousing; Professional, Scientific, and Technical Services; Accommodation and Food Services; and Other Services (except Public Administration).
- 3. The data for this exemption was reported by the individuals and/or businesses who claimed the exemption. The sector and number of taxpayers represents the actual beneficiaries of the exemption.
- 4. The data for NAICS sectors with less than 10 taxpayers are grouped together in order to protect the confidentiality of each taxpayer's information per R.S. 47:1517(B)(1)(d)(iii). The sectors that are grouped together are: Mining, Quarrying, and Oil and Gas Extraction; Manufacturing; Wholesale Trade; Retail Trade; Information; Professional, Scientific, and Technical Services; Arts, Entertainment, and Recreation; Accommodation and Food Services; Other Services (except Public Administration); Public Administration; and Unknown.
- 5. The data for NAICS sectors with less than 10 taxpayers are grouped together in order to protect the confidentiality of each taxpayer's information per R.S. 47:1517(B)(1)(d)(ii). The sectors that are grouped together are: Agriculture, Forestry, Fishing and Hunting; Manufacturing; Retail Trade; Transportation and Warehousing; Information; Professional, Scientific, and Technical Services; Educational Services; Health Care and Social Assistance; Accommodation and Food Services; Other Services (except Public Administration); and Unknown.
- 6. The data for NAICS sectors with less than 10 taxpayers are grouped together in order to protect the confidentiality of each taxpayer's information per R.S. 47:1517(B)(1)(d)(ii). The sectors that are grouped together are: Wholesale Trade; Retail Trade; Retail Trade; Real Estate and Rental and Leasing; Educational Services; Health Care and Social Assistance; Arts, Entertainment, and Recreation; and Other Services (except Public Administration).

Exen	nptions	Number of Taxpayers	Tax Before Exemption	FYE 6-23 Revenue Loss	Tax After Exemption	
66.	REPAIR SERVICES PERFORMED IN LOUISIANA WHEN THE REPAIRED PROPERTY IS EXPORTED ¹					
	Manufacturing	25	\$1,250,946	\$1,250,946	\$0	
	Retail Trade	13	\$15,725	\$15,725	\$0	
	Other Services (except Public Administration)	19	\$174,965	\$174,965	\$0	
	All Other ²	22	\$2,054,101	\$2,054,101	\$0	
	Total	79	\$3,495,737	\$3,495,737	\$0	
67.	REPAIRS, RENOVATIONS, OR CONVERSIONS OF DRILLING RIGS					
	Mining, Quarrying, and Oil and Gas Extraction	11	\$2,351,577	\$2,351,577	\$0	
	Manufacturing	29	\$3,043,445	\$3,043,445	\$0	
	Wholesale Trade	35	\$3,527,350	\$3,527,350	\$0	
	Real Estate and Rental and Leasing	10	\$2,025,682	\$2,025,682	\$0	
	Other Services (except Public Administration)	18	\$790,864	\$790,864	\$0	
	All Other ³	22	\$2,257,764	\$2,257,764	\$0	
	Total	125	\$13,996,682	\$13,996,682	\$0	

Exer	nptions	Number of Taxpayers	Tax Before Exemption	FYE 6-23 Revenue Loss	Tax After Exemption	
68.	SURFACE PREPARATION, COATING, AND PAINTING OF CERTAIN AIRCRAFT ¹					
	This exemption was claimed by less than 10 taxpayers. Therefore, it is included in the Combined listing at the end of the tax with other exemptions per R.S. 47:1517(B)(1)(d)(ii) to protect the confidentiality of each taxpayer's information.					
69.	SALES OF PLATINUM, G CERTAIN TRADE SHOWS		ER BULLION AND N	IUMISMATIC COINS	S AT	
	Retail Trade	31	\$974,913	\$974,913	\$0	
	All Other⁴	16	\$3,223,984	\$3,223,984	\$0	
	Total	47	\$4,198,897	\$4,198,897	\$0	
70.	CERTAIN GEOPHYSICAL	SURVEY INFO	RMATION AND DAT	A ANALYSES		

72. WORK PRODUCTS OF CERTAIN PROFESSIONALS ¹					
All Other⁵	42	\$829,414	\$829,414	\$0	
Total	42	\$829,414	\$829,414	\$0	

to protect the confidentiality of each taxpayer's information.

This exemption was claimed by less than 10 taxpayers. Therefore, it is included in the Combined listing at the end of the tax with other exemptions per R.S. 47:1517(B)(1)(d)(ii)

73.	PHARMACEUTICALS ADMINISTERED TO LIVESTOCK FOR AGRICULTURAL PURPOSES				
	Retail Trade	14	\$31,871	\$31,871	\$0
	All Other ⁶	11	\$120,888	\$120,888	\$0
	Total	25	\$152,759	\$152,759	\$0

- 1. The data for this exemption was reported by the individuals and/or businesses who claimed the exemption. The sector and number of taxpayers represents the actual beneficiaries of the exemption.
- 2. The data for NAICS sectors with less than 10 taxpayers are grouped together in order to protect the confidentiality of each taxpayer's information per R.S. 47:1517(B)(1)(d)(ii). The sectors that are grouped together are: Construction; Wholesale Trade; Transportation and Warehousing; Information; Professional, Scientific, and Technical Services; Administrative and Support and Waste Management and Remediation Services; Arts, Entertainment, and Recreation; and Unknown.
- 3. The data for NAICS sectors with less than 10 taxpayers are grouped together in order to protect the confidentiality of each taxpayer's information per R.S. 47:1517(B)(1(d)(ii). The sectors that are grouped together are: Construction; Retail Trade; Transportation and Warehousing; Professional, Scientific, and Technical Services; and Administrative and Support and Waste Management and Remediation Services.
- 4. The data for NAICS sectors with less than 10 taxpayers are grouped together in order to protect the confidentiality of each taxpayer's information per R.S. 47:1517(B)(1)(d)(ii). The sectors that are grouped together are: Manufacturing; Wholesale Trade; Finance and Insurance; Real Estate and Rental and Leasing; Other Services (except Public Administration); and Unknown.
- 5. The data for NAICS sectors with less than 10 taxpayers are grouped together in order to protect the confidentiality of each taxpayer's information per R.S. 47:1517(B)(1)(d)(ii). The sectors that are grouped together are:

 Manufacturing; Wholesale Trade; Retail Trade; Transportation and Warehousing; Information; Professional, Scientific, and Technical Services; Management of Companies and Enterprises; Administrative and Support and
 Waste Management and Remediation Services; Health Care and Social Assistance; Arts, Entertainment, and Recreation; Accommodation and Food Services; Other Services (except Public Administration); and Unknown.
- 6. The data for NAICS sectors with less than 10 taxpayers are grouped together in order to protect the confidentiality of each taxpayer's information per R.S. 47:1517(B)(1)(d)(ii). The sectors that are grouped together are: Agriculture, Forestry, Fishing and Hunting; Wholesale Trade; Finance and Insurance; and Professional, Scientific, and Technical Services.

Exen	nptions	Number of Taxpayers	Tax Before Exemption	FYE 6-23 Revenue Loss	Tax After Exemption	
74.	USED MANUFACTURED HOMES AND 54 PERCENT OF COST OF NEW MANUFACTURED HOMES					
	Unknown ¹	10,692	\$19,480,554	\$19,480,554	\$0	
	All Other ²	14	\$1,030,864	\$1,030,864	\$0	
	Total	10,706	\$20,511,418	\$20,511,418	\$0	

76. MATERIALS USED DIRECTLY IN THE COLLECTION OF BLOOD

This exemption was claimed by less than 10 taxpayers. Therefore, it is included in the Combined listing at the end of the tax with other exemptions per R.S. 47:1517(B)(1)(d)(ii) to protect the confidentiality of each taxpayer's information.

78. OTHER CONSTI	OTHER CONSTRUCTIONS PERMANENTLY ATTACHED TO THE GROUND					
Construction	75	\$8,250,740	\$8,250,740	\$0		
Manufacturing	33	\$2,098,463	\$2,098,463	\$0		
Wholesale Trac	de 16	\$402,417	\$402,417	\$0		
Retail Trade	21	\$790,737	\$790,737	\$0		
Other Services (except Public Administration)	26	\$1,359,791	\$1,359,791	\$0		
All Other ³	31	\$20,608,256	\$20,608,256	\$0		
Total	202	\$33,510,404	\$33,510,404	\$0		

79.	PURCHASES BY MOTOR VEHICLE MANUFACTURERS
	This exemption is included in number 11.

Exen	nptions	Number of Taxpayers	Tax Before Exemption	FYE 6-23 Revenue Loss	Tax After Exemption
80.	PURCHASES BY GLASS	MANUFACTUR	ERS		
	This exemption is include	ded in number	11.		
82.	PURCHASES OF MACHII	NERY AND EQU	IPMENT BY CERTA	IN UTILITIES	
	All Other⁴	17	\$3,872,545	\$3,872,545	\$0
	Total	17	\$3,872,545	\$3,872,545	\$0
84.	DONATIONS TO CERTAIN	N SCHOOLS ⁵			
	Manufacturing	36	\$157,896	\$157,896	\$0
	Wholesale Trade	12	\$22,231	\$22,231	\$0
	Retail Trade	64	\$26,047	\$26,047	\$0
	Arts, Entertainment, and Recreation	13	\$14,864	\$14,864	\$0
	Accommodation and Food Services	59	\$89,511	\$89,511	\$0
	Other Services (except Public Administration)	13	\$13,183	\$13,183	\$0
	All Other ⁶	28	\$177,325	\$177,325	\$0
	Total	225	\$501,057	\$501,057	\$0

- 1. The data for this exemption is reported to Louisiana Office of Motor Vehicles. At this time, LDR does not have information available to provide the sectors of taxpayers claiming this exemption.
- 2. The data for NAICS sectors with less than 10 taxpayers are grouped together in order to protect the confidentiality of each taxpayer's information per R.S. 47:1517(B)(1)(d)(ii). The sectors that are grouped together are: Manufacturing; Wholesale Trade; Retail Trade; and Other Services (except Public Administration).
- 3. The data for NAICS sectors with less than 10 taxpayers are grouped together in order to protect the confidentiality of each taxpayer's information per R.S. 47:1517(B)(1)(d)(ii). The sectors that are grouped together are:

 Mining, Quarrying, and Oil and Gas Extraction; Utilities; Transportation and Warehousing; Real Estate and Rental and Leasing; Professional, Scientific, and Technical Services; Management of Companies and Enterprises;

 Administrative and Support and Waste Management and Remediation Services; and Unknown.
- 4. The data for NAICS sectors with less than 10 taxpayers are grouped together in order to protect the confidentiality of each taxpayer's information per R.S. 47:1517(B)(1)(d)(ii). The sectors that are grouped together are:

 Utilities; Manufacturing; Retail Trade; Professional, Scientific, and Technical Services; Management of Companies and Enterprises; Health Care and Social Assistance; Arts, Entertainment, and Recreation; Accommodation and Food Services; Other Services (except Public Administration); and Public Administration.
- 5. The data for this exemption was reported by the individuals and/or businesses who claimed the exemption. The sector and number of taxpayers represents the actual beneficiaries of the exemption.
- 6. The data for NAICS sectors with less than 10 taxpayers are grouped together in order to protect the confidentiality of each taxpayer's information per R.S. 47:1517(B)(1)(d)(ii). The sectors that are grouped together are:
 Agriculture, Forestry, Fishing and Hunting; Construction; Transportation and Warehousing; Information; Real Estate and Rental and Leasing; Professional, Scientific, and Technical Services; Administrative and Support and Waste Management and Remediation Services; Educational Services; and Public Administration; and Unknown.

Exer	nptions	Number of Taxpayers	Tax Before Exemption	FYE 6-23 Revenue Loss	Tax After Exemption
89.	ADVERTISING SERVICE	S			
	Professional, Scientific, and Technical Services	38	\$1,028,264	\$1,028,264	\$0
	All Other ¹	44	\$765,106	\$765,106	\$0
	Total	82	\$1,793,370	\$1,793,370	\$0
90.	PURCHASES BY NONPE	ROFIT ELECTRIC	COOPERATIVES		
	Manufacturing	14	\$200,524	\$200,524	\$0
	Wholesale Trade	12	\$424,896	\$424,896	\$0
	Retail Trade	20	\$22,567	\$22,567	\$0
	Other Services (except Public Administration)	14	\$8,568	\$8,568	\$0
	All Other ²	17	\$436,720	\$436,720	\$0
	Total	77	\$1,093,275	\$1,093,275	\$0

Exen	nptions	Number of Taxpayers	Tax Before Exemption	FYE 6-23 Revenue Loss	Tax After Exemption
93.	SALES BY CERTAIN PUB	SLICLY-OWNED	FACILITIES		
	All Other⁴	18	\$896,331	\$896,331	\$0
	Total	18	\$896,331	\$896,331	\$0
96.	SALES OF FARM PRODU	ICTS DIRECT F	ROM THE FARM ³		
	Agriculture, Forestry, Fishing and Hunting	45	\$1,841,327	\$1,841,327	\$0
	Wholesale Trade	21	\$3,459,289	\$3,459,289	\$0
	Retail Trade	10	\$81,343	\$81,343	\$0
	All Other⁵	15	\$392,886	\$392,886	\$0
	Total	91	\$5,774,845	\$5,774,845	\$0
97.	LIVESTOCK SOLD AT MA	ARKET AND RAG	CEHORSES CLAIM	ED AT RACES IN LO	DUISIANA ³
	All Other ⁶	21	\$1,596,991	\$1,596,991	\$0
	Total	21	\$1,596,991	\$1,596,991	\$0
98.	FEED AND FEED ADDITIVES FOR ANIMALS HELD FOR BUSINESS PURPOSES				
	Retail Trade	24	\$323,391	\$323,391	\$0
	All Other ⁷	16	\$1,037,155	\$1,037,155	\$0
	Total	40	\$1,360,546	\$1,360,546	\$0

2. SALES BY STATE-OWNED DOMED STADIUMS AND BASEBALL FACILITIES³

This exemption was claimed by less than 10 taxpayers. Therefore, it is included in the Combined listing at the end of the tax with other exemptions per R.S. 47:1517(B)(1)(d)(ii) to protect the confidentiality of each taxpayer's information.

- 1. The data for NAICS sectors with less than 10 taxpayers are grouped together in order to protect the confidentiality of each taxpayer's information per R.S. 47:1517(B)(1)(d)(ii). The sectors that are grouped together are: Utilities; Construction; Manufacturing; Wholesale Trade; Retail Trade; Information; Finance and Insurance; Real Estate and Rental and Leasing; Management of Companies and Enterprises; Administrative and Support and Waste Management and Remediation Services; Educational Services; Health Care and Social Assistance; Arts, Entertainment, and Recreation; Accommodation and Food Services; Other Services (except Public Administration) and Unknown.
- 2. The data for NAICS sectors with less than 10 taxpayers are grouped together in order to protect the confidentiality of each taxpayer's information per R.S. 47:1517(B)(1)(d)(ii). The sectors that are grouped together are: Utilities; Construction; Transportation and Warehousing; Information; Real Estate and Rental and Leasing; Professional, Scientific, and Technical Services; Administrative and Support and Waste Management and Remediation Services: Arts. Entertainment. and Recreation: Accommodation and Food Services; and Public Administration.
- 3. The data for this exemption was reported by the individuals and/or businesses who claimed the exemption. The sector and number of taxpayers represents the actual beneficiaries of the exemption.
- 4. The data for NAICS sectors with less than 10 taxpayers are grouped together in order to protect the confidentiality of each taxpayer's information per R.S. 47:1517(B)(1)(d)(ii). The sectors that are grouped together are: Wholesale Trade; Retail Trade; Transportation and Warehousing; Real Estate and Rental and Leasing; Professional, Scientific, and Technical Services; Educational Services; Health Care and Social Assistance; Arts, Entertainment, and Recreation; Accommodation and Food Services; and Other Services (except Public Administration).
- 5. The data for NAICS sectors with less than 10 taxpayers are grouped together in order to protect the confidentiality of each taxpayer's information per R.S. 47:1517(B)(1)(d)(ii). The sectors that are grouped together are: Construction; Manufacturing; Administrative and Support and Waste Management and Remediation Services; Arts, Entertainment, and Recreation; Accommodation and Food Services; Other Services (except Public Administration); and Unknown.
- 6. The data for NAICS sectors with less than 10 taxpayers are grouped together in order to protect the confidentiality of each taxpayer's information per R.S. 47:1517(B)(1)(d)(ii). The sectors that are grouped together are: Agriculture, Forestry, Fishing and Hunting; Construction; Manufacturing; Wholesale Trade; Retail Trade; Health Care and Social Assistance; Arts, Entertainment, and Recreation; and Other Services (except Public Administration).
- 7. The data for NAICS sectors with less than 10 taxpayers are grouped together in order to protect the confidentiality of each taxpayer's information per R.S. 47:1517(B)(1)(d)(ii). The sectors that are grouped together are: Agriculture, Forestry, Fishing and Hunting; Manufacturing; Wholesale Trade; Health Care and Social Assistance; Arts, Entertainment, and Recreation; and Other Services (except Public Administration).

Exem	nptions	Number of Taxpayers	Tax Before Exemption	FYE 6-23 Revenue Loss	Tax After Exemption
99.	MATERIALS USED IN TH	E PRODUCTION	OR HARVESTING	OF CRAWFISH	•
	Wholesale Trade	10	\$113,275	\$113,275	\$0
	All Other ¹	20	\$113,803	\$113,803	\$0
	Total	30	\$227,078	\$227,078	\$0
100.	BAIT AND FEED USED IN THE PRODUCTION OR HARVESTING OF CRAWFISH				
	Retail Trade	13	\$488,519	\$488,519	\$0
	All Other ²	21	\$340,854	\$340,854	\$0
	Total	34	\$829,373	\$829,373	\$0
101.	MATERIALS USED IN TH	E PRODUCTION	OR HARVESTING	OF CATFISH	
	This exemption was claimed by less than 10 taxpayers. Therefore, it is included in the Combined listing at the end of the tax with other exemptions per R.S. 47:1517(B)(1)(d)(ii) to protect the confidentiality of each taxpayer's information.				
102.	FARM PRODUCTS PROD	UCED AND US	ED BY THE FARMER	₹3	
	Wholesale Trade	27	\$11,130,553	\$11,130,553	\$0
	Retail Trade	36	\$2,608,016	\$2,608,016	\$0

\$1,560,682

\$15.299.251

\$1,560,682

\$15.299.251

28

Exem	nptions	Number of Taxpayers	Tax Before Exemption	FYE 6-23 Revenue Loss	Tax After Exemption
104.	SALES OF STEAM - NON	IRESIDENTAL			
	This exemption is include	ded in number	106.		
106.	SALES OF WATER - NON	IRESIDENTIAL ⁵			
	Utilities	191	\$5,637,325	\$3,103,668	\$2,533,657
	Construction	22	\$94,524	\$52,044	\$42,480
	Manufacturing	37	\$7,500,309	\$4,129,372	\$3,370,937
	Wholesale Trade	12	\$461,018	\$253,817	\$207,201
	Retail Trade	98	\$246,830	\$135,918	\$110,912
	Accommodation and Food Services	66	\$198,326	\$109,187	\$89,139
	Other Services (except Public Administration)	29	\$35,088	\$19,318	\$15,770
	Public Administration	130	\$3,960,138	\$2,180,300	\$1,779,838
	Unknown	15	\$107,965	\$59,443	\$48,522
	All Other ⁶	37	\$553,512	\$304,735	\$248,777
	Total	637	\$18,795,035	\$10,347,802	\$8,447,233

Footnotes for Sales Tax

All Other⁴

Total

- 1. The data for NAICS sectors with less than 10 taxpayers are grouped together in order to protect the confidentiality of each taxpayer's information per R.S. 47:1517(B)(1)(d)(ii). The sectors that are grouped together are: Agriculture, Forestry, Fishing and Hunting; Construction; Manufacturing; Wholesale Trade; Professional, Scientific, and Technical Services; Accommodation and Food Services; and Other Services (except Public Administration).
- 2. The data for NAICS sectors with less than 10 taxpayers are grouped together in order to protect the confidentiality of each taxpayer's information per R.S. 47:1517(B)(1)(d)(ii). The sectors that are grouped together are: Agriculture, Forestry, Fishing and Hunting; Manufacturing; Wholesale Trade; Accommodation and Food Services; Other Services (except Public Administration) and Unknown.

\$0

\$0

- 3. The data for this exemption was reported by the individuals and/or businesses who claimed the exemption. The sector and number of taxpayers represents the actual beneficiaries of the exemption.
- 4. The data for NAICS sectors with less than 10 taxpayers are grouped together in order to protect the confidentiality of each taxpayer's information per R.S. 47:1517(B)(1)(d)(ii). The sectors that are grouped together are:
 Agriculture, Forestry, Fishing and Hunting; Mining, Quarrying, and Oil and Gas Extraction; Transportation and Warehousing; Information; Real Estate and Rental and Leasing; Professional, Scientific, and Technical Services;
 Management of Companies and Enterprises Health Care and Social Assistance; and Arts, Entertainment, and Recreation.
- 5. This includes the revenue loss for sales of water-nonresidential and sales of steam-nonresidential.
- 6. The data for NAICS sectors with less than 10 taxpayers are grouped together in order to protect the confidentiality of each taxpayer's information per R.S. 47:1517(B)(1)(d)(ii). The sectors that are grouped together are:
 Agriculture, Forestry, Fishing, and Hunting; Mining, Quarrying, and Oil and Gas Extraction; Transportation and Warehousing; Information; Real Estate and Rental and Leasing; Professional, Scientific, and Technical Services;
 Management of Companies and Enterprises; Administrative and Support and Waste Management Remediation Services; Health Care and Social Assistance; and Arts, Entertainment, and Recreation.

Exemptions	Number of Taxpayers	Tax Before Exemption	FYE 6-23 Revenue Loss	Tax After Exemption
107. SALES OF ELECTRIC PO	WER OR ENER	GY - NONRESIDEN	TIAL ¹	
Mining, Quarrying, and Oil and Gas Extraction	16	\$19,353,575	\$10,655,337	\$8,698,238
Utilities	124	\$310,161,086	\$172,363,482	\$137,797,604
Construction	14	\$1,232,433	\$678,600	\$553,833
Manufacturing	70	\$70,583,830	\$38,860,912	\$31,722,918
Wholesale Trade	36	\$17,417,015	\$9,659,597	\$7,757,418
Retail Trade	222	\$9,747,796	\$5,367,331	\$4,380,465
Transportation and Warehousing	23	\$20,753,040	\$11,505,839	\$9,247,201
Professional, Scientific, and Technical Services	14	\$4,539,718	\$2,499,392	\$2,040,326
Arts, Entertainment, and Recreation	13	\$637,783	\$351,143	\$286,640
Accommodation and Food Services	122	\$59,001	\$32,529	\$26,472
Other Services (except Public Administration)	62	\$475,163	\$261,614	\$213,549
Public Administration	67	\$6,036,036	\$3,324,342	\$2,711,694
All Other ²	23	\$5,539,019	\$3,068,489	\$2,470,530
Total	806	\$466,535,495	\$258,628,607	\$207,906,888
109. SALES OF FERTILIZERS	AND CONTAINE	ERS TO FARMERS	<u> </u>	<u> </u>
This exemption is include	ded in number	125.		

Exen	nptions	Number of Taxpayers	Tax Before Exemption	FYE 6-23 Revenue Loss	Tax After Exemption
110.	SALES OF NATURAL GA	S - NONRESIDE	NTIAL		
	This exemption is inclu-	ded in number	107.		
111.	ENERGY SOURCES USE	D AS BOILER F	UEL, EXCEPT REFI	NERY GAS	
	This exemption is inclu-	ded in number	107.		
113.	ORTHOTIC AND PROSTI	HETIC DEVICES			
	Manufacturing	19	\$983,480	\$983,480	\$0
	Wholesale Trade	23	\$1,007,656	\$1,007,656	\$0
	Retail Trade	49	\$3,452,153	\$3,452,153	\$0
	Health Care and Social Assistance	83	\$2,082,634	\$2,082,634	\$0
	All Other ³	10	\$197,533	\$197,533	\$0
	Total	184	\$7,723,456	\$7,723,456	\$0
114.	OSTOMY, COLOSTOMY,	ILEOSTOMY, AN	ID OTHER APPLIAN	ICE DEVICES	
	All Other ⁴	10	\$148,251	\$148,251	\$0
	Total	10	\$148,251	\$148,251	\$0
116.	MEDICAL DEVICES USE	D BY PATIENTS	UNDER THE SUPE	RVISION OF A PHY	SICIAN
	Manufacturing	39	\$2,165,798	\$2,165,798	\$0
	Wholesale Trade	36	\$3,424,984	\$3,424,984	\$0
	Retail Trade	51	\$3,577,083	\$3,577,083	\$0
	Professional, Scientific, and Technical Services	11	\$333,911	\$333,911	\$0
	Health Care and Social Assistance	133	\$31,308,059	\$31,308,059	\$0
	All Other ⁵	23	\$4,718,633	\$4,718,633	\$0
	Total	293	\$45,528,468	\$45,528,468	\$0

- 1. This includes the revenue loss for sales of electric power or energy-nonresidential; natural gas used in the production of iron; sales of natural gas-nonresidential; materials and energy sources used for boiler fuel; and utilities used by steelworks and blast furnaces.
- 2. The data for NAICS sectors with less than 10 taxpayers are grouped together in order to protect the confidentiality of each taxpayer's information per R.S. 47:1517(B)(1)(d)(ii). The sectors that are grouped together are: Agriculture, Forestry, Fishing and Hunting; Information; Real Estate and Rental and Leasing; Management of Companies and Enterprises; Administrative and Support and Waste Management and Remediation Services; Health Care and Social Assistance; and Unknown.
- 3. The data for NAICS sectors with less than 10 taxpayers are grouped together in order to protect the confidentiality of each taxpayer's information per R.S. 47:1517(B)(1)(d)(ii). The sectors that are grouped together are: Information; Real Estate and Rental and Leasing; Professional, Scientific, and Technical Services; Accommodation and Food Services; Other Services (except Public Administration); and Unknown.
- 4. The data for NAICS sectors with less than 10 taxpayers are grouped together in order to protect the confidentiality of each taxpayer's information per R.S. 47:1517(B)(1)(d)(ii). The sectors that are grouped together are: Manufacturing, Wholesale Trade, Retail Trade, Real Estate Rental and Leasing, Management of Companies, and Health and Social Assistance.
- 5. The data for NAICS sectors with less than 10 taxpayers are grouped together in order to protect the confidentiality of each taxpayer's information per R.S. 47:1517(B)(1)(d)(ii). The sectors that are grouped together are: Information; Real Estate and Rental and Leasing; Management of Companies and Enterprises; Administrative and Support and Waste Management and Remediation Services; Accommodation and Food Services; Other Services (except Public Administration); and Public Administration; and Unknown.

Exem	nptions	Number of Taxpayers	Tax Before Exemption	FYE 6-23 Revenue Loss	Tax After Exemption			
117.	RESTORATIVE MATERIALS USED BY DENTISTS							
	Manufacturing	21	\$368,063	\$368,063	\$0			
	All Other ¹	13	\$294,855	\$294,855	\$0			
	Total	34	\$662,918	\$662,918	\$0			
119.	SALES OF FOOD BY CEI	RTAIN INSTITUT	TONS ²					
	Accommodation and Food Services	14	\$13,870	\$13,870	\$0			
	All Other ³	30	\$513,684	\$513,684	\$0			
	Total	44	\$527,554	\$527,554	\$0			
123.	SALES OF 50-TON VESSE AND SERVICES TO VESSE	-			TAIN MATERIALS			
	Manufacturing	49	\$6,468,051	\$6,468,051	\$0			
	Wholesale Trade	39	\$3,005,820	\$3,005,820	\$0			
	Retail Trade	41	\$975,945	\$975,945	\$0			
	Other Services (except Public Administration)	34	\$1,880,831	\$1,880,831	\$0			
	All Other⁴	28	\$1,231,015	\$1,231,015	\$0			
	Total	191	\$13,561,662	\$13,561,662	\$0			

Exem	nptions	Number of Taxpayers	Tax Before Exemption	FYE 6-23 Revenue Loss	Tax After Exemption
125.	SALES OF SEEDS FOR F	PLANTING CRO	PS⁵		
	Agriculture, Forestry, Fishing and Hunting	11	\$1,191,499	\$1,191,499	\$0
	Wholesale Trade	16	\$12,039,335	\$12,039,335	\$0
	Retail Trade	44	\$12,560,166	\$12,560,166	\$0
	All Other ⁶	9	\$2,272,523	\$2,272,523	\$0
	Total	80	\$28,063,523	\$28,063,523	\$0

127. SALES OF ADMISSION TICKETS BY LITTLE THEATER ORGANIZATIONS

This exemption was claimed by less than 10 taxpayers. Therefore, it is included in the Combined listing at the end of the tax with other exemptions per R.S. 47:1517(B)(1)(d)(ii) to protect the confidentiality of each taxpayer's information.

128. TICKETS TO MUSICAL PERFORMANCES BY NONPROFIT MUSICAL ORGANIZATIONS

This exemption was claimed by less than 10 taxpayers. Therefore, it is included in the Combined listing at the end of the tax with other exemptions per R.S. 47:1517(B)(1)(d)(ii) to protect the confidentiality of each taxpayer's information.

129.	SALES OF PESTICIDES FOR AGRICULTURAL PURPOSES					
	Agriculture, Forestry, Fishing and Hunting	10	\$1,046,522	\$1,046,522	\$0	
	Retail Trade	12	\$1,235,025	\$1,235,025	\$0	
	All Other ⁷	9	\$573,486	\$573,486	\$0	
	Total	31	\$2,855,033	\$2,855,033	\$0	

- 1. The data for NAICS sectors with less than 10 taxpayers are grouped together in order to protect the confidentiality of each taxpayer's information per R.S. 47:1517(B)(1)(d)(ii). The sectors that are grouped together are: Wholesale Trade, Retail Trade, Health Care and Social Assistance, Accommodation and Food Services, Other Services (except Public Administration), and Unknown.
- 2. This includes the revenue loss for sales of food by certain institutions and purchases of food items for school lunch or breakfast programs by nonpublic elementary or secondary schools.
- 3. The data for NAICS sectors with less than 10 taxpayers are grouped together in order to protect the confidentiality of each taxpayer's information per R.S. 47:1517(B)(1)(d)(ii). The sectors that are grouped together are: Manufacturing; Wholesale Trade; Retail Trade; Educational Services; Health Care and Social Assistance; Other Services (except Public Administration); Public Administration; and Unknown.
- 4. The data for NAICS sectors with less than 10 taxpayers are grouped together in order to protect the confidentiality of each taxpayer's information per R.S. 47:1517(B)(1)(d)(ii). The sectors that are grouped together are: Utilities; Construction; Transportation and Warehousing; Information; Finance and Insurance; Real Estate and Rental and Leasing; Professional, Scientific, and Technical Services; Administrative and Support and Waste Management and Remediation Services: Accommodation and Food Services: and Unknown.
- 5. This includes the revenue loss for sales of seeds for planting crops; and sales of fertilizers and containers to farmers.
- 6. The data for NAICS sectors with less than 10 taxpayers are grouped together in order to protect the confidentiality of each taxpayer's information per R.S. 47:1517(B)(1)(d)(ii). The sectors that are grouped together are: Construction; Manufacturing; and Other Services (except Public Administration).
- 7. The data for NAICS sectors with less than 10 taxpayers are grouped together in order to protect the confidentiality of each taxpayer's information per R.S. 47:1517(B)(1)(d)(ii). The sectors that are grouped together are: Manufacturing, Wholesale Trade, Information, Administrative and Support and Waste Management and Remediation Services, and Other Services (except Public Administration).

Exem	nptions	Number of Taxpayers	Tax Before Exemption	FYE 6-23 Revenue Loss	Tax After Exemption
131.	PROPERTY PURCHASEI	FOR EXCLUSI	VE USE OUTSIDE T	HE STATE	
	Mining, Quarrying, and Oil and Gas Extraction	10	\$31,605,276	\$31,605,276	\$0
	Manufacturing	57	\$5,828,332	\$5,828,332	\$0
	Wholesale Trade	59	\$5,004,248	\$5,004,248	\$0
	Retail Trade	91	\$4,791,375	\$4,791,375	\$0
	Real Estate and Rental and Leasing	12	\$797,532	\$797,532	\$0
	Professional, Scientific, and Technical Services	22	\$1,673,469	\$1,673,469	\$0
	Other Services (except Public Administration)	32	\$4,773,821	\$4,773,821	\$0
	All Other ¹	26	\$2,415,785	\$2,415,785	\$0
	Total	309	\$56,889,838	\$56,889,838	\$0
133.	ADMISSIONS TO ENTERTAINMENT BY DOMESTIC NONPROFIT CHARITABLE, EDUCATIONAL, AND RELIGIOUS ORGANIZATIONS ²				EDUCATIONAL,
	Arts, Entertainment, and Recreation	16	\$79,738	\$79,738	\$0

14

30

\$19,297

\$99,035

\$19,297

\$99,035

Exem	nptions	Number of Taxpayers	Tax Before Exemption	FYE 6-23 Revenue Loss	Tax After Exemption		
134.	SALES OF TANGIBLE PE SPONSORED BY CERTA			SSIONS TO EVENTS	5		
	Arts, Entertainment, and Recreation	12	\$2,124,695	\$2,124,695	\$0		
	Other Services (except Public Administration)	17	\$29,719	\$29,719	\$0		
	All Other ⁴	16	\$78,352	\$78,352	\$0		
	Total	45	\$2,232,766	\$2,232,766	\$0		
140.	CABLE TELEVISION INSTALLATION AND REPAIR SERVICES						
	All Other⁵	10	\$172,986	\$172,986	\$0		
	Total	10	\$172,986	\$172,986	\$0		
141.	RECEIPTS FROM COIN-C		HING AND DRYING	MACHINES IN			
	Other Services (except Public Administration)	34	\$700,843	\$700,843	\$0		
	All Other ⁶	9	\$32,526	\$32,526	\$0		
	Total	43	\$733,369	\$733,369	\$0		

Footnotes for Sales Tax

All Other3

Total

1. The data for NAICS sectors with less than 10 taxpayers are grouped together in order to protect the confidentiality of each taxpayer's information per R.S. 47:1517(B)(1)(d)(ii). The sectors that are grouped together are: Agriculture, Forestry, Fishing and Hunting; Construction; Transportation and Warehousing; Information; Finance and Insurance; Management of Companies and Enterprises; Administrative and Support and Waste Management and Remediation Services; Educational Services; Accommodation and Food Services; and Unknown.

\$0

\$0

- 2. The data for this exemption was reported by the individuals and/or businesses who claimed the exemption. The sector and number of taxpayers represents the actual beneficiaries of the exemption.
- 3. The data for NAICS sectors with less than 10 taxpayers are grouped together in order to protect the confidentiality of each taxpayer's information per R.S. 47:1517(B)(1)(d)(ii). The sectors that are grouped together are:
 Agriculture, Forestry, Fishing and Hunting; Mining, Quarrying, and Oil and Gas Extraction; Transportation and Warehousing; Information; Real Estate and Rental and Leasing; Professional, Scientific, and Technical Services;
 Management of Companies and Enterprises; Administrative and Support and Waste Management and Remediation Services; Health Care and Social Assistance; and Arts, Entertainment, and Recreation.
- 4. The data for NAICS sectors with less than 10 taxpayers are grouped together in order to protect the confidentiality of each taxpayer's information per R.S. 47:1517(B)(1)(d)(ii). The sectors that are grouped together are:

 Manufacturing; Wholesale Trade; Retail Trade; Information; Real Estate and Rental and Leasing; Professional, Scientific, and Technical Services; Administrative and Support and Waste Management; Educational Services;
 Accommodation and Food Services; and Unknown.
- 5. The data for NAICS sectors with less than 10 taxpayers are grouped together in order to protect the confidentiality of each taxpayer's information per R.S. 47:1517(B)(1)(d)(ii). The sectors that are grouped together are: Construction: Wholesale Trade: Retail Trade: Information: Professional. Scientific. and Technical Services: Accommodation and Food Services: and Other Services (except Public Administration).
- 6. The data for NAICS sectors with less than 10 taxpayers are grouped together in order to protect the confidentiality of each taxpayer's information per R.S. 47:1517(B)(1)(d)(ii). The sectors that are grouped together are: Construction; Retail Trade; Arts, Entertainment, and Recreation; Accommodation and Food Services; Other Services (except Public Administration); and Unknown.

Exem	nptions	Number of Taxpayers	Tax Before Exemption	FYE 6-23 Revenue Loss	Tax After Exemption				
143.	LEASE OR RENTAL OF	CERTAIN VESSE	LS IN MINERAL PR	ODUCTION					
	All Other ¹	14	\$2,297,094	\$2,297,094	\$0				
	Total	14	\$2,297,094	\$2,297,094	\$0				
144.		PURCHASES OF SUPPLIES, FUELS, AND REPAIR SERVICES FOR BOATS USED BY COMMERCIAL FISHERMEN							
	Manufacturing	14	\$106,736	\$106,736	\$0				
	Retail Trade	51	\$415,591	\$415,591	\$0				
	Other Services								
	(except Public Administration)	20	\$57,353	\$57,353	\$0				
	All Other ²	18	\$96,082	\$96,082	\$(
	Total	103	\$675,762	\$675,762	\$0				
147.	FIRST \$50,000 OF THE SALES PRICE OF CERTAIN FARM EQUIPMENT AND ATTACHMENTS ³								
	Wholesale Trade	20	\$7,149,352	\$7,149,352	\$0				
	Retail Trade	30	\$1,539,215	\$1,539,215	\$0				
	Other Services (except Public Administration)	13	\$283,921	\$283,921	\$				
	Unknown ⁴	409	\$321,673	\$321,673	\$				
	All Other⁵	22	\$226,077	\$226,077	\$				

494

\$9.520.238

\$9.520.238

Exem	nptions	Number of Taxpayers	Tax Before Exemption	FYE 6-23 Revenue Loss	Tax After Exemption
152.	SALES OF CERTAIN FUE	LS USED FOR	FARM PURPOSES		
	Wholesale Trade	24	\$2,664,860	\$2,664,860	\$0
	Retail Trade	39	\$644,652	\$644,652	\$0
	All Other ⁶	8	\$299,708	\$299,708	\$0
	Total	71	\$3,609,220	\$3,609,220	\$0
153.	SALES OR PURCHASES EMPLOYMENT PROVIDE		HELTERED WORKS	HOPS OR SUPPOF	RTED
	All Other ⁷	20	\$38,344	\$38,344	\$0
	Total	20	\$38,344	\$38,344	\$0
154.	PURCHASES OF CERTA	IN FUELS FOR I	PRIVATE RESIDENT	TIAL CONSUMPTIO	N
	All Other ⁸	28	\$497,656	\$497,656	\$0
	Total	28	\$497,656	\$497,656	\$0
160.	PIGGYBACK TRAILERS	OR CONTAINER	S AND ROLLING S	тоск	
	See number 165.				

Footnotes for Sales Tax

Total

1. The data for NAICS sectors with less than 10 taxpayers are grouped together in order to protect the confidentiality of each taxpayer's information per R.S. 47:1517(B)(1(d)(ii)). The sectors that are grouped together are: Mining, Quarrying and Oil and Gas Extraction; Construction; Manufacturing; Wholesale Trade; Retail Trade; Transportation and Warehousing; Real Estate and Rental and Leasing; Administrative and Support and Waste Management and Remediation Services; and Other Services (except Public Administration).

\$0

- 2. The data for NAICS sectors with less than 10 taxpayers are grouped together in order to protect the confidentiality of each taxpayer's information per R.S. 47:1517(B)(1(d)(ii). The sectors that are grouped together are: Construction; Wholesale Trade; Transportation and Warehousing; and Professional, Scientific, and Technical Services.
- 3. This includes the revenue loss for the first \$50,000 of the sales price of certain farm equipment and attachments; and the first \$50,000 of new farm equipment used in poultry productions.
- 4. The data for this exemption is reported to Louisiana Office of Motor Vehicles. At this time, LDR does not have information available to provide the sectors of taxpayers claiming this exemption.
- 5. The data for NAICS sectors with less than 10 taxpayers are grouped together in order to protect the confidentiality of each taxpayer's information per R.S. 47:1517(B)(1)(d)(ii). The sectors that are grouped together are: Agriculture, Forestry, Fishing and Hunting; Construction; Manufacturing; Finance and Insurance; Real Estate and Rental and Leasing; and Professional, Scientific, and Technical Services.
- 6. The data for NAICS sectors with less than 10 taxpayers are grouped together in order to protect the confidentiality of each taxpayer's information per R.S. 47:1517(B)(1(d)(ii). The sectors that are grouped together are: Agriculture, Forestry, Fishing and Hunting; Manufacturing; Transportation and Warehousing; Accommodation and Food Services; and Other Services (except Public Administration).
- 7. The data for NAICS sectors with less than 10 taxpayers are grouped together in order to protect the confidentiality of each taxpayer's information per R.S. 47:1517(B)(1(d)(ii). The sectors that are grouped together are:

 Manufacturing; Retail Trade; Professional, Scientific, and Technical Services; Health Care and Social Assistance; Accommodation and Food Services; Other Services (except Public Administration); Public Administration; and
 Unknown.
- 8. The data for NAICS sectors with less than 10 taxpayers are grouped together in order to protect the confidentiality of each taxpayer's information per R.S. 47:1517(B)(1(d)(ii). The sectors that are grouped together are: Wholesale Trade; Professional, Scientific, and Technical Services; Accommodation and Food Services; and Other Services (except Public Administration).

Exem	nptions	Number of Taxpayers	Tax Before Exemption	FYE 6-23 Revenue Loss	Tax After Exemption		
161.	PHARMACEUTICAL SAMPLES DISTRIBUTED IN LOUISIANA¹						
	This exemption was claimed by less than 10 taxpayers. Therefore, it is included in the Combined listing at the end of the tax with other exemptions per R.S. 47:1517(B)(1)(d) (ii) to protect the confidentiality of each taxpayer's information.						
163.	CERTAIN TRUCKS AND TRAILERS USED 80 PERCENT IN INTERSTATE COMMERCE						

165. RAIL ROLLING STOCK SOLD OR LEASED IN LOUISIANA3

8.063

8,063

This exemption was claimed by less than 10 taxpayers. Therefore, it is included in the Combined listing at the end of the tax with other exemptions per R.S. 47:1517(B)(1)(d) (ii) to protect the confidentiality of each taxpayer's information.

\$26.072.499

\$26,072,499

\$26.072.499

\$26,072,499

166.	RAIL ROLLING STOCK REPAIRED OR FABRICATED IN LOUISIANA						
	All Other⁴	16	\$380,875	\$380,875	\$0		
	Total	16	\$380,875	\$380,875	\$0		

Exem	nptions	Number of Taxpayers	Tax Before Exemption	FYE 6-23 Revenue Loss	Tax After Exemption
168.	UTILITIES USED BY STE	ELWORKS AND	BLAST FURNACES	S	
	This exemption is inclu-	ded in number	107.		
177.	77. SALES OF POLYROLL TUBING				
	All Other⁵	11	\$253,741	\$253,741	\$0
	Total	11	\$253,741	\$253,741	\$0
180.	PARISH COUNCILS ON A	GING			
	All Other ⁶	20	\$63,782	\$63,782	\$0
	Total	20	\$63,782	\$63,782	\$0
186.	PURCHASES OF FEMINI PERSONAL USE	NE HYGIENE PF	RODUCTS, DIAPER	S, OR BOTH FOR IN	IDIVIDUAL
	All Other ⁷	100	\$981,269	\$981,269	\$0
	Total	100	\$981,269	\$981,269	\$0

Footnotes for Sales Tax

Unknown²

Total

1. The data for this exemption was reported by the individuals and/or businesses who claimed the exemption. The sector and number of taxpayers represents the actual beneficiaries of the exemption.

\$0

\$0

- 2. The data for this exemption is reported to Louisiana Office of Motor Vehicles. At this time, LDR does not have information available to provide the sectors of taxpayers claiming this exemption.
- 3. This includes the revenue loss for rail rolling stock sold or leased in Louisiana; and piggy-back trailers or containers and rolling stock.
- 4. The data for NAICS sectors with less than 10 taxpayers are grouped together in order to protect the confidentiality of each taxpayer's information per R.S. 47:1517(B)(1(d)(ii). The sectors that are grouped together are: Construction; Manufacturing; Wholesale Trade; Transportation and Warehousing; Professional, Scientific, and Technical Services; Administrative and Support and Waste Management and Remediation Services; and Other Services (except Public Administration).
- 5. The data for NAICS sectors with less than 10 taxpayers are grouped together in order to protect the confidentiality of each taxpayer's information per R.S. 47:1517(B)(1(d)(ii). The sectors that are grouped together are: Agriculture, Forestry, Fishing and Hunting; Construction; Wholesale Trade; and Retail Trade.
- 6. The data for NAICS sectors with less than 10 taxpayers are grouped together in order to protect the confidentiality of each taxpayer's information per R.S. 47:1517(B)(1(d)(ii). The sectors that are grouped together are: Utilities; Manufacturing; Retail Trade; Real Estate and Rental and Leasing; Administrative and Support and Waste Management and Remediation Services; Accommodation and Food Services; and Other Services (except Public Administration).
- 7. The data for NAICS sectors with less than 10 taxpayers are grouped together in order to protect the confidentiality of each taxpayer's information per R.S. 47:1517(B)(1(d)(ii). The sectors that are grouped together are:

 Agriculture, Forestry, Fishing and Hunting; Mining, Quarrying, and Oil and Gas Extraction; Utilities; Construction; Information; Finance and Insurance; Management of Companies and Enterprises; Administrative and Support and Waste Management and Remediation Services; Health Care and Social Assistance; Public Administration; and Unknown.

Exem	nptions	Number of Taxpayers	Tax Before Exemption	FYE 6-23 Revenue Loss	Tax After Exemption
201.	VENDOR'S COMPENSAT	ION¹			
	Agriculture, Forestry, Fishing and Hunting	186	\$5,109,914	\$42,924	\$5,066,990
	Mining, Quarrying, and Oil and Gas Extraction	440	\$47,753,277	\$401,129	\$47,352,148
	Utilities	253	\$36,170,783	\$303,836	\$35,866,947
	Construction	1,851	\$62,349,851	\$523,745	\$61,826,106
	Manufacturing	7,058	\$396,322,478	\$3,329,137	\$392,993,341
	Wholesale Trade	5,420	\$440,072,430	\$3,696,630	\$436,375,800
	Retail Trade	20,630	\$1,261,999,826	\$10,600,871	\$1,251,398,955
	Transportation and Warehousing	633	\$38,524,501	\$323,608	\$38,200,893
	Information	1,357	\$90,208,983	\$757,763	\$89,451,220
	Finance and Insurance	370	\$23,561,232	\$197,916	\$23,363,316
	Real Estate and Rental and Leasing	2,038	\$158,727,353	\$1,333,318	\$157,394,035
	Professional, Scientific, and Technical Services	3,499	\$67,602,033	\$567,871	\$67,034,162
	Management of Companies and Enterprises	81	\$12,037,238	\$101,113	\$11,936,125
	Administrative and Support and Waste Management and Remediation Services	955	\$26,608,805	\$223,518	\$26,385,287
	Educational Services	287	\$2,339,155	\$19,650	\$2,319,505
	Health Care and Social Assistance	1,018	\$26,970,035	\$226,553	\$26,743,482

Exem	nptions	Number of Taxpayers	Tax Before Exemption	FYE 6-23 Revenue Loss	Tax After Exemption	
201.	VENDOR'S COMPENSAT	ION¹ Continu	ed			
	Arts, Entertainment, and Recreation	1,510	\$41,052,498	\$344,847	\$40,707,651	
	Accommodation and Food Services	11,127	\$552,693,782	\$4,642,651	\$548,051,131	
	Other Services (except Public Administration)	7,159	\$181,881,778	\$1,527,839	\$180,353,939	
	Public Administration	180	\$7,031,319	\$59,064	\$6,972,255	
	Unknown	601	\$6,701,403	\$56,294	\$6,645,110	
	Total	66,653	\$3,485,718,674	\$29,280,276	\$3,456,438,398	
202.	202. SALES TAX REMITTED ON BAD DEBTS FROM CREDIT SALES ¹					

All Other² 22 \$1,437,352 \$1,437,352 \$0 Total 22 \$1,437,352 \$1,437,352 \$0

207. LOUISIANA TAX FREE SHOPPING PROGRAM

The data for this exemption is reported by individual taxpayers. NAICS information is not reported on individual taxpayer accounts.

208. MOTOR VEHICLES USED BY THOSE WITH ORTHOPEDIC DISABILITIES

The data for this exemption is reported by individual taxpayers. NAICS information is not reported on individual taxpayer accounts.

213.	PURCHASES MADE WITH FOOD STAMPS AND WIC VOUCHERS						
	Retail Trade	1,341	\$103,397,500	\$103,397,500	\$0		
	Accommodation and Food Services	49	\$383,372	\$383,372	\$0		
	Other Services (except Public Administration)	14	\$55,046	\$55,046	\$0		
	All Other ³	32	\$187,563	\$187,563	\$0		
	Total	1,436	\$104,023,481	\$104,023,481	\$0		

- 1. The data for this exemption was reported by the individuals and/or businesses who claimed the exemption. The sector and number of taxpayers represents the actual beneficiaries of the exemption.
- 2. The data for NAICS sectors with less than 10 taxpayers are grouped together in order to protect the confidentiality of each taxpayer's information per R.S. 47:1517(B)(1(d)(ii). The sectors that are grouped together are: Construction; Wholesale Trade; Retail Trade; Transportation and Warehousing; Information; and Other Services (except Public Administration).
- 3. The data for NAICS sectors with less than 10 taxpayers are grouped together in order to protect the confidentiality of each taxpayer's information per R.S. 47:1517(B)(1(d)(ii). The sectors that are grouped together are:
 Agriculture, Forestry, Fishing and Hunting; Manufacturing; Wholesale Trade; Transportation and Warehousing; Finance and Insurance; Real Estate and Rental and Leasing; Professional, Scientific, and Technical Services; and Management of Companies and Enterprises.

Exemptions	Number of Taxpayers	Tax Before Exemption	FYE 6-23 Revenue Loss	Tax After Exemption
215. SALES OF FOOD FOR P	REPARATION A	ND CONSUMPTION	IN THE HOME	
Agriculture, Forestry, Fishing and Hunting	56	\$115,112	\$115,112	\$0
Manufacturing	326	\$10,425,960	\$10,425,960	\$0
Wholesale Trade	209	\$45,251,362	\$45,251,362	\$0
Retail Trade	3,716	\$518,212,981	\$518,212,981	\$0
Real Estate and Rental and Leasing	10	\$230,196	\$230,196	\$0
Professional, Scientific, and Technical Services	24	\$107,963	\$107,963	\$0
Administrative and Support and Waste Management and Re- mediation Services	10	\$67,287	\$67,287	\$0
Health Care and Social Assistance	18	\$531,922	\$531,922	\$0
Arts, Entertainment, and Recreation	31	\$186,289	\$186,289	\$0
Accommodation and Food Services	442	\$4,412,557	\$4,412,557	\$0
Other Services (except Public Administration)	81	\$716,921	\$716,921	\$0
Unknown	12	\$33,708	\$33,708	\$0
All Other ²	47	\$4,196,405	\$4,196,405	\$0
Total	4,982	\$584,488,663	\$584,488,663	\$0

Exemptions	Number of Taxpayers	Tax Before Exemption	FYE 6-23 Revenue Loss	Tax After Exemption
216. SALES OF ELECTRIC P	OWER OR ENER	GY TO THE CONSU	MER FOR RESIDE	NTIAL USE ³
Utilities	268	\$189,769,554	\$189,769,554	\$0
Construction	32	\$410,087	\$410,087	\$0
Manufacturing	51	\$648,006	\$648,006	\$0
Wholesale Trade	34	\$30,025,154	\$30,025,154	\$0
Retail Trade	224	\$11,655,578	\$11,655,578	\$0
Professional, Scientific, and Technical Services	14	\$467	\$467	\$0
Arts, Entertainment, and Recreation	11	\$1,633,863	\$1,633,863	\$0
Accommodation and Food Services	53	\$216,358	\$216,358	\$0
Other Services (except Public Administration)	32	\$253,552	\$253,552	\$0
Public Administration	155	\$10,462,258	\$10,462,258	\$0
All Other⁴	43	\$6,260,354	\$6,260,354	\$0
Total	917	\$251,335,231	\$251,335,231	\$0

- 1. The data for NAICS sectors with less than 10 taxpayers are grouped together in order to protect the confidentiality of each taxpayer's information per R.S. 47:1517(B)(1)(d)(ii). The sectors that are grouped together are: Agriculture, Forestry, Fishing and Hunting; Manufacturing; Wholesale Trade; Transportation and Warehousing; Finance and Insurance; Real Estate and Rental and Leasing; Professional, Scientific, and Technical Services; and Management of Companies and Enterprises.
- 2. The data for NAICS sectors with less than 10 taxpayers are grouped together in order to protect the confidentiality of each taxpayer's information per R.S. 47:1517(B)(1)(d)(ii). The sectors that are grouped together are: Mining, Quarrying, and Oil and Gas Extraction; Utilities; Construction; Transportation and Warehousing; Information; Finance and Insurance; Management of Companies and Enterprises; Educational Services; and Public Administration.
- 3. This includes the revenue loss for sales of electric power or energy to the consumer for residential use; purchases of butane, propane, and liquefied petroleum gas by residential consumers; sales of natural gas to the consumer for residential use; and sales of water to the consumer for residential use.
- 4. The data for NAICS sectors with less than 10 taxpayers are grouped together in order to protect the confidentiality of each taxpayer's information per R.S. 47:1517(B)(1(d)(ii). The sectors that are grouped together are: Agriculture, Forestry, Fishing and Hunting; Mining, Quarrying, and Oil and Gas Extraction; Transportation and Warehousing; Information; Finance and Insurance; Real Estate and Rental and Leasing; Management of Companies and Enterprises; Administrative and Support and Waste Management and Remediation Services; Health Care and Social Assistance; and Unknown.

Exem	nptions	Number of Taxpayers	Tax Before Exemption	FYE 6-23 Revenue Loss	Tax After Exemption
217.	SALES OF NATURAL GA	S TO THE CONS	SUMER FOR RESID	ENTIAL USE	
	See number 216.				
218.	SALES OF WATER TO TH	E CONSUMER F	FOR RESIDENTIAL	USE	
	See number 216.				
219.	DRUGS PRESCRIBED BY	PHYSICIANS C	OR DENTISTS		
	Manufacturing	62	\$13,949,490	\$13,949,490	\$0
	Wholesale Trade	92	\$93,308,749	\$93,308,749	\$0
	Retail Trade	677	\$255,118,868	\$255,118,868	\$0
	Real Estate and Rental and Leasing	11	\$962,743	\$962,743	\$0
	Professional, Scientific, and Technical Services	54	\$16,654,499	\$16,654,499	\$0
	Health Care and Social Assistance	211	\$20,663,184	\$20,663,184	\$0
	Other Services (except Public Administration)	36	\$4,399,002	\$4,399,002	\$0
	All Other ¹	24	\$736,694	\$736,694	\$0
	Total	1,167	\$405,793,229	\$405,793,229	\$0

Exemptions	Number of Taxpayers	Tax Before Exemption	FYE 6-23 Revenue Loss	Tax After Exemption
220. SALES OF GASOLINE, G	ASOHOL, AND	DIESEL		
Manufacturing	39	\$1,351,945	\$1,351,945	\$0
Wholesale Trade	115	\$116,679,973	\$116,679,973	\$0
Retail Trade	2,051	\$401,348,983	\$401,348,983	\$0
Transportation and Warehousing	14	\$9,463,428	\$9,463,428	\$0
Real Estate and Rental and Leasing	30	\$430,359	\$430,359	\$0
Professional, Scientific, and Technical Services	27	\$2,987,401	\$2,987,401	\$0
Arts, Entertainment, and Recreation	35	\$3,546,510	\$3,546,510	\$0
Accommodation and Food Services	75	\$3,075,841	\$3,075,841	\$0
Other Services (except Public Administration)	76	\$5,559,830	\$5,559,830	\$0
All Other ²	35	\$7,329,974	\$7,329,974	\$0
Total	2,497	\$551,774,244	\$551,774,244	\$0

- 1. The data for NAICS sectors with less than 10 taxpayers are grouped together in order to protect the confidentiality of each taxpayer's information per R.S. 47:1517(B)(1(d)(ii). The sectors that are grouped together are: Mining, Quarrying, and Oil and Gas Extraction; Transportation and Warehousing; Utilities; Construction; Transportation and Warehousing; Information; Finance and Insurance; Arts, Entertainment, and Recreation; Administrative and Support and Waste Management and Remediation Services; Educational Services; Health Care and Social Assistance; Arts, Entertainment, and Recreation; Accommodation and Food Services; Public Administration; and Unknown.
- 2. The data for NAICS sectors with less than 10 taxpayers are grouped together in order to protect the confidentiality of each taxpayer's information per R.S. 47:1517(B)(1(d)(ii). The sectors that are grouped together are:
 Agriculture, Forestry, Fishing and Hunting; Mining, Quarrying, and Oil and Gas Extraction; Utilities; Construction; Information; Finance and Insurance; Management of Companies and Enterprises; Administrative and Support and Waste Management and Remediation Services; Health Care and Social Assistance; Public Administration; and Unknown.

Exemptions	Number of Taxpayers	Tax Before Exemption	FYE 6-23 Revenue Loss	Tax After Exemption
COMBINED ¹				
Wholesale Trade	10	\$659,966	\$659,966	\$0
Retail Trade	29	\$949,304	\$949,304	\$0
Arts, Entertainment, and Recreation	11	\$160,718	\$160,718	\$0
All Other ²	28	\$21,702,172	\$21,702,172	\$0
Total	78	\$23,472,160	\$23,472,160	\$0

- 1. The following exemptions are included in this Combined section: Sales of Marijuana for Therapeutic Use; Electricity for Chlor-Alkali Manufacturing Process; Sales of Food Items by Youth Organizations; Certain Aircraft Assembled in Louisiana; Admissions to places of Amusement at Camp or Retreat Facilities; Surface Preparation, Coating and Painting of Certain Aircraft; Certain Geophysical Survey Information and Data Analyses; Materials Used Directly in the Collection of Blood; Sales by State-Owned Domed Stadiums and Baseball Facilities; Materials Used in the Production or Harvesting of Catfish; Sales of Admission Tickets by Little Theater Organizations; and Tickets to Musical Performances by Nonprofit Musical Organizations; Pharmaceutical Samples Distributed in Louisiana; and Rail Rolling Stock Sold or Leased in Louisiana.
- 2. The data for NAICS sectors with less than 10 taxpayers are grouped together in order to protect the confidentiality of each taxpayer's information per R.S. 47:1517(B)(1)(d)(ii). The sectors that are grouped together are: Utilities; Construction; Manufacturing; Wholesale Trade; Transportation and Warehousing; Finance and Insurance; Real Estate and Rental and Leasing; Professional, Scientific, and Technical Services; Educational Services; Health Care and Social Assistance; Arts, Entertainment, and Recreation; Accommodation and Food Services; and Other Services (except Public Administration).

Tax Incentives and Exemption Contracts

Exe	mptions	Number of Taxpayers	Tax Before Exemption	FYE 6-23 Revenue Loss	Tax After Exemption
5.	MOTION PICTURE INVES	STOR TAX CRED	IT		
	Information	34	\$105,663,870	\$105,663,870	\$0
	None ¹	54	\$1,285,225	\$1,285,225	\$0
	All Other ²	24	\$27,533,115	\$27,533,115	\$0
	Total	112	\$134,482,210	\$134,482,210	\$0
6.	RESEARCH AND DEVEL	OPMENT TAX CI	REDIT		
	None ¹	164	\$23,947,489	\$8,681,804	\$15,418,457
	All Other ³	35	\$10,264,904	\$2,806,280	\$7,965,405
	Total	199	\$34,212,393	\$11,488,084	\$23,383,862
7.	DIGITAL INTERACTIVE N	IEDIA & SOFTW	ARE TAX CREDIT		
	Professional, Scientific, and Technical Services	24	\$109,885	\$12,977,769	\$0
	All Other ⁴	17	\$64,627	\$3,937,108	\$12,340
	Total	41	\$174,512	\$16,914,877	\$12,340

Exe	mptions	Number of Taxpayers	Tax Before Exemption	FYE 6-23 Revenue Loss	Tax After Exemption
12.	INDUSTRIAL TAX EQUAL	IZATION PROG	RAM		
	All Other ⁵	26	\$3,478,966	\$2,204,958	\$1,274,008
	Total	26	\$3,478,966	\$2,204,958	\$1,274,008

13. EXEMPTIONS FOR MANUFACTURING ESTABLISHMENTS

This exemption was claimed by less than 10 taxpayers. Therefore, it is included in the Combined listing at the end of the tax with other exemptions per R.S. 47:1517(B)(1)(d)(ii) to protect the confidentiality of each taxpayer's information.

14.	ENTERPRISE ZONES				
	Manufacturing	14	\$221,506	\$2,458,852	\$202,617
	Health Care and Social Assistance	12	\$33,346	\$7,361,071	\$0
	None ¹	108	\$21,283,422	\$2,748,993	\$18,866,586
	All Other ⁶	34	\$1,931,810	\$10,501,222	\$1,438,724
	Total	168	\$23,470,084	\$23,070,138	\$20,507,927

Footnotes for Tax Incentives and Exemption Contracts

- 1. NAICS codes are used to classify business establishments. LDR does not capture data on the individual income tax level detailing the business establishment utilizing this exemption.
- 2. The data for NAICS sectors with less than 10 taxpayers are grouped together in order to protect the confidentiality of each taxpayer's information per R.S. 47:1517(B)(1)(d)(iii). The sectors that are grouped together are: Retail Trade; Transportation and Warehousing; Finance and Insurance; Professional, Scientific, and Technical Services; Management of Companies and Enterprises; Health Care and Social Assistance; Arts, Entertainment, and Recreation; Other Services (except Public Administration); and Unknown.
- 3. The data for NAICS sectors with less than 10 taxpayers are grouped together in order to protect the confidentiality of each taxpayer's information per R.S. 47:1517(B)(1)(d)(ii). The sectors that are grouped together are: Utilities; Manufacturing; Wholesale Trade; Retail Trade; Finance and Insurance; Professional, Scientific, and Technical Services; Management of Companies and Enterprises; Arts, Entertainment, and Recreation; and Unknown.
- 4. The data for NAICS sectors with less than 10 taxpayers are grouped together in order to protect the confidentiality of each taxpayer's information per R.S. 47:1517(B)(1)(d)(ii). The sectors that are grouped together are: Manufacturing; Wholesale Trade; Retail Trade; Information; Finance and Insurance; Other Services (except Public Administration) and None¹
- 5. The data for NAICS sectors with less than 10 taxpayers are grouped together in order to protect the confidentiality of each taxpayer's information per R.S. 47:1517(B)(1)(d)(ii). The sectors that are grouped together are: Manufacturing; Wholesale Trade; Finance and Insurance; Management of Companies and Enterprises; and None¹.
- 6. The data for NAICS sectors with less than 10 taxpayers are grouped together in order to protect the confidentiality of each taxpayer's information per R.S. 47:1517(B)(1)(d)(ii). The sectors that are grouped together are: Agriculture, Forestry, Fishing, and Hunting; Utilities; Construction; Wholesale Trade; Retail Trade; Transportation and Warehousing; Real Estate and Rental and Leasing; Professional, Scientific, and Technical Services; Management of Companies and Enterprises; Administrative and Support and Waste Management and Remediation Services; Educational Services; Accommodation and Food Services; and Unknown.

Tax Incentives and Exemption Contracts

Exe	mptions	Number of Taxpayers	Tax Before Exemption	FYE 6-23 Revenue Loss	Tax After Exemption		
15.	SOUND RECORDING INVESTOR TAX CREDIT						
	This exemption was claimed by less than 10 taxpayers. Therefore, it is included in the Combined listing at the end of the tax with other exemptions per R.S. 47:1517(B)(1)(d)(ii) to protect the confidentiality of each taxpayer's information.						
19.	ANGEL INVESTOR TAX (REDIT PROGRA	AM				

19. ANGEL INVE	ANGEL INVESTOR TAX CREDIT PROGRAM					
None ¹	241	\$18,260,938	\$1,684,698	\$16,612,418		
All Other ²	11	\$378,853	\$97,316	\$281,644		
Total	252	\$18,639,791	\$1,782,014	\$16,894,062		

20. MUSICAL & THEATRICAL PRODUCTIONS TAX CREDIT

This exemption was claimed by less than 10 taxpayers. Therefore, it is included in the Combined listing at the end of the tax with other exemptions per R.S. 47:1517(B)(1)(d)(ii) to protect the confidentiality of each taxpayer's information.

21. RETENTION AND MODERNIZATION CREDIT

This exemption was claimed by less than 10 taxpayers. Therefore, it is included in the Combined listing at the end of the tax with other exemptions per R.S. 47:1517(B)(1)(d)(ii) to protect the confidentiality of each taxpayer's information.

Exe	mptions	Number of Taxpayers	Tax Before Exemption	FYE 6-23 Revenue Loss	Tax After Exemption
23.	LOUISIANA QUALITY JO	BS PROGRAM			
	Manufacturing	57	\$101,493,689	\$122,108,348	\$0
	Professional, Scientific, and Technical Services	12	\$0	\$2,217,468	\$0
	All Other ³	41	\$441,467	\$25,735,840	\$0
	Total	110	\$101,935,156	\$150,061,656	\$0

27. PROCUREMENT PROCESSING COMPANY REBATE PROGRAM

This exemption was claimed by less than 10 taxpayers. Therefore, it is included in the Combined listing at the end of the tax with other exemptions per R.S. 47:1517(B)(1)(d)(ii) to protect the confidentiality of each taxpayer's information.

COMBINED⁴				
All Other⁵	14	\$161,767	\$77,094,734	\$116,520
Total	14	\$161,767	\$77,094,734	\$116,520

Footnotes for Tax Incentives and Exemption Contracts

- 1. NAICS codes are used to classify business establishments. LDR does not capture data on the individual income tax level detailing the business establishment utilizing this exemption.
- 2. The data for NAICS sectors with less than 10 taxpayers are grouped together in order to protect the confidentiality of each taxpayer's information per R.S. 47:1517(B)(1)(d)(ii). The sectors that are grouped together are: Agriculture, Forestry, Fishing, and Hunting; Utilities; Construction; Wholesale Trade; Retail Trade; Transportation and Warehousing; Real Estate and Rental and Leasing; Professional, Scientific, and Technical Services; Management of Companies and Enterprises; Administrative and Support and Waste Management and Remediation Services; Educational Services; Accommodation and Food Services; and Unknown.
- 3. The data for NAICS sectors with less than 10 taxpayers are grouped together in order to protect the confidentiality of each taxpayer's information per R.S. 47:1517(B)(1)(d)(ii). The sectors that are grouped together are: Mining, Quarrying, and Oil and Gas Extraction; Utilities; Construction; Wholesale Trade; Transportation and Warehousing; Information; Real Estate and Rental and Leasing; Management of Companies and Enterprises; Administrative and Support and Waste Management and Remediation Services; Health Care and Social Assistance; Arts, Entertainment, and Recreation; Other Services (except Public Administration); and Unknown.
- 4. The following exemptions are included in this Combined section: Exemptions for Manufacturing Establishments, Sound Recording Investor Tax Credit, Musical and Theatrical Productions Tax Credit, Retention and Modernization Credit, and Procurement Processing Company Rebate Program.
- 5. The data for NAICS sectors with less than 10 taxpayers are grouped together in order to protect the confidentiality of each taxpayer's information per R.S. 47:1517(B)(1)(d)(ii). The sectors that are grouped together are: Manufacturing; Information; Professional, Scientific, and Technical Services; Administrative and Support and Waste Management and Remediation Services; Health Care and Social Assistance; and Arts, Entertainment, and Recreation.

Exe	emptions	Number of Taxpayers	Tax Before Exemption	FYE 6-23 Revenue Loss	Tax After Exemption
1.	TOBACCO STAMPS				
	All Other ¹	36	\$202,490,280	\$10,124,514	\$192,365,766
	Total	36	\$202,490,280	\$10,124,514	\$192,365,766
2.	TIMELY FILING AND PAY	MENT			
	Wholesale Trade	120	\$68,305,979	\$2,547,178	\$65,758,801
	All Other ²	30	\$1,117,810	\$55,735	\$1,062,075
	Total	150	\$69,423,789	\$2,602,913	\$66,820,876
4.	RETURN OF TAXABLE C	IGARETTES TO	THE MANUFACTUR	RER	
	All Other ³	22	\$88,187,670	\$466,442	\$87,721,228
	Total	22	\$88,187,670	\$466,442	\$87,721,228
5.	RETURN OF TAXABLE P	RODUCT TO THE	E MANUFACTUREF		
	This exemption is included in Other Exemptions.				
7.	SALES TO THE FEDERAL	L GOVERNMENT	AND ITS AGENCI	ES	
	This exemption is inclu-	ded in Other Ex	remptions.		

Exe	mptions	Number of Taxpayers	Tax Before Exemption	FYE 6-23 Revenue Loss	Tax After Exemption
8.	INTERSTATE SHIPMENTS	S OF CIGARETT	TES		
	Wholesale Trade	10	\$160,797,455	\$62,574,152	\$98,223,303
	Total	10	\$160,797,455	\$62,574,152	\$98,223,303
9.	INTERSTATE SHIPMENTS	S OF TOBACCO	PRODUCTS		
	This exemption is include	ded in Other E	xemptions.		
	OTHER EXEMPTIONS				
	All Other⁴	44	\$302,609,560	\$17,039,608	\$285,569,952
	Total	44	\$302,609,560	\$17,039,608	\$285,569,952

Footnotes for Tobacco Tax

- 1. The data for NAICS sectors with less than 10 taxpayers are grouped together in order to protect the confidentiality of each taxpayer's information per R.S. 47:1517(B)(1)(d)(ii). The sectors that are grouped together are: Wholesale Trade, Retail Trade, Other Services (except Public Administration), and Unknown.
- 2. The data for NAICS sectors with less than 10 taxpayers are grouped together in order to protect the confidentiality of each taxpayer's information per R.S. 47:1517(B)(1)(d)(ii). The sectors that are grouped together are: Manufacturing; Retail Trade; Accommodation and Food Services; Other Services (except Public Administration); and Unknown.
- 3. The data for NAICS sectors with less than 10 taxpayers are grouped together in order to protect the confidentiality of each taxpayer's information per R.S. 47:1517(B)(1)(d)(ii). The sectors that are grouped together are: Wholesale Trade, and Unknown.
- 4. The data for NAICS sectors with less than 10 taxpayers are grouped together in order to protect the confidentiality of each taxpayer's information per R.S. 47:1517(B)(1)(d)(ii). The sectors that are grouped together are: Manufacturing, Wholesale Trade, and Retail Trade.

EXEMPTIONS EXCLUDED FROM THE REPORT

Exemptions with a revenue loss of \$0 or negligible for FYE 6-23 are excluded from this report. Additionally, exemptions not in effect for FYE 6-23, exemptions for which there is no reporting requirement or no data available, and prohibited exemptions are also excluded from this report.

The Corporation Franchise Tax exemptions excluded from this report are: Agricultural Cooperative, Farmer Credit, and Farmers' Credit Cooperative Associations; Cooperative Marketing Associations; Credit Unions; Limited Liability Companies; Certain Foreign Corporations; Electric Cooperatives; Certain Entities; Bank-Holding Corporations; Public-Utility Holding Corporations; Public Water Utility Companies; Members of Controlled Groups that Include a Telephone Corporation; Regulated Utility Companies; Holding Company; Louisiana Work Opportunity Donations to Assist Qualified Playgrounds; Debt Issuance Costs; Donations to Public Elementary or Secondary Schools; Donations of Materials, Equipment, or Instructors made to Certain Training Providers; Employment of the Previously Unemployed; Purchase of Qualified Recycling Equipment; Louisiana Basic-Skills Training; Apprenticeship (2007); Youth Jobs; Apprenticeship (2022); Louisiana Capital Investment; Louisiana Community Development Financial Institutions Act; Low-Income Housing; Purchases from Prison Industry Enhancement Contractors; and Milk Producers.

The Corporation Income Tax exemptions excluded from this report are: Credit Unions; Certain Foreign Corporations; Electric Cooperatives; State Banking Corporations and Shareholders; Dividends from National Banking Corporations and State Banking Corporations; Interest on State or Local Government Obligations; Certain Exempt Entities; Governmental Subsidies for Operating Public Transportation Systems; Compensation for Disaster Services; COVID-19 Relief Benefits; Percentage Depletion; I.R.C. Section 280E Expense; I.R.C. Section 280C Expense; Interest Income and Dividend Income; Hurricane Recovery Entity Benefits; Employment of Qualified Disabled Individuals; Louisiana Work Opportunity; Bone Marrow Donor Expense; Employment of Certain First-Time Nonviolent Offenders; Donations to Assist Qualified Playgrounds; Contribution of Tangible Property of a Sophisticated and Technological Nature to Educational Institutions; Employee and Dependent Health Insurance Coverage; Donations to Public Elementary or Secondary Schools; Debt Issuance Cost; Donations of Property to Certain Offices and Agencies; Donations of Materials, Equipment, or Instructors Made to Certain Training Providers; Employment of the Previously Unemployed; Purchase of Qualified Recycling Equipment; Louisiana Basic-Skills Training; Apprenticeship (2007); New Jobs; Certain Refunds Issued by Utilities; Hiring Eligible Re-Entrants; Neighborhood Assistance; Louisiana Community Development Financial Institutions Act; Youth Jobs; Apprenticeship (2022); Donations to Qualified Foster Care Organizations; Donations to Eligible Maternal Wellness Centers; Low-Income Housing; Purchases from Prison Industry Enhancement Contractors; Solar Energy System; Restaurant Recycling of Oyster Shells; COVID-19 Pandemic ATC License; and Donations to School Tuition Organization (Rebate).

The **Fiduciary Income Tax** exemptions excluded from this report are: Interest on State or Local Government Obligations; Pass-Through Entity Tax Election; Compensation for Disaster Services; Employment of Qualified Disabled Individuals; Contribution of Tangible Property of a Sophisticated and Technological Nature to Educational Institutions; Certain Refunds Issued by Utilities; Louisiana Work Opportunity; Employment of Certain First-Time Nonviolent Offenders; Bone Marrow Donor Expense; Pregnancy Related Death; Employment of the Previously Unemployed; Purchase of Qualified Recycling Equipment; Donations to Assist Qualified Playgrounds; Louisiana Basic-Skills Training; Debt Issuance Costs; Donations of Materials, Equipment, or Instructors made to Certain Training Providers; Youth Jobs; Apprenticeship; Donations to Qualified Foster Care Organizations; Apprenticeship (2007); Donations to Maternal Wellness Centers; Ad Valorem Tax on Natural Gas; Ad Valorem Tax Paid by Certain Telephone Companies; Purchases from Prison Industry Enhancement Contractors; LA Citizens Property Insurance Corporation Assessments; Solar Energy System; Conversion of Vehicles to Alternative Fuel; COVID-19 Pandemic ATC License; Restaurant Recycling of Oyster Shells; and Donations to School Tuition Organization (Rebate).

All of the **Individual Income Tax** exemptions are excluded from this report because NAICS codes are used to classify business establishments. LDR does not capture data on the individual income tax level detailing the business establishment utilizing this exemption.

The Liquors – Alcoholic Beverage Tax The Liquors - Alcoholic Beverage Tax exemptions excluded from this report are: Antiseptic, Scientific, Religious, and Chemical Uses (Liquor and Wine); and Sales to Ships Engaged in Interstate or Foreign Commerce (Low Alcohol).

The Miscellaneous Taxes exemptions excluded from this report are: CBD Products Approved for Marketing as a Prescription Medication (Consumable Hemp Products Tax); CBD Products Recommended for Therapeutic Use Pursuant to R.S. 40:1046 (Consumable Hemp Products Tax); Ten-Mile Zone (Inspection and Supervision Fee); Power Cost (Inspection and Supervision Fee); Prepaid Wireless Devices and Wireless Devices Used for Data Only (Telecommunication Tax for the Deaf); and Sales to the Federal

Government and Its Agencies (Telecommunication Tax for the Deaf).

The Natural Resources – Severance Tax exemptions excluded from this report are: Produced Outside the State of Louisiana; Consumed in the Production of Natural Resources in the State of Louisiana (Gas); Deep Wells (Gas Suspension); Orphan Wells (Gas Special Rate); Produced Water Injection (Gas Wells); Orphan Well Rework (Oil Exemption); Stripper Oil Wells - Value Less than \$20 per Barrel; Orphan Wells (Oil Special Rate); Salvage Oil; Horizontal Mining and Drilling Projects (Oil); Produced Water Injection (Oil); and Owned and Severed by Political Subdivisions (Minerals).

The **Petroleum Products Tax** exemptions excluded from this report are: Casinghead Gasoline; School Bus Drivers (Gasoline); Diesel Fuels Used in Licensed Vehicles by Commercial Fishermen; School Bus Drivers (Special Fuels); Timely Filing and Payment by Dealers (Special Fuels); and Undyed Diesel Fuels Used by Commercial Fisherman.


The Sales Tax exemptions excluded from this report are: Purchases by Pari-Mutuel Horse Racetracks; Purchases by Off-Track Wagering Facilities; Purchases by Louisiana Insurance Guaranty Association; Purchases, Services and Rentals by a Private Company Working for Local Authority on Construction or Operation of Sewerage or Wastewater Treatment Facilities; Separately Stated Labor Charges on Property Repaired Out-of-State; Manufacturers Rebates Paid Directly to a Dealer; Room Rentals at Camp and Retreat Facilities; Room Rentals at Certain Homeless Shelters; Rental or Purchase of Airplanes or Airplane Equipment and Parts by Louisiana Domiciled Commuter Airlines; Sales and Rentals to Boys State of Louisiana, Inc. and Girls State of Louisiana, Inc.; Vehicle Rentals for Re-Rent to Warranty Customers; Property Used in the Manufacture, Production, or Extraction of Unblended Diesel; Leases or Rentals of Pallets Used in Packaging Products Produced by a Manufacturer; Purchases of Certain Bibles, Songbooks, or Literature by Certain Religious Institutions for Religious Instructional Classes; Purchases by the Society of the Little Sisters of the Poor; Tangible Personal Property Sold or Donated to Food Banks; Pollution Control Devices and Systems; Pelletized Paper Waste Used in a Permitted Boiler; Sales of Telephone Directories by Advertising Companies; Sales of Cellular Telephones and Electronic Accessories; Donation of Toys; Purchases of Storm Shutter Devices; Sales of Tangible Personal Property by the Louisiana Military Department; Sales of Anthropogenic Carbon Dioxide Use in Qualified Tertiary Recovery Projects; Qualifying Events Providing Louisiana Heritage, Culture, Crafts, Art, Food and Music Sponsored by a Domestic Nonprofit Organization; Specialty Mardi Gras Items Purchased or Sold by Certain Organizations; Admissions to Museums; Vehicle Repairs Subsequent to Warranty Lapse; Purchases of Certain Custom Computer Software; Apheresis Kits and Leuko Reduction Filters; Purchases of Machinery and Equipment by Owners of Certain Radio Stations; Sales of Newspapers; Use Tax on Residue or Byproducts Consumed by the Producer; Miscellaneous Telecommunication Services; Telecommunications Services Through Coin-Operated Telephones; Interstate Telecommunications Services Purchased by Defined Call Centers; Purchases by a Public Trust; Boats, Vessels, and Other Water Craft as Demonstrators; Purchases of Off-Road Vehicles by Certain Buyers Domiciled in Another State; Sales of Gasoline (not subject to motor fuels tax); Steam Used in Processing of Raw Agricultural Product; Sale and Purchase of Electricity for Use in Production Activity of Stripper Wells; Trucks, Automobiles, and New Aircraft Removed from Inventory for Use as Demonstrators; Patient Aids for Home Use when Prescribed by a Physician; Adaptive Driving Equipment and Motor Vehicle Modification; Sales of Bakery Products for Home Consumption; Fees Paid by Radio and Television Broadcasters for the Rights to Broadcast Film, Video, and Tapes; Kidney Dialysis Machines, Parts, and Supplies for Home Use when Prescribed by a Physician; Sales of Insulin; Sales of Utilities to Commercial Farmers for On-Farm Storage; Rentals of Motion Picture Film to Commercial Theaters; Additional Tax Levy on Contracts Entered into Prior to and Within 90 Days of Tax Levy; Sales of Newspapers by Religious Organizations; Sales by Thrift Shops on Military Installations; Sales to Nonprofit Literacy Organizations; Sales or Purchases by Blind Persons Operating Small Businesses; Purchases by Certain Organizations that Promote Training for the Blind; Outside Gate Admissions and Parking Fees at Fairs, Festivals, and Expositions Sponsored by Nonprofit Organizations; Certain Seafood-Processing Facilities; Certain Purchases by Student Farmers; New Vehicles Furnished by a Dealer for Driver-Education Programs; Sales of Gasohol (not subject to motor fuels tax); Construction Materials and Operating Supplies for Certain Nonprofit Retirement Centers; Leases of Motor Vehicles for Re-Lease or Re-Rent by Qualified Lessors; Specialty Mardi Gras Items Purchased or Sold by Certain Organizations; Purchases and Sales by Ducks Unlimited and Bass Life; Tickets to Dance, Drama, or Performing Arts Presentations by Certain Nonprofit Organizations; Purchases by and Sales by Certain Nonprofit Organizations Dedicated to the Conservation of Fish and Migratory Waterfowl; Raw Materials Used in the Printing Process; Catalogs Distributed in Louisiana; Certain Contract Carrier Buses Used 80 Percent in Interstate Commerce; Sales of Railroad Ties to Railroads for Use in Other States; Sickle Cell Disease Organizations; Annual Louisiana Sales Tax Holiday; Sales of Original One-of-a-Kind Works of Art Sold in Certain Locations; Hurricane Preparedness Louisiana Sales Tax Holiday; Sales of Construction Materials to Habitat for Humanity, Fuller Center for Housing and Make it Right Foundation; Sales of Construction Materials to Animal Shelters for Construction of New Animal Shel-

ters in Louisiana; Purchase of Certain Water Conservation Equipment for Use in the Sparta Groundwater Conservation District; Second Amendment Sales Tax Purchase, Lease or Repair of Certain Capital Equipment and Computer Software by Qualifying Radiation Therapy Treatment Centers; Purchases of Construction Materials by Hands on New Orleans and Rebuilding Together New Orleans Covenant Partners; Purchase of Breastfeeding Items; Purchases by The Fore!Kids Foundation; Sales of Construction Materials to the Make It Right Foundation; Sales of Construction Materials to the St. Bernard Project, Inc.; Hurricane Laura, Hurricane Delta and COVID-19 Pandemic Sales Tax Holiday; Purchases of Feminine Hygiene Products, Diapers, or Both for Individual Personal Use; Antique Airplanes Held by Private Collectors and Not Used for Commercial Purposes; Sale of Certain Antique Motor Vehicles; Business to Business Samples at Conventions, Trade Shows, Conferences and Similar Events; Sales of Agriculture Fencing Materials to Commercial Farmers; Certain Interchangeable Components, Optional Method to Determine; Helicopters Leased for Use in the Extraction, Production, or Exploration for Oil, Gas, or Other Minerals; Cash-Basis Sales Tax Reporting and Remitting for Health and Fitness Club Membership Contracts; Cash-Basis Reporting Procedure for Rental and Lease Transactions; Collection from Interstate and Foreign Transportation Dealers; Extended Time to Register Mobile Homes; "Sales or Cost Price" of Refinery Gas; News Publications Distributed at No Cost to Readers; Leases or Rentals of Railroad Rolling Stock and Leases or Rentals by Railway Companies and Railroad Corporations; Sales Through Coin-Operated Vending Machines; State Sales Tax Paid on Property Destroyed in a Natural Disaster; Materials Used in the Construction, Restoration, or Renovation of Housing in Designated Areas; Sales, Leases, or Rentals of Durable Medical Equipment Paid by or Under Provisions of Medicare; Sales Tax Collected by Qualified Charitable Institutions; Fiber-Optic Cable Equipment Rebate; Hurricane Impacted Agricultural Fencing; Credit for Sales and Use Taxes Paid to Other States on Property Imported into Louisiana; Credit for Use Tax Paid on Automobiles Imported by Certain Members of the Armed Services; and Use of Vehicles in Louisiana by Active Military Personnel.

The Tax Incentives and Exemption Contracts excluded from this report are: Atchafalaya Trace Heritage Area Development Zone Tax Exemption; Brownfields Investor Tax Credit; Cane River Heritage Tax Credit; Ports of Louisiana Tax Credits; Louisiana Motion Picture Incentive Program; Louisiana Capital Companies Tax Credit Program; University Research and Development Parks; New Markets; Urban Revitalization Tax Incentive Program; Mentor-Protégé Tax Credit; Technology Commercialization Credit and Jobs Program; Green Jobs Industries Credit; Corporate Tax Apportionment Program; Corporate Headquarters Relocation Program; Competitive Projects Payroll Incentive Program;


and Louisiana Import Tax Credit.

The **Tobacco Tax** exemptions excluded from this report are: Sales to State Institutions, and Return of Taxable Vapor Product by Retail Dealer to the Manufacturer.



Appendix

Part 9



Revised Statute 47:1517 - Tax Exemption Budget

Revised Statute 47:1517. Tax Exemption Budget

- A. No later than the first day of March the secretary of the Department of Revenue shall prepare and submit to the governor and the legislature a tax exemption budget in the manner set forth in this Section.
- B. (1) The annual tax exemption budget shall be published on the LaTrac website, or any subsequent database that may replace the LaTrac system, and shall include the following:
 - (a) Each tax exemption, its statutory citation, and its purpose.
 - (b) The revenue loss to the state caused by each tax exemption for the three preceding years, the estimated revenue loss to the state caused by each tax exemption for the current fiscal year, and the estimated revenue loss to the state caused by each tax exemption for the ensuing fiscal year.
 - (c) The estimated cost of administering and implementing each tax exemption for the three preceding fiscal years, the current fiscal year, and the ensuing fiscal year.
 - (d) The tax exemption budget shall also include the following:
 - (i) The number of businesses which receive each tax exemption, credit, exclusion, refund, preferential tax rate, deferred tax liability, or rebate, hereinafter referred to in this Subsection as the exemption.
 - (ii) The parish or location of each business which receives a tax exemption; provided, that if fewer than ten businesses receive a particular tax exemption, the tax exemption budget may group such tax exemption with another tax exemption which also has fewer than ten businesses receiving it.
 - (iii) The information shall be displayed in a manner that identifies:
 - (aa) The industry group by North American Industry Classification System sector.
 - (bb) The number of taxpayers by industry.
 - (cc) The total tax burden by industry group by individual tax before the exemption.
 - (dd) The total value to each industry group for each exemption.
 - (ee) The total tax value by each industry group by individual tax of the tax collections after the exemption.
 - (e) The items contained in Subparagraph (d) of this Paragraph shall be published to the extent that the information is available to the department, on a schedule to be determined by the secretary of the department, beginning with the incentive expenditures, and fully implemented by the date of publication of the Fiscal Year 2018-2019 tax exemption budget on or before March 1, 2020. The secretary shall ensure that the publication shall not include confidential information.
 - (2) The tax exemptions in the annual tax exemption budget shall also be organized in an additional opening schedule as follows:
 - (a) Agricultural/Rural: a tax exemption that pertains to a business or person being located in a rural area; or, engaging in an agricultural trade/business.
 - (b) Business Environment: a tax exemption that encourages competitiveness with other states by impacting the tax burden of business entities that engage in specific activities that include holding or maintaining inventory or property in the state, using or deriving benefit from water, electric power, energy or any other utility type resources, or buying, leasing, renting or selling machines or equipment used for the production, modification, creation or facilitation of tangible personal property in the state, or using consumables in the manufacturing process that does not become a part of the final product, including the following:
 - (i) Inventory Tax Ad Valorem.
 - (ii) Business Utilities Sales Tax.
 - (iii) Manufacturing Machinery and Equipment.
 - (iv) Direct Inputs and Consumables.


Revised Statute 47:1517 - Tax Exemption Budget

- (c) Corporate Income Tax Formula: a tax exemption that is unique or specific to Louisiana and relates to assisting, guiding or aiding a business entity in determining the amount of its income for Louisiana tax purposes.
- (d) Dealers and Vendors Compensation and Discounts: a tax exemption that encourages either the timely filing of a return, report, form or document or the timely payment of a tax, fee or other amount due.
- (e) Educational Breaks for Educational Institutions: a tax exemption that pertains to an entity that engages in a specified activity that provides or facilitates the act of learning, or, an entity or institution who provides or facilitates learning.
- (f) Educational Breaks for Individuals: a tax exemption that pertains to an individual who engages in a specified activity that is beneficial to, or provides or facilitates the act of learning.
- (g) Incentives: a tax exemption that encourages a particular or specified economic activity by modifying the tax burden of the economic activity or behavior that is taking place. Categories of incentives include those, that spur the hiring of employees by business, or that are administered by and through a contract with the department of:
 - (i) Economic Development.
 - (ii) Culture, Recreation & Tourism.
 - (iii) Environmental Quality.
 - (iv) Revenue, including those for Severance Tax (that is not a part of the normal taxing scheme of other states).
- (h) Louisiana Constitutional Mandates: a tax exemption outlined in the state constitution that modifies the tax burden.
- (i) Non-Itemized Sales and Use Tax Exclusions and Exemptions: a sales tax exemption that is not individually itemized on a Louisiana sales tax return before March 2016 and is therefore not assigned a value in the Tax Exemption Budget.
- (j) Normal Tax Structure: an exemption that is commonly used or implemented in other states; enacted to prevent double taxation; or used to prevent the taxation of direct business inputs. The exemption could be mandated by the federal government, the state to ensure a foreign, tribal, local, municipality or state entity addresses taxes owed to the state, the federal or state government to ensure the protections of commerce across state lines, the state government to determine the taxability of businesses when it incurs losses, or the state government on activities that sever the state's natural resources in a manner that is not unique to Louisiana and widely accepted policy among oil producing states, including the following:
 - (i) Federal Mandatory.
 - (ii) Intergovernment.
 - (iii) Interstate Commerce.
 - (iv) Net Operating Loss.
 - (v) Normal Severance.
- (k) Personal Income Tax Formula: a tax exemption that assists, guides, or aids an individual in determining Louisiana tax table income after determining Louisiana adjusted gross income.
- (1) Retirement, Disability, and Military: a tax exemption that modifies the tax owed by individuals who receive money, including but not limited to wages and interest as a result of this special status or position in life that is recognized by statute.
- (m) Specialty Sales Tax Exemptions, including the following:
 - (i) Sales tax holidays.
 - (ii) Purchase of a specific item.
 - (iii) Purchase made by a specific taxpayer.
 - (iv) Activities of a specific group or organization.

Revised Statute 47:1517 - Tax Exemption Budget

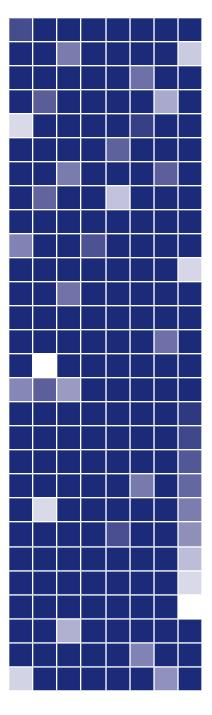
- (n) Specialty Income Tax Exemptions, including the following:
 - (i) Performance of a specific activity.
 - (ii) Purchase of a specific item.
 - (iii) Purchase made by a specific taxpayer.
- (3) No statute, provision, exemption, exclusion, refundable or nonrefundable credit, rebate or deduction listed in the categories outlined above shall be listed in more than one category without a specific notation of doing such
- (4) The secretary may add additional categories to the additional opening schedule as deemed appropriate and necessary.
- C. The annual tax exemption budget shall also include an assessment of each tax exemption based on the following criteria:
- (a) (1) Whether or not each tax exemption has been successful in meeting the purpose for which it was enacted, in particular, whether each tax exemption benefits those originally intended to be benefited, and if not, those who do benefit.
- (a) (2) Whether each tax exemption is the most fiscally effective means of achieving its purpose.
- (a) (3) Unintended or inadvertent effects, benefits, or harm caused by each tax exemption, including whether each tax exemption conflicts with other state laws or regulations.
- (a) (4) Whether each tax exemption simplifies or complicates the state tax statutes.
- D. The Department of Revenue is authorized to request from any state or local agency or official any information necessary to complete the budget required by this Section. Any such official shall comply with this request.
- E. "Tax exemptions" means those revenue losses attributable to provisions of the state tax statutes or rules promulgated pursuant to such statutes, which allow a special exclusion, exemption, or deduction from gross income or sales or which provide a special credit, a preferential rate of tax, or a deferral of tax liability.
- F. The House Committee on Ways and Means and the Senate Committee on Revenue and Fiscal Affairs, hereinafter referred to as "committees", shall conduct hearings on the tax exemption budget every odd-numbered year, to be concluded thirty days before the beginning of the regular session of the Louisiana Legislature. The committees shall analyze and consider tax exemptions which have caused revenue loss to the state of ten million dollars or more in any one of the last three fiscal years. From time to time, the committees may report to the legislature findings or recommendations developed as a result of the hearings.

Acts 1989, No. 836, §2, eff. July 1, 1989; Acts 1997, No. 658, §2; Acts 2011, No. 365, §1; Acts 2016, No. 592, §1, eff. July 1, 2016; Acts 2018, No. 667, §2, effective August 1, 2018.



Glossary

Part 10



Glossary

Actual tax collections - amount of tax revenue received and available for appropriation.

Beneficiary - any person or entity who gains an advantage and/or profits from a tax exemption.

Corporation income tax - a tax paid by all corporations or entities taxed as corporations for federal income tax purposes on income earned in Louisiana.

Credit - an amount that is subtracted from a tax liability.

Deduction - an amount which the taxpayer is allowed to subtract when computing the taxable base.

Deferred tax liability - the legal authorization to delay the obligation to pay a tax to a future period.

Discount - a proportionate deduction from the gross amount reported.

Effective date - the date upon which a statute is considered to take effect, which may be a past, present or future date.

Estimated fiscal effect - the future estimated revenue loss to the state caused by each tax exemption.

Exemption/Exclusion - the statutory elimination of certain items or transactions from the tax base. An exemption is a mechanism that prevents taxation on an item or class of items that would normally be taxed under the law. An exclusion is the absence of taxation on an item or class of items. However, Louisiana law often conflates the term "exclusion" with "exemption," such that the former may be used to describe a mechanism that might be better characterized as the latter.

Excise tax - a fixed, per unit tax imposed on a commodity or commodities.

Federal adjusted gross income - the amount of income earned or received during the year after certain exclusions and adjustments according to federal law.

Franchise tax - a tax imposed on business corporations for the privilege of conducting business in Louisiana. The tax is levied on either the assessed value of all real and personal property in the state or the amount of issued and outstanding capital stock, surplus, and undivided profits attributable to Louisiana, whichever is larger.

Individual income tax - a tax levied on personal income earned by Louisiana residents and on income earned in Louisiana by non-residents.

Itemized deductions - Under federal law, certain deductions that are subtracted from adjusted gross income and are applied in lieu of a standard deduction.

Non-refundable tax credit - a tax credit that reduces the income tax liability and, if allowed by the statute authorizing the credit, any remaining amount can be carried forward for use in future tax years. If the amount of credit is greater than the taxes owed, the excess will not generate a refund.

Percentage of tax loss - the exemption losses by tax divided by the total potential collections.

Petroleum taxes - a tax on motor fuels such as gasoline and special fuels including diesel, compressed natural gas, liquefied natural gas, and liquefied petroleum gas.

Preferential tax rate - a provision which provides a tax rate for certain persons, types of income, transactions, or property that results in reduced tax revenue.

Rebate - an incentive in the form of money issued to a taxpayer to induce or after having induced specific behavior without having to be claimed on a tax return.

Refundable tax credit - a tax credit that reduces the income tax liability, with any excess credit amount being refundable to the taxpayer.

Sales tax - a tax imposed on certain consumer purchases of tangible personal property and specified services.

Service - the performance of an action or activity for others.

Severance tax - a tax levied on natural resources taken from the ground.

State revenue losses - state tax revenue not collected due to statutory tax exemptions. This would not include statutory tax exemptions that are also prohibited from taxation by the state constitution, federal laws, or existing reciprocal agreements.

Statutory tax exemption - an amount that is prohibited from taxation by state statute. This would not include statutory tax exemptions that are also prohibited from taxation by the state constitution, federal laws, or existing reciprocal agreements.

Glossary

Sunset provision - a clause in a statute which provides for an automatic repeal of the entire law or a section of a law once a specific date is reached.

Taxable income - the amount to which the applicable income tax rate is applied.

Taxable base - is the value of a set of assets, investments, transactions, or income streams (depending on the tax type) that are subject to taxation.

Tax exemptions - tax dollars that are not collected and result in a loss of tax revenues available for appropriation. Tax exemptions result from tax laws which provide an exemption, exclusion, deduction, credit, preferential tax rate or a deferral of tax liability to reduce the amount of the taxpayer's liability to Louisiana. Tax exemptions provide economic incentives or tax relief to particular classes of persons or entities to achieve a public purpose.

Agriculture/rural – a tax exemption that pertains to a business or person being located in a rural area; or, engaging in an agricultural trade/business.

Alternative reporting method or statutorily prescribed method of taxation for sales tax — tax exemption that assists, guides, or aids a business entity in determining the sales tax to remit or the amount subject to sales tax.

Business environment — a tax exemption that encourages competitiveness with other states by impacting the tax burden of business entities that engage in specific activities that include holding or maintaining inventory or property in the state, using or deriving benefit from water, electric power, energy or any other utility type resources, or buying, leasing, renting or selling machines or equipment used for the production, modification, creation or facilitation of tangible personal property in the state, or using consumables in the manufacturing process that does not become part of the final product.

Corporate income tax formula – a tax exemption that is unique or specific to Louisiana and relates to assisting, guiding or aiding a business entity in determining the amount of its income for Louisiana tax purposes.

Dealers and vendors compensation and discounts – a tax exemption that encourages either the timely filing of a return, report, form or document or the timely payment of a tax, fee or other amount due. The discount for tobacco stamps is the only one not based on timely filing and/or payment; it is to provide a volume discount and to compensate dealers for expenses related to tax collection.

Educational breaks for educational institutions – a tax exemption that pertains to an entity that engages in a specified activity that provides or facilitates the act of learning, or, an entity or institution that provides or facilitates learning.

Educational breaks for taxpayers – a tax exemption that pertains to an individual or business who engages in a specified activity that is beneficial to, or provides or facilitates the act of learning.

Health care/medical — a tax exemption that was created to assist taxpayers providing health care or medical treatment or that modifies the tax burden on health care or medical treatment.

Incentives – a tax exemption that encourages a particular or specified economic activity by modifying the tax burden of the economic activity or behavior that is taking place.

Louisiana constitutional mandates – a tax exemption outlined in the state constitution that modifies the tax burden.

Natural disaster – a tax exemption that was created to assist taxpayers in recovering from a natural disaster or was created as a direct result of a natural disaster.

Non-itemized sales and use tax exclusions and exemptions – a sales tax exemption that is not individually itemized on a Louisiana sales tax return before March 2016, and is therefore not assigned a value in this document.

Normal tax structure – a tax exemption that is commonly used or implemented in other states; enacted to prevent double taxation; or used to prevent the taxation of direct business inputs.

Personal income tax formula – a tax exemption that assists, guides, or aids an individual in determining Louisiana tax table income after determining Louisiana adjusted gross income.

Preferential income tax rate – a tax exemption that provides a reduced or lower rate of tax for certain persons, types of income, transactions, or property that results in reduced tax revenue.

Retirement, disability, and military – a tax exemption that modifies the tax owed by individuals who receive money including, but not limited to, wages and interest as a result of this special status or position in life that is recognized by statute.